

Turnaround Academy Update

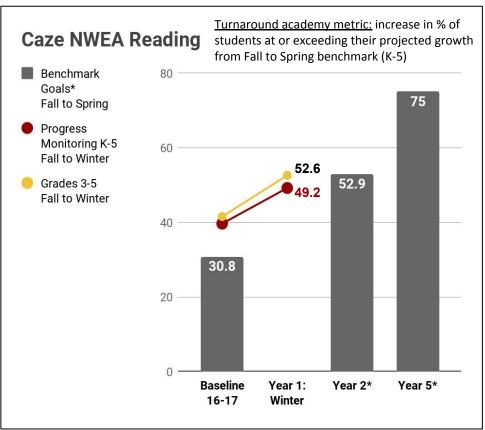
March 2018

Accountability

2017 ISTEP+ Report Card Component Comparison							
School		Top 75% Growth		Bottom 25% Growth		Performance (Pass Rate)	
		Actual 2017	Difference '16 to '17	Actual 2017	Difference '16 to '17	Actual 2017	Difference '16 to '17
Caze 54.1 F +2.3 from 2016	ELA	73.7	-27.9	85.2	12	24.9	-10.3
	Math	81.7	10	101.9	57.5	19.9	-6.5
Glenwood 56.0 F +6.5 from 2016	ELA	84.7	0.1	93.9	24.5	31.7	-1.8
	Math	84.9	7.5	72.5	13.3	24.1	5.2
Lincoln 66.6 D -0.4 from 2016	ELA	89.8	-16.1	86.5	-16.9	36.8	-10.8
	Math	111	13.1	107.4	13	31.9	10



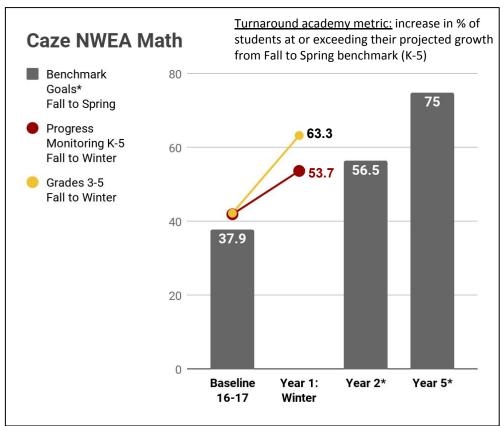
Caze Academic Leading Indicator: Reading



NWEA Reading grade level breakdown:
Current Fall to Winter goal and growth comparison

Caze ELA	Fall Actual	Winter Goal	Winter Actual	Total Growth
Kindergarten	135	145	144	+ 9
Grade 1	150	161	164	+ 14
Grade 2	169	179	176	+7
Grade 3	175	184	181	+ 6
Grade 4	182	189	188	+ 6
Grade 5	194	199	202	+ 8

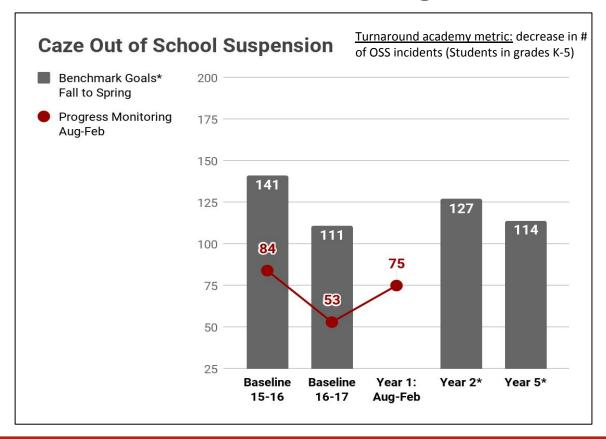
Caze Academic Leading Indicator: Math



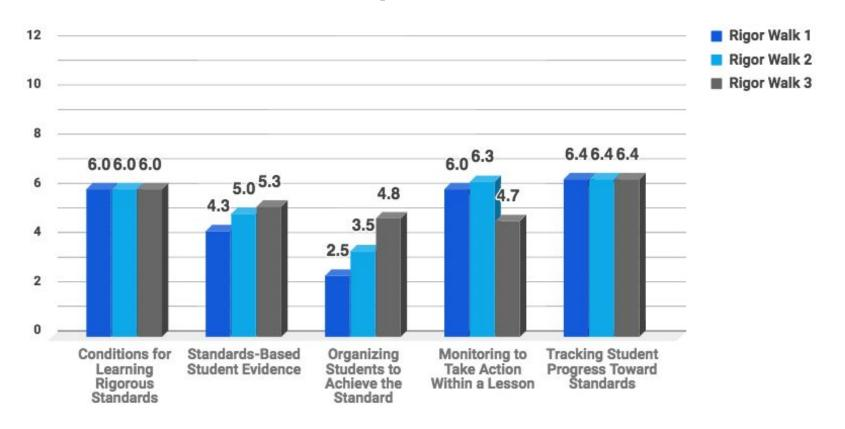
<u>NWEA Math grade level breakdown</u>: Current Fall to Winter goal and growth comparison

Caze Math	Fall Actual	Winter Goal	Winter Actual	Total Growth
Kindergarten	130	143	139	+ 9
Grade 1	150	162	167	+ 17
Grade 2	173	183	179	+6
Grade 3	179	187	185	+6
Grade 4	183	190	196	+ 13
Grade 5	199	205	208	+ 9

Caze Climate and Culture Leading Indicator: OSS



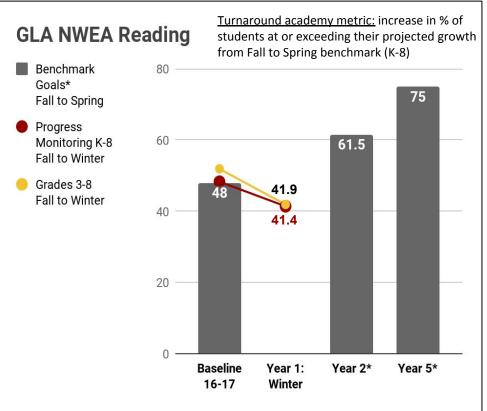
Caze School Improvement Plan: LSI







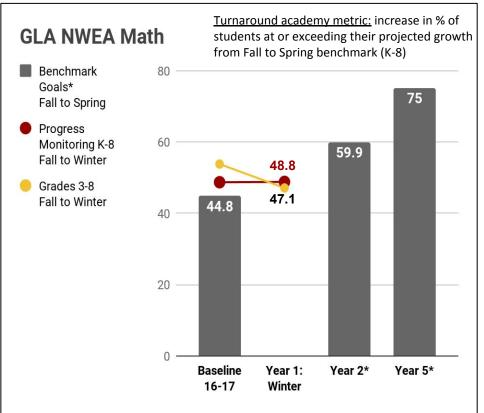
GLA Academic Leading Indicator: Reading



<u>NWEA Reading grade level breakdown</u>: Current Fall to Winter goal and growth comparison

GLA ELA	Fall Actual	Winter Goal	Winter Actual	Total Growth
Kindergarten	136	147	141	+ 5
Grade 1	152	163	165	+ 13
Grade 2	171	181	178	+ 7
Grade 3	183	191	187	+ 4
Grade 4	185	191	188	+ 3
Grade 5	197	202	199	+ 2
Grade 6	194	199	202	+ 8
Grade 7	201	205	201	0
Grade 8	208	210	210	+ 2

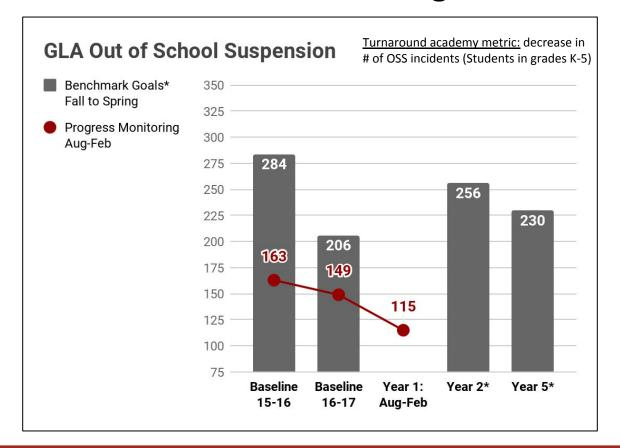
GLA Academic Leading Indicator: Math



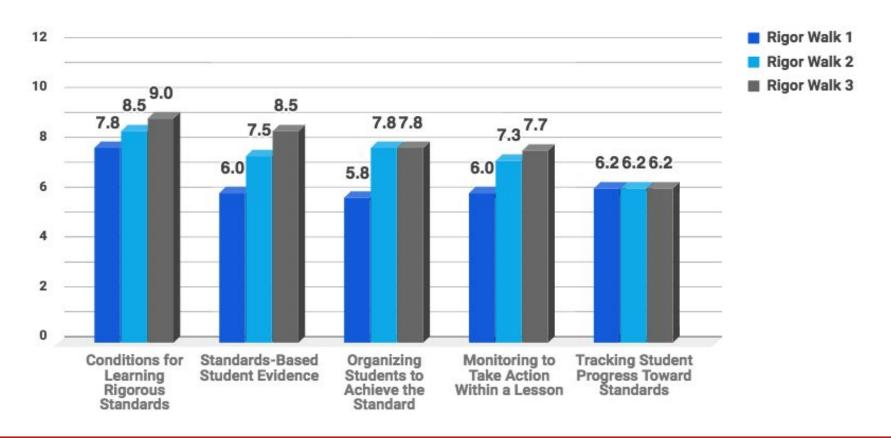
<u>NWEA Math grade level breakdown:</u> Current Fall to Winter goal and growth comparison

GLA Math	Fall Actual	Winter Goal	Winter Actual	Total Growth
Kindergarten	129	141	137	+ 8
Grade 1	151	163	167	+16
Grade 2	171	180	180	+ 9
Grade 3	182	190	189	+ 7
Grade 4	189	196	192	+ 3
Grade 5	199	205	205	+6
Grade 6	204	208	209	+ 5
Grade 7	208	211	212	+ 4
Grade 8	213	216	219	+6

GLA Climate and Culture Leading Indicator: OSS



GLA School Improvement Plan: LSI






"Glenwood Leadership Academy has been making significant progress in strengthening core instruction with a relentless focus on alignment to academic standards. When you walk the school, the instruction is noticeably improved – students are actively engaged with more rigorous tasks aligned to the standards. The principal, Tamara Skinner, is leading the work and owning the change process. This school is an example of instructional courage in action."

- Michael Toth
Founder and CEO of Learning Sciences International

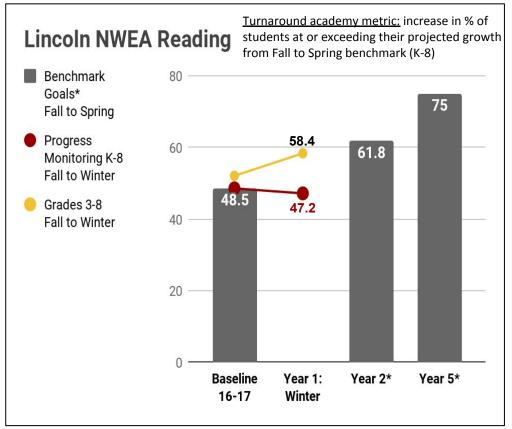








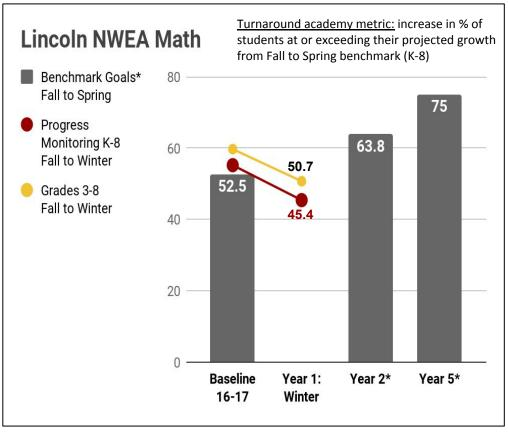
Lincoln Academic Leading Indicator: Reading



<u>NWEA Reading grade level breakdown</u>: Current Fall to Winter goal and growth comparison

Lincoln ELA	Fall Actual	Winter Goal	Winter Actual	Total Growth
Kindergarten	135	146	133	- 2
Grade 1	154	165	166	+ 12
Grade 2	167	177	169	+ 2
Grade 3	177	185	184	+ 7
Grade 4	186	193	195	+ 9
Grade 5	187	193	196	+ 9
Grade 6	204	208	208	+ 4
Grade 7	207	210	211	+ 4
Grade 8	218	220	220	+ 2

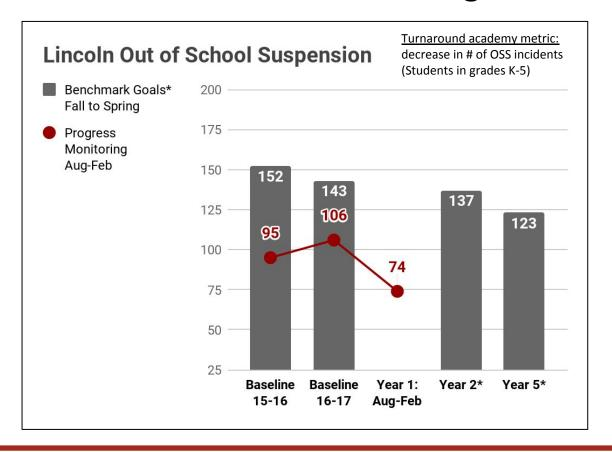
Lincoln Academic Leading Indicator: Math



<u>NWEA Math grade level breakdown</u>: Current Fall to Winter goal and growth comparison

Lincoln Math	Fall Actual	Winter Goal	Winter Actual	Total Growth
Kindergarten	130	142	134	+ 4
Grade 1	154	166	171	+ 17
Grade 2	167	177	174	+ 7
Grade 3	178	186	186	+ 8
Grade 4	191	198	195	+ 4
Grade 5	196	201	200	+4
Grade 6	208	213	217	+ 9
Grade 7	214	217	217	+ 3
Grade 8	217	228	229	+ 12

Lincoln Climate and Culture Leading Indicator: OSS



Lincoln School Improvement Plan: Coaching





EVSC Strategic Improvement System

