Indiana State Board of Education

Hoor Bhanpuri

Executive Director, K-12 Midwest Regional Office College Board

November 14th, 2018



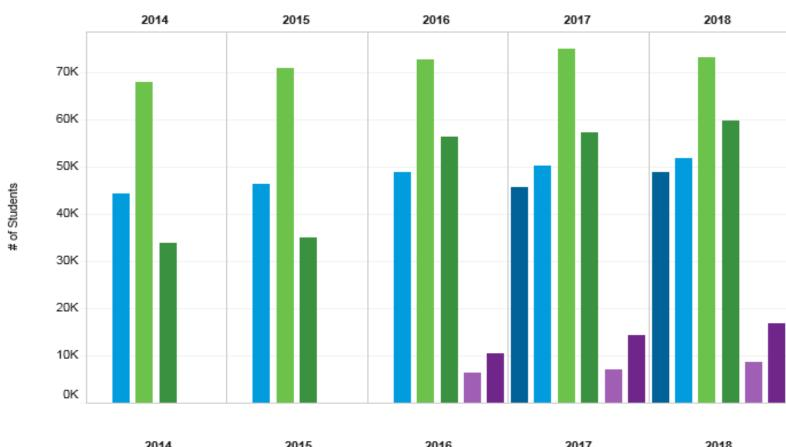
Indiana Overview of the Data

Summary:

Indiana continues to grow in the use of the SAT Suite of Assessments and Advanced Placement:

- Overall SAT scores have increased from 2017 to 2018
- 67 percent of graduates in the class of 2018 took the SAT during high school
- 69 percent of 11th graders took the PSAT/NMSQT in October 2017
- 84 percent of 10th graders took the PSAT/NMSQT in October 2017
- 53 percent of students who sat to take an AP exam received a qualifying score of 3 or higher on AP exams in 2018.
- 88,225 AP exams taken were taken by students in 2018.

Number of Students Taking SAT, AP and PSAT-Related Assessments

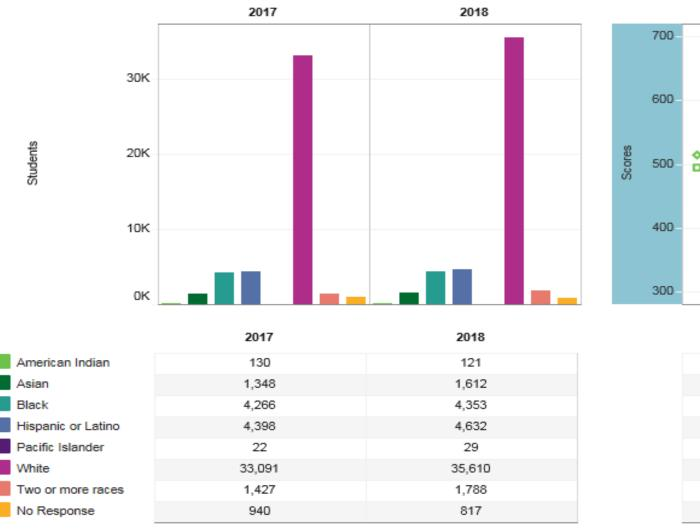


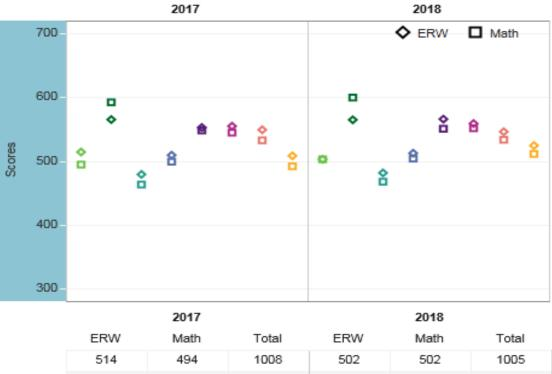
SAT Graduating Seniors
AP All Students
PSAT NMSQT/PSAT 10 - 10th Grade
PSAT NMSQT/PSAT 10 - 11th Grade
PSAT 8/9 - 8th Grade
PSAT 8/9 - 9th Grade
PSAT 6/9 - 9th Glade

2014	2015	2016	2017	2018
			45,622	48,962
44,390	46,466	48,804	50,154	51,814
67,921	70,983	72,877	74,935	73,150
33,900	35,100	56,489	57,285	59,715
		6,307	7,029	8,539
		10,531	14,403	16,908

SAT Participation by Race/Ethnicity

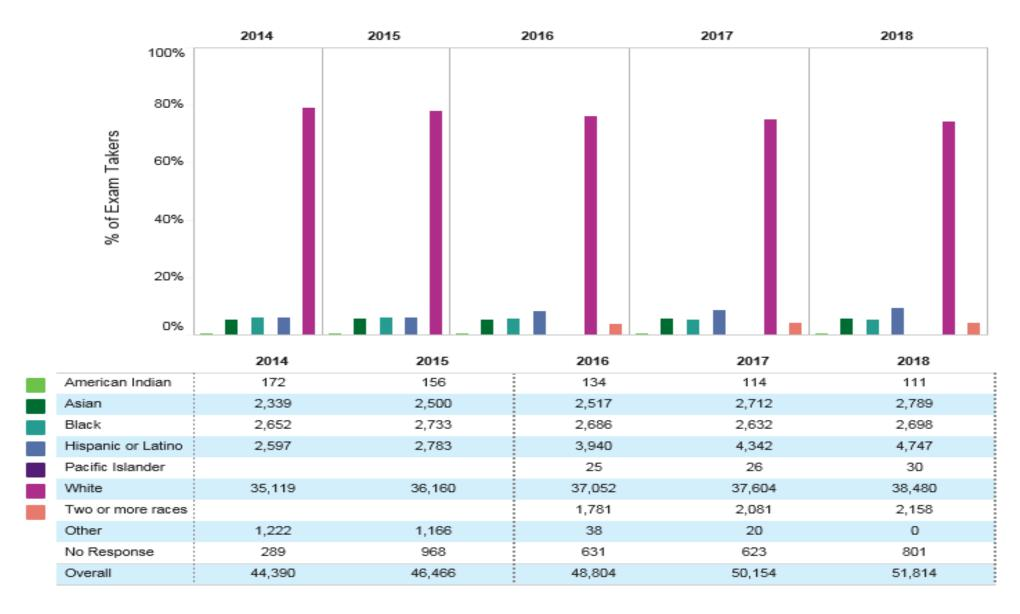
SAT Performance by Race/Ethnicity



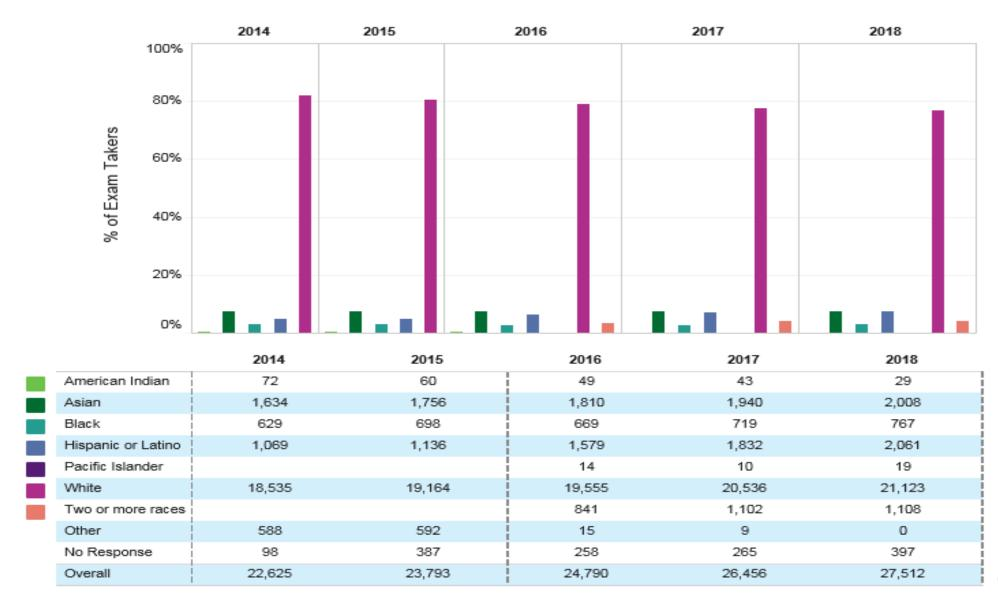


ERW	Math	Total	ERW	Math	Total
514	494	1008	502	502	1005
565	592	1157	564	599	1164
479	463	942	481	467	948
509	499	1008	512	504	1016
552	548	1100	566	550	1116
554	544	1099	559	551	1110
549	532	1081	546	533	1079
508	492	999	524	511	1035

AP: Participation by Race/Ethnicity - Students Taking One or More Exam



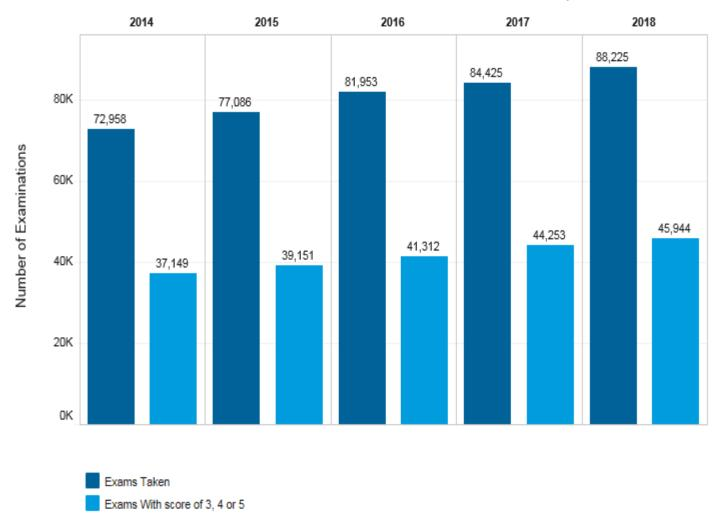
AP Performance by Race/Ethnicity - Students with Scores of 3, 4 or 5



AP Exam Growth in Indiana

- Of the 88,225 exams taken, 45,944 exams received a qualifying score of 3 or higher.
- Approximately 52 percent of all exams received a qualifying score of 3 or higher, which is an increase of 3.8 percent from 2017.
- Indiana has seen approximately 21 percent AP exam growth from 2014-2018.

AP: Number of Exams and Number of Exams with Scores of 3, 4 or 5



Thank you

Hoor Bhanpuri

Executive Director, K-12

hbhanpuri@collegeboard.org

Ashley Gibson

Director, Government Relations agibson@collegeboard.org



