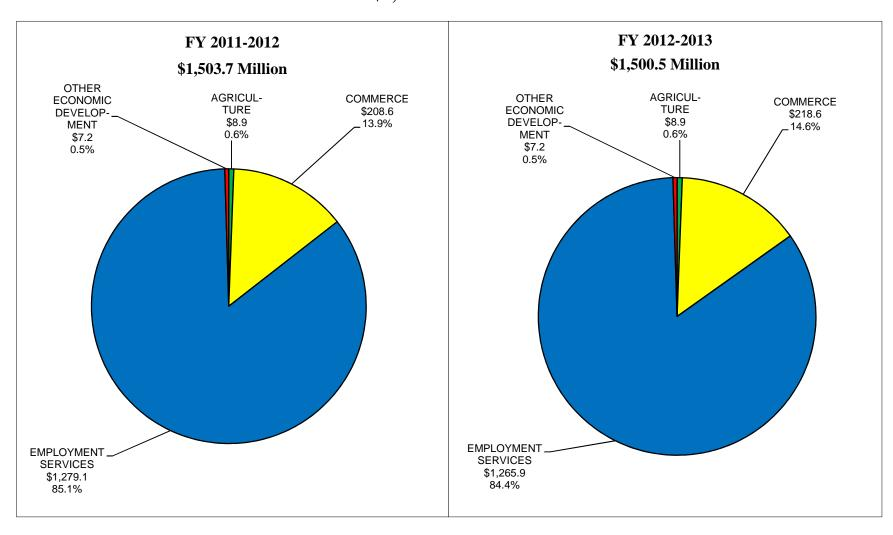
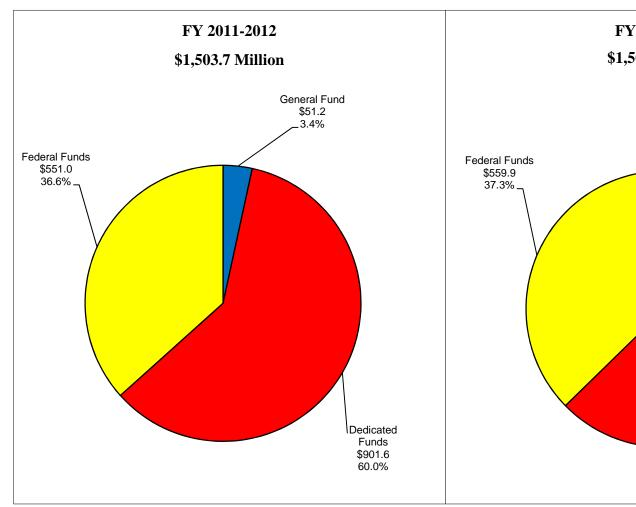
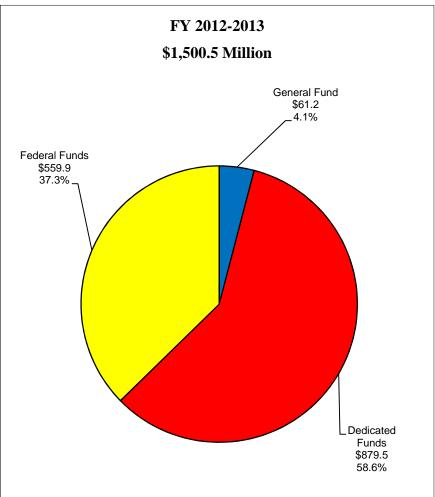
# IV — ECONOMIC DEVELOPMENT

# ECONOMIC DEVELOPMENT APPROPRIATIONS BY SUB-DIVISION SHARE 2011-2013 BIENNIUM \$3,004.3 MILLION



## ECONOMIC DEVELOPMENT APPROPRIATIONS BY FUND TYPE 2011-2013 BIENNIUM \$3,004.3 MILLION





	Fund	State Agency	Appropria	tions
Fund	Center	Appropriation Name	FY 2011-2012	FY 2012-2013
		ECONOMIC DEVELOPMENT		
		AGRICULTURE		
		Department of Agriculture		
		Office of the Commissioner of Agriculture		
10730	1000/100780	Office of the Commissioner of Agriculture - Administration		
		Gen General Fund	2,028,670	2,028,670
14541	1000/108410	Distributions to Food Banks		
		Gen General Fund	300,000	300,000
	-	Office of the Commissioner of Agriculture Totals	· · · · · · · · · · · · · · · · · · ·	· · ·
		General Fund	2,328,670	2,328,670
		Conservation		
5/310	6570/133080	Clean Water Indiana		
	1000/131080	Gen General Fund	500,000	500,000
		Ded Cigarette Tax	3,666,425	*
42140	3980/131000	Totals		3,666,425
40404	2000/420600		4,166,425	4,166,425
42134	3980/130600	Soil Conservation Division  Ded Cigarette Tax	1,582,884	1,582,884
60090	8084/000110	Ind. Dept. of Agriculture/U.S. Dept. of Education	1,302,004	1,302,004
00000	8084/000110	Fed Fed. Dept. of Education	139,404	139,404
		Conservation Totals	139,404	139,404
		General Fund	500,000	500,000
		Dedicated Funds	5,249,309	5,249,309
		Federal Funds	139,404	139,404
		Totals	5,888,713	5,888,713
		Agricultural Economic Development		
45750	6000/134600	Livestock Industry Promotion		
43730	0000/134000	Ded Dedicated Funds	35,000	35,000
60150	6000/163600	USDA Specialty Crop Grant	33,000	33,000
00100	0000/100000	Fed Federal Funds	280,000	280,000
60150	6000/181400	Indiana Organic Certification Cost-Sharing Program	200,000	200,000
00100	0000/101400	Fed Federal Funds	206,772	206,772
	-	Agricultural Economic Development Totals		200,772
		Dedicated Funds	35,000	35,000
		Federal Funds	486,772	486,772
		Totals	521,772	521,772
		Regulatory Affairs		
53810	5340/108190	Grain Buyers and Warehouse Licensing		
22310	13.57.50100	Ded Grain Buyers and Warehouse License	172,000	172,000

	Fund State Agency		Appropriations	
Fund	Center	Appropriation Name	FY 2011-2012	FY 2012-2013
		Department of Agriculture Totals		
		General Fund	2,828,670	2,828,670
		Dedicated Funds	5,456,309	5,456,309
	-	Federal Funds	626,176	626,176
		Totals	8,911,155	8,911,155
		COMMERCE		
		Lieutenant Governor		
11740	1000/101940	Office of Tourism		
		Gen General Fund	2,470,681	2,470,681
54810	6880/104090	Advertising Revenue		
		Ded Advertising Revenue	1,154,604	1,154,604
60210	6000/138100	State Energy Program		
14860	1000/108840	Gen General Fund	202,269	202,269
		Fed Federal Funds	619,000	619,000
	-	Totals	821,269	821,269
60230	6000/113800	Community Development Block Grant		
		Fed Federal Funds	33,999,739	33,999,739
46210	6000/143900	Commerce Stripperwell Loans		
43810	5910/100100	Ded Coal Technology Research	109,907	109,907
60230	6000/104890	Supplemental CDBG Disaster Grant		
		Fed Federal Funds	18,080,781	18,080,781
30230	6000/106660	Disaster Recovery Appropriation Grant (CDBG)		
		Fed Federal Funds	112,135,319	112,135,319
60200	6000/103180	Food Assistance Program		
16300	1000/122890	Gen General Fund	111,572	111,572
		Rural Development		
30456	6330/102930	Rural Economic Development Fund		
		Ded Tobacco Master Settlement Agreement	1,273,035	1,273,035
60230	6000/104890	Tfr Supplemental CDBG Disaster Grant	65,000	65,000
	6000/106660	Tfr Disaster Recovery Appropriation Grant (CDBG)	92,000	92,000
		Totals	1,430,035	1,430,035
		Lieutenant Governor Totals		
		General Fund	2,784,522	2,784,522
		Dedicated Funds	2,537,546	2,537,546
		Federal Funds	164,834,839	164,834,839
		Totals	170,156,907	170,156,907

	Fund	State Agency	Appropriations	
Fund	Center	Appropriation Name	FY 2011-2012	FY 2012-2013
		Indiana Economic Development Corporation		
		Administration		
12090	1000/102600	Administrative and Financial Services		
		Gen General Fund	6,423,392	6,423,392
45770	6000/135100	Ded Training 2000	185,630	185,630
52210	6690/126000	Ded Industrial Development Grant	52,139	52,139
	•	Totals	6,661,161	6,661,161
12170	1000/102680	International Trade		
		Gen General Fund	1,232,197	1,232,197
32010	2180/126100	Enterprise Zone Program		
		Ded Enterprise Zone	85,000	85,000
61510	6000/101700	Small Business Development Centers		
		Fed Federal Funds	2,220,618	2,220,618
	-	Administration Totals		
		General Fund	7,655,589	7,655,589
		Dedicated Funds	322,769	322,769
		Federal Funds	2,220,618	2,220,618
		Totals	10,198,976	10,198,976
		Economic Development Funds		
17080	1000/158340	LEDO/REDO Matching Grant Program		
		Gen General Fund	300,000	300,000
45770	6000/135100	Training 2000		
18217	1000/419910	Gen General Fund	9,234,459	9,234,459
18219	1000/419950	Business Promotion Program		
		Gen General Fund	870,879	870,879
17010	1000/142170	Orange County Regional Economic Development		
		Ded Dedicated Funds	1,075,000	1,075,000
48340	6000/192000	Indiana Promotion Fund		
		Ded Dedicated Funds	24,500	24,500
45810	6000/136600	Economic Development Grant and Loan Program		
18206	1000/419940	Gen General Fund	427,866	427,866
52210	6690/126000	Industrial Development Grant Program		
18205	1000/419930	Gen General Fund	3,250,000	3,250,000
43010		21st Century Research & Technology Fund		
17156	1000/210250	Gen General Fund	10,000,000	20,000,000
		Economic Development Funds Totals		
		General Fund	24,083,204	34,083,204
		Dedicated Funds	1,099,500	1,099,500
	-		25,182,704	35,182,704
		Indiana Economic Development Corporation Totals		
		General Fund	31,738,793	41,738,793
		Dedicated Funds	1,422,269	1,422,269
		Federal Funds	2,220,618	2,220,618
		Totals	35,381,680	45,381,680

### IV-4

Fund	Fund Center	State Agency Appropriation Name	Appropri FY 2011-2012	ations FY 2012-2013
	-	Economic Development Organizations		00
		Housing and Community Development Authority		
14770	1000/108720	Indiana Individual Development Accounts		
38325	3160/109560	Ded Dedicated Funds	1,000,000	1,000,000
17075	1000/150500	Mortgage Foreclosure Counseling		
43916	6000/110780	Ded Home Ownership Education	1,693,924	1,693,924
		Housing and Community Development Authority Totals  Dedicated Funds	2,693,924	2,693,924
47980	6000/185000	Northwest Indiana Regional Development Authority		
	_	Ded Dedicated Funds	361,710	361,710
		Economic Development Organizations Totals		
	_		3,055,634	3,055,634
		COMMERCE TOTALS		
		General Fund	34,523,315	44,523,315
		Dedicated Funds	7,015,449	7,015,449
	-	Federal Funds Totals	167,055,457 208,594,221	167,055,457 218,594,221
00440	0740/454000			
62410	6710/151000	Administration		
15950	1000/121760	Gen General Fund	361,000	361,000
		Fed Employment Security Administration	91,078,142	95,787,815
4.4000	4000/400040	Totals	91,439,142	96,148,815
14660	1000/108610	Women's Commission	101 140	101 140
45960	6000/137400	Gen General Fund Indiana Commission for Women Special Fund	101,149	101,149
43000	0000/13/400	Ded Dedicated Funds	9,066	9,066
14890	1000/108890	Native American Indian Affairs Commission	0,000	5,000
14000	1000/100000	Gen General Fund	76,679	76,679
14545	1000/108450	Commission on Hispanic/Latino Affairs	. 0,0.0	. 0,0. 0
		Gen General Fund	105,600	105,600
47950	6000/184400	Commission on Hispanic/Latino Affairs Special Fund	•	,
		Ded Dedicated Funds	772	772
58057	8000/058057	High Growth ARRA		
		Fed ARRA	747,881	0
		Administration Totals		
		General Fund	644,428	644,428
		Dedicated Funds	9,838	9,838
		Federal Funds	91,826,023	95,787,815
		Totals	92,480,289	96,442,081

	Fund State Agency		Appropriations	
Fund	Center	Appropriation Name	FY 2011-2012	FY 2012-2013
		Training Services		
62410	6000/182400	DWD Trade Adjustment Act		
		Fed Federal Funds	23,814,237	22,626,851
		DWD Employment Services		
70040	6740/151300	Benefit Fund		
		Ded Employment Security Benefits	874,300,000	852,200,000
		Fed Employment Security Benefits	9,800,000	9,800,000
	-	Totals	884,100,000	862,000,000
52410	6750/151400	Special Employment Security		
		Ded Employment Security Special	8,200,000	8,200,000
70050	6770/151700	Benefits Fund (Federal)	-,,	-,,
70000	0110/101100	Fed Employment Security Federal Benefit	150,000,000	150,000,000
70060	6780/151800	Trade Expansion Benefits	100,000,000	100,000,000
70000	0700/131000	Fed Employment Security Trade Exp. Benefit	33,734,886	25 424 925
	_	DWD Employment Services Totals		35,424,835
		• •	000 500 000	000 400 000
		Dedicated Funds Federal Funds	882,500,000 193,534,886	860,400,000
		Totals	1,076,034,886	195,224,835 1,055,624,835
		Vocational and Technical Education		
62420	6000/110720	Adult Education Distribution		
12555	1000/109880	Gen General Fund	12,600,000	12,600,000
		Fed Federal Funds	9,771,974	9,771,974
	-		22,371,974	22,371,974
62410	6000/158800	Workforce Investment Act Fund		
		Fed Federal Funds	64,366,443	68,795,422
		Vocational and Technical Education Totals		
		General Fund	12,600,000	12,600,000
		Federal Funds	74,138,417	78,567,396
	_	Totals	86,738,417	91,167,396
		EMPLOYMENT SERVICES TOTALS		
		General Fund	13,244,428	13,244,428
		Dedicated Funds	882,509,838	860,409,838
		Federal Funds	383,313,563	392,206,897
		Totals	1,279,067,829	1,265,861,163
		OTHER ECONOMIC DEVELOPMENT		
48130	6000/187800	Indiana State Fair Commission		
		Ded Dedicated Funds	6,572,000	6,572,000
13812	1000/106860	State Fair	. ,	
		Gen General Fund	600,000	600,000
		Con Contrain and	555,556	000,000

 ${\rm IV}\text{-}6$  ECONOMIC DEVELOPMENT

	Fund Center	State Agency Appropriation Name	Appropriations	
Fund			FY 2011-2012	FY 2012-2013
		Indiana State Fair Commission Totals		
		General Fund	600,000	600,000
		Dedicated Funds	6,572,000	6,572,000
		Totals	7,172,000	7,172,000
		OTHER ECONOMIC DEVELOPMENT TOTALS		
		General Fund	600,000	600,000
		Dedicated Funds	6,572,000	6,572,000
		Totals	7,172,000	7,172,000
		ECONOMIC DEVELOPMENT TOTALS		
		General Fund	51,196,413	61,196,413
		Dedicated Funds	901,553,596	879,453,596
		Federal Funds	550,995,196	559,888,530
		Totals	1,503,745,205	1,500,538,539