# **B** — APPROPRIATIONS OVERVIEW

## **Functional Summary**

Function	FY 2011-2012	FY 2012-2013
GRANE	TOTALS	
GENERAL GOVERNMENT		
General	733,799,632	814,322,141
Dedicated	271,600,675	225,331,007
Federal	10,481,813	10,481,813
Totals	1,015,882,120	1,050,134,961
PUBLIC SAFETY		
General	818,398,163	826,144,837
Dedicated	501,669,450	508,026,108
Federal	118,783,011	108,582,994
Totals	1,438,850,624	1,442,753,939
CONSERVATION AND ENVIRONMENT		
General	91,306,490	90,548,490
Dedicated	156,638,840	156,638,840
Federal	55,344,927	55,344,927
Totals	303,290,257	302,532,257
ECONOMIC DEVELOPMENT		
General	51,196,413	61,196,413
Dedicated	901,553,596	879,453,596
Federal	550,995,196	559,888,530
Totals	1,503,745,205	1,500,538,539
	,, -,	, , ,
TRANSPORTATION		
General	42,581,051	42,581,051
Dedicated	1,497,017,131	1,026,156,939
Federal	934,200,000	989,140,000
Local	700,000	700,000
Totals	2,474,498,182	2,058,577,990
HEALTH AND HUMAN SERVICES		
General	3,092,433,630	3,259,509,096
Dedicated	393,466,171	391,654,479
Federal	5,810,411,218	6,161,561,942
Totals	9,296,311,019	9,812,725,517
EDUCATION		
General	8,981,350,868	9,053,702,992
Dedicated	142,796,910	179,496,910
Federal	1,042,500,779	1,041,271,427
Local	5,000	5,000
Totals	10,166,653,557	10,274,476,329

Functional	Summary
------------	---------

FY 2011-2012	FY 2012-2013
169,600,000	169,600,000
299,448,875	299,448,875
6,513,185	6,513,185
475,562,060	475,562,060
13,980,666,247	14,317,605,020
4,164,191,648	3,666,206,754
4,164,191,648 8,522,716,944	3,666,206,754 8,926,271,633
-	169,600,000 299,448,875 6,513,185 475,562,060

## **Functional Summary**

Function	FY 2011-2012	FY 2012-2013
OPEF	RATING	
GENERAL GOVERNMENT		
General	541,012,584	628,866,482
Dedicated	260,670,365	214,400,212
Federal	10,481,813	10,481,813
Totals	812,164,762	853,748,507
PUBLIC SAFETY		
General	762,465,060	770,332,963
Dedicated	485,547,804	491,458,241
Federal	118,783,011	108,582,994
Totals	1,366,795,875	1,370,374,198
CONSERVATION AND ENVIRONMENT		
General	73,239,701	73,239,701
Dedicated	154,338,840	154,338,840
Federal	55,344,927	55,344,927
Totals	282,923,468	282,923,468
ECONOMIC DEVELOPMENT		
General	51,196,413	61,196,413
Dedicated	901,553,596	879,453,596
Federal	550,995,196	559,888,530
Totals	1,503,745,205	1,500,538,539
TRANSPORTATION		
General	42,581,051	42,581,051
Dedicated	1,483,317,131	1,012,456,939
Federal	934,200,000	989,140,000
Local	700,000	700,000
Totals	2,460,798,182	2,044,877,990
HEALTH AND HUMAN SERVICES		
General	3,089,091,218	3,256,166,685
Dedicated	385,214,141	385,214,141
Federal	5,810,411,218	6,161,561,942
Totals	9,284,716,577	9,802,942,768
EDUCATION		
General	8,981,350,868	9,053,702,992
Dedicated	142,796,910	179,496,910
Federal	1,042,500,779	1,041,271,427
Local	5,000	5,000
Totals	10,166,653,557	10,274,476,329

FY 2011-2012	FY 2012-2013
169,600,000	169,600,000
299,448,875	299,448,875
6,513,185	6,513,185
475,562,060	475,562,060
13,710,536,895	14,055,686,287
4,112,887,662	3,616,267,754
4,112,887,662 8,522,716,944	3,616,267,754 8,926,271,633
	169,600,000 299,448,875 6,513,185 475,562,060

## **Functional Summary**

Function	FY 2011-2012	FY 2012-2013
CONSTRU	CTION	
GENERAL GOVERNMENT		
General	192,787,048	185,455,659
Dedicated	10,930,310	10,930,795
Totals	203,717,358	196,386,454
PUBLIC SAFETY		
General	55,933,103	55,811,874
Dedicated	16,121,646	16,567,867
Totals	72,054,749	72,379,741
CONSERVATION AND ENVIRONMENT		
General	18,066,789	17,308,789
Dedicated	2,300,000	2,300,000
Totals	20,366,789	19,608,789
TRANSPORTATION		
Dedicated	13,700,000	13,700,000
HEALTH AND HUMAN SERVICES		
General	3,342,412	3,342,411
Dedicated	8,252,030	6,440,338
Totals	11,594,442	9,782,749
TOTAL CONSTRUCTION		
General	270,129,352	261,918,733
Dedicated	51,303,986	49,939,000
Totals	321,433,338	311,857,733

(This page intentionally left blank.)

gency	Fund Type	FY 2011-2012	FY 2012-2013
3 House of Representatives			
·	General	19,023,064	19,520,024
4 Senate			
	General	13,544,918	14,763,784
15 Indiana Lobby Registration Comn			
	General	271,910	271,910
17 Legislative Council and the Legisl			
	General	12,570,549	13,070,549
	Dedicated Total	<u> </u>	10,000 13,080,549
	TOTAL	12,300,349	13,000,049
19 Commission on Uniform State La		10 <b>-</b> 0 (	
	General	43,584	43,584
22 Supreme Court			
	General	110,378,857	110,378,857
	Dedicated	18,327,411	18,258,258
	Federal	1,756,783	1,756,783
	Total	130,463,051	130,393,898
23 Court of Appeals			
	General	10,316,741	10,316,741
26 Judicial Center			
	General	3,143,182	3,143,182
28 Tax Court			
	General	673,013	673,013
30 Governor's Office			
	General	2,239,470	2,239,470
32 Criminal Justice Institute			
	General	4,930,820	4,930,820
	Dedicated	6,980,324	6,998,880
	Federal	36,513,913	34,058,913
	Total	48,425,057	45,988,613
34 Washington Liaison Office			
	General	36,781	36,781
35 Governor's Council for Developm	ental Disabilities		
	Federal	1,988,718	1,988,718
		.,,	.,,

	Fund Type	FY 2011-2012	FY 2012-2013
36 Department of Agriculture			
1 0	General	2,828,670	2,828,670
	Dedicated	5,456,309	5,456,309
	Federal	626,176	626,176
	Total	8,911,155	8,911,15
38 Lieutenant Governor			
	General	4,723,814	4,723,814
	Dedicated	2,537,546	2,537,540
	Federal Total	<u>    164,834,839</u> 172,096,199	164,834,839 172,096,199
	TOTAL	172,030,133	172,030,13
39 Prosecuting Attorneys' Council	General	1,215,276	1,215,27
	Dedicated	105,328	105,32
	Total	1,320,604	1,320,60
40 Secretary of State			
TO OCCICIALY OF OLALE	General	1,809,249	1,809,24
	Dedicated	4,527,021	4,527,02
	Total	6,336,270	6,336,27
44 Indiana Protection and Advocacy Se	ervices Commiss	sion	
	Dedicated	6,330	6,33
	Federal	2,450,236	2,450,23
	Total	2,456,566	2,456,56
46 Attorney General			
	General	14,359,634	14,359,63
	Dedicated	9,632,118	9,632,11
	Federal	3,524,348	3,524,34
	Total	27,516,100	27,516,10
48 Treasurer of State			
	General	783,095	783,09
50 Auditor of State			
	General	174,843,653	174,843,65
	Dedicated	618,190,128	618,190,12
	Total	793,033,781	793,033,78
55 Office of Management and Budget			
55 Office of Management and Budget	General	980,324	980,324
55 Office of Management and Budget 56 Office of Federal Grants and Procur		980,324	980,32

ency	Fund Type	FY 2011-2012	FY 2012-2013
57 State Budget Agency			
	General	245,537,195	278,068,482
	Dedicated	71,691,022	71,691,022
	Local	6,513,185	6,513,185
	Total	323,741,402	356,272,689
61 Department of Administration			
	General	135,849,238	129,430,970
	Dedicated	17,534,058	17,556,863
	Federal	184,074	184,074
	Total	153,567,370	147,171,907
62 Commission on Public Records			
	General	1,389,504	1,389,504
	Dedicated	400,089	400,089
	Total	1,789,593	1,789,593
63 Indiana Election Division			
	General	1,897,752	1,897,752
64 Office of the Public Access Couns	selor		
	General	138,589	138,589
67 Office of Technology			
	Dedicated	1,635,513	1,635,513
70 State Personnel Department			
	General	3,167,003	3,167,003
72 Public Employees' Retirement Fu	nd*		
	General	144,709,364	196,307,436
	Dedicated	133,062,226	88,322,226
	Total	277,771,590	284,629,662
74 State Employees' Appeals Comm	ission		
	General	164,283	164,283
75 Office of Inspector General			
- <b>I</b>	General	1,232,437	1,232,437
80 State Board of Accounts			
	General	18,496,163	18,536,163
	Dedicated	868,092	868,092
	Total	19,364,255	19,404,255

gency	Fund Type	FY 2011-2012	FY 2012-2013
90 Department of Revenue			
·	General	50,345,804	50,345,804
	Dedicated	14,646,497	14,646,497
	Total	64,992,301	64,992,301
100 Indiana State Police	_		
	General	58,548,171	58,548,171
	Dedicated	107,398,550	107,398,550
	Federal Total	7,710,422 173,657,143	7,710,422
103 Law Enforcement Training Academ	General	1,862,289	1,862,289
	Dedicated	2,555,415	2,715,416
	Total	4,417,704	4,577,705
110 Adjutant General			
	General	12,870,573	12,870,573
	Dedicated	300,000	300,000
	Federal	40,076,390	32,331,373
	Total	53,246,963	45,501,946
115 State Department of Toxicology			
	General	2,093,873	2,093,873
160 Department of Veterans' Affairs			
	General	636,194	636,194
	Dedicated	450,000	450,000
	Federal Total	<u>440,967</u> 1,527,161	440,967 1,527,161
100 Indiana Coming Commission			
190 Indiana Gaming Commission	Dedicated	21,580,601	21,580,601
195 Indiana Department of Gaming Res	search		
· · · · · · · · · · · · · · · · · · ·	General	190,999	190,999
200 Utility Regulatory Commission			
	Dedicated	8,352,105	8,352,105
	Federal	295,061	295,061
	Total	8,647,166	8,647,166
205 Utility Consumer Counselor			-
	Dedicated	6,516,411	6,519,117
208 Department of Financial Institutions			
	Dedicated	7,641,949	7,681,949

gency	Fund Type	FY 2011-2012	FY 2012-2013
210 Department of Insurance			
	Dedicated	131,190,327	131,190,327
	Federal	2,823,609	2,823,609
	Total	134,013,936	134,013,936
215 Department of Local Government Fi	nance		
	General	3,861,345	3,861,345
217 Indiana Board of Tax Review			
	General	1,118,587	1,118,587
220 Workers' Compensation Board			
	General	1,801,538	1,801,538
	Dedicated	4,832,965	4,832,965
	Total	6,634,503	6,634,503
225 Department of Labor			
	General	2,906,624	2,978,530
	Dedicated	350,032	350,032
	Federal	3,181,261	3,181,26
	Total	6,437,917	6,509,823
230 Alcohol and Tobacco Commission			
	Dedicated	19,371,203	19,371,203
235 Bureau of Motor Vehicles		54 000 000	50 000 50
	Dedicated	51,983,028	56,832,528
240 Coroners' Training Board			
	Dedicated	400,000	400,000
250 Professional Licensing Agency			
	General	4,982,978	4,982,978
	Dedicated	1,063,783	1,063,783
	Federal Total	<u>409,366</u> 6,456,127	409,366
259 Civil Dights Commission			
258 Civil Rights Commission	General	1,878,886	1,878,886
	Federal	331,200	331,200
	Total	2,210,086	2,210,086
260 Indiana Economic Development Cor	poration		
-	General	31,738,793	41,738,793
	Dedicated	1,422,269	1,422,269
	Federal	2,220,618	2,220,618
	Total	35,381,680	45,381,680

gency	Fund Type	FY 2011-2012	FY 2012-2013
263 Housing and Community Developmer	ot Authority		
	Dedicated	2,693,924	2,693,924
	Douloutou	2,000,021	2,000,02
265 Indiana Horse Racing Commission			
Ũ	Dedicated	26,645,880	25,184,880
286 Integrated Public Safety Commission			
	Dedicated	12,042,700	12,042,700
	Federal	500,000	500,000
	Total	12,542,700	12,542,700
300 Department of Natural Resources			
	General	63,202,814	63,202,814
	Dedicated	68,827,501	68,827,50 <sup>2</sup>
	Federal	31,425,226	31,425,226
	Total	163,455,541	163,455,54
			, ,-
303 Indiana State Museum and Historic S	ites Corporatio	n	
	Dedicated	850,000	850,00
310 White River State Park Development	Commission		
	General	814,445	814,44
315 World War Memorial Commission			
	General	2,449,145	1,691,14
	Dedicated	76,926	76,920
	Total	2,526,071	1,768,07
		_,,	.,,
322 Kankakee River Basin Commission			
	General	57,509	57,509
	Dedicated	500,000	500,00
	Total	557,509	557,50
325 Maumee River Basin Commission	<b>A</b>		
	General	57,509	57,509
330 St. Joseph River Basin Commission			
330 St. Joseph River Basin Commission	General	57,509	57,509
	Jeneral	57,508	57,50
340 Bureau of Motor Vehicles Commissio	n		
	Dedicated	74,594,057	74,594,057
		,	,,-
351 State Board of Animal Health			
	General	5,840,459	5,840,459
	Dedicated	20,642	20,642
	Federal	1,907,618	1,907,618
	Total		7,768,719

gency	Fund Type	FY 2011-2012	FY 2012-2013
385 Department of Homeland Security			
,	General	121,646	121,646
	Dedicated	16,131,369	16,131,369
	Federal	19,913,422	19,913,422
	Total	36,166,437	36,166,437
400 State Department of Health			
	General	30,332,681	30,332,681
	Dedicated	100,898,585	100,898,585
	Federal	226,506,598	224,799,572
	Total	357,737,864	356,030,838
405 Family and Social Services Adminis	stration		
	General	16,764,735	16,764,735
	Federal	12,647,079	12,647,079
	Total	29,411,814	29,411,814
410 Division of Mental Health			
	General	131,080,832	131,080,832
	Dedicated	24,312,439	24,312,439
	Federal	65,526,739	65,521,063
	Total	220,920,010	220,914,334
415 Evansville Psychiatric Children's Ce	enter		
	General	119,600	119,600
	Dedicated	1,719,954	1,592,838
	Federal	2,466,630	2,466,630
	Total	4,306,184	4,179,068
425 Evansville State Hospital			
	General	20,548,148	20,548,147
	Dedicated	4,100,008	4,767,508
	Federal	3,661,326	3,661,326
	Total	28,309,482	28,976,981
430 Madison State Hospital			
	General	22,097,839	22,097,839
	Dedicated	5,754,681	5,754,681
	Federal	1,906,143	1,906,143
	Total	29,758,663	29,758,663
435 Logansport State Hospital			
	General	22,524,347	22,524,347
	Dedicated	6,890,820	6,337,620
	Federal	2,732,362	2,732,362
	Total	32,147,529	31,594,329

gency	Fund Type	FY 2011-2012	FY 2012-2013
440 Richmond State Hospital			
	General	31,106,566	31,106,566
	Dedicated	3,565,466	2,639,314
	Federal	2,216,773	2,216,773
	Total	36,888,805	35,962,653
450 Larue Carter Memorial Hospital			
	General	20,863,350	20,863,350
	Dedicated	3,270,060	3,270,060
	Federal	5,573,907	5,573,907
	Total	29,707,317	29,707,317
495 Department of Environmental Man	agement		
	General	24,338,601	24,338,601
	Dedicated	86,384,413	86,384,413
	Federal	23,919,701	23,919,701
	Total	134,642,715	134,642,715
496 Office of Environmental Adjudication	on		
	General	328,958	328,958
497 Division of Disability & Rehabilitation	on Services		
	General	130,373,522	130,373,522
	Dedicated	20,503,319	20,503,319
	Federal	173,031,857	173,031,857
	Total	323,908,698	323,908,698
498 Division of Aging Administration			
	General	65,553,385	65,553,385
	Dedicated	1,460,798	1,460,798
	Federal	39,421,366	38,871,366
	Total	106,435,549	105,885,549
500 Division of Family Resources	_		
	General	175,108,656	176,184,123
	Dedicated	1,707,219	1,707,219
	Federal	490,787,717	488,501,143
	Total	667,603,592	666,392,485
502 Department of Child Services			
	General	528,947,212	528,947,212
	Dedicated	7,926,332	7,926,332
	Federal	255,823,000	255,823,000
	Total	792,696,544	792,696,544

gency	Fund Type	FY 2011-2012	FY 2012-2013
503 Office of Medicaid Policy and Pla	anning		
,	General	1,857,803,064	2,023,803,064
	Dedicated	195,868,377	195,868,377
	Federal	4,518,142,511	4,873,842,51
	Total	6,571,813,952	7,093,513,952
505 Education Employment Relation	s Board		
	General	1,544,347	1,544,347
510 Department of Workforce Develo	•		
	General	13,244,428	13,244,428
	Dedicated	882,509,838	860,409,838
	Federal	383,313,563	392,206,897
	Total	1,279,067,829	1,265,861,16
515 Industry and Farms Division			
	Dedicated	44,404,805	45,404,480
550 Indiana School for the Blind and			
	General	10,912,579	10,912,57
	Dedicated	376,696	376,69
	Federal	135,610	135,61
	Total	11,424,885	11,424,88
560 Indiana School for the Deaf			
	General	16,622,664	16,622,664
	Dedicated	872,723	-
	Federal	233,500	233,50
	Total	17,728,887	16,856,16
570 Indiana Veterans' Home			
	General	10,893,256	10,893,25
	Dedicated	13,782,364	13,782,36
	Federal Total	<u>4,718,179</u> 29,393,799	4,718,179
COE Dublic Defenden		· · · -	, , -
605 Public Defender	General	6,664,916	6,664,91
607 Honry illo Correctional Facility			. ,
607 Henryville Correctional Facility	General	2,569,557	2,569,55
610 Public Defender Council			
610 Public Defender Council	General	1.364.097	1.364.09
610 Public Defender Council	General Dedicated	1,364,097 179,800	1,364,09 179,800

#### B-16

gency	Fund Type	FY 2011-2012	FY 2012-2013
614 Chain O' Lakes Correctional Facility			
,	General	2,310,088	2,310,08
	Dedicated	-	500,00
	Total	2,310,088	2,810,088
615 Department of Correction			
	General	229,090,701	236,203,67
	Dedicated	1,150,001	1,150,00
	Federal Total	4,368,550 234,609,252	4,368,55
		,	, ,
616 North Central Juvenile Facility	General	10,936,649	10,936,64
	Concia	10,000,040	10,000,04
618 Miami Correctional Facility	General	32,573,680	32,573,68
	General	52,575,000	32,373,00
620 Indiana State Prison	General	25 142 206	25 142 20
	Dedicated	35,142,206 2,898,000	35,142,20 600,00
	Total	38,040,206	35,742,20
630 Pendleton Correctional Facility			
cool i chalción concelional i acimy	General	31,787,375	31,787,37
	Dedicated	265,000	3,450,00
	Total	32,052,375	35,237,37
635 Correctional Industrial Facility			
	General	20,062,453	20,062,45
	Dedicated	326,000	700,00
	Total	20,388,453	20,762,45
640 Women's Prison			
	General	8,860,611	8,860,61
	Dedicated	-	212,50
	Total	8,860,611	9,073,11
645 New Castle Correctional Facility			
	General	34,326,142	35,009,16
	Dedicated Total	<u>43,800</u> 34,369,942	321,200 35,330,36
		- ,,,,,,,,,,	20,000,00
650 Putnamville Correctional Facility	General	31,512,147	31,512,14
	Dedicated	1,255,000	565,00
	Total	32,767,147	32,077,14

gency	Fund Type	FY 2011-2012	FY 2012-2013
655 Pendleton Juvenile Correctional F	acility		
	General	15,640,582	15,640,58
	Federal	752,199	752,19
	Total	16,392,781	16,392,78
660 Indianapolis Re-entry Education F	acility		
	General	11,080,711	11,080,71
	Dedicated	291,000	-
	Total	11,371,711	11,080,71
661 Camp Summit Correctional Facili	ty		
	General	3,732,634	3,732,63
665 Wabash Valley Correctional Facil	ity		
	General	37,601,986	37,601,98
	Dedicated	-	160,00
	Total	37,601,986	37,761,98
667 Madison Correctional Facility			
	General	7,781,550	7,781,55
	Dedicated	90,000	-
	Total	7,871,550	7,781,55
672 Madison Juvenile Correctional Fa			
	General	5,264,398	5,264,39
675 Branchville Correctional Facility			
	General	18,696,239	18,696,23
680 Westville Correctional Facility			
	General	46,453,319	46,453,31
	Dedicated	2,300,000	-
	Total	48,753,319	46,453,31
685 Rockville Correctional Facility for			
	General	15,254,319	15,254,31
687 South Bend Juvenile Correctional	•		
	General	7,207,407	7,207,40
690 Plainfield Correctional Facility			
	General	20,977,938	20,977,93
	Dedicated	-	966,00
	Total	20,977,938	21,943,93

gency	Fund Type	FY 2011-2012	FY 2012-2013
695 Reception and Diagnostic Center			
	General	12,172,246	12,172,246
	Dedicated	242,000	500,000
	Total	12,414,246	12,672,246
697 Edinburgh Correctional Facility			
	General	3,922,948	3,922,94
700 Department of Education			
	General	6,550,689,987	6,595,589,98
	Dedicated	13,648,737	14,648,73
	Federal	673,310,180	672,080,828
	Local	5,000	5,00
	Total	7,237,653,904	7,282,324,55
703 Commission on Proprietary Education	on		
	General	273,550	273,55
	Dedicated	24,638	24,63
	Total	298,188	298,18
705 Arts Commission			
	General	2,722,013	2,722,013
	Federal	873,095	873,09
	Total	3,595,108	3,595,10
710 Ivy Tech Community College			
	General	217,321,276	218,309,039
715 State Student Assistance Commission			
	General	275,097,709	280,920,073
	Federal	5,595,657	5,595,65
	Total	280,693,366	286,515,73
718 School Lunch Division			
	Dedicated	1,715,250	1,715,25
	Federal	356,597,217	356,597,21
	Total	358,312,467	358,312,46
719 Commission for Higher Education			
	General	2,302,874	2,302,874
	Dedicated	2,536,823	2,536,823
	Federal	3,108,207	3,108,207
	Total	7,947,904	7,947,904

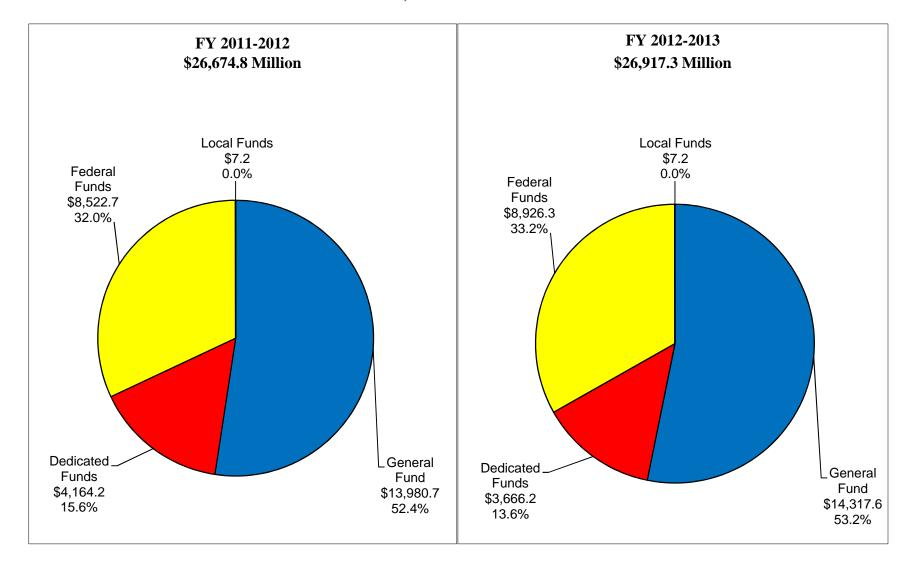
igency	Fund Type	FY 2011-2012	FY 2012-2013
720 Office of Faith Based and Commu	nity Initiatives		
	General	246,969	246,969
	Dedicated	7,399	7,399
	Federal	5,016,608	5,016,608
	Total	5,270,976	5,270,976
730 State Library			
2	General	4,322,225	4,322,225
	Dedicated	342,765	342,765
	Federal	3,016,423	3,016,423
	Total	7,681,413	7,681,413
735 Historical Bureau			
	General	326,618	326,618
	Dedicated	48,489	48,489
	Total	375,107	375,107
740 Indiana State Teachers' Retiremen	nt Fund*		
	General	725,400,000	747,200,000
	Dedicated	118,866,574	154,566,574
	Total	844,266,574	901,766,574
741 Northwest Indiana Regional Devel	opment Authority		
	Dedicated	361,710	361,710
750 Indiana University			
	General	513,442,026	510,099,501
	Dedicated	1,963,271	1,963,271
	Total	515,405,297	512,062,772
755 Medical Education Board			
	General	1,909,998	1,909,998
760 Purdue University			
	General	371,181,103	371,312,182
	Dedicated	615,714	615,714
	Total	371,796,817	371,927,896
770 Indiana State University			
	General	76,741,679	76,761,354
775 University of Southern Indiana			
	General	51,578,674	52,714,023
780 Ball State University			
	General	139,535,409	140,175,339

Agency	Fund Type	FY 2011-2012	FY 2012-2013
790 Vincennes University			
	General	41,479,017	42,171,869
800 Department of Transportation			
	General	42,581,051	42,581,051
	Dedicated	1,127,737,131	656,876,939
	Federal	934,200,000	989,140,000
	Local	700,000	700,000
	Total	2,105,218,182	1,689,297,990
878 Indiana State Fair Board			
	General	600,000	600,000
	Dedicated	7,572,000	7,572,000
	Total	8,172,000	8,172,000
GRAND TOTAL			
	General	13,980,666,247	14,317,605,020
	Dedicated	4,164,191,648	3,666,206,754
	Federal	8,522,716,944	8,926,271,633
	Local	7,218,185	7,218,185
	Total	26,674,793,024	26,917,301,592

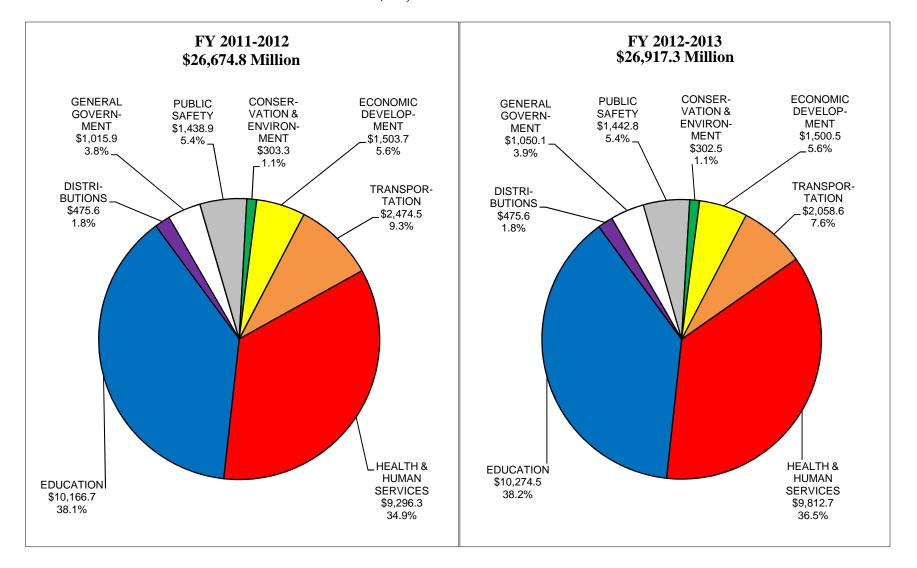
\* As of July 1, 2011, the Public Employees' Retirement Fund (72) and the Indiana State Teachers' Retirement Fund (740) will merge to become the Indiana Public Retirement System.

#### B-20

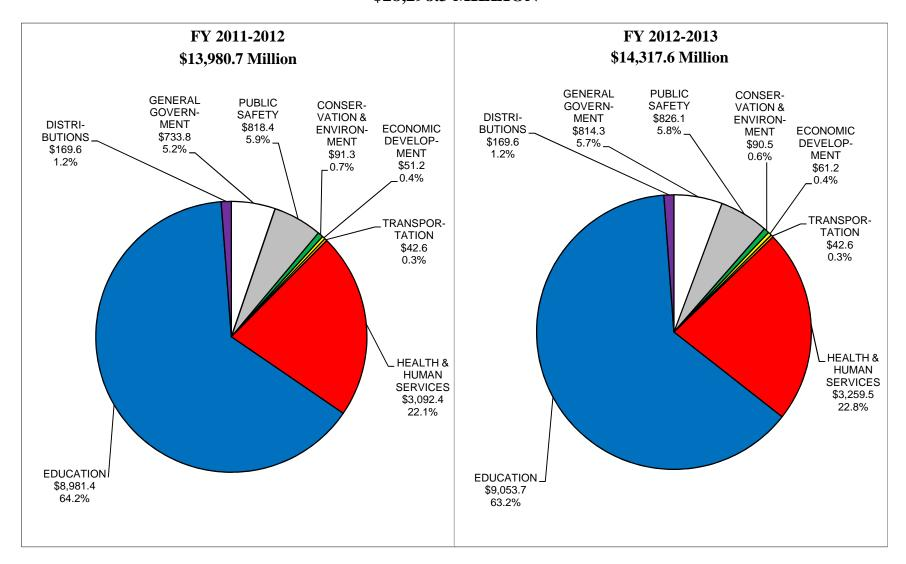
TOTAL APPROPRIATIONS BY FUND TYPE 2011-2013 BIENNIUM \$53,592.1 MILLION



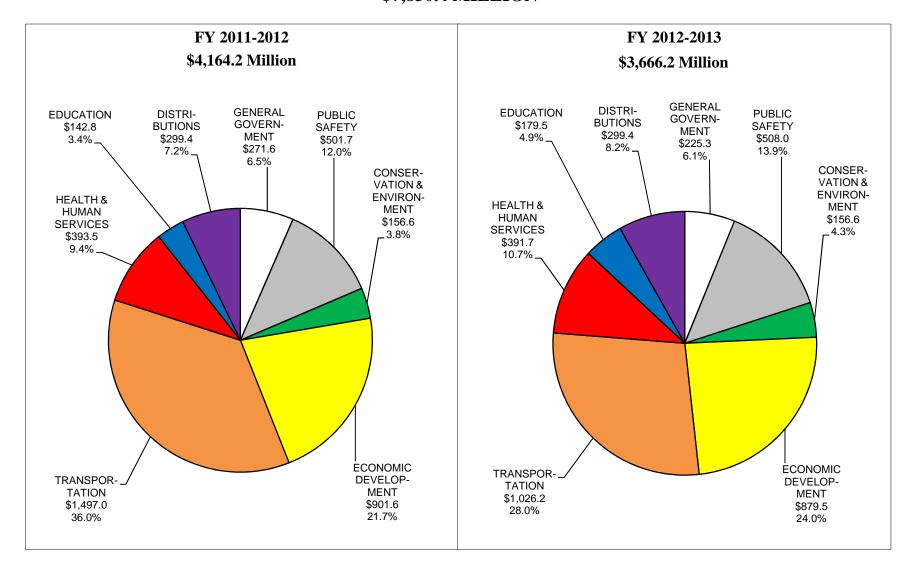
### TOTAL APPROPRIATIONS BY FUNCTIONAL CATEGORY 2011-2013 BIENNIUM \$53,592.1 MILLION



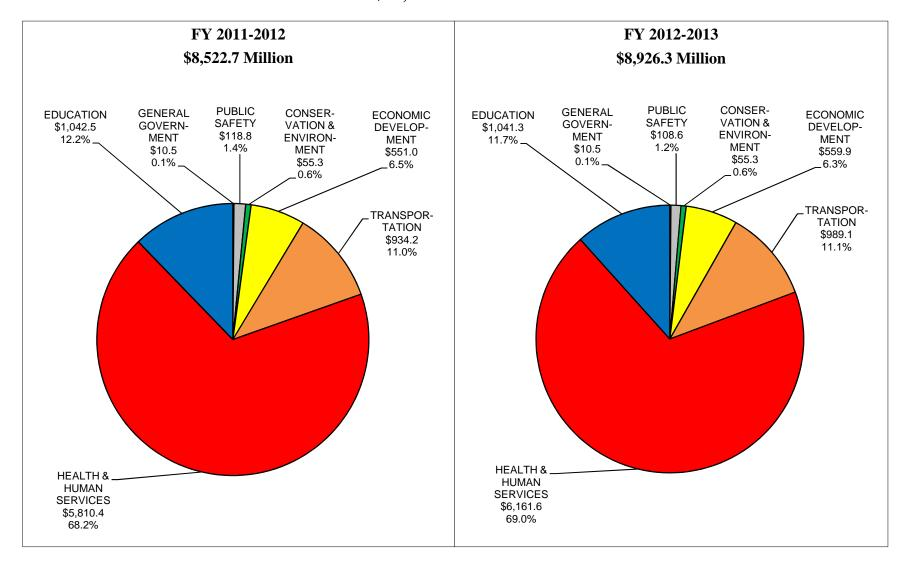
### GENERAL FUND APPROPRIATIONS BY FUNCTIONAL CATEGORY 2011-2013 BIENNIUM \$28,298.3 MILLION



### DEDICATED FUND APPROPRIATIONS BY FUNCTIONAL CATEGORY 2011-2013 BIENNIUM \$7,830.4 MILLION



### FEDERAL FUNDS BY FUNCTIONAL CATEGORY 2011-2013 BIENNIUM \$17,449.0 MILLION



(This page intentionally left blank.)