# C — OPERATING

- I. General Government
- II. Public Safety
- III. Conservation & Environment
- IV. Economic Development
- V. Transportation
- VI. Health & Human Services
- VII. Education
- VIII. Distributions

## STATE OF INDIANA -- BUDGET REPORT TABLE OF CONTENTS

## **OPERATING**

GENERAL GOVERNMENTI-1	1
LEGISLATIVEI-1	1
General AssemblyI-1	1
House of RepresentativesI-1	
Senate	1
Legislative Council and Legislative ServicesI-1	1
Indiana Lobby Registration CommissionI-2	
JUDICIAL	2
Supreme Court	
Clerk of Supreme and Appeals Courts	
Court of Appeals	
Tax Court	
Indiana Judicial Center	
Public Defender	
Public Defender Council	
Prosecuting Attorneys' Council	
EXECUTIVEI-4	
GovernorI-4	
Lieutenant GovernorI-5	5
Secretary of StateI-5	
Attorney General	5
FINANCIAL MANAGEMENT	6
Auditor of State	-
State Board of Accounts	
Office of Management and BudgetI-6	
State Budget Agency and Committee I-7	
Treasurer of State	
Public Employees' Retirement Fund - Administration	
TAX ADMINISTRATIONI-8	R
Department of Revenue	
Indiana Gaming Commission	
Indiana Horse Racing Commission	
Local Government Finance	
Department of Local Government Finance	
Indiana Board of Tax Review	

ADMINISTRATIONI	-9
Department of Administration	-9
State Personnel DepartmentI	-10
Technology	
Commission on Public Records	
Public Access Counselor	
OTHERI	
Commission on Uniform State Laws	
Inspector GeneralI	
Office of Inspector General	
State Ethics Commission	
Secretary of State - Election Division	
Faith Based & Community InitiativesI	-11
PUBLIC SAFETYI	<b>II-1</b>
DEPARTMENT OF CORRECTION	
AdministrationI Department of AdministrationI	
Correctional Facilities	
Indiana State Prison	
Pendleton Correctional Facility	
Correctional Industrial Facility	
Indiana Women's Prison	
Putnamville Correctional Facility.	
Wabash Valley Correctional Facility	
Plainfield Juvenile Correctional Facility	
Indianapolis Juvenile Correctional Facility	
Branchville Correctional Facility	
Westville Correctional Facility	
Westville Maximum Control Facility	
Rockville Correctional Facility for Women	
Plainfield Correctional Facility	
Reception and Diagnostic Center	
Miami Correctional Facility	
New Castle Correctional FacilityI	
Social Services Block Grant (Title XX)I	
Correctional UnitsI	
Juvenile Residential	I-7
LAW ENFORCEMENTI	11-7
State Police	
Adjutant General	
•	
Criminal Justice Institute	
Indiana Department of Gaming ResearchI	
Law Enforcement Training AcademyI	
Coroners' Training Board	1-13

REGULATORY & LICENSING	II-14
Motor Vehicles	II-14
Bureau of Motor Vehicles	II-14
Bureau of Motor Vehicles Commission	II-14
Department of Labor	II-14
Department of Insurance	II-15
Alcohol and Tobacco Commission	II-15
Department of Financial Institutions	II-15
Professional Licensing Agency	ll-16
Civil Rights Commission	II-16
Utility Consumer Counselor	II-17
Utility Regulatory Commission	ll-17
Workers' Compensation Board	
Board of Animal Health	ll-17
Homeland Security	
Integrated Public Safety Commission	II-19
CONSERVATION AND ENVIRONMENT	III-1
DEPARTMENT OF NATURAL RESOURCES	-1
OTHER NATURAL RESOURCES	III-3
World War Memorial Commission	III-3
White River State Park Development Commission	
St. Joseph River Basin Commission	III-3
DEPARTMENT OF ENVIRONMENTAL MANAGEMENT	111-4
OTHER ENVIRONMENTAL MANAGEMENT	III-11
Office of Environmental Adjudication	
ECONOMIC DEVELOPMENT	IV-1
AGRICULTURE	
Department of Agriculture	IV-1
COMMERCE	IV-1
Lieutenant Governor	IV-1
Rural Development	IV-2
Indiana Economic Development Corporation	IV-2
Administration	
Economic Development Funds	
Economic Development Organizations	
Indiana Finance Authority (IFA)	
Housing and Community Development Authority	IV-3

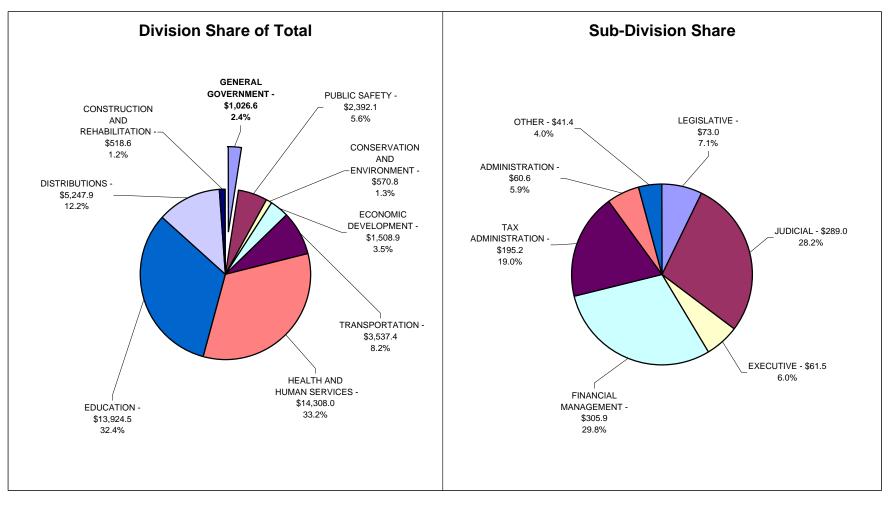
EMPLOYMENT SERVICES	IV-4
Indiana Department of Workforce Development	IV-4
Human Resource Investment Council	
OTHER ECONOMIC DEVELOPMENT	IV-5
State Budget Agency	IV-5
5 5 7	
TRANSPORTATION	V-1
DEPARTMENT OF TRANSPORTATION	V-1
INTERMODAL OPERATIONS	V-1
HIGHWAY OPERATIONS	V-2
DISTRIBUTIONS TO LOCAL UNITS OF GOVERNMENT	V-3
HEALTH AND HUMAN SERVICES	VI-1
FAMILY, CHILDREN, AND SOCIAL SERVICES	VI-1
Family and Social Services Administration	VI-1
FSSA Administration	VI-1
Office of Medicaid Policy and Planning	VI-1
Division of Mental Health and Addictions	VI-2
Mental Health	VI-2
Addiction Services	VI-3
State Facilities	VI-4
Evansville Psychiatric Children's Center	VI-4
Evansville State Hospital	VI-4
Larue Carter Memorial Hospital	VI-4
Logansport State Hospital	VI-4
Madison State Hospital	VI-5
Richmond State Hospital	VI-5
State Facilities, Other	VI-5
Division of Family Resources	VI-5
Division of Aging	VI-8
Division of Disability and Rehabilitation Services	VI-8
Fort Wayne State Developmental Center	
Department of Child Services	VI-11
PUBLIC HEALTH	
State Department of Health	
Special Institutions	
Silvercrest Children's Development Center	
Indiana Veterans' Home	
Indiana Soldiers' and Sailors' Children's Home	VI-18

OTHER HEALTH	VI-18
State Budget Agency	
Tobacco Use Prevention and Cessation Board	VI-18
Indiana School for the Blind	VI-19
Indiana School for the Deaf	VI-19
VETERANS' AFFAIRS	VI-19
Department of Veterans' Affairs	
	1// 00
SOCIAL SERVICES ADVOCACY	
Indiana Protection and Advocacy Services Governor's Council for Developmental Disabilities	
Governor's Council for Developmental Disabilities	······································
EDUCATION	VII-1
HIGHER EDUCATION	
Indiana University	
Purdue University	
Indiana State University	VII-4
University of Southern Indiana	VII-4
Ball State University	VII-4
Vincennes University	
Ivy Tech State College	
Indiana Higher Education Telecommunications System (IHETS)	
Medical Education Board	
Commission for Higher Education	
Department of Administration	
State Budget Agency	
State Student Assistance Commission	VII-6
ELEMENTARY AND SECONDARY EDUCATION	
Department of Education	
Department of Education - Administration/Services	
Department of Education - Local School Funding	
Teacher Pensions	VII-14
OTHER EDUCATION	VII-15
Education Employment Relations Board	VII-15
Teachers' Retirement Fund - Administration	VII-15
Indiana State Library	VII-15
Indiana Arts Commission	
Historical Bureau	
Commission on Proprietary Education	VII-16
DISTRIBUTIONS	VIII-1

(This page intentionally left blank.)

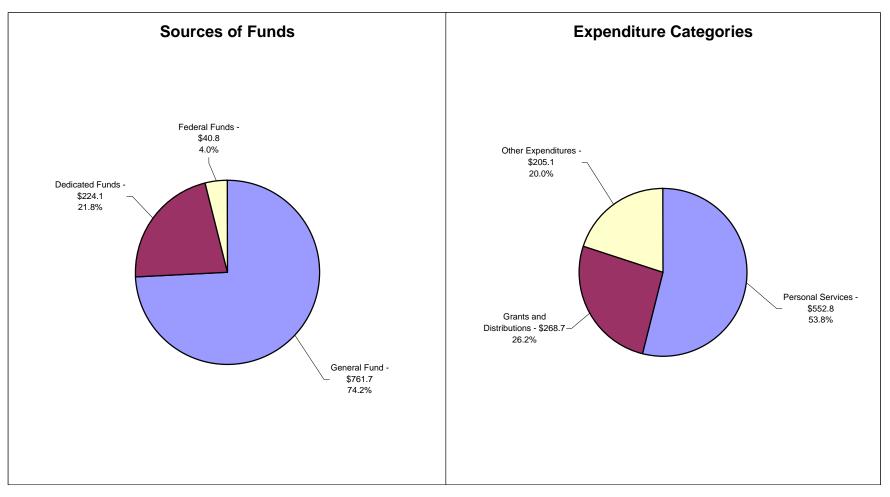
# I — GENERAL GOVERNMENT

# State of Indiana - Recommended Expenditures General Government



Sector Values in Millions of Dollars Source: Indiana State Budget Agency

State of Indiana - Recommended Expenditures General Government



Sector Values in Millions of Dollars Source: Indiana State Budget Agency

Account Number	State Agency Appropriation Name		ations FY 2006-2007
	GENERAL GOVERNMENT	FY 2005-2006	112000-2007
	LEGISLATIVE		
	General Assembly		
	House of Representatives		
1000/100010	Legislators' Salaries - House	5 040 000	5 044 000
1000/100050	Gen Legislators' Salaries - House Legislators' Expenses - House	5,013,333	5,014,333
1000/100030	Gen Legislators' Expenses - House	2,015,396	2,015,396
1000/100030	House Expenses		
	Gen House Expenses	7,803,042	7,806,100
	House of Representatives Totals		
	General Fund	14,831,771	14,835,829
	Senate		
1000/100060	Legislators' Salaries - Senate		
	Gen Legislators' Salaries - Senate	1,140,203	1,232,406
1000/100070	Legislators' Expenses - Senate		
	Gen Legislators' Expenses - Senate	1,046,728	1,046,728
1000/100040	Senate Expenses Gen Senate Expenses	8,406,750	8,826,192
	Senate Totals	0,400,700	0,020,132
	General Fund	10,593,681	11,105,326
	General Assembly Totals		
	General Fund	25,425,452	25,941,155
	Legislative Council and Legislative Services		
1000/100170	Legislative Services Agency		
	Gen Legislative Services Agency	8,475,000	8,880,000
1000/120160	Legislator and Lay Member Travel		
1000/470180	Gen Legislator and Lay Member Travel	570,000	570,000
1000/470160	Legislative Council Contingency Fund Gen Legislative Council Contingency Fund	111,807	111,807
1000/120410	Printing and Distribution	,	,
	Gen Printing and Distribution	750,000	840,000
1000/101670	National Conference of Insurance Legislators Annual Due Gen National Conference of Insurance Legisla	s 10,000	10,000
1000/100160	Council of State Governments Annual Dues	10,000	10,000
	Gen Council of State Governments Annual Dues	130,084	134,637
1000/100110	National Conference of State Legislatures Annual Dues		
	Gen National Conference of State Legislature	155,109	161,313
1000/101930	Marion County Consolidation Study Committee	45 000	•
	Gen Marion Council and Legislative Services Totals	45,000	0
	Legislative Council and Legislative Services Totals General Fund	10,247,000	10,707,757
		10,2-11,000	10,707,707

	GENERAL GOVERNMENT		
Account Number	State Agency Appropriation Name	Appropri FY 2005-2006	ations FY 2006-2007
1000/100150	Indiana Lobby Registration Commission Gen Indiana Lobby Registration Commission	218,285	218,395
1000/122850	Public Employees' Retirement Fund Legislators' Retirement Fund		
	Gen Legislators' Retirement Fund	100,000	100,000
	LEGISLATIVE TOTALS		
	General Fund	35,990,737	36,967,307
	JUDICIAL		
	Supreme Court		
1000/100220	Supreme Court Gen Supreme Court	7,512,107	7,623,173
1000/100260	Local Judges' Salaries Gen Local Judges' Salaries	51,877,297	52,492,432
1000/100290	County Prosecutors' Salaries Gen County Prosecutors' Salaries	22,578,129	22,595,812
1000/100810	Trial Court Operations Gen Trial Court Operations	353,500	353,500
1000/150100	Judicial Branch Insurance Adjustment Account Ded Judicial Branch Insurance Adjustment Acc	1,195,980	1,195,980
1000/108750	Indiana Conference for Legal Education Opportunity Gen Indiana Conference for Legal Education O	625,000	625,000
6000/146600	National CASA Association Grant Fed National CASA Association Grant	46,950	48,899
2390/102200	Public Defender Commission Gen Public Defender Commission	4 000 000	4 000 000
1000/108790	Ded Public Defense	4,600,000 5,400,000	4,600,000 5,400,000
	Totals	10,000,000	10,000,000
1000/210220	Guardian ad Litem Gen Guardian ad Litem	802,325	804,133
1000/108760	Civil Legal Aid Gen Civil Legal Aid	1,000,000	1,000,000
1000/100360	Special Judges - County Courts Gen Special Judges - County Courts	134,000	134,000
1000/101450	Commission on Race and Gender Fairness Gen Commission on Race and Gender Fairness	260,996	260,996
6000/114600	Disciplinary Commission Ded Disciplinary Commission	1,280,112	1,281,065
6000/117400	Indiana Continuing Legal Education Commission Ded Indiana Continuing Legal Education Commi	284,238	284,442
6000/160400	Judges' and Lawyers' Assistance Commission Ded Judges' and Lawyers' Assistance Commissi	158,071	158,190

Account Number	State Agency Appropriation Name	Appropria	
Number		FY 2005-2006	FY 2006-2007
6000/186300	Judicial Technology & Automation Project		
	Ded Judicial Technology & Automation Project	9,665,576	9,118,456
	Fed Judicial Technology & Automation Project	50,000	50,000
	Totals	9,715,576	9,168,456
	Supreme Court Totals		
	General Fund	89,743,354	90,489,046
	Dedicated Funds	17,983,977	17,438,133
	Federal Funds	96,950	98,899
	Totals	107,824,281	108,026,078
1000/100240	Clerk of Supreme and Appeals Courts		
	Gen Clerk of Supreme and Appeals Courts	938,015	938,575
1000/100230	Court of Appeals		
	Gen Court of Appeals	9,075,936	9,156,651
1000/120230	Tax Court		
	Gen Tax Court	614,451	621,692
	Indiana Judicial Center		
1000/100210	Indiana Judicial Center		
	Gen Indiana Judicial Center	2,032,195	2,061,403
1000/218710	Drug and Alcohol Programs Fund		
	Gen Drug and Alcohol Programs Fund	299,010	299,010
1000/101860	Interstate Compact for Adult Offender Supervision		
	Gen Interstate Compact for Adult Offender Su	54,492	55,944
	Tfr Interstate Compact for Adult Offender Su	36,301	36,301
	Totals	90,793	92,245
3010/126400	Highway Safety Plan		
	Tfr Motor Vehicle Highway Account	75,950	75,950
	Indiana Judicial Center Totals		-,
	General Fund	2,385,697	2,416,357
	Public Defender		
1000/106050	Public Defender		
	Gen Public Defender	6,227,964	6,370,251
1000/216050	Fees for Services to Courts	0, <b>22</b> 1,007	2,310,201
1000/210000	Ded Fees for Services to Courts	96,492	99,899
	Public Defender Totals		00,000
	General Fund	6,227,964	6,370,251
	Dedicated Funds	96,492	99,899
	Totals	<u>96,492</u> 6,324,456	6,470,150
	10(0)3	0,324,430	0,470,130

Account Number	State Agency Appropriation Name	Appropri FY 2005-2006	ations FY 2006-2007
	Public Defender Council		
1000/129200	Public Defender Council		
1000/120200	Gen Public Defender Council	1,119,752	1,120,357
3680/161200	Litigation Support	1,110,102	1,120,007
3000/101200	0	275 500	275 500
	Fed_Criminal Justice Planning Public Defender Council Totals	275,500	275,500
		1 110 750	1 100 257
	General Fund	1,119,752	1,120,357
	Federal Funds Totals	<u>275,500</u> _ 1,395,252	275,500 1,395,857
	, otalo	1,000,202	1,000,001
	Prosecuting Attorneys' Council		
1000/129010	Prosecuting Attorneys' Council		
	Gen Prosecuting Attorneys' Council	1,107,658	1,108,038
2380/103900	Drug Prosecution		
	Ded Drug Prosecution	103,436	103,436
	Prosecuting Attorneys' Council Totals		
	General Fund	1,107,658	1,108,038
	Dedicated Funds	103,436	103,436
	Totals	1,211,094	1,211,474
	Dublic Frankrussel Definement Fund		
	Public Employees' Retirement Fund		
1000/120720	Judges' Retirement Fund		
	Gen Judges' Retirement Fund	8,800,000	9,500,000
	Ded Judges' Retirement Fund	5,160,695	5,160,695
	Totals	13,960,695	14,660,695
1000/122860	Prosecutors' Retirement Fund		
	Gen Prosecutors' Retirement Fund	170,000 _	190,000
	JUDICIAL TOTALS		
	General Fund	120,182,827	121,910,967
	Dedicated Funds	23,344,600	22,802,163
	Federal Funds	372,450	374,399
	Totals	143,899,877	145,087,529
	EXECUTIVE		
	Governor		
1000/100200			
1000/100300	Governor's Office	0.006.501	2 299 460
	Gen Governor's Office	2,286,521	2,288,169
1000/100310	Governor's Residence		
	Gen Governor's Residence	179,657	179,761
1000/478510	Governor's Contingency Fund		
	Gen Governor's Contingency Fund	85,000	85,000
1000/100270	Governor's Fellowship Program		
	Gen Governor's Fellowship Program	170,000	170,000
1000/100340	Washington Liaison Office		
	Gen Washington Liaison Office	195,000	195,000

Account	State Agency	Appropri	ations
Number	Appropriation Name	FY 2005-2006	FY 2006-2007
	Governor Totals		
	General Fund	2,916,178	2,917,930
	Lieutenant Governor		
1000/100380	Lieutenant Governor		
	Gen Lieutenant Governor	2,553,800	2,553,800
1000/479810	Contingency Fund		
	Gen Contingency Fund		18,620
	Lieutenant Governor Totals		
	General Fund	2,572,420	2,572,420
	Secretary of State		
1000/100400	Administration		
	Gen Administration	401,628	401,917
1000/210400	Securities Division Enforcement Fund		
	Ded Securities Division Enforcement Fund	629,381	629,560
1000/100430	Business Services		
	Gen Business Services	990,293	990,873
1000/100440	Securities Division		
	Gen Securities Division	871,867	871,050
1000/105190	Loan Broker Regulation		
	Ded Loan Broker Regulation	75,641	75,691
6000/141700	Electronic and Enhanced Access Fund		
	Ded Electronic and Enhanced Access Fund		62,750
	Secretary of State Totals	0 000 700	0 000 040
	General Fund	2,263,788	2,263,840
	Dedicated Funds Totals	<u>767,772</u> 3,031,560	768,001 3,031,841
		0,001,000	0,001,011
	Attorney General		
1000/100460	Attorney General		
	Gen Attorney General	12,662,763	12,662,764
2260/103000	Ded Motor Vehicle Odometer	89,211	89,211
3190/136500	Ded Medicaid Fraud Control Unit	576,065	585,123
6330/100100	Ded Tobacco Master Settlement Agreement	250,000	250,000
6420/104600	Ded Abandoned Property	171,570	171,570
	Totals	13,749,609	13,758,668
1000/150300	Homeowner Protection Unit		
	Gen Homeowner Protection Unit	120,000	120,000
3190/136500	Attorney General's Office-Medicaid Fraud Unit		
1000/100830	Gen Welfare Fraud Unit	829,356	829,789
	Fed Medicaid Fraud Control Unit	2,591,735	2,593,089
6420/404000	Totals	3,421,091	3,422,878
6420/104600	Unclaimed Property	1 510 005	1 500 600
	Ded Abandoned Property	4,519,905	4,520,632

Account Number	State Agency Appropriation Name	Appropria FY 2005-2006	tions FY 2006-2007
6000/141500	Victims' Assistance Address Confidentiality		
	Fed Victims' Assistance Address Confidential	59,462	59,462
1000/100460	Tfr Attorney General	14,866	14,906
	Totals	74,328	74,368
6000/193100	Telephone Solicitation Fund		
	Ded Telephone Solicitation Fund	368,586	368,767
	Attorney General Totals		
	General Fund	13,612,119	13,612,553
	Dedicated Funds	5,975,337	5,985,303
	Federal Funds	2,651,197	2,652,551
	Totals	22,238,653	22,250,407
	EXECUTIVE TOTALS		
	General Fund	21,364,505	21,366,743
	Dedicated Funds	6,743,109	6,753,304
	Federal Funds	2,651,197	2,652,551
	Totals	30,758,811	30,772,598
	FINANCIAL MANAGEMENT		
	Auditor of State		
1000/100500	Auditor of State		
	Gen Auditor of State	5,908,001	5,876,060
6000/192800	Technology Modernization and Upgrade		
6000/140900	Ded Office of Technology - Payphone Proceeds	600,000	600,000
1000/100530	Governors' and Governors' Surviving Spouses' Pensions		
1000, 100000	Gen Governors' and Governors' Surviving Spouses Tensions	, 125,000	125,000
	Auditor of State Totals		120,000
	General Fund	6,033,001	6,001,060
	Dedicated Funds	600,000	600,000
	Totals	6,633,001	6,601,060
	State Board of Accounts		
1000/100800	State Board of Accounts		
1000, 100000	Gen State Board of Accounts	20,856,529	20,871,359
6000/108000	Typing Fund	20,000,020	20,011,009
0000/108000		213,080	213,208
	Ded Typing Fund	213,000	213,200
	State Board of Accounts Totals General Fund	20 956 520	20 074 250
	General Fund Dedicated Funds	20,856,529	20,871,359
	Totals	213,080 21,069,609	213,208 21,084,567
1000/101950	Office of Management and Budget		
1000/101850	Office of Management and Budget	1 006 024	1 007 950
	Gen Office of Management and Budget	1,006,931	1,007,858

Account	State Agency	Appropriations	
Number	Appropriation Name	FY 2005-2006	FY 2006-2007
	State Budget Agency and Committee		
1000/100570	State Budget Agency		
	Gen State Budget Agency	3,693,316	3,696,372
1000/100020	State Budget Committee		
	Gen State Budget Committee	60,000	60,000
1000/479600	Departmental and Institutional Emergency Contingency	Fund	
	Gen Departmental and Institutional Emergency	5,000,000	5,000,000
1000/479650	Personal Services/Fringe Benefits Contingency Fund		
	Gen Personal Services/Fringe Benefits Contin	44,500,000	44,500,000
1000/150400	Comprehensive Health Insurance Association State Sh		, ,
	Gen Comprehensive Health Insurance Associati	30,500,000	32,200,000
6000/186400	Database Management/Local Government Finance	00,000,000	0_,_00,000
	Ded Database Management/Local Government Fin	147,733	147,733
6000/186500	Assessment Training Fund	111,100	111,100
0000/100300	Ded Assessment Training Fund	285,691	285,691
3880/380010	Build Indiana Fund Administration	200,001	200,001
	Ded Build Indiana	1	1
3880/389980		I	I
6000/179200	Supplemental Wastewater Assistance	0.470.000	
	Ded Supplemental Wastewater Assistance	6,172,000	2,900,000
3880/101000	School and Library Internet Connection		
	Ded Build Indiana	3,500,000	3,500,000
3880/101100	INSPIRE (IC 4-34-3-2)		
3880/389980	Ded Build Indiana	1,250,000	1,250,000
	State Budget Agency and Committee Totals		
	General Fund	83,753,316	85,456,372
	Dedicated Funds	11,355,425	8,083,425
	Totals	95,108,741	93,539,797
1000/100480	Treasurer of State		
	Gen Treasurer of State	869,537	870,161
			010,101
6520/107200	Public Employees' Retirement Fund - Administratio	n	
	Ded Public Employees' Retirement	28,644,014	29,503,335
	FINANCIAL MANAGEMENT TOTALS		
	General Fund	112,519,314	114,206,810
	Dedicated Funds	40,812,519	38,399,968
	Totals	153,331,833	152,606,778

Account	State Agency	Appropriations	
Number	Appropriation Name	FY 2005-2006	FY 2006-2007
	TAX ADMINISTRATION		
	Department of Revenue		
1000/100900	Collection and Administration		
	Gen Collection and Administration	50,713,568	48,553,653
2270/109000	Ded Motor Carrier Regulation	770,021	770,021
2650/110000	Ded Charity Gaming Enforcement	988,951	988,951
3010/109400	Ded Motor Vehicle Highway Account	2,374,180	2,374,180
	Tfr Collection and Administration	1,075,781	1,075,781
	Totals	55,922,501	53,762,586
1000/100990	Outside Collections		
	Gen Outside Collections	2,700,000	2,700,000
1000/101820	Independent Contractor Information	,,	,,
	Gen Independent Contractor Information	62,400	62,400
2270/109000	Motor Carrier Regulation	- ,	- ,
	Ded Motor Carrier Regulation	5,315,416	5,316,020
2270/109400	Automated Vehicle ID Fee	0,010,110	0,010,020
	Ded Motor Carrier Regulation	55,000	55,000
2650/110000	Charity Gaming Enforcement Fund	00,000	00,000
2000, 110000	Ded Charity Gaming Enforcement	4,985,786	4,986,399
3010/109400	Motor Fuel Tax Division	4,000,700	4,000,000
5010/105400	Ded Motor Vehicle Highway Account	9,705,979	9,712,005
2770/110000	Controlled Substance Excise Tax	0,100,010	0,112,000
2110/110000	Ded Controlled Substance Excise Tax	190,000	190,000
	Department of Revenue Totals		100,000
	General Fund	53,475,968	51,316,053
	Dedicated Funds	24,385,333	24,392,576
	Totals	77,861,301	75,708,629
	Indiana Gaming Commission		
2850/101900	Gaming Commission - Administration		
	Ded State Gaming	2,823,659	2,825,232
3230/141400	Tfr Gamblers' Assistance	53,430	53,430
	Totals	2,877,089	2,878,662
2850/721000	Investigation	,- ,	,,
	Ded State Gaming	1,329,450	1,329,450
	Indiana Gaming Commission Totals		.,,
	Dedicated Funds	4,153,109	4,154,682
	Indiana Horse Racing Commission		
2500/100100	Indiana Horse Racing Commission		
2000/100100	Ded Horse Racing Commission Operating	2,848,914	2,849,556
2500/120000	Standard Bred Breed Development Fund	2,040,314	2,040,000
2000/120000	Ded Horse Racing Commission Operating	2 166 265	3 166 366
2500/120100		3,466,265	3,466,265
2500/120100	Thoroughbred Breed Development Fund	2 504 205	2 504 005
	Ded Horse Racing Commission Operating	3,594,225	3,594,225

Account Number	State Agency Appropriation Name	Appropri FY 2005-2006	ations FY 2006-2007
2500/120200	Quarter Horse Breed Development Fund		
	Ded Horse Racing Commission Operating	194,211	194,211
6040/103800	Standardbred Advisory Board		
	Ded Standardbred Horse	193,500	193,500
2500/120600	Fingerprint Fees		
	Ded Horse Racing Commission Operating	60,000	60,000
	Indiana Horse Racing Commission Totals		
	Dedicated Funds	10,357,115	10,357,757
	Local Government Finance		
1000/102150	Department of Local Government Finance		
	Gen Department of Local Government Finance	4,850,320	4,853,254
1000/101460	Tfr Indiana Board of Tax Review	69,698	69,758
6000/186400	Tfr Database Management/Local Government Fin	147,733	147,733
6000/186500	Tfr Assessment Training Fund	285,691	285,691
	Totals	5,353,442	5,356,436
1000/101460	Indiana Board of Tax Review		
	Gen Indiana Board of Tax Review	1,433,559	1,434,611
	Tfr Indiana Board of Tax Review	331,610	331,668
	Totals	1,765,169	1,766,279
	Local Government Finance Totals		
	General Fund	6,283,879	6,287,865
	TAX ADMINISTRATION TOTALS		
	General Fund	59,759,847	57,603,918
	Dedicated Funds	38,895,557	38,905,015
	Totals	98,655,404	96,508,933
	ADMINISTRATION		
	Department of Administration		
1000/100610	Commissioner's Office		
1000,100010	Gen Commissioner's Office	21,219,648	21,229,231
1000/210650	Paper Recycling	21,210,040	21,220,201
1000/210000	Ded Paper Recycling	20,600	20,600
1000/210560		20,000	20,000
1000/210500	IDOA Parking Facilities	714,614	715 002
5000/400400	Ded IDOA Parking Facilities	7 14,0 14	715,002
5220/106100	Mail Room Rotary Fund	4 500 000	4 500 000
	Tfr Administration Services Revolving	4,500,000	4,500,000
5220/106200	Motor Pool Rotary Fund	0 705 700	0 700 005
	Tfr Administration Services Revolving	3,735,783	3,736,365
5220/106400	State Printing Rotary Fund		
	Tfr Administration Services Revolving	2,680,943	2,681,689
5290/106900	Federal Surplus Property Tfr Surplus Property Revolving	316,568	316,748
		0.0,000	5.0,. 10

	GENERAL GOVERNMENT		
Account Number	State Agency Appropriation Name	Appropria FY 2005-2006	tions FY 2006-2007
	Department of Administration Totals		
	General Fund	21,219,648	21,229,231
	Dedicated Funds	735,214	735,602
	Totals	21,954,862	21,964,833
	State Personnel Department		
1000/100700	Personnel Department		
	Gen Personnel Department	3,900,000	3,900,000
6000/107000	Training		
	Tfr Training	5,500	5,500
1000/100740	State Employees' Appeals Commission		
	Gen State Employees' Appeals Commission	147,995	148,087
	State Personnel Department Totals		· · ·
	General Fund	4,047,995	4,048,087
	Technology		
5220/106500	Office of Technology		
3220/100300	Tfr Administration Services Revolving	62,872,123	62,882,735
6000/140000	-	02,072,125	02,002,733
6000/140900	Office of Technology - Payphone Proceeds	2 400 000	2 400 000
	Ded Office of Technology - Payphone Proceeds	2,490,000	2,490,000
	Technology Totals	0,400,000	0 400 000
	Dedicated Funds	2,490,000	2,490,000
	Commission on Public Records		
1000/100630	Commission on Public Records		
	Gen Commission on Public Records	1,484,683	1,485,665
1000/217330	Photo Laboratory Fund		
	Ded Photo Laboratory Fund	176,088	176,905
	Commission on Public Records Totals		
	General Fund	1,484,683	1,485,665
	Dedicated Funds	176,088	176,905
	Totals	1,660,771	1,662,570
1000/101250	Public Access Counselor		
	Gen Public Access Counselor	153,457	153,570
	ADMINISTRATION TOTALS		
	General Fund	26,905,783	26,916,553
	Dedicated Funds	3,401,302	3,402,507
	Totals	30,307,085	30,319,060
	OTHER		
1000/100190	Commission on Uniform State Laws		
	Gen Commission on Uniform State Laws	43,584	43,584

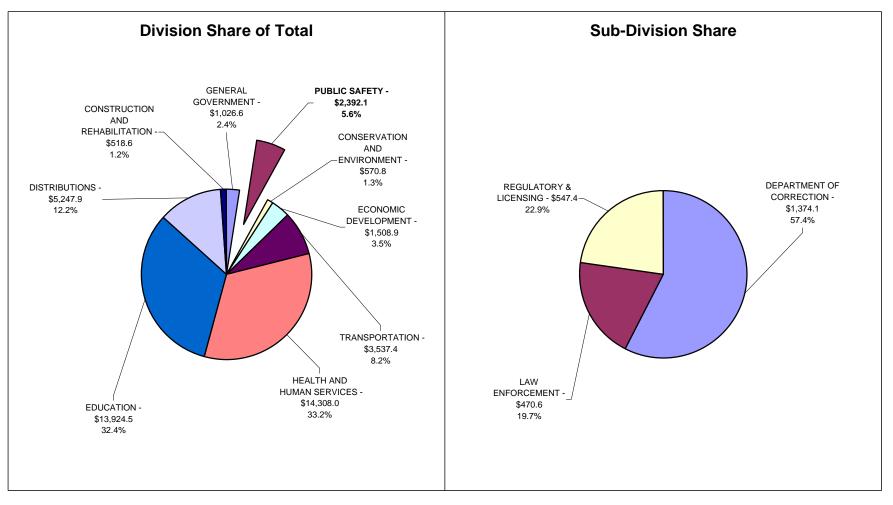
Account Number	State Agency Appropriation Name	Appropri FY 2005-2006	ations FY 2006-2007
	Inspector General		
1000/102810	Office of Inspector General		
	Gen Office of Inspector General	1,145,064	1,145,364
2100/170000	Tfr County Welfare Administration	539,015	539,015
	Totals	1,684,079	1,684,379
1000/120320	State Ethics Commission		
	Gen State Ethics Commission	263,412	263,602
	Inspector General Totals		
	General Fund	1,408,476	1,408,966
	Secretary of State - Election Division		
1000/100640	Election Division		
	Gen Election Division	855,576	856,052
3970/100100	Improve Administration of Elections (HAVA SEC 101)		
	Fed Election Administration Assistance	1,346,122	1,346,122
3970/100200	Replacement of Voting Systems (HAVA SEC 101)		
	Fed Election Administration Assistance	400,138	0
3970/100300	Election Technology and Administration Requirements		
1000/106040	Gen Voter Registration and Procedures	688,880	0
1000/100040	Ded Election Administration Assistance	61,120	500,000
	Fed Election Administration Assistance	14,750,000	9,500,000
	Totals	15,500,000	10,000,000
6000/116700	Instructional Conferences		
	Ded Instructional Conferences	35,000	35,000
	Secretary of State - Election Division Totals		,
	General Fund	1,544,456	856,052
	Dedicated Funds	96,120	535,000
	Federal Funds	16,496,260	10,846,122
	Totals	18,136,836	12,237,174
	Faith Based & Community Initiatives		
6000/158700	Office of Faith Based & Community Initiatives		
1000/100390	Gen Governor's Commission on Community Servi	340,843	341,209
	Fed Office of Faith Based & Community Initia	307,154	307,154
	Totals	647,997	648,363
6000/148200	CNS Americorps		
	Fed CNS Americorps	2,958,175	2,958,175
6000/148300	Professional Development and Training (PDAT)		
	Fed Professional Development and Training (P	109,000	109,000
6000/148500	Disability Funds		
	Fed Disability Funds	38,500	38,500
6000/181300	Citizens Corps		
	Fed Citizens Corps	298,500	298,500
	Faith Based & Community Initiatives Totals	· · · · ·	·
	General Fund	340,843	341,209
	Federal Funds	3,711,329	3,711,329
	Totals	4,052,172	4,052,538

GENERAL (	GOVERNMENT
-----------	------------

Account	State Agency	Appropri	ations
Number	Appropriation Name	FY 2005-2006	FY 2006-2007
	OTHER TOTALS		
	General Fund	3,337,359	2,649,811
	Dedicated Funds	96,120	535,000
	Federal Funds	20,207,589	14,557,451
	Totals	23,641,068	17,742,262
	GENERAL GOVERNMENT TOTALS		
	General Fund	380,060,372	381,622,109
	Dedicated Funds	113,293,207	110,797,957
	_ Federal Funds	23,231,236	17,584,401
	Totals	516,584,815	510,004,467

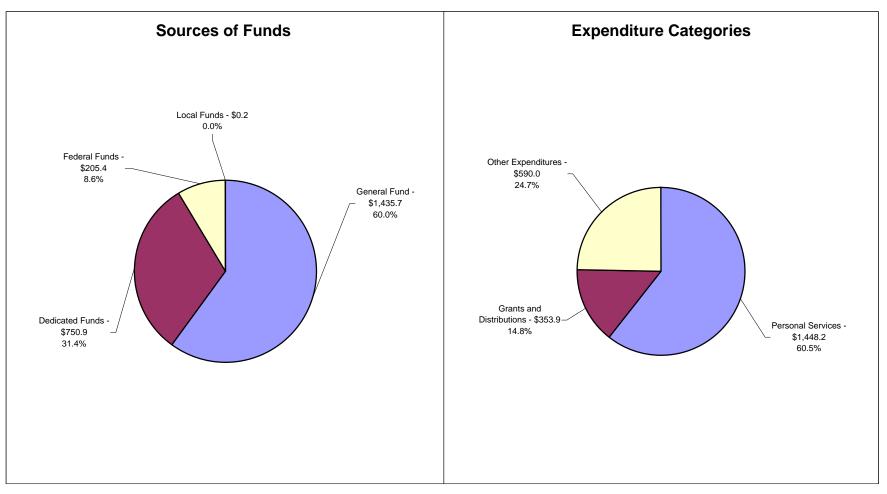
# II — PUBLIC SAFETY

# State of Indiana - Recommended Expenditures Public Safety



Sector Values in Millions of Dollars Source: Indiana State Budget Agency

State of Indiana - Recommended Expenditures Public Safety



Sector Values in Millions of Dollars Source: Indiana State Budget Agency

PUBLIC	SAFETY

Account	State Agency	Appropriations	
Number	Appropriation Name	FY 2005-2006	FY 2006-2007
	PUBLIC SAFETY		
	DEPARTMENT OF CORRECTION		
	Administration		
1000/106150	Central Office		
	Gen Central Office	10,757,290	10,763,425
1000/106020	Escapee Counsel and Trial Expense		
	Gen Escapee Counsel and Trial Expense	198,000	198,000
1000/106030	County Jail Misdemeanant Housing		
	Gen County Jail Misdemeanant Housing	4,281,101	4,281,101
1000/106110	Adult Contract Beds		
	Gen Adult Contract Beds	10,235,735	10,235,735
1000/106120	Staff Development and Training		
	Gen Staff Development and Training	1,852,639	1,853,646
1000/106140	Parole Division		
	Gen Parole Division	6,554,289	6,558,393
1000/106160	Parole Board		
	Gen Parole Board	587,714	588,134
1000/106250	Information Management Services		
	Gen Information Management Services	4,286,822	4,288,640
1000/106880	Juvenile Transition		
	Gen Juvenile Transition	5,232,971	5,233,809
1000/216100	Community Corrections Programs		
	Gen Community Corrections Programs	27,881,774	27,881,990
1000/101140	Drug Prevention and Offender Transition		
	Gen Drug Prevention and Offender Transition	988,293	988,487
1000/120370	Central Emergency Response		
	Gen Central Emergency Response	1,635,484	1,636,308
1000/656150	Medical Services		
	Gen Medical Services	27,260,811	27,260,811
1000/105900	Tfr Medical Service Payments	22,161,900	22,161,900
	Totals	49,422,711	49,422,711
1000/123040	County Jail Maintenance Contingency Fund		
	Gen County Jail Maintenance Contingency Fund	17,281,044	17,281,044
1000/105900	Medical Service Payments		
	Gen Medical Service Payments	25,000,000	25,000,000
2360/161500	Drug Abuse Prevention		
	Ded Drug Abuse	153,716	153,742
3680/161300	Community Transition Program		
	Fed Criminal Justice Planning	87,517	87,517
	Tfr Criminal Justice Planning	21,880	21,880
2000/400500	Totals	109,397	109,397
3680/169500	Substance Abuse	4 007 404	1 607 000
E1E0/100100	Tfr Criminal Justice Planning	1,607,164	1,607,236
5150/180100	PEN Products Operating		10 147 044
	Ded Industry and Farm Products Revolving	10,145,570	10,147,944

Account	State Agency	Appropria	ations
Number	Appropriation Name	FY 2005-2006	FY 2006-2007
6000/126800	Title I-Youth Account		
	Tfr Title I-Youth Account	1,301,777	1,302,489
6000/131800	Chapter I, Part B Handicapped	.,,	.,,
	Tfr Chapter I, Part B Handicapped	406,744	406,765
6000/138600	Family Violence Prevention and Treatment	,	,
3000/130000	Tfr Family Violence Prevention and Treatment	36,536	36,536
6000/142500	Resident Substance Abuse Treatment Programs	30,330	50,550
5000/142500	Ded Resident Substance Abuse Treatment Programs	1 079 000	1 079 222
	Tfr Resident Substance Abuse Treatment Progr	1,078,223 359,407	1,078,223 359,407
		1,437,630	1,437,630
2000/161400	Adult Basic Education	1,437,030	1,437,030
6000/161400	Tfr Adult Basic Education	207 220	207 442
2000/101000		287,228	287,412
6000/164600	Community Correction Drug Testing	40,400	40.404
	Fed Community Correction Drug Testing	43,132	43,161
6000/177100	ICJI Victim Assistance		
	Tfr ICJI Victim Assistance	34,547	34,547
6000/152700	Workplace & Community Transition		
	Fed Workplace & Community Transition	337,661	337,661
	Administration Totals		
	General Fund	144,033,967	144,049,523
	Dedicated Funds	11,377,509	11,379,909
	Federal Funds	468,310	468,339
	Totals	155,879,786	155,897,771
	Department of Administration		
1000/101830	Department of Correction Ombudsman Bureau		
	Gen Department of Correction Ombudsman Burea	149,090	149,191
	Correctional Facilities		
	Indiana State Prison		
1000/106200	Indiana State Prison		
	Gen Indiana State Prison	34,146,290	34,164,308
1000/106210	Vocational Training Program	- , -,	, , , , , , , , , , , , , , , , , , , ,
1000,100210	Gen Vocational Training Program	257,291	257,291
5150/181100	State Prison - PEN/Industries	201,201	201,201
5150/181100	Ded Industry and Farm Products Revolving	4,608,702	4,609,446
-4-0/400400		4,000,702	4,009,440
5150/182100	State Prison - PEN/Farm	700 505	700 770
	Ded Industry and Farm Products Revolving	792,505	792,776
	Indiana State Prison Totals	04 400 50	
	General Fund	34,403,581	34,421,599
	Dedicated Funds	5,401,207	5,402,222
	Totals	39,804,788	39,823,821

PUBLIC	SAFETY
--------	--------

Account	State Agency	Appropriat	tions
Number	Appropriation Name	FY 2005-2006	FY 2006-2007
	Pendleton Correctional Facility		
1000/106300	Pendleton Correctional Facility		
	Gen Pendleton Correctional Facility	35,064,413	35,084,090
5150/181200	Pendleton Correctional Facility - PEN/Industries		
	Ded Industry and Farm Products Revolving	2,118,140	2,118,861
5150/182200	Pendleton Correctional Facility - PEN/Farm		
	Ded Industry and Farm Products Revolving	435,160	435,327
	Pendleton Correctional Facility Totals		
	General Fund	35,064,413	35,084,090
	Dedicated Funds	2,553,300	2,554,188
	Totals	37,617,713	37,638,278
	Correctional Industrial Facility		
1000/106350	Correctional Industrial Facility		
	Gen Correctional Industrial Facility	23,878,718	23,892,129
5150/180500	Correctional Industrial Facility - Food Services		,,
	Ded Industry and Farm Products Revolving	2,253,055	2,253,055
5150/181800	Correctional Industrial Facility - Food	2,200,000	2,200,000
130/101000	Ded Industry and Farm Products Revolving	12,242,189	12,243,423
	Correctional Industrial Facility Totals		12,240,420
	General Fund	23,878,718	23,892,129
	Dedicated Funds	14,495,244	14,496,478
	Totals	38,373,962	38,388,607
	Indiana Women's Prison		
1000/106400	Indiana Women's Prison		
	Gen Indiana Women's Prison	13,594,593	13,601,825
5150/181400	Women's Prison - PEN/Industries		
	Ded Industry and Farm Products Revolving	54,656	54,691
	Indiana Women's Prison Totals		
	General Fund	13,594,593	13,601,825
	Dedicated Funds	54,656	54,691
	Totals	13,649,249	13,656,516
	Putnamville Correctional Facility		
1000/106500	Putnamville Correctional Facility		
	Gen Putnamville Correctional Facility	34,137,779	34,156,924
5150/181300	Putnamville Correctional Facility - PEN/Industries		
	Ded Industry and Farm Products Revolving	129,328	129,328
5150/182300	Putnamville Correctional Facility - PEN/Farm		
	Ded Industry and Farm Products Revolving	7,228	7,228
			.,
	Putnamville Correctional Facility Totals		
	Putnamville Correctional Facility Totals General Fund	34,137,779	34,156,924
	Putnamville Correctional Facility Totals General Fund Dedicated Funds	34,137,779 136,556	34,156,924 136,556

Account	State Agency	Appropriations	
Number	Appropriation Name	FY 2005-2006	FY 2006-2007
	Wabash Valley Correctional Facility		
1000/106650	Wabash Valley Correctional Facility		
	Gen Wabash Valley Correctional Facility	45,912,460	45,937,339
5150/181600	Wabash Valley Correctional Facility - PEN		
	Ded Industry and Farm Products Revolving	3,642,273	3,643,099
	Wabash Valley Correctional Facility Totals		
	General Fund	45,912,460	45,937,339
	Dedicated Funds	3,642,273	3,643,099
	Totals	49,554,733	49,580,438
1000/106600	Plainfield Juvenile Correctional Facility		
	Gen Plainfield Juvenile Correctional Facilit	15,787,085	15,796,398
1000/106700	Indianapolis Juvenile Correctional Facility		
	Gen Indianapolis Juvenile Correctional Facil	16,329,966	16,338,016
	Branchville Correctional Facility		
1000/106750	Branchville Correctional Facility		
	Gen Branchville Correctional Facility	20,801,710	20,813,693
5150/181700	Branchville Correctional Facility - PEN/Industries		
	Ded Industry and Farm Products Revolving	170,937	170,969
	Branchville Correctional Facility Totals		
	General Fund	20,801,710	20,813,693
	Dedicated Funds	170,937	170,969
	Totals	20,972,647	20,984,662
	Westville Correctional Facility		
1000/106800	Westville Correctional Facility		
	Gen Westville Correctional Facility	49,939,865	49,968,764
5150/180700	Westville Food Services		
	Ded Industry and Farm Products Revolving	2,964,399	2,964,399
5150/181500	Westville Correctional Facility - PEN/Industries		
	Ded Industry and Farm Products Revolving	3,273,993	3,274,833
	Westville Correctional Facility Totals		
	General Fund	49,939,865	49,968,764
	Dedicated Funds	6,238,392	6,239,232
	Totals	56,178,257	56,207,996
1000/106820	Westville Maximum Control Facility		
	Gen Westville Maximum Control Facility	6,011,191	6,014,858
	Rockville Correctional Facility for Women		
1000/106850	Rockville Correctional Facility for Women		
	Gen Rockville Correctional Facility for Wome	18,458,720	18,469,554
5450/404000	Deale ille Compational Contan, DEN/Inductria		

Rockville Correctional Center - PEN/Industries Ded Industry and Farm Products Revolving

367,749

367,844

5150/181900

Account	State Agency	Appropriations	
Number	Appropriation Name	FY 2005-2006	FY 2006-2007
	Rockville Correctional Facility for Women Totals		
	General Fund	18,458,720	18,469,554
	Dedicated Funds	367,749	367,844
	Totals	18,826,469	18,837,398
	Plainfield Correctional Facility		
1000/106900	Plainfield Correctional Facility		
	Gen Plainfield Correctional Facility	30,637,787	30,654,613
5150/180400	Plainfield Correctional Facility - PEN/Industries		
	Ded Industry and Farm Products Revolving	279,593	279,683
5150/180600	Commissary		
	Ded Industry and Farm Products Revolving	12,513,164	12,513,164
	Plainfield Correctional Facility Totals		
	General Fund	30,637,787	30,654,613
	Dedicated Funds	12,792,757	12,792,847
	Totals	43,430,544	43,447,460
1000/106950	Reception and Diagnostic Center		
	Gen Reception and Diagnostic Center	12,998,699	13,006,828
	Miami Correctional Facility		
1000/106280	Miami Correctional Facility		
	Gen Miami Correctional Facility	33,402,729	33,421,905
5150/182500	Miami Correctional Facility - PEN/Industries		
	Ded Industry and Farm Products Revolving	2,812,362	2,813,084
	Miami Correctional Facility Totals		,,
	General Fund	33,402,729	33,421,905
	Dedicated Funds	2,812,362	2,813,084
	Totals	36,215,091	36,234,989
	New Castle Correctional Facility		
1000/106450	New Castle Correctional Facility		
	Gen New Castle Correctional Facility	14,983,073	14,991,450
5150/180300	New Castle Correctional Facility - PEN/Industries		
	Ded Industry and Farm Products Revolving	2,130,141	2,131,092
	New Castle Correctional Facility Totals		· · ·
	General Fund	14,983,073	14,991,450
	Dedicated Funds	2,130,141	2,131,092
	Totals	17,113,214	17,122,542
	Social Services Block Grant (Title XX)		
1000/106130	Social Services Block Grant (Title XX)		
	Tfr Social Services Block Grant (Title XX)	9,948,380	9,955,962

Account Number	State Agency Appropriation Name	Appropriations	
		FY 2005-2006	FY 2006-2007
3900/161600	Title XX WR - Men's/Indianapolis		
1000/106130	Gen Social Services Block Grant (Title XX)	1,380,375	1,381,594
1000/100100	Ded Work/Study Release Special Revenue	155,632	155,632
	Tfr Work/Study Release Special Revenue	549,095	549,095
	Totals	2,085,102	2,086,321
3900/161700	Title XX - Northeast Juvenile Facility		
1000/106130	Gen Social Services Block Grant (Title XX)	4,349,205	4,351,630
1000/100100	Tfr Work/Study Release Special Revenue	613,127	613,127
	Totals	4,962,332	4,964,757
3900/161800	Title XX WR - South Bend Juvenile Facility	.,,	.,,.
	Gen Social Services Block Grant (Title XX)	1,309,569	1,310,818
1000/106130		155,509	
	Ded Work/Study Release Special Revenue Tfr Work/Study Release Special Revenue	604,170	155,509 604,170
	Totals	2,069,248	2,070,497
2000/161000		2,003,240	2,070,437
3900/161900	Title XX - Bloomington Juvenile Facility	1 910 705	1 910 060
1000/106130	Gen Social Services Block Grant (Title XX)	1,810,725	1,812,260
	Tfr Work/Study Release Special Revenue	584,350	584,350
	Totals	2,395,075	2,396,610
3900/162100	Title XX WR - Women's Indianapolis		
1000/106130	Gen Social Services Block Grant (Title XX)	1,098,506	1,099,660
	Ded Work/Study Release Special Revenue	154,873	154,873
	Tfr Work/Study Release Special Revenue	581,600	581,600
	Totals	1,834,979	1,836,133
	Social Services Block Grant (Title XX) Totals		
	General Fund	9,948,380	9,955,962
	Dedicated Funds	466,014	466,014
	Totals	10,414,394	10,421,976
	Correctional Units		
1000/106070	Henryville Correctional Facility		
	Gen Henryville Correctional Facility	2,397,928	2,399,308
1000/106170	Chain O' Lakes Correctional Facility		
	Gen Chain O' Lakes Correctional Facility	2,200,487	2,201,562
1000/106270	Medaryville Correctional Facility	_,,,	_,,
1000,100210	Gen Medaryville Correctional Facility	2,230,207	2,231,381
1000/106470		2,230,207	2,201,001
1000/100470	Atterbury Correctional Facility	0.000.070	0 400 040
4000/400070	Gen Atterbury Correctional Facility	2,398,973	2,400,313
1000/106670	Madison Correctional Facility		
	Gen Madison Correctional Facility	3,582,910	3,584,911
1000/106970	Edinburgh Correctional Facility		
	Gen Edinburgh Correctional Facility	3,212,375	3,214,277
1000/106100	Lakeside Correctional Facility		
	Gen Lakeside Correctional Facility	5,636,801	5,640,080
	Correctional Units Totals		
	General Fund	21,659,681	21,671,832

Account	State Agency	Appropriations	
Number	Appropriation Name	FY 2005-2006	FY 2006-2007
	Juvenile Residential		
1000/106770	Fort Wayne Juvenile Correctional Facility		
	Gen Fort Wayne Juvenile Correctional Facilit	1,861,897	1,862,821
1000/106870	South Bend Juvenile Correctional Facility		
	Gen South Bend Juvenile Correctional Facilit	7,229,104	7,231,633
1000/121710	Logansport Intake/Diagnostic Facility		
	Gen Logansport Intake/Diagnostic Facility	3,405,560	3,407,356
1000/106580	North Central Juvenile Correctional Facility		
	Gen North Central Juvenile Correctional Faci	9,591,244	9,595,529
1000/106610	Camp Summit		
	Gen Camp Summit	2,907,289	2,908,806
1000/106550	Pendleton Juvenile Correctional Facility		
	Gen Pendleton Juvenile Correctional Facility	16,692,154	16,700,201
	Juvenile Residential Totals		
	General Fund	41,687,248	41,706,346
	Correctional Facilities Totals		
	General Fund	479,637,678	479,904,125
	Dedicated Funds	51,261,588	51,268,316
	Totals	530,899,266	531,172,441
	DEPARTMENT OF CORRECTION TOTALS		
	General Fund	623,820,735	624,102,839
	Dedicated Funds	62,639,097	62,648,225
	Federal Funds	468,310	468,339
	Totals	686,928,142	687,219,403
	LAW ENFORCEMENT		
	State Police		
1000/211000	State Police		
1000/211000		132,609	132,609
1000/211000 2200/110000	State Police Insurance Recovery Gen Insurance Recovery	132,609	132,609
	State Police Insurance Recovery	132,609 303,722	·
	State Police Insurance Recovery Gen Insurance Recovery State Police Training Ded State Police Training		·
2200/110000	State Police Insurance Recovery Gen Insurance Recovery State Police Training		303,722
2200/110000	State Police Insurance Recovery Gen Insurance Recovery State Police Training Ded State Police Training Odometer Fraud Investigation Ded Motor Vehicle Odometer	303,722	303,722
2200/110000 2260/102000	State Police Insurance Recovery Gen Insurance Recovery State Police Training Ded State Police Training Odometer Fraud Investigation Ded Motor Vehicle Odometer Drug Interdiction	303,722	303,722 95,841
2200/110000 2260/102000 2350/110000	State Police Insurance Recovery Gen Insurance Recovery State Police Training Ded State Police Training Odometer Fraud Investigation Ded Motor Vehicle Odometer	303,722 95,841	303,722 95,841
2200/110000 2260/102000	State Police Insurance Recovery Gen Insurance Recovery State Police Training Ded State Police Training Odometer Fraud Investigation Ded Motor Vehicle Odometer Drug Interdiction Ded Drug Interdiction	303,722 95,841	303,722 95,841 273,420
2200/110000 2260/102000 2350/110000 3010/110600	State Police Insurance Recovery Gen Insurance Recovery State Police Training Ded State Police Training Odometer Fraud Investigation Ded Motor Vehicle Odometer Drug Interdiction Ded Drug Interdiction Forensic and Health Sciences Laboratories Ded Motor Vehicle Highway Account	303,722 95,841 273,420	303,722 95,841 273,420
2200/110000 2260/102000 2350/110000 3010/110600 3010/110000	State Police Insurance Recovery Gen Insurance Recovery State Police Training Ded State Police Training Odometer Fraud Investigation Ded Motor Vehicle Odometer Drug Interdiction Ded Drug Interdiction Forensic and Health Sciences Laboratories	303,722 95,841 273,420	303,722 95,841 273,420 4,288,841
2200/110000 2260/102000 2350/110000 3010/110600 3010/110000 1000/109000	State Police Insurance Recovery Gen Insurance Recovery State Police Training Ded State Police Training Odometer Fraud Investigation Ded Motor Vehicle Odometer Drug Interdiction Ded Drug Interdiction Forensic and Health Sciences Laboratories Ded Motor Vehicle Highway Account State Police Gen State Police Match	303,722 95,841 273,420 4,286,849 40,416,979	303,722 95,841 273,420 4,288,841 40,426,519
2200/110000 2260/102000 2350/110000 3010/110600 3010/110000	State PoliceInsurance RecoveryGen Insurance RecoveryState Police TrainingDed State Police TrainingOdometer Fraud InvestigationDed Motor Vehicle OdometerDrug InterdictionDed Drug InterdictionForensic and Health Sciences LaboratoriesDed Motor Vehicle Highway AccountState PoliceGen State Police MatchDed Motor Carrier Regulation	303,722 95,841 273,420 4,286,849 40,416,979 4,025,699	303,722 95,841 273,420 4,288,841 40,426,519 4,026,788
2200/110000 2260/102000 2350/110000 3010/110600 3010/110000 1000/109000	State Police Insurance Recovery Gen Insurance Recovery State Police Training Ded State Police Training Odometer Fraud Investigation Ded Motor Vehicle Odometer Drug Interdiction Ded Drug Interdiction Forensic and Health Sciences Laboratories Ded Motor Vehicle Highway Account State Police Gen State Police Match	303,722 95,841 273,420 4,286,849 40,416,979 4,025,699 70,416,982	303,722 95,841 273,420 4,288,841 40,426,519 4,026,788 70,426,522
2200/110000 2260/102000 2350/110000 3010/110600 3010/110000 1000/109000 2270/109200	State Police         Insurance Recovery         Gen Insurance Recovery         State Police Training         Ded State Police Training         Odometer Fraud Investigation         Ded Motor Vehicle Odometer         Drug Interdiction         Ded Drug Interdiction         Forensic and Health Sciences Laboratories         Ded Motor Vehicle Highway Account         State Police         Gen State Police Match         Ded Motor Vehicle Highway Account         Totals	303,722 95,841 273,420 4,286,849 40,416,979 4,025,699	303,722 95,841 273,420 4,288,841 40,426,519 4,026,788 70,426,522
2200/110000 2260/102000 2350/110000 3010/110600 3010/110000 1000/109000 2270/109200	State Police         Insurance Recovery         Gen Insurance Recovery         State Police Training         Ded State Police Training         Odometer Fraud Investigation         Ded Motor Vehicle Odometer         Drug Interdiction         Ded Drug Interdiction         Forensic and Health Sciences Laboratories         Ded Motor Vehicle Highway Account         State Police         Gen State Police Match         Ded Motor Vehicle Highway Account         Totals         Enforcement Aid	303,722 95,841 273,420 4,286,849 40,416,979 4,025,699 70,416,982 114,859,660	303,722 95,841 273,420 4,288,841 40,426,519 4,026,788 70,426,522 114,879,829
2200/110000 2260/102000 2350/110000 3010/110600 3010/110000 1000/109000 2270/109200	State Police         Insurance Recovery         Gen Insurance Recovery         State Police Training         Ded State Police Training         Odometer Fraud Investigation         Ded Motor Vehicle Odometer         Drug Interdiction         Ded Drug Interdiction         Forensic and Health Sciences Laboratories         Ded Motor Vehicle Highway Account         State Police         Gen State Police Match         Ded Motor Vehicle Highway Account         Totals	303,722 95,841 273,420 4,286,849 40,416,979 4,025,699 70,416,982	132,609 303,722 95,841 273,420 4,288,841 40,426,519 4,026,788 70,426,522 114,879,829 40,000 40,000

II-7

Account Number	State Agency Appropriation Name	Appropriations	
		FY 2005-2006	FY 2006-2007
3010/125500	Highway Safety Plan 100		
	Fed Motor Vehicle Highway Account	1,176,000	1,176,000
3010/190100	Pension Fund		
1000/109010	Gen State Police Pension Fund	3,800,302	6,087,313
	Ded Motor Vehicle Highway Account	3,800,306	6,087,318
	Totals	7,600,608	12,174,631
3010/190200	Benefit Fund		
1000/109130	Gen Transfer to State Police Benefit Fund	1,513,750	1,513,750
	Ded Motor Vehicle Highway Account	1,513,750	1,513,750
	Totals	3,027,500	3,027,500
3010/190300	Supplemental Pension		
1000/109030	Gen Supplemental Pension	1,437,500	1,437,500
	Ded Motor Vehicle Highway Account	1,437,500	1,437,500
	Totals	2,875,000	2,875,000
3130/110000	Accident Reporting		
	Ded Accident Report Account	91,140	91,140
3680/110000	Criminal Justice Planning		
	Tfr Criminal Justice Planning	4,038,123	4,038,290
6000/100200	Airport Task Force		
	Ded Airport Task Force	22,932	22,932
6000/100400	Marijuana Erad/Suppress(FDEA)		
	Fed Marijuana Erad/Suppress(FDEA)	713,146	713,146
6000/117700	US Attorney General Forfeited		
	Ded US Attorney General Forfeited	196,000	196,000
6000/111800	Crimes Against Children Program		
	Fed Crimes Against Children Program	115,536	115,536
6000/115300	AED Program		
	Fed AED Program	451,512	451,512
6000/104900	Project Income/Grant		
	Ded Project Income/Grant	257,740	257,740
6000/109800	Fingerprint (FBI Print)		
	Ded Fingerprint (FBI Print)	19,600	19,600
6000/154200	Hoosier SAFE-T Federal Grant		
	Ded Hoosier SAFE-T Federal Grant	4,906,349	4,906,349
6000/165500	Meth Grant		
	Fed Meth Grant	785,793	785,793
6000/169700	DNA Lab		
	Fed DNA Lab	461,320	461,320
6000/192900	DNA Sample Processing Fund		
	Ded DNA Sample Processing Fund	669,478	669,478
6000/181700	Vehicle Crash Records System		
	Fed Vehicle Crash Records System	2,091,486	2,091,486
6000/185900	Motor Carrier Safety Assistance Program (MCSAP)		
	Fed Motor Carrier Safety Assistance Program	373,314	373,314
6000/186900	Elderly Abuse Program Fund		
	Fed Elderly Abuse Program Fund	38,086	38,086

Account	State Agency	Appropria	ations
Number	Appropriation Name	FY 2005-2006	FY 2006-2007
7020/190100	State Police - Blue Cross/Blue Shield		
	Tfr Fringe Benefits Transfer	16,677,640	16,677,640
	State Police Totals		- , - ,
	General Fund	47,341,140	49,637,691
	Dedicated Funds	92,357,308	94,656,941
	Federal Funds	6,206,193	6,206,193
	Totals	145,904,641	150,500,825
	Adjutant General		
1000/101100	Adjutant General		
	Gen Adjutant General	13,254,342	10,737,213
1000/101120	Naval Forces		
	Gen Naval Forces	218,974	219,072
1000/101150	Disabled Soldiers' Pension	- ) -	- , -
	Gen Disabled Soldiers' Pension	16,507	16,507
1000/478520	Governor's Civil and Military Contingency Fund		,
1000, 110020	Gen Governor's Civil and Military Contingenc	353,670	353,670
2750/130600	Camp Atterbury - RPOM	000,010	000,010
2100/100000	Fed National Guard Major Construction	1,759,409	1,759,409
2750/130700	Electronic Security	1,100,400	1,100,400
2130/130/00	Fed National Guard Major Construction	160,100	160,100
2750/130800	ADRS Projects	100,100	100,100
2750/150600	Fed National Guard Major Construction	1,500,000	401,947
2750/131200	Battle Simulation Center - ARFTA	1,300,000	401,947
2750/131200	Fed National Guard Major Construction	155 500	0
6000/134000	-	155,500	0
0000/134000	Federally Reimbursed State Employees	5 704 700	5 692 490
	Fed Federally Reimbursed State Employees	5,724,792	5,682,480
	Adjutant General Totals General Fund	12 942 402	11 206 460
	Federal Funds	13,843,493 9,299,801	11,326,462 8,003,936
	Totals		19,330,398
	Online in all locations for attacks		
	Criminal Justice Institute		
2090/103200	Victim and Witness Assistance Fund	504 400	504 400
	Ded Victim and Witness Assistance	591,132	591,132
2240/180000	Alcohol and Drug Countermeasures		_ /
	Ded Alcohol and Drug Countermeasures	516,558	516,558
2540/103200	State Drug Free Communities Fund		
	Ded State Drug Free Communities	501,099	501,099
2780/100100	Indiana Safe Schools		
1000/108850	Gen Indiana Safe Schools-General Fund	1,660,300	1,660,300
	Ded Indiana Safe Schools	406,700	406,700
	Totals	2,067,000	2,067,000
3010/125200	Office of Traffic Safety		
	Ded Motor Vehicle Highway Account	11,551,314	11,551,422
1000/100820	Project IMPACT		
	Gen Project IMPACT	196,000	196,000

	SAFETY
PUBLIC	SAFEIT

Account Number	State Agency Appropriation Name	Appropriat	
Number		FY 2005-2006	FY 2006-2007
1000/109400	Criminal Justice Institute - Administrative Match		
	Gen Criminal Justice Institute - Administrat	440,467	440,467
1000/129370	Drug Enforcement Match		
	Gen Drug Enforcement Match	2,096,955	2,096,955
3180/150000	Victims of Violent Crime Administration		
	Ded Violent Crime Victims Compensation	2,734,230	2,734,285
3680/100800	Counter Terrorism and Security Council		
	Fed Criminal Justice Planning	46,000	46,000
3680/101400	Discretionary Funds		
	Fed Criminal Justice Planning	1,543,147	1,543,147
3680/102100	Counter-Terrorism and Safety Council-Criminal Justice	e Grant	
	Tfr Criminal Justice Planning	296,960	296,960
3680/103200	Criminal Justice Institute		
	Fed Criminal Justice Planning	0	40
1000/109400	Tfr Criminal Justice Institute - Administrat	440,467	440,467
	Tfr Criminal Justice Planning	153,725	153,725
	Totals	594,192	594,232
3680/103300	Drug Free Indiana - Local Regional Plan, Administration	on Expenses	
	Tfr Criminal Justice Planning	1,162,848	1,162,848
3680/106200	Drug Enforcement Match		
1000/129370	Tfr Drug Enforcement Match	2,096,955	2,096,955
3680/110700	1990 Crime Victims Program		
	Fed Criminal Justice Planning	22,389	22,389
3680/111500	2001 Victims of Crime Act Victim Compensation		
	Fed Criminal Justice Planning	6	6
3680/112100	2002 Juvenile Accountability Incentive Block Grant		
	Fed Criminal Justice Planning	2,374,334	2,374,334
3680/112300	FY 2002 National Forensic Science Improvement		
	Fed Criminal Justice Planning	69,410	69,410
3680/112900	2002 Title V Grant	, -	,
	Fed Criminal Justice Planning	237,693	237,693
3680/113000	Justice Research Development & Evaluation Project G		201,000
	Fed Criminal Justice Planning	15,695	15,695
3680/113200	2003 Rural Domestic Violence and Child Victimization		
0000,110200	Fed Criminal Justice Planning	134,309	134,309
3680/113300	2003 Project Safe Neighborhood Grant	101,000	101,000
0000,110000	Fed Criminal Justice Planning	391,436	391,436
3680/113400	2003 Stop Violence Against Women Formula Grant	551,450	551,450
3000/113400	Fed Criminal Justice Planning	668,392	668,392
3680/113500	2003 Crime Victim Compensation Grant	000,002	000,002
3000/113300	Fed Criminal Justice Planning	835,206	835,206
2690/112600	-	030,200	055,200
3680/113600	1993 Drug Control & System Improvements Fed Criminal Justice Planning	115,602	115,602
2600/112000	-	113,002	113,002
3680/113900	2003 Victim of Crime Act (VOCA) Grant	1 777 006	1 777 000
2690/1114400	Fed Criminal Justice Planning	1,777,226	1,777,226
3680/114400	2004 STOP	0 444 000	0 444 000
	Fed Criminal Justice Planning	2,411,000	2,411,000

II-11
PUBLIC SAFETY

Account Number	State Agency Appropriation Name	Appropriatio FY 2005-2006 F	ons -Y 2006-2007
3680/115400	1995 Stop Violence Against Women Grant		
	Fed Criminal Justice Planning	9,876	9,876
3680/115500	1995 Victims' Compensation Federal Grant	-	
	Fed Criminal Justice Planning	95	95
3680/116400	1996 Stop Violence Against Women		
	Fed Criminal Justice Planning	15,403	15,403
3680/116500	1996 Victims' Compensation Federal Grant	-	
	Fed Criminal Justice Planning	1	1
3680/116900	1996 Juvenile Delinquency Program		
	Fed Criminal Justice Planning	40	40
3680/117500	1997 Victims Compensation Federal Grant		
	Fed Criminal Justice Planning	1	1
3680/117600	Narcotics Control Assistance Grant		
	Fed Criminal Justice Planning	231,884	231,884
3680/117700	Crime Victim Assistance Grant	-	
	Fed Criminal Justice Planning	33,205	33,205
3680/117900	1987 Criminal Justice Block Grant		
	Fed Criminal Justice Planning	1,825	1,825
3680/118100	1998 Juvenile Accountability Grant		
	Fed Criminal Justice Planning	12,464	12,464
3680/119100	Juvenile Accountability Incentive Grants		
	Fed Criminal Justice Planning	9,568	9,568
3680/110100	2000 Juvenile Accountability Incentives		
	Fed Criminal Justice Planning	301,196	301,196
3680/121100	2001 Juvenile Accountability Incentive Block Program		
	Fed Criminal Justice Planning	312,935	312,935
3680/118400	Stop Violence Against Women		
	Fed Criminal Justice Planning	1,348	1,348
3680/118600	Narcotics Control Assistance Grant		
	Fed Criminal Justice Planning	187,247	187,247
3680/118700	Criminal Victim Assistance Grant		
	Fed Criminal Justice Planning	41,942	41,942
3680/119000	1999 Juvenile Challenge Grant		
	Fed Criminal Justice Planning	764	764
3680/100100	2000 Challenge Grant		
	Fed Criminal Justice Planning	340	340
3680/119800	1999 JJDP Formula Grant		
	Fed Criminal Justice Planning	432	432
3680/120800	2000 Juvenile Justice and Delinquency Prevention Grant	t	
	Fed Criminal Justice Planning	579	579
3680/116300	1996 Local Law Enforcement Grant		
	Fed Criminal Justice Planning	113,040	113,040
3680/116600	1996 Drug Control Grant		
	Fed Criminal Justice Planning	65,767	65,767
3680/117400	1997 Stop Violence Against Women Grant		
	Fed Criminal Justice Planning	1,971	1,971

PUB	I IC	SAF	FTY
		<b>U</b> / u	

Account Number	State Agency Appropriation Name	Appropria FY 2005-2006	tions FY 2006-2007
3680/103500	2002 Crime Victim Assistance Grant		
0000/100000	Fed Criminal Justice Planning	592,463	592,463
3680/119400	1999 Stop Violence Against Women Formula	002,100	002,100
	Fed Criminal Justice Planning	882	882
3680/112800	2002 Juvenile Justice Formula Grant		
3000/112000	Fed Criminal Justice Planning	53,858	53,858
3680/130000	2003 State Challenge Activities Grant	00,000	00,000
3000/130000	Fed Criminal Justice Planning	238.750	238,750
3680/130600	2003 Edward Byrne Memorial State and Local Law	,	-
3000/130000	Fed Criminal Justice Planning	9,131,063	9,131,063
3680/130800	2003 Title II Formula Grant	3,131,003	3,131,003
3080/130800	Fed Criminal Justice Planning	1,156,262	1,156,262
6000/146300	C C	1,150,202	1,130,202
0000/140300	Police Corps Fed Police Corps	606 000	606 000
0000/440500		606,000	606,000
6000/146500	Bulletproof Vest	05 700	25 702
	Ded Bulletproof Vest	25,702	25,702
3680/113800	1993 Juvenile Justice	4 00 4	4 00 4
	Fed Criminal Justice Planning	1,624	1,624
3680/114500	2004 Victim's Compensation		
	Fed Criminal Justice Planning	638,000	638,000
3680/114600	1994 Drug/Crime Control Grant		
	Fed Criminal Justice Planning	1,009	1,009
3680/114700	2004 Victim's Assistance		
	Fed Criminal Justice Planning	7,360,000	7,360,000
3680/115000	1995 Juvenile Challenge Grant		
	Fed Criminal Justice Planning	1	1
3680/115600	1995 Drug Control/System Improvement - Federal	Grant	
	Fed Criminal Justice Planning	23,050	23,050
3680/101600	2000 Criminal History Improvement Plan		
	Fed Criminal Justice Planning	985,807	985,807
3680/121800	2001 Formula Grant Award		
	Fed Criminal Justice Planning	11,392	11,392
3680/121900	2001 Title V-Community Prevention Grant		
	Fed Criminal Justice Planning	1	1
3680/116700	1996 Victims' Assistance Grant		
	Fed Criminal Justice Planning	9,668	9,668
3680/119500	1999 Victims' Compensation Grant		
	Fed Criminal Justice Planning	4,396	4,396
3680/122500	2002 Victim Compensation		
	Fed Criminal Justice Planning	24	24
3680/119600	1999 Drug System Improvement Grant		
	Fed Criminal Justice Planning	169,378	169,378
3680/110600	1990 Federal Drug Control Grant		
	Fed Criminal Justice Planning	227,709	227,709
3680/111900	2001 Bryrne Formula Grant Program		-
	Fed Criminal Justice Planning	767,339	767,339
	5	- ,	- ,

Account Number         State Agency Appropriation Name         Appropriations FY 2005-2007           3680/12600         2002 Byrne Formula Grant Fed Criminal Justice Planning         5,697,636         5,697,636           3680/119700         1999 Victim Assistance Fed Criminal Justice Planning         18,102         18,102           3680/12000         2000 Crime Victim Assistance Grant Program Fed Criminal Justice Planning         13,142         13,142           3680/121700         2000 Crime Victim Assistance Grant Fed Criminal Justice Planning         144,499         144,499           6000/107300         Highway Safety Account Loc Highway Safety Account         10,903         10,903           6000/17800         State Drunk Driving Fees         1,022         1,022           000/17800         Drug Free Donations         103,543         103,543           Criminal Justice Institute Totals General Fund         4,393,722         4,393,722           Joedicatef Funds         16,326,735         16,326,898           Joedicate Funds         114,446         114,446           1000/212900         Indiana Department of Gaming Research General Funds         246,177         246,290           1000/212900         Indiana Department of Gaming Research Gen Law Enforcement Training Academy         1,622,820         1,624,857           2720/110000         Coron	Account	State Agency	Appropri	ations
3680/122600         2002 Byrne Formula Grant Fed Criminal Justice Planning         5,697,636         5,697,636           3680/119700         1999 Victim Assistance Fed Criminal Justice Planning         18,102         18,102           3680/120400         2000 Crime Victim Assistance Grant Program Fed Criminal Justice Planning         13,142         13,142           3680/121700         2001 Crime Victim Assistance Grant Fed Criminal Justice Planning         144,499         144,499           6000/107300         Highway Safety Account Loc Highway Safety Account         10,903         10,903           6000/178500         Drug Free Donations         103,543         103,543           Criminal Justice Institute Totals General Fund         4,393,722         4,393,722         4,393,722           6000/178500         Drug Free Donations         114,446         114,446         114,446           Totals         60,670,726         60,670,229         103,543         103,543           1000/212900         Indiana Department of Gaming Research Gen Indiana Department of Gaming Research         246,177         246,290           3300/110300         Law Enforcement Training Academy         1,622,820         1,624,857           1000/212900         Indiana Department of Gaming Research Gen Indiana Department of Gaming Research         246,177         246,290           3300				
Fed Criminal Justice Planning         5,697,636         5,697,636         5,697,636           3680/119700         1999 Victim Assistance Grant Program Fed Criminal Justice Planning         18,102         18,102           3680/120400         2000 Crime Victim Assistance Grant Program Fed Criminal Justice Planning         13,142         13,142           3680/121700         2001 Crime Victim Assistance Grant Fed Criminal Justice Planning         144,499         144,499           6000/17300         Highway Safety Account Loc Highway Safety Account         10,903         10,903           6000/178500         Drug Free Donations         10,3543         103,543           Criminal Justice Institute Totals General Fund         4,393,722         4,393,722           Joed Drug Free Donations         104,262,735         16,326,738           Loc Drug Free Donations         103,543         103,543           Criminal Justice Institute Totals         60,670,726         60,670,726           Joedicated Funds         14,446         114,446         114,446           Totals         60,670,726         60,670,726         60,670,726           J000/212900         Indiana Department of Gaming Research Gen Indiana Department of Gaming Research         246,177         246,280           J000/100930         Law Enforcement Training Academy         1,622,820	2680/122600	2002 Ruma Formula Crant		
3680/119700         1999 Victim Assistance         18,102         18,102           3680/120400         2000 Crime Victim Assistance Grant Program         13,142         13,142           3680/121700         2001 Crime Victim Assistance Grant         144,499         144,499           6000/107300         Highway Safety Account         10,903         10,903           6000/117800         State Drunk Driving Fees         1,022         1,022           6000/117800         Drug Free Donations         103,543         103,543           6000/178500         Drug Free Donations         103,543         103,543           6000/178500         Drug Free Donations         16,326,735         16,326,735           6eneral Fund         4,393,722         4,393,722         4,393,722           9         Dedicated Funds         16,326,735         16,326,898           9         Federal Funds         114,446         114,446           1000/212900         Indiana Department of Gaming Research         60,670,726         60,670,929           1000/212900         Indiana Department of Gaming Research         2,46,177         246,280           3300/110300         Law Enforcement Training Academy         1,622,820         1,624,857           1000/212900         Indiana Department of Gaming	3000/122000	-	5 607 626	5 607 626
Fed Criminal Justice Planning         18,102         18,102           3680/120400         2000 Crime Victim Assistance Grant Program Fed Criminal Justice Planning         13,142         13,142           3680/121700         2001 Crime Victim Assistance Grant Fed Criminal Justice Planning         144,499         144,499           6000/107300         Highway Safety Account Loc Highway Safety Account         10,903         10,903           6000/117800         State Drunk Driving Fees         1,022         1,022           6000/178500         Drug Free Donations         103,543         103,543           Loc Drug Free Donations         103,543         103,543         103,543           Criminal Justice Institute Totals         General Fund         4,393,722         4,393,722           Dedicated Funds         16,326,735         16,326,888         Federal Funds         16,326,735         16,326,888           Local Funds         114,446         114,446         114,446         114,446           Totals         60,670,726         60,670,929         1000/212900         Indiana Department of Gaming Research         246,177         246,290           3300/110300         Law Enforcement Training Academy         1,622,820         1,624,857           Ded Law Enforcement Academy Training         2,803,013         2,803,013 </td <td>0000/440700</td> <td></td> <td>5,097,050</td> <td>5,097,050</td>	0000/440700		5,097,050	5,097,050
3680/120400         2000 Crime Victim Assistance Grant Program           Fed Criminal Justice Planning         13,142         13,142           3680/121700         2001 Crime Victim Assistance Grant         144,499           Fed Criminal Justice Planning         144,499         144,499           6000/107300         Highway Safety Account         10,903         10,903           6000/117800         State Drunk Driving Fees         1,022         1,022           000/178500         Drug Free Donations         103,543         103,543           Coriminal Justice Institute Totals         General Fund         4,393,722         4,393,722           Dedicated Funds         16,326,735         16,326,888         Federal Funds         39,835,823         30,835,823         39,835,823         30,835,823         30,835,823         30,835,823         30,835,823         30,835,823         30,835,823         30,835,823         30,835,823         30,835,823         30,835,823<	3680/119700		40,400	10,100
Fed Criminal Justice Planning         13,142         13,142           3680/121700         2001 Crime Victim Assistance Grant Fed Criminal Justice Planning         144,499         144,499           6000/107300         Highway Safety Account Loc Highway Safety Account         10,903         10,903           6000/117800         State Drunk Driving Fees         10,22         1,022           6000/178500         Drug Free Donations         103,543         103,543           Criminal Justice Institute Totals General Fund         4,393,722         4,393,722         4,393,722           Dedicated Funds         16,326,735         16,326,888         16,326,735         16,326,888           Federal Funds         114,446         114,446         114,446         114,446           Totals         60,670,726         60,670,929         1000/212900         Indiana Department of Gaming Research Gen Indiana Department of Gaming Research         246,177         246,290           3300/110300         Law Enforcement Training Academy         1,622,820         1,624,857           Ded Law Enforcement Training Academy         1,622,820         1,624,857           Ded Law Enforcement Training Academy         2,803,013         2,803,013           Totals         4,425,833         4,427,870           Z720/110000         Coroners'		C C	18,102	18,102
3680/121700         2001 Crime Victim Assistance Grant           Fed Criminal Justice Planning         144,499           6000/107300         Highway Safety Account           Loc Highway Safety Account         10,903           6000/117800         State Drunk Driving Fees           Tfr State Drunk Driving Fees         1,022           6000/178500         Drug Free Donations           Loc Drug Free Donations         10,3543           Criminal Justice Institute Totals         6eneral Fund           General Fund         4,393,722         4,393,722           Dedicated Funds         16,326,735         16,326,898           Local Funds         114,446         114,446           Totals         60,670,726         60,670,726           1000/212900         Indiana Department of Gaming Research         246,177         246,290           3300/110300         Law Enforcement Training Academy         1,622,820         1,624,857           Ded Law Enforcement Training Academy         1,622,833         4,427,870           2720/110000         Coroners' Training Board         246,177         246,290,022           Ded Coroners' Training and Education         515,429         515,429           LAW ENFORCEMENT TOTALS         67,447,352         67,229,022	3680/120400	_		
Fed Criminal Justice Planning         144,499         144,499           6000/107300         Highway Safety Account         10,903         10,903           6000/117800         State Drunk Driving Fees         1,022         1,022           6000/178500         Drug Free Donations         103,543         103,543           Coriminal Justice Institute Totals         6997.2         4,393,722         4,393,722           General Fund         4,393,722         4,393,722         4,393,722           Dedicated Funds         16,326,735         16,326,838           Local Funds         39,835,823         39,835,823           Local Funds         114,446         114,446           Totals         60,670,726         60,670,929           1000/212900         Indiana Department of Gaming Research         246,177         246,290           3300/110300         Law Enforcement Training Academy         1,622,820         1,624,857           Ded Law Enforcement Training Academy         1,622,833         4,425,833         4,427,870           2720/110000         Coroners' Training Board         2         114,446         114,446           LAW ENFORCEMENT TOTALS         General Funds         515,429         515,429         515,429           LAW ENFORCEMENT TOTALS		Fed Criminal Justice Planning	13,142	13,142
6000/107300         Highway Safety Account         10,903         10,903           6000/107300         State Drunk Driving Fees         1,022         1,022           6000/17800         State Drunk Driving Fees         1,022         1,022           6000/178500         Drug Free Donations         103,543         103,543           Command         4,393,722         4,393,722         4,393,722           Dedicated Funds         16,326,735         16,326,898           Federal Fund         4,393,722         4,393,722           Dedicated Funds         114,446         114,446           Totals         60,670,726         60,670,929           1000/212900         Indiana Department of Gaming Research         246,177         246,290           3300/110300         Law Enforcement Training Academy         1,622,820         1,624,857           Ded Law Enforcement Training Academy         1,622,820         1,624,857           Ded Law Enforcement Training Academy         2,803,013         2,803,013           Totals         4,425,833         4,427,870           2720/110000         Coroners' Training Board         515,429         515,429           LAW ENFORCEMENT TOTALS         General Fund         67,447,352         67,229,022           Ded	3680/121700	2001 Crime Victim Assistance Grant		
Loc Highway Safety Account         10,903         10,903           6000/117800         State Drunk Driving Fees         1,022         1,022           6000/178500         Drug Free Donations         103,543         103,543           Loc Drug Free Donations         103,543         103,543         103,543           Criminal Justice Institute Totals         6eneral Fund         4,393,722         4,393,722         4,393,722           Dedicated Funds         16,326,735         16,326,898         Federal Funds         39,835,863           Local Funds         114,446         114,446         114,446           Totals         60,670,726         60,670,929           1000/212900         Indiana Department of Gaming Research         246,177         246,290           3300/110300         Law Enforcement Training Academy         1,622,820         1,624,857           Ded Law Enforcement Academy Training         2,803,013         2,803,013           Totals         4,425,833         4,427,870           2720/110000         Coroners' Training Board         515,429         515,429           LAW ENFORCEMENT TOTALS         General Fund         67,447,352         67,229,022           LAW ENFORCEMENT TOTALS         55,341,817         54,045,992           Local F		Fed Criminal Justice Planning	144,499	144,499
6000/117800         State Drunk Driving Fees         1,022         1,022           6000/178500         Drug Free Donations         103,543         103,543           6000/178500         Drug Free Donations         103,543         103,543           6000/178500         Criminal Justice Institute Totals         4,393,722         4,393,722           6000/178500         General Fund         4,393,722         4,393,722           9         Dedicated Funds         16,326,735         16,326,888           9         Bedicated Funds         39,835,823         39,835,863           1000/212900         Indiana Department of Gaming Research         60,670,726         60,670,929           1000/212900         Indiana Department of Gaming Research         246,177         246,290           3300/110300         Law Enforcement Training Academy         1,622,820         1,624,857           1000/100930         Gen Law Enforcement Training Academy         1,622,833         4,425,833           1000/100930         Gen Law Enforcement Academy Training         2,803,013         2,803,013           2720/110000         Coroners' Training Board         12,002,485         114,302,281           2720/110000         Ded Coroners' Training and Education         515,429         515,429           20<	6000/107300	Highway Safety Account		
Tfr State Drunk Driving Fees         1,022         1,022           6000/178500         Drug Free Donations         103,543         103,543           Loc Drug Free Donations         103,543         103,543         103,543           Criminal Justice Institute Totals         General Fund         4,393,722         4,393,722         4,393,722           Dedicated Funds         16,326,735         16,326,898         Federal Funds         39,835,863         39,835,863           Local Funds         114,446         114,446         114,446         114,446           Totals         60,670,726         60,670,929           1000/212900         Indiana Department of Gaming Research         246,177         246,290           3300/110300         Law Enforcement Training Academy         1,622,820         1,624,857           Ded Law Enforcement Training Academy         1,622,820         1,624,857           Ded Law Enforcement Training Academy         2,803,013         2,803,013           Totals         4,425,833         4,427,870           2720/110000         Coroners' Training Board		Loc Highway Safety Account	10,903	10,903
6000/178500         Drug Free Donations         103,543         103,543           Loc Drug Free Donations         103,543         103,543         103,543           Criminal Justice Institute Totals         6eneral Fund         4,393,722         4,393,722           Dedicated Funds         16,326,735         16,326,898         Federal Funds         39,835,863           Local Funds         114,446         114,446         114,446           Totals         60,670,726         60,670,929           1000/212900         Indiana Department of Gaming Research         246,177         246,290           3300/110300         Law Enforcement Training Academy         1,622,820         1,624,857           Ded Law Enforcement Training Academy         1,622,820         1,624,857           Ded Law Enforcement Training Academy         2,803,013         2,803,013           Totals         4,425,833         4,427,870           2720/110000         Coroners' Training Board         515,429         515,429           LAW ENFORCEMENT TOTALS         General Fund         67,447,352         67,229,022           Dedicated Funds         112,002,485         114,302,281         Federal Funds         55,341,817         54,045,992           Local Funds         55,341,817         54,045,992	6000/117800	State Drunk Driving Fees		
Loc Drug Free Donations         103,543         103,543           Criminal Justice Institute Totals		Tfr State Drunk Driving Fees	1,022	1,022
Loc Drug Free Donations         103,543         103,543           Criminal Justice Institute Totals	6000/178500	Drug Free Donations		
General Fund         4,393,722         4,393,722           Dedicated Funds         16,326,735         16,326,898           Federal Funds         39,835,823         39,835,863           Local Funds         114,446         114,446           Totals         60,670,726         60,670,929           1000/212900         Indiana Department of Gaming Research Gen Indiana Department of Gaming Research         246,177         246,290           3300/110300         Law Enforcement Training Academy         1,622,820         1,624,857           1000/210930         Gen Law Enforcement Training Academy         1,622,820         1,624,857           Ded Law Enforcement Academy Training         2,803,013         2,803,013         2,803,013           Totals         4,425,833         4,427,870         2720/110000         Coroners' Training Board		•	103,543	103,543
Dedicated Funds         16,326,735         16,326,898           Federal Funds         39,835,823         39,835,863           Local Funds         114,446         114,446           Totals         60,670,726         60,670,929           1000/212900         Indiana Department of Gaming Research Gen Indiana Department of Gaming Research         246,177         246,290           3300/110300         Law Enforcement Training Academy         1,622,820         1,624,857           Ded Law Enforcement Training Academy         1,622,820         1,624,857           Ded Law Enforcement Academy Training         2,803,013         2,803,013           Totals         4,425,833         4,427,870           2720/110000         Coroners' Training Board		Criminal Justice Institute Totals		
Federal Funds         39,835,823         39,835,863           Local Funds         114,446         114,446           Totals         60,670,726         60,670,929           1000/212900         Indiana Department of Gaming Research Gen Indiana Department of Gaming Research         246,177         246,290           3300/110300         Law Enforcement Training Academy         1,622,820         1,624,857           Ded Law Enforcement Training Academy         2,803,013         2,803,013           Totals         4,425,833         4,427,870           2720/110000         Coroners' Training Board         515,429         515,429           LAW ENFORCEMENT TOTALS         General Fund         67,447,352         67,229,022           Dedicated Funds         112,002,485         114,302,281           Federal Funds         55,341,817         54,045,992           Local Funds         114,446         114,446		General Fund	4,393,722	4,393,722
Local Funds         114,446         114,446           Totals         60,670,726         60,670,929           1000/212900         Indiana Department of Gaming Research Gen Indiana Department of Gaming Research         246,177         246,290           3300/110300         Law Enforcement Training Academy         1,622,820         1,624,857           1000/100930         Gen Law Enforcement Training Academy         2,803,013         2,803,013           1000/100930         Gen Law Enforcement Academy Training         2,803,013         2,803,013           1000/100930         Gen Law Enforcement Academy Training         2,803,013         2,803,013           2720/110000         Coroners' Training Board         112,002,485         114,302,281           LAW ENFORCEMENT TOTALS         General Fund         67,447,352         67,229,022           Dedicated Funds         112,002,485         114,302,281           Federal Funds         55,341,817         54,045,992           Local Funds         114,446         114,446		Dedicated Funds	16,326,735	16,326,898
Totals         60,670,726         60,670,929           1000/212900         Indiana Department of Gaming Research Gen Indiana Department of Gaming Research         246,177         246,290           3300/110300         Law Enforcement Training Academy         1,622,820         1,624,857           1000/100930         Gen Law Enforcement Training Academy         1,622,820         1,624,857           Ded Law Enforcement Academy Training         2,803,013         2,803,013         2,803,013           Totals         4,425,833         4,427,870           2720/110000         Coroners' Training Board         515,429         515,429           LAW ENFORCEMENT TOTALS         General Fund         67,447,352         67,229,022           Dedicated Funds         112,002,485         114,302,281           Federal Funds         55,341,817         54,045,992           Local Funds         114,446         114,446		Federal Funds	39,835,823	39,835,863
1000/212900         Indiana Department of Gaming Research         246,177         246,290           3300/110300         Law Enforcement Training Academy         1,622,820         1,624,857           1000/100930         Gen Law Enforcement Training Academy         1,622,820         1,624,857           Ded Law Enforcement Academy Training         2,803,013         2,803,013         2,803,013           Totals         4,425,833         4,427,870           2720/110000         Coroners' Training Board         515,429         515,429           LAW ENFORCEMENT TOTALS         General Fund         67,447,352         67,229,022           Dedicated Funds         112,002,485         114,302,281         114,302,281           Federal Funds         55,341,817         54,045,992         Local Funds         114,446		Local Funds	114,446	114,446
Gen         Indiana Department of Gaming Research         246,177         246,290           3300/110300         Law Enforcement Training Academy         1,622,820         1,624,857           1000/100930         Gen Law Enforcement Training Academy         1,622,820         1,624,857           Ded Law Enforcement Academy Training         2,803,013         2,803,013         2,803,013           Totals         4,425,833         4,427,870           2720/110000         Coroners' Training Board         515,429         515,429           LAW ENFORCEMENT TOTALS         General Fund         67,447,352         67,229,022           Dedicated Funds         112,002,485         114,302,281           Federal Funds         55,341,817         54,045,992           Local Funds         114,446         114,446		Totals	60,670,726	60,670,929
3300/110300         Law Enforcement Training Academy           1000/100930         Gen Law Enforcement Training Academy         1,622,820         1,624,857           Ded Law Enforcement Academy Training         2,803,013         2,803,013         2,803,013           Totals         4,425,833         4,427,870           2720/110000         Coroners' Training Board	1000/212900	Indiana Department of Gaming Research		
1000/100930         Gen Law Enforcement Training Academy         1,622,820         1,624,857           Ded Law Enforcement Academy Training         2,803,013         2,803,013         2,803,013           Totals         4,425,833         4,427,870           2720/110000         Coroners' Training Board         515,429         515,429           LAW ENFORCEMENT TOTALS         General Fund         67,447,352         67,229,022           Dedicated Funds         112,002,485         114,302,281           Federal Funds         55,341,817         54,045,992           Local Funds         114,446         114,446		Gen Indiana Department of Gaming Research	246,177	246,290
Ded Law Enforcement Academy Training         2,803,013         2,803,013           Totals         4,425,833         4,427,870           2720/110000         Coroners' Training Board            Ded Coroners' Training and Education         515,429         515,429           LAW ENFORCEMENT TOTALS          67,447,352         67,229,022           Dedicated Funds         112,002,485         114,302,281           Federal Funds         55,341,817         54,045,992           Local Funds         114,446         114,446	3300/110300	Law Enforcement Training Academy		
Totals         4,425,833         4,427,870           2720/110000         Coroners' Training Board	1000/100930	Gen Law Enforcement Training Academy	1,622,820	1,624,857
2720/110000         Coroners' Training Board		Ded Law Enforcement Academy Training	2,803,013	2,803,013
Ded Coroners' Training and Education         515,429         515,429           LAW ENFORCEMENT TOTALS         67,447,352         67,229,022           General Fund         67,447,352         67,229,022           Dedicated Funds         112,002,485         114,302,281           Federal Funds         55,341,817         54,045,992           Local Funds         114,446         114,446		Totals	4,425,833	4,427,870
Ded Coroners' Training and Education         515,429         515,429           LAW ENFORCEMENT TOTALS         67,447,352         67,229,022           General Fund         67,447,352         67,229,022           Dedicated Funds         112,002,485         114,302,281           Federal Funds         55,341,817         54,045,992           Local Funds         114,446         114,446	2720/110000	Coroners' Training Board		
LAW ENFORCEMENT TOTALS           General Fund         67,447,352         67,229,022           Dedicated Funds         112,002,485         114,302,281           Federal Funds         55,341,817         54,045,992           Local Funds         114,446         114,446		-	515,429	515,429
Dedicated Funds         112,002,485         114,302,281           Federal Funds         55,341,817         54,045,992           Local Funds         114,446         114,446			· · ·	·
Dedicated Funds         112,002,485         114,302,281           Federal Funds         55,341,817         54,045,992           Local Funds         114,446         114,446		General Fund	67,447.352	67,229,022
Federal Funds         55,341,817         54,045,992           Local Funds         114,446         114,446				
Local Funds 114,446 114,446				
		Local Funds		
		Totals	234,906,100	235,691,741

II-14	
-------	--

Account	State Agency	Appropriations	
Number	Appropriation Name	FY 2005-2006	FY 2006-2007
	REGULATORY & LICENSING		
	Motor Vehicles		
	Bureau of Motor Vehicles		
3010/123500	Bureau of Motor Vehicles		
	Ded Motor Vehicle Highway Account	36,646,335	36,637,254
3010/123600	License Plates		
	Ded Motor Vehicle Highway Account	5,390,000	5,390,000
2260/101000	Dealer Investigator Expenses		
	Ded Motor Vehicle Odometer	263,228	263,228
2810/130000	Financial Responsibility Compliance Verification		
	Ded Financial Responsibility Compliance	7,777,970	7,778,371
3460/120000	Abandoned Vehicles		
	Ded Abandoned Vehicle	36,260	36,260
6210/120300	State Motor Vehicle Technology		
	Ded State Motor Vehicle Technology	5,098,968	5,098,968
	Bureau of Motor Vehicles Totals		
	Dedicated Funds	55,212,761	55,204,081
	Bureau of Motor Vehicles Commission		
3590/110000	License Branches		
	Ded Motor Vehicle Commission	20,378,365	20,378,365
3590/120000	Payroll Branches 001 to 099		
	Ded Motor Vehicle Commission	30,325,988	30,344,324
3590/120100	Payroll Branches 100 to 199		
	Ded Motor Vehicle Commission	21,995,642	22,008,919
3590/120200	Payroll Branches 200 to 299		
	Ded Motor Vehicle Commission	11,503,305	11,510,222
	Bureau of Motor Vehicles Commission Totals		
	Dedicated Funds	84,203,300	84,241,830
	Motor Vehicles Totals		
	Dedicated Funds	139,416,061	139,445,911
	Department of Labor		
1000/102250	Department of Labor		
	Gen Department of Labor	1,134,080	1,134,816
1000/102260	Industrial Hygiene		
	Gen Industrial Hygiene	1,363,750	1,364,625
1000/102270	Bureau of Mines and Mining		
	Gen Bureau of Mines and Mining	128,725	128,801
1000/102290	M.I.S. Research and Statistics		
	Gen M.I.S. Research and Statistics	258,098	258,262
1000/109360	Occupational Safety and Health		-
	Gen Occupational Safety and Health	2,513,681	2,515,272
2660/110000	Employment of Youth		-
	Ded Employment of Youth	75,443	75,473
		10,110	

PUBLIC	SAFETY

Account	State Agency	Appropri	ations
Number	Appropriation Name	FY 2005-2006	FY 2006-2007
3580/122500	Bureau of Safety Education and Training		
	Ded Safety and Health Consultation Services	1,083,676	1,084,290
6000/136100	OSHA Survey		
	Fed OSHA Survey	65,300	65,300
	Department of Labor Totals		
	General Fund	5,398,334	5,401,776
	Dedicated Funds	1,159,119	1,159,763
	Federal Funds	65,300	65,300
	Totals	6,622,753	6,626,839
	Department of Insurance		
2800/110000	Department of Insurance - Operating		
1000/102100	Gen Department of Insurance	3,428,470	3,431,292
	Ded Department of Insurance	2,363,439	2,363,439
	Totals	5,791,909	5,794,731
3100/121000	Bail Bond Division		
	Ded Bail Bond Enforcement and Administration	122,779	122,848
6020/121000	Patients' Compensation Authority		
	Ded Patients' Compensation	689,385	689,582
6290/121000	Political Subdivision Risk Management		
	Ded Political Subdivision Risk Management	274,027	274,094
6310/121000	Mine Subsidence Insurance		
	Ded Mine Subsidence Insurance	320,300	320,387
	Department of Insurance Totals	· · · · ·	<u> </u>
	General Fund	3,428,470	3,431,292
	Dedicated Funds	3,769,930	3,770,350
	Totals	7,198,400	7,201,642
	Alcohol and Tobacco Commission		
3070/123000	Alcohol and Tobacco Commission		
	Ded Enforcement and Administration	5,850,966	5,400,413
2600/123000	Excise Officer Training		
	Ded ABC - Officer Training	6,860	6,860
6000/153500	Tobacco Enforcement Grant - AG		
	Ded Tobacco Enforcement Grant - AG	1,173,434	1,173,456
6000/172900	Youth Tobacco Education and Enforcement		
	Ded Youth Tobacco Education and Enforcement	42,400	42,400
	Alcohol and Tobacco Commission Totals		
	Dedicated Funds	7,073,660	6,623,129
3340/120800	Department of Financial Institutions		
	Ded Financial Institutions	7,415,544	7,420,720

II-15

Account Number	State Agency Appropriation Name	Appropri	
		FY 2005-2006	FY 2006-2007
	Professional Licensing Agency		
1000/102500	Professional Licensing Agency		
	Gen Professional Licensing Agency	5,808,338	5,811,246
2210/125000	Recovery Real Estate		
	Ded Recovery Real Estate	50,315	50,315
2220/125100	Recovery Plumbers		
	Ded Recovery Plumbers	49,000	49,000
2230/125200	Recovery Auctioneer		
	Ded Recovery Auctioneer	1,666	1,666
2670/110000	Preneed Consumer Protection		
	Ded Pre-Need Consumer Protection	1,960	1,960
6000/168310	Investigative Fund		
	Ded Investigative Fund	160,264	160,264
3490/127600	Embalmers' and Funeral Directors' Education		
	Ded Funeral Services Education	4,900	4,900
6000/168300	Real Estate Appraiser Federal Registration Fee		
	Ded Real Estate Appraiser Federal Registrati	84,986	84,986
1000/210010	Impaired Nurses Program		
	Ded Impaired Nurses Program	636,552	636,552
1000/210680	Impaired Pharmacists Account		·
	Ded Impaired Pharmacists Account	35,000	35,000
	Professional Licensing Agency Totals		
	General Fund	5,808,338	5,811,246
	Dedicated Funds	1,024,643	1,024,643
	Totals	6,832,981	6,835,889
	Civil Rights Commission		
1000/102580	Civil Rights Commission		
1000, 102000	Gen Civil Rights Commission	2,363,785	2,365,291
6000/122600	Fair Housing Initiatives Program	2,000,100	2,000,201
0000/122000	Fed Fair Housing Initiatives Program	71,612	71,612
6000/124500	Equal Employment Opportunity - Federal	11,012	71,012
0000/124300	Fed Equal Employment Opportunity - Federal	1,450	1,450
6000/166700	Martin Luther King Jr. Holiday Commission	1,430	1,430
0000/100700	Ded Martin Luther King Jr. Holiday Commission	47,000	47,000
6000/140600		47,000	47,000
6000/149600	Housing Urban Development	E0.000	E0 000
	Fed Housing Urban Development	50,000	50,000
	Civil Rights Commission Totals	0 000 705	0.005.004
	General Fund	2,363,785	2,365,291
	Dedicated Funds Federal Funds	47,000	47,000
	Totals	<u>123,062</u> 2,533,847	<u>123,062</u> 2,535,353
	10(013	2,000,047	2,000,000

Account	State Agency	Appropria	ations
Number	Appropriation Name	FY 2005-2006	FY 2006-2007
	Utility Consumer Counselor		
3200/120500	Utility Consumer Counselor		
	Ded Public Utility	4,255,417	4,258,204
3200/120700	Expert Witness Fees and Audit		
	Ded Public Utility	775,000	775,000
	Utility Consumer Counselor Totals	- <u> </u>	· · · ·
	Dedicated Funds	5,030,417	5,033,204
3200/120000	Utility Regulatory Commission		
	Ded Public Utility	7,205,839	7,209,759
	Workers' Compensation Board		
1000/102200	Workers' Compensation Board		
	Gen Workers' Compensation Board	1,890,657	1,891,903
6000/190000	Second Injury Fund	.,,	.,,
	Ded Second Injury Fund	2,858,950	2,858,950
6230/122000	Residual Asbestos Injury Fund	2,000,000	_,,
0200, 122000	Ded Residual Asbestos Injury	9,999	9,999
	Workers' Compensation Board Totals		
	General Fund	1,890,657	1,891,903
	Dedicated Funds	2,868,949	2,868,949
	Totals	4,759,606	4,760,852
	Board of Animal Health		
1000/103510	Board of Animal Health		
1000/103510	Gen Board of Animal Health	2 952 922	2 955 002
1000/470540		3,853,823	3,855,992
1000/473510	Indemnity Fund	24 715	24 715
2420/440000	Gen Indemnity Fund	24,715	24,715
3120/140000	Meat & Poultry Inspection	1 701 600	1 792 624
1000/109450	Gen Transfer to Meat & Poultry	1,781,628	1,782,624
	Fed_Meat and Poultry Inspection Totals	<u>1,836,178</u> 3,617,806	1,837,205 3,619,829
3120/1/0100		3,017,000	3,019,029
3120/140100	Dairy Drug Residue Abatement Fund Ded Meat and Poultry Inspection	8,658	8,658
6000/114000		0,000	0,000
0000/114000	Computer Data and Storage Fed Computer Data and Storage	23,200	23,200
6000/130000		23,200	23,200
6000/130000	Workshop Clearing Account	750	750
6000/161700	Ded Workshop Clearing Account	750	750
6000/164700	Scrapie Program	256 675	256 940
0000/400000	Fed Scrapie Program	256,675	256,840
6000/168600	Meat Source Safety	00.005	00 005
000/480000	Fed Meat Source Safety	89,335	89,335
6000/182900	Surveillance of BSE, FAD and Animal Management	40.007	40.007
000/400000	Fed Surveillance of BSE, FAD and Animal Mana	43,007	43,007
6000/183600	Johne's Disease Program	000.004	000.004
	Fed Johne's Disease Program	288,364	288,364

	PUBLIC SAFETY		
Account Number	State Agency Appropriation Name	Appropri FY 2005-2006	ations FY 2006-2007
	= =	112003-2000	112000-2007
	Board of Animal Health Totals	E 660 166	E 662 224
	General Fund Dedicated Funds	5,660,166 9,408	5,663,331 9,408
	Federal Funds	9,408 2,536,759	9,408 2,537,951
	Totals	8,206,333	8,210,690
	Homeland Security		
1000/103850	Department of Homeland Security		
	Gen Department of Homeland Security	1,713,284	1,714,547
3080/130500	Ded Fire and Building Services	11,256,238	11,262,655
3000/130300	Totals	12,969,522	12,977,202
1000/211060		12,303,322	12,311,202
1000/211000	Department of Homeland Security Contingency Fund	242 500	242 500
5000/440500	Gen Department of Homeland Security Continge	242,500	242,500
5030/110500	Emergency Management Training	17 007	10.000
	Fed State Civil Defense Revolving	47,987	48,020
5040/110500	Direction Control and Warning		
1000/107920	Gen Direction Control and Warning	30,182	30,182
6000/108200	Hazard Mitigation Assistance Program		
	Fed Hazard Mitigation Assistance Program	167,130	167,130
6000/110900	Radiological Instrument, Maintenance and Calibration		
	Fed Radiological Instrument, Maintenance and	150,000	150,000
6000/111100	Individual and Family Assistance		
1000/121880	Gen Individual and Family Grant Program	1	1
1000, 121000	Fed Individual and Family Assistance	200,279	200,279
		200,280	200,280
6000/111200	Public Assistance	;	,
1000/121660	Gen Public Assistance Grant Program - Genera	1	1
1000/121000	Fed Public Assistance	2,004,784	2,004,784
	Totals	2,004,784	2,004,784
6000/115000		2,004,705	2,004,703
6000/115000	Hazard Material Trans Act Grant	070 007	070 007
	Fed Hazard Material Trans Act Grant	272,667	272,667
6000/117300	Medical Services Education Fund		
	Ded Medical Services Education Fund	7,680	7,680
6000/121400	Disaster Preparedness Improvement Grant Match		
	Fed Disaster Preparedness Improvement Grant	2,249,927	2,250,130
6000/124700	Fire and Building Safety Education		
	Ded Fire and Building Safety Education	72,500	72,500
6000/132200	Radiological Emergency Preparedness		
	Ded Radiological Emergency Preparedness	101,823	101,866
6000/139400	Emergency Medical Services for Children		
	Fed Emergency Medical Services for Children	120,000	120,000
6000/143300	Chemical Stockpile Disposal Grant	,	,
0000/140000	Fed Chemical Stockpile Disposal Grant	3,031,988	3,032,177
6000/154600		0,001,000	5,052,177
6000/154600	State Domestic Preparedness Equipment Program	25 077 447	25 070 007
000/450500	Fed State Domestic Preparedness Equipment Pr	35,977,447	35,978,097
6000/159500	Radiation Transportation Grant		
	Fed Radiation Transportation Grant	107,000	107,000

II-19	
PUBLIC SAFETY	

Account	State Agency	Appropri	ations
Number	Appropriation Name	FY 2005-2006	FY 2006-2007
6000/166800	Building Services Fund		
	Ded Building Services Fund	4,000	4,000
6000/169600	Crash Outcome Data Evaluation System (CODES)		
	Fed Crash Outcome Data Evaluation System (CO	53,500	53,500
6000/179300	FEMA Supplemental		
	Fed FEMA Supplemental	261,239	261,239
6000/179400	Pre-Disaster Mitigation Program	- ,	- ,
	Fed Pre-Disaster Mitigation Program	150,000	150,000
6000/183000	Emergency Medical Services Fund	,	,
	Ded Emergency Medical Services Fund	30,000	30,000
6000/183100	Fire Services Fund	00,000	00,000
0000/100100	Ded Fire Services Fund	20,000	20,000
6000/183200		20,000	20,000
0000/103200	Emergency Management Fund Ded Emergency Management Fund	4,000	4,000
000/100000		4,000	4,000
6000/183300	Stewardship Fund	20,000	20,000
	Ded Stewardship Fund	20,900	20,900
6320/110100	State Emergency Response Commission		
	Ded Emergency Planning	90,390	90,420
	Homeland Security Totals		
	General Fund	1,985,968	1,987,231
	Dedicated Funds	11,607,531	11,614,021
	Federal Funds	44,793,948	44,795,023
	Totals	58,387,447	58,396,275
2860/100100	Integrated Public Safety Commission		
	Ded Integrated Public Safety Communications	13,205,269	13,205,269
	REGULATORY & LICENSING TOTALS		
	General Fund	26,535,718	26,552,070
	Dedicated Funds	199,833,370	199,432,126
	Federal Funds	47,519,069	47,521,336
-	Totals	273,888,157	273,505,532
	PUBLIC SAFETY TOTALS		
	General Fund	717,803,805	717,883,931
	Dedicated Funds	374,474,952	376,382,632
	Federal Funds	103,329,196	102,035,667
	Local Funds	114,446	114,446
	Totals	1,195,722,399	1,196,416,676

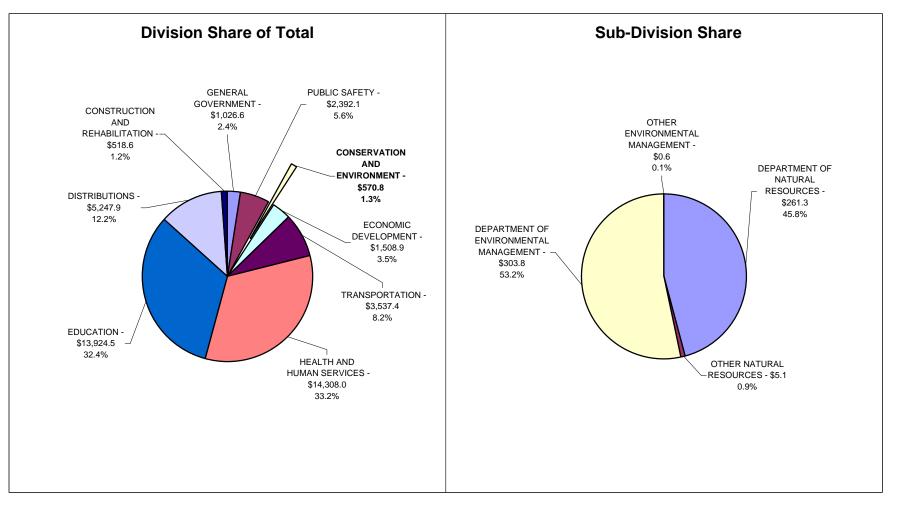
Account Number State Agency Appropriation Name

Appropriations FY 2005-2<u>006</u> <u>FY 2006-2007</u>

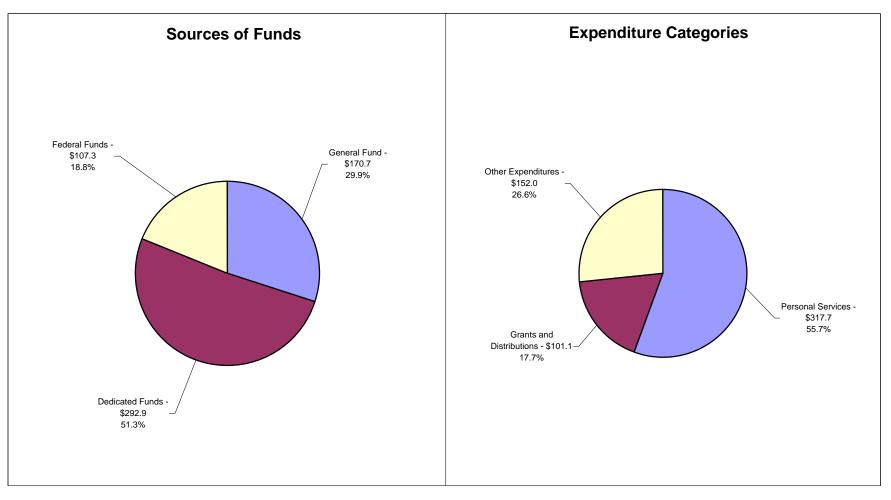
(This page intentionally left blank.)

# **III — CONSERVATION & ENVIRONMENT**

State of Indiana - Recommended Expenditures Conservation and Environment



State of Indiana - Recommended Expenditures Conservation and Environment



Account Number	State Agency Appropriation Name	Appropria FY 2005-2006	tions FY 2006-2007
	CONSERVATION AND ENVIRONMENT		
	DEPARTMENT OF NATURAL RESOURCES		
1000/103000	Administration Gen Administration	5,592,683	5,596,158
1000/103020	Entomology and Plant Pathology Division Gen Entomology and Plant Pathology Division	922,669	923,218
2620/130000	Entomology and Plant Pathology Fund Ded Entomology and Plant Pathology	11,675	11,684
1000/103040	Engineering Division Gen Engineering Division	1,659,791	1,660,950
1000/103050	State Museum Gen State Museum	7,530,377	7,534,035
1000/103060	Historic Preservation Division Gen Historic Preservation Division	978,826	979,495
6000/131300	Historic Preservation Division Fed Historic Preservation Division	655,933	655,933
1000/121720	State Historic Sites Gen State Historic Sites	2,521,505	2,522,707
1000/103070	Outdoor Recreation Division Gen Outdoor Recreation Division	894,563	895,189
1000/103080	Nature Preserves Division Gen Nature Preserves Division	960,361	961,023
1000/103090	Department of Natural Resources Financial Management Gen Department of Natural Resources Financia	190,090	190,201
1000/103300	Water Division Gen Water Division	5,602,549	5,606,126
1000/103310	Great Lakes Commission Gen Great Lakes Commission	61,000	61,000
2630/130000	Deer Research and Management Ded Deer Research and Management	174,000	174,000
3020/130000	Conservation Officers Fund Ded Fish and Wildlife Conservation Officer	88,999	88,999
3150/130000 1000/121640	Oil and Gas Division Gen Transfer to Oil and Gas Environment	1,207,046	1,207,388
	Ded Oil and Gas	139,750 1,346,796	140,176 1,347,564
2290/130000	Oil and Gas Environmental Ded Oil and Gas Environmental	439,945	439,992
3370/130100	State Parks and Reservoirs		
1000/129250	Gen State Parks	10,161,162	10,168,398
	Ded State Parks & Reservoirs Special Revenue	21,136,316	21,160,811
3410/130000	Totals Snowmobile/Offroad Vehicle Licensing Fund	31,297,478	31,329,209
	Ded Snowmobile/Offroad Licensing	139,908	139,908

Account	State Agency	Appropri	ations
Number	Appropriation Name	FY 2005-2006	FY 2006-2007
3420/130100	 Law Enforcement Division		
1000/129340	Gen Fish and Wildlife	9,207,707	9,208,185
	Ded Fish and Wildlife	11,060,370	11,061,123
	Totals	20,268,077	20,269,308
3420/130300	Fish and Wildlife Division		
	Ded Fish and Wildlife	17,328,390	17,336,623
3430/130800	Forestry Division		
1000/129270	Gen Forestry	1,406,350	1,406,609
	Ded State Forestry	7,948,375	7,952,921
	Totals	9,354,725	9,359,530
1000/101590	Wabash River Heritage Corridor		
	Gen Wabash River Heritage Corridor	97,849	97,849
3480/131000	Reclamation Division	- ,	- ,
1000/129480	Gen Transfer to Mine Reclamation	36,857	36,857
1000/123400	Ded Natural Resources Reclamation Division	5,228,074	5,231,437
	Totals	5,264,931	5,268,294
3980/133100	Lake Michigan Coastal Program	-,,	_,,
0000,100100	Ded Cigarette Tax	143,000	143,000
2710/110000	Lake and River Enhancement	,	,
2110,110000	Ded Lake and River Enhancement	2,342,883	2,342,928
2710/110100	Conservation Officers' Marine Enforcement Fund	2,042,000	2,042,020
2710/110100	Ded Lake and River Enhancement	182,759	182,759
6000/101200		102,733	102,755
0000/101200	Boating Safety Trust Fed Boating Safety Trust	685,976	685,976
6000/111000		005,970	005,970
6000/111900	Reservoirs-Crop Lease Funds	244 208	244 209
0000/11/1700	Ded Reservoirs-Crop Lease Funds	241,308	241,308
6000/114700	Nongame Fund	500 500	500 000
	Ded Nongame Fund	526,530 975,552	526,826 975,552
	Fed_Nongame Fund Totals		1,502,378
6000/127300	Federal Fish and Wildlife Fund	1,502,002	1,502,570
0000/12/300	Fed Federal Fish and Wildlife Fund	275,000	274,155
6000/130100		275,000	274,155
0000/130100	Nature Preserves Fed Nature Preserves	58,177	58,177
6000/130600		50,177	50,111
0000/130000	Forestry Grants	4,765,484	4 765 606
6000/130800	Fed Forestry Grants	4,705,404	4,765,606
6000/130600	Outdoor Indiana Sales Ded Outdoor Indiana Sales		050 550
000/121200		253,552	253,552
6000/131200	Outdoor Recreation Distribution	1 000 000	4 800 000
0000/101000	Fed Outdoor Recreation Distribution	1,820,000	1,820,000
6000/131900	Water Federal Aid - DNR	400 770	400.057
0000/404000	Fed Water Federal Aid - DNR	109,778	109,857
6000/134200	Game Bird Habitat Rest Fund		<b>F</b> 10 05 5
	Ded Game Bird Habitat Rest Fund	540,000	540,000
6000/149200	Fish & Wildlife Damages		<b>607</b> 06 -
	Ded Fish & Wildlife Damages	237,598	237,680

Account Number	State Agency Appropriation Name	Appropri	
		FY 2005-2006	FY 2006-2007
6220/130000	Natural Heritage Fund		
	Ded Natural Heritage	104,271	104,351
6340/110000	Conservation Officers Training		
	Ded Conservation Officers Training	15,810	15,810
3030/130000	Land and Water Resources Fund		
	Ded Land and Water Resources	96,771	96,771
3400/130100	Water Resources Development Fund		
	Ded Water Resources Development	496,433	496,433
3920/132000	Heritage Trust		
1000/102050	Gen Heritage Trust	1,000,000	1,000,000
6000/109600	Soil and Water Program		
	Fed Soil and Water Program	1,159,496	1,159,534
6000/139800	Natural Recreation Trails		
	Fed Natural Recreation Trails	833,523	833,523
6000/154500	Resources Protection/Investigation	,	<b>,</b>
	Ded Resources Protection/Investigation	100,000	100,000
6540/100100	State Museum Development Fund	,	
0040/100100	Ded State Museum Development	250,000	250,000
	DEPARTMENT OF NATURAL RESOURCES TOTALS		
	General Fund	50,031,385	50,055,388
	Dedicated Funds	69,226,717	69,269,092
	Federal Funds	11,338,919	11,338,313
	Totals	130,597,021	130,662,793
	OTHER NATURAL RESOURCES		
1000/103150	World War Memorial Commission		
	Gen World War Memorial Commission	1,169,506	1,170,189
1000/121380	White River State Park Development Commission		
1000/121000	Gen White River State Park Development Commi	1,309,965	1,309,965
1000/122990	St. Joseph River Basin Commission		
	Gen St. Joseph River Basin Commission	70,029	70,029
	OTHER NATURAL RESOURCES TOTALS		
	General Fund	2,549,500	2,550,183

CONSERVATION AND ENVIRONMENT
------------------------------

Account	State Agency		
Number	Appropriation Name	FY 2005-2006	FY 2006-2007
	DEPARTMENT OF ENVIRONMENTAL MANAGE	MENT	
3610/101000	Environmental Management Administration		
1000/124950	Gen Department of Environmental Management	4,302,355	4,386,235
2530/199000	Ded State Solid Waste Management	128,388	128,465
2640/199000	Ded Waste Tire Management	60,182	60,218
2760/199000	Ded Title V Operating Permit Program Trust	742,243	742,684
2830/199000	Ded Environmental Mgmt. Permit Operation	862,606	863,148
3240/199000	Ded Environmental Management Special	216,654	216,782
6130/199000	Ded Hazardous Substances Response Trust	316,957	317,145
6830/199000	Ded UPST - Trust	56,167	56,201
6850/199000	Ded UPST - Excess Liability Trust	1,628,925	1,629,890
	Totals	8,314,477	8,400,768
3610/101100	Laboratory Contracts		
1000/122700	Gen Laboratory Contracts	708,362	777,825
3240/199000	Ded Environmental Management Special	425,999	425,999
6130/199000	Ded Hazardous Substances Response Trust	1,277,997	1,277,997
	Totals	2,412,358	2,481,821
3610/102100	Northwest Regional Office		
1000/124950	Gen Department of Environmental Management	523,982	524,332
2530/199000	Ded State Solid Waste Management	31,639	31,659
2640/199000	Ded Waste Tire Management	8,925	8,931
2760/199000	Ded Title V Operating Permit Program Trust	283,124	283,308
2830/199000	Ded Environmental Mgmt. Permit Operation	135,480	135,571
3240/199000	Ded Environmental Management Special	64,089	64,130
6130/199000	Ded Hazardous Substances Response Trust	48,677	48,709
6830/199000	Ded UPST - Trust	8,113	8,118
6850/199000	Ded UPST - Excess Liability Trust	231,202	231,349
	Fed U. S. Public Health Services	359,225	359,461
	Totals	1,694,456	1,695,568
3610/102200	Northern Regional Office		
1000/124950	Gen Department of Environmental Management	374,610	374,843
2530/199000	Ded State Solid Waste Management	46,856	46,883
2640/199000	Ded Waste Tire Management	5,679	5,682
2760/199000	Ded Title V Operating Permit Program Trust	276,161	276,325
2830/199000	Ded Environmental Mgmt. Permit Operation	123,527	123,626
3240/199000	Ded Environmental Management Special	66,732	66,772
6130/199000	Ded Hazardous Substances Response Trust	39,048	39,071
6830/199000	Ded UPST - Trust	4,970	4,973
6850/199000	Ded UPST - Excess Liability Trust	146,951	147,035
	Fed U. S. Public Health Services	149,455	149,548
	Totals	1,233,989	1,234,758

Account Number	State Agency Appropriation Name	Appropriati FY 2005-2006	ons FY 2006-2007
3610/102300	Southwest Regional Office		
1000/124950	Gen Department of Environmental Management	387,639	387,863
2530/199000	Ded State Solid Waste Management	97,931	97,987
2640/199000	Ded Waste Tire Management	6,045	6,048
2760/199000	Ded Title V Operating Permit Program Trust	146,896	146,981
2830/199000	Ded Environmental Mgmt. Permit Operation	86,445	86,497
3240/199000	Ded Environmental Management Special	52,594	52,624
6130/199000	Ded Hazardous Substances Response Trust	55,010	55,042
6830/199000	Ded UPST - Trust	5,440	5,443
6850/199000	Ded UPST - Excess Liability Trust	154,150	154,239
	Fed U.S. Public Health Services	20,481	20,493
	Totals	1,012,631	1,013,217
3610/102400	Legal Affairs		
1000/124950	Gen Department of Environmental Management	779,039	779,561
2530/199000	Ded State Solid Waste Management	40,958	40,983
2640/199000	Ded Waste Tire Management	4,428	4,431
2760/199000	Ded Title V Operating Permit Program Trust	242,425	242,573
2830/199000	Ded Environmental Mgmt. Permit Operation	180,435	180,553
3240/199000	Ded Environmental Management Special	61,990	62,027
6130/199000	Ded Hazardous Substances Response Trust	91,877	91,932
6830/199000	Ded UPST - Trust	16,604	16,614
6850/199000	Ded UPST - Excess Liability Trust	468,246	468,528
	Fed U. S. Public Health Services	680,663	681,183
	Totals	2,566,665	2,568,385
3610/102500	Enforcement		
1000/124950	Gen Department of Environmental Management	1,056,384	1,057,122
2760/199000	Ded Title V Operating Permit Program Trust	733,137	733,746
3240/199000	Ded Environmental Management Special	80,186	80,253
6130/199000	Ded Hazardous Substances Response Trust	3,273	3,276
6850/199000	Ded UPST - Excess Liability Trust	1,636	1,637
	Fed U. S. Public Health Services	409,849	410,027
	Totals	2,284,465	2,286,061
3610/102600	Investigations		
1000/100710	Gen Office of Legal Affairs and Enforcement	191,601	191,702
2530/199000	Ded State Solid Waste Management	6,819	6,822
2640/199000	Ded Waste Tire Management	4,636	4,638
2760/199000	Ded Title V Operating Permit Program Trust	44,721	44,744
2830/199000	Ded Environmental Mgmt. Permit Operation	55,627	55,657
3240/199000	Ded Environmental Management Special	13,089	13,096
6130/199000	Ded Hazardous Substances Response Trust	22,632	22,643
6830/199000	Ded UPST - Trust	4,362	4,364
6850/199000	Ded UPST - Excess Liability Trust	120,799	120,862
	Totals	464,286	464,528

Account Number	State Agency Appropriation Name	Appropri	
		FY 2005-2006	FY 2006-2007
3610/102700	Planning and Assessment		
1000/100760	Gen Office of Public Policy and Planning	444,517	444,834
2530/199000	Ded State Solid Waste Management	8,389	8,395
2640/199000	Ded Waste Tire Management	5,705	5,709
2760/199000	Ded Title V Operating Permit Program Trust	55,033	55,071
2830/199000	Ded Environmental Mgmt. Permit Operation	68,454	68,505
3240/199000	Ded Environmental Management Special	16,107	16,118
6130/199000	Ded Hazardous Substances Response Trust	27,852	27,872
6830/199000	Ded UPST - Trust	5,370	5,374
6850/199000	Ded UPST - Excess Liability Trust	148,654	148,757
	Totals	780,081	780,635
3610/102800	Media and Communications		
1000/100760	Gen Office of Public Policy and Planning	418,483	418,762
2530/199000	Ded State Solid Waste Management	10,533	10,539
2640/199000	Ded Waste Tire Management	7,161	7,165
2760/199000	Ded Title V Operating Permit Program Trust	69,097	69,142
2830/199000	Ded Environmental Mgmt. Permit Operation	85,949	86,008
3240/199000	Ded Environmental Management Special	20,224	20,237
6130/199000	Ded Hazardous Substances Response Trust	34,970	34,992
6830/199000	Ded UPST - Trust	6,741	6,745
6850/199000	Ded UPST - Excess Liability Trust	186,648	186,769
	Totals	839,806	840,359
3610/102900	Public Policy and Planning		
1000/100760	Gen Office of Public Policy and Planning	161,608	161,718
2530/199000	Ded State Solid Waste Management	5,908	5,912
2640/199000	Ded Waste Tire Management	4,019	4,021
2760/199000	Ded Title V Operating Permit Program Trust	38,752	38,777
2830/199000	Ded Environmental Mgmt. Permit Operation	48,207	48,240
3240/199000	Ded Environmental Management Special	11,342	11,349
6130/199000	Ded Hazardous Substances Response Trust	19,613	19,625
6830/199000	Ded UPST - Trust	3,780	3,782
6850/199000	Ded UPST - Excess Liability Trust	104,682	104,752
	Totals	397,911	398,176
3240/126400	Ohio River Valley Water Sanitation Commission		
	Ded Environmental Management Special	242,900	242,900
1000/121390	Office of Environmental Response		
	Gen Office of Environmental Response	2,524,047	2,525,461
1000/121780	Pollution Prevention and Technical Assistance		
	Gen Pollution Prevention and Technical Assis	1,295,287	1,296,053
3610/152300	Tools for Schools		
	Fed U.S. Public Health Services	13,516	13,516
3610/152700	State Indoor Radon Grant		
	Fed U.S. Public Health Services	34,731	34,731
3610/153400	Boating Infrastructure Grant Y-1 B-1		
	Fed U. S. Public Health Services	100,000	100,000
3610/152000	Newport Chemical Depot		
	Fed U. S. Public Health Services	230,958	230,958

Account Number	State Agency Appropriation Name	Appropriat FY 2005-2006	
		F1 2003-2000	FY 2006-2007
3610/152100	PCB Inspections	10.001	40.004
2830/199000	Ded Environmental Mgmt. Permit Operation	40,001	40,001
	Fed U. S. Public Health Services	<u>119,999</u>	119,999
	Totals	160,000	160,000
3610/152900	Beach Protection Grant	004 000	
	Fed U. S. Public Health Services	201,000	201,000
1000/122710	U.S. Geological Survey Contracts		
3240/199000	Ded Environmental Management Special	62,890	62,890
2530/149500	State Solid Waste Grants Management		
	Ded State Solid Waste Management	1,605,460	1,605,627
2680/110000	Voluntary Clean-up Program		
	Ded Voluntary Remediation	878,125	878,358
2760/150000	Title V Air Permit Program		
	Ded Title V Operating Permit Program Trust	10,506,421	10,510,874
2830/100600	Water Management Permitting		
1000/100100	Gen Office of Water ManagementPermitting (	1,919,924	1,921,119
	Ded Environmental Mgmt. Permit Operation	4,205,935	4,208,554
	Totals	6,125,859	6,129,673
2830/100700	Solid Waste Management Permitting		
1000/121520	Gen Solid Waste Management	2,007,190	2,008,514
	Ded Environmental Mgmt. Permit Operation	3,102,309	3,104,355
	Totals	5,109,499	5,112,869
2830/100800	Hazardous Waste Management Permitting		
1000/129220	Gen Transfer to Hazardous Waste	2,492,889	2,494,350
	Ded Environmental Mgmt. Permit Operation	2,978,130	2,979,879
	Fed Environmental Mgmt. Permit Operation	2,729,953	2,731,555
	Totals	8,200,972	8,205,784
2830/101700	Safe Drinking Water Program		
1000/129470	Gen Safe Drinking Water	571,429	571,807
	Ded Environmental Mgmt. Permit Operation	2,094,366	2,894,837
	Fed Environmental Mgmt. Permit Operation	2,147,727	2,148,890
	Totals	4,813,522	5,615,534
3610/100300	Galen Myers Dump		
	Fed U. S. Public Health Services	470,456	470,456
3610/100400	Continental Steel		
	Fed U. S. Public Health Services	5,252,232	5,252,337
3610/131200	Superfund Site - Third Site	-, -, -	-, -,
	Fed U. S. Public Health Services	12,309	12,309
3610/131900	Watershed Management		,
3240/199000	Ded Environmental Management Special	24,037	24,037
5240/133000	Fed U. S. Public Health Services	456,706	456,706
	Totals	480,743	430,700
3610/132100	Prestolite	100,140	100,140
0010/102100	Fiel U. S. Public Health Services	11,695	11,695
3610/132400		11,000	11,000
5510/152400	Lakewide Management Plan Fed U. S. Public Health Services	70,000	70,000
		70,000	10,000

Number         Py 2005-2006         FY 2005-2007           3610/132500         Clean Vessel Pumpout         58,475         58,475           240119900         Ded Environmental Management Special         58,475         58,475           23010         Fed U. S. Public Health Services         175,422         175,422           7 totals         233,897         233,897           3610/140000         Groundwater Program         287,001         287,126           240119900         Ded Environmental Management Special         287,001         287,126           24019900         Ded Environmental Management Special         1,040,804         1,045,261           3610/140500         Non-Point Source 205J         1,044,804         1,045,261           7 totals         137,215         137,277         Fed U. S. Public Health Services         5,117,819         5,118,448           3610/140800         Underground Storage Tank Program         6830/19900         Ded UPST - Trust         137,215         137,277           Fed U. S. Public Health Services         3,458,450         3,460,178         548,858         549,104           3010/140900         Air Management Operating         1668,889         1,699,738         3,458,450         3,460,178          3010/14100         Ded Environmental Manag	Account Number	State Agency Appropriation Name	Appropriat	
3240/199000         Ded Environmental Management Special         58,475         58,475           Fed U. S. Public Health Services         175,422         175,422           Totals         233,897         233,897           3610/140000         Comprehensive Environmental Response (CERCLA) Fed U. S. Public Health Services         1,767,578         1,767,953           3610/140400         Groundwater Program         287,001         287,126           Fed U. S. Public Health Services         757,803         758,135           Totals         1,044,804         1,045,281           3610/140500         Non-Point Source 205J         1,044,804         1,045,281           3610/140800         Underground Storage Tank Program         137,215         137,277           Fed U. S. Public Health Services         411,643         411,827           Totals         548,656         549,102           3610/140800         Air Management Operating         886,788         887,229           3240/199000         Ded Environmental Management Operating         3,458,460         3,460,178           3610/14000         Air Management Operating         6,044,127         6,047,145           3610/14000         Ded Environmental Management Operating         3,458,460         3,460,178           Totals			FY 2005-2006	FY 2006-2007
Fed U. S. Public Health Services         175,422         175,422           Totals         233,897         233,897           3610/140000         Comprehensive Environmental Response (CERCLA) Fed U. S. Public Health Services         1,767,578         1,767,578           3701/140400         Groundwater Program         287,126         757,803         758,125           Totals         1,044,804         1,045,281         758,125           Totals         1,044,804         1,045,281           3610/140800         Underground Storage Tank Program         5,117,819         5,118,448           3610/140800         Underground Storage Tank Program         137,215         137,277           Fed U. S. Public Health Services         411,827         411,827           Totals         548,656         549,104           3610/140800         Ded UPST - Trust         137,215         630,0178           3610/140800         Air Management Operating         886,788         887,229           3610/140800         Ded Environmental Management Special         1,698,889         1,699,738           4100/12910         Gen Transfer to Air Management Special         1,698,889         1,699,738           410141000         205 J Program Grant         Fed U. S. Public Health Services         3,458,450	3610/132500	Clean Vessel Pumpout		
Totals         233,897         233,897         233,897           3610/140000         Comprehensive Environmental Response (CERCLA)         Fed U.S. Public Health Services         1,767,578         1,767,953           3810/140400         Groundwater Program         287,001         287,126         287,001         287,126           3240/199000         Ded Environmental Management Special         287,001         287,126         287,001         287,126           3610/140500         Non-Point Source 205J         Totals         1,044,804         1,044,804         1,044,261           3610/140500         Underground Storage Tank Program         5,117,819         5,118,448         411,643         411,643           3610/140900         Ded UPST - Trust         137,215         137,217         Totals         548,856         349,104           3610/140900         Air Management Operating         886,788         887,229         3240/199000         Ded Environmental Management Special         1,688,889         1,699,738           3610/14000         Qot S. J Program Grant         Fed U. S. Public Health Services         3,459,174         6,044,127         6,047,145           3610/14100         Water Pollution - Match         3,529,144         3,630,192         -         Fed U. S. Public Health Services         1,557,650	3240/199000	Ded Environmental Management Special	58,475	58,475
3610/140000         Comprehensive Environmental Response (CERCLA) Fed U. S. Public Health Services         1,767,578         1,767,578         1,767,953           3610/140400         Groundwater Program         287,001         287,126         757,803         758,135           3610/140500         Ded Environmental Management Special         287,001         287,126         757,803         758,135           3610/140500         Non-Point Source 205J         1,044,804         1,045,261           3610/140800         Underground Storage Tank Program         337,215         137,215         137,215           3610/140800         Ded UPST - Trust         137,215         137,277         148         411,827           Totals         548,858         549,104         411,843         411,827           Totals         548,858         549,104         3610/140800         Air Management Operating         886,788         887,229           3240/199000         Ded Environmental Management Special         1,698,889         1,699,788         3,460,476           3610/141000         205 J Program Grant         6,044,127         6,047,145         3610/141400         205 J Program Grant         5,086,794         5,231,698           3610/14200         Great Lakes Initiative         3,680,403         3,600,79 <td< td=""><td></td><td>Fed U. S. Public Health Services</td><td>175,422</td><td>175,422</td></td<>		Fed U. S. Public Health Services	175,422	175,422
Fed U. S. Public Health Services         1,767,578         1,767,578         1,767,578           3810/140400         Groundwater Program         287,001         287,001         287,001           3240/199000         Ded Environmental Management Special         287,001         287,126           768.03         758,135         758,803         758,135           768.01         Non-Point Source 205J         1,044,804         1,045,261           83010140800         Underground Storage Tank Program         830,117,819         5,117,819         5,117,819           83010140800         Ded UPST - Trust         137,215         137,215         137,217           764         U. S. Public Health Services         411,643         411,827           701als         548,858         549,104           3610/14000         Air Management Operating         886,788         887,229           3240/199000         Ded Environmental Management Special         1,698,889         1,699,788           761als         6,044,127         6,047,145         3610/14100           205 J Program Grant         Fed U. S. Public Health Services         451,636         451,636           701als         5,086,794         5,231,689         36,00,192         261,600         96,160         96,160 <td></td> <td>Totals</td> <td>233,897</td> <td>233,897</td>		Totals	233,897	233,897
3810/140400         Groundwater Program         287,001         287,001         287,126           3240/199000         Ded Environmental Management Special         287,001         287,126           Totals         1,044,804         1,045,261           3610/140500         Non-Point Source 205J         1,044,804         1,045,261           3610/140500         Underground Storage Tank Program         37,215         137,215         137,277           Fed U. S. Public Health Services         411,643         411,827         Totals         548,658         549,104           3610/140900         Air Management Operating         1686,788         887,229         3240,1199000         Ded Environmental Management Operating         1686,788         887,229           3240/199000         Ded Environmental Management Special         1,686,889         1,699,738           Totals         6,044,127         6,047,145         3610/14100         205 J Program Grant         Fed U. S. Public Health Services         1,557,650         1,601,506           Totals         S. Public Health Services         1,557,650         1,601,506         1,501,506         1,501,506           3610/14100         Water Management Special         96,160         96,160         96,160         96,160         96,160         96,160	3610/140000			
3240/199000         Ded Environmental Management Special         287,001         287,126           Fed U. S. Public Health Services         757,803         758,135           Totals         1,044,800         1,045,261           3610/140500         Non-Point Source 205J         1           Fed U. S. Public Health Services         5,117,819         5,118,448           3610/140800         Underground Storage Tank Program         137,215         137,277           Fed U. S. Public Health Services         411,643         411,827           Totals         548,858         549,104           3610/140900         Ded UPST - Trust         137,215         137,277           Fed U. S. Public Health Services         411,643         411,827           Totals         548,858         549,104           3610/141000         Ded Environmental Management Operating         886,788         887,229           3240/199000         Ded Environmental Management Operating         3480,178         3460,178           3610/14100         205 J Program Grant         Fed U. S. Public Health Services         3,458,450         3,600,192           Totals         5,086,794         5,231,688         310,192         100/124140         Great Lakes Initiative         300,500         300,500         300			1,767,578	1,767,953
Fed U. S. Public Health Services         757,803         758,135           Totals         1,044,804         1,045,261           3610/140500         Non-Point Source 205J         1           Fed U. S. Public Health Services         5,117,819         5,118,448           3610/140800         Underground Storage Tank Program         137,215         137,277           Fed U. S. Public Health Services         411,643         411,827           Totals         548,858         549,104           3610/140900         Air Management Operating         886,788         887,229           3240/199000         Ded Environmental Management Special         1,698,889         1,699,789           3610/141000         Q6T Fransfer to Air Management Special         1,698,788         887,229           3240/199000         Ded Environmental Management Special         1,698,788         3,460,178           Totals         6,044,127         6,047,145         6,044,127         6,047,145           3610/14100         Water Management Non-Permitting         1000/129120         Ger Water Pollution - Match         3,529,144         3,630,192           Totals         5,086,794         5,231,698         300,500         300,500         300,500           3610/142400         Great Lakes Initiative	3610/140400	-		
Totals         1,044,804         1,045,261           3610/140500         Non-Point Source 205J Fed U. S. Public Health Services         5,117,819         5,118,448           3610/140800         Underground Storage Tank Program         137,215         137,217           6830/199000         Ded UPST - Trust         137,215         137,217           7         Totals         548,858         549,104           3610/140900         Air Management Operating         886,788         887,229           3240/199000         Ded Environmental Management Special         1,698,889         1,699,738           3610/141000         Cen Transfer to Air Management Special         1,694,829         3,460,178           3610/14100         205 J Program Grant         6,044,127         6,047,145           3610/14100         Water Pollucion - Match         3,529,144         3,630,192           1000/129120         Gen Water Pollucion - Match         3,529,144         3,630,192           1000/129120         Gen Water Pollucion - Match         3,529,144         3,630,192           240/199000         Ded Environmental Management Special         9,6,160         96,160           3240/199000         Ded Environmental Management Special         96,160         96,160           3240/199000         Ded	3240/199000	Ded Environmental Management Special	287,001	287,126
3810/140500         Non-Point Source 205J         Fed U. S. Public Health Services         5,117,819         5,118,448           3810/140800         Underground Storage Tank Program         137,215         137,277         Fed U. S. Public Health Services         411,643         411,827           Fed U. S. Public Health Services         411,643         411,827         Totals         548,858         549,104           3610/140900         Air Management Operating         886,788         887,229         3240/199000         Ded Environmental Management Special         1,698,889         1,699,738           32240/199000         Ded Environmental Management Special         1,698,889         3,460,178         3460,178           Totals         6,044,127         6,047,145         3610/14100         205 J Program Grant         Fed U. S. Public Health Services         451,636         451,636         451,636           1000/129120         Gen Water Pollution - Match         3,529,144         3,630,192         Fed U. S. Public Health Services         1,608,6794         5,231,688           3240/199000         Ded Environmental Management Special         96,160         96,160         3610/142400         Great Lakes Initiative         300,500         300,500         300,500         300,500         300,500         300,500         300,500         300,500			· · · · · · · · · · · · · · · · · · ·	
Fed         U.S. Public Health Services         5,117,819         5,118,448           6830/199000         Ded         UPST - Trust         137,215         137,275           6830/199000         Ded         UPST - Trust         137,215         137,277           Totals         548,858         549,104           3610/140900         Air Management Operating         886,788         887,229           1000/129110         Gen         Transfer to Air Management Operating         886,788         887,229           3240/199000         Ded         Environmental Management Operating         3,458,450         3,460,178           7011         Totals         6,044,127         6,047,145         3,458,450         3,460,178           3610/14100         205 J Program Grant         Fed <u.s. health="" public="" services<="" td="">         4,51,636         451,636         451,636           3610/14100         Water Management Non-Permitting         1,601,566         1,601,566         1,601,566           1000/129120         Gen         Water Pollution - Match         3,529,144         3,630,192         1,601,566         1,601,566           1000/142400         Great Lakes Initiative         300,500         300,500         300,500         300,500         300,500         300,500         300,500<!--</td--><td></td><td>Totals</td><td>1,044,804</td><td>1,045,261</td></u.s.>		Totals	1,044,804	1,045,261
3610/140800         Underground Storage Tank Program           6830/199000         Ded UPST - Trust         137,215         137,277           Fed U. S. Public Health Services         411,643         411,227           Totals         548,858         549,104           3610/140900         Air Management Operating         866,788         887,229           3240/199000         Ded Environmental Management Special         1,698,889         1,699,783           3240/199000         Ded Environmental Management Special         1,698,889         1,699,783           Totals         6,044,127         6,047,145         3,458,450         3,460,178           Totals         6,044,127         6,047,145         3,610/14100         205 J Program Grant         5,041,027         6,047,145           1000/129120         Gen Water Pollution - Match         3,529,144         3,630,192         5,086,794         5,231,698           3610/14200         Great Lakes Initiative         300,500         300,500         300,500           3240/199000         Ded Environmental Management Special         96,160         96,160         96,160           3240/199000         Ded Environmental Management Special         27,292         27,323         300,500         300,500         300,500 <td< td=""><td>3610/140500</td><td>Non-Point Source 205J</td><td></td><td></td></td<>	3610/140500	Non-Point Source 205J		
6830/199000         Ded UPST - Trust         137,215         137,277           Fed U. S. Public Health Services         411,643         411,827           Totals         548,858         549,104           1000/129110         Gen Transfer to Air Management Operating         886,788         887,229           3240/199000         Ded Environmental Management Operating         886,788         887,229           3240/199000         Ded Environmental Management Operating         886,788         887,229           3610/141000         205 J Program Grant         6,044,127         6,047,145           7 Totals         6,044,127         6,047,145         3,630,192           900/129120         Gen Water Management Non-Permitting         1000/129120         Gen Water Pollution - Match         3,529,144         3,630,192           1000/129120         Gen Water Pollution - Match         3,529,144         3,630,192         1001/129120         5,231,698           3610/142400         Great Lakes Initiative         300,500         300,500         300,500         300,500         300,500         300,500         300,500         300,500         300,500         300,500         300,500         300,500         300,500         300,500         300,500         300,500         300,500         300,500		Fed U.S. Public Health Services	5,117,819	5,118,448
Fed U. S. Public Health Services         411,643         411,827           Totals         548,858         549,104           3610/140900         Air Management Operating         886,788         887,229           3240/199000         Ded Environmental Management Operating         1,698,899         1,699,738           3240/199000         Ded Environmental Management Operating         1,698,899         1,699,738           3240/199000         Ded Environmental Management Operating         6,044,127         6,047,145           3610/141000         205 J Program Grant         6,044,127         6,047,145           3610/141400         Water Management Non-Permitting         1000/129120         Gen Water Pollution - Match         3,529,144         3,630,192           1000/129120         Gen Water Pollution - Match         3,529,144         3,630,192         5,231,698           240/199000         Ded Environmental Management Special         96,160         96,160           3240/199000         Ded Environmental Management Special         90,160         300,500           3240/199000         Ded Environmental Management Special         27,292         27,323           1000/121410         Gen Outreach Operator Training         14,014         13,983           3240/199000         Ded Environmental Management Special	3610/140800	Underground Storage Tank Program		
Totals         548,858         549,104           3610/140900         Air Management Operating         548,858         549,104           3610/140900         Gen Transfer to Air Management Operating         886,788         887,729           3240/199000         Ded Environmental Management Special         1,698,889         1,699,738           3240/199000         Ded Environmental Management Special         3,458,450         3,460,178           Totals         6,044,127         6,047,145           3610/141000         205 J Program Grant         6,044,127         6,047,145           3610/141400         Water Management Non-Permitting         1,657,650         1,601,506           1000/129120         Gen Water Pollution - Match         3,529,144         3,630,192           1000/129120         Gene Water Pollution - Match         5,086,794         5,231,698           3610/142400         Great Lakes Initiative         300,500         300,500           3610/142400         Great Lakes Initiative         204,340         204,340           3240/199000         Ded Environmental Management Special         27,292         27,323           1000/121410         Gen Outreach Operator Training         14,014         13,983           3240/199000         Ded Environmental Management Special	6830/199000	Ded UPST - Trust	137,215	137,277
3610/140900         Air Management Operating         886,788         887,229           3240/199000         Ded Environmental Management Special         1,698,889         1,699,738           3240/199000         Ded Environmental Management Special         1,698,889         1,699,738           3610/141000         205 J Program Grant         6,044,127         6,047,145           3610/141000         Water Management Non-Permitting         1         1           1000/129120         Gen Water Pollution - Match         3,529,144         3,630,192		Fed U. S. Public Health Services	411,643	411,827
1000/129110         Gen Transfer to Air Management Operating         886,788         887,229           3240/199000         Ded Environmental Management Special         1,698,889         1,699,738           Fed U. S. Public Health Services         3,458,450         3,460,178           3610/141000         205 J Program Grant         6,044,127         6,047,145           3610/141400         Water Management Non-Permitting         1000/129120         Gen Water Pollution - Match         3,529,144         3,630,192           Fed U. S. Public Health Services         1,557,650         1,601,506         Totals         5,086,794         5,231,698           3610/142400         Great Lakes Initiative         300,500         300,500         300,500         300,500           3240/199000         Ded Environmental Management Special         96,160         96,160         96,160           9240/199000         Ded Environmental Management Special         204,340         204,340         204,340           3240/199000         Ded Environmental Management Special         96,160         96,160         96,160           9100/121410         Gen Outreach Operator Training         14,014         13,983         3240/199000         Ded Environmental Management Special         27,292         27,323           Fed U. S. Public Health Services <td></td> <td>Totals</td> <td>548,858</td> <td>549,104</td>		Totals	548,858	549,104
3240/199000         Ded Environmental Management Special         1,698,889         1,699,738           Fed U. S. Public Health Services         3,458,450         3,460,178           Totals         6,044,127         6,047,145           3610/141000         205 J Program Grant         451,636         451,636           3610/141400         Water Management Non-Permitting         1000/129120         Gen Water Pollution - Match         3,529,144         3,630,192           Fed U. S. Public Health Services         1,557,650         1,601,566         1,557,650         1,601,566           Totals         5,086,794         5,231,698         300,500         300,500           3610/142400         Great Lakes Initiative         204,340         204,340         204,340           3240/199000         Ded Environmental Management Special         96,160         96,160           1000/121410         Gen Outreach Operator Training         14,014         13,983           3240/199000         Ded Environmental Management Special         27,292         27,323           Fed U. S. Public Health Services         49,842         49,842           1000/121410         Gen Outreach Operator Training         14,014         13,983           3240/199000         Ded Environmental Management Special         27,292	3610/140900	Air Management Operating		
Fed U. S. Public Health Services         3,458,450         3,460,178           Totals         6,044,127         6,047,145           3610/141000         205 J Program Grant Fed U. S. Public Health Services         451,636         451,636           3610/141400         Water Management Non-Permitting         1000/129120         Gen Water Pollution - Match         3,529,144         3,630,192           1000/129120         Gen Water Pollution - Match         3,529,144         3,630,192           Fed U. S. Public Health Services         1,557,650         1,601,506           Totals         5,086,794         5,231,698           3610/142400         Great Lakes Initiative         204,340         204,340           3240/199000         Ded Environmental Management Special         96,160         96,160           Fed U. S. Public Health Services         204,340         204,340         204,340           1000/121410         Gen Outreach Operator Training         14,014         13,883           3240/199000         Ded Environmental Management Special         27,292         27,323           Fed U. S. Public Health Services         49,842         49,842           Totals         91,148         91,148           3610/144200         Ninth Avenue Dump         9,820         9,820 <td< td=""><td>1000/129110</td><td>Gen Transfer to Air Management Operating</td><td>886,788</td><td>887,229</td></td<>	1000/129110	Gen Transfer to Air Management Operating	886,788	887,229
Totals         6,044,127         6,047,145           3610/141000         205 J Program Grant Fed U. S. Public Health Services         451,636         451,636           3610/141400         Water Management Non-Permitting         1000/129120         Gen Water Pollution - Match         3,529,144         3,630,192           1000/129120         Gen Water Pollution - Match         3,529,144         3,630,192         1,601,506           1001/129120         Gen Water Pollution - Match         3,529,144         3,630,192         1,601,506           1001/129120         Gen Water Pollution - Match         3,529,144         3,630,192         1,601,506           1001/129120         Great Lakes Initiative         5,086,794         5,231,698         5,086,794         5,231,698           3610/142400         Great Lakes Initiative         300,500         300,500         300,500         300,500           3610/143700         Outreach Operator Training         14,014         13,983         3240/199000         Ded Environmental Management Special         27,292         27,323           1000/121410         Gen Outreach Operator Training         14,014         13,983         3240/199000         Ded Environmental Management Special         27,292         27,323           1001/144200         Ninth Avenue Dump         Fed U. S. Public	3240/199000	Ded Environmental Management Special	1,698,889	1,699,738
3610/141000         205 J Program Grant           Fed U. S. Public Health Services         451,636           3610/141400         Water Management Non-Permitting           1000/129120         Gen Water Pollution - Match         3,529,144         3,630,192           Fed U. S. Public Health Services         1,557,650         1,601,506           Totals         5,086,794         5,231,698           3610/142400         Great Lakes Initiative         3           3240/199000         Ded Environmental Management Special         96,160         96,160           Fed U. S. Public Health Services         204,340         204,340         204,340           3610/143700         Outreach Operator Training         14,014         13,983           3240/199000         Ded Environmental Management Special         27,292         27,323           Fed U. S. Public Health Services         49,842         49,842           1000/121410         Gen Outreach Operator Training         14,014         13,983           3240/199000         Ded Environmental Management Special         27,292         27,323           Fed U. S. Public Health Services         49,842         49,842           Totals         91,148         91,148           3610/144200         Ninth Avenue Dump         Fed U.		Fed U. S. Public Health Services	3,458,450	3,460,178
Fed U. S. Public Health Services         451,636         451,636           3610/141400         Water Management Non-Permitting		Totals	6,044,127	6,047,145
3610/141400         Water Management Non-Permitting           1000/129120         Gen Water Pollution - Match         3,529,144         3,630,192           Fed U. S. Public Health Services         1,557,650         1,601,506           Totals         5,086,794         5,231,698           3610/142400         Great Lakes Initiative         96,160         96,160           3240/199000         Ded Environmental Management Special         96,160         96,160           Fed U. S. Public Health Services         204,340         204,340           Totals         300,500         300,500           3610/143700         Outreach Operator Training         14,014         13,983           3240/199000         Ded Environmental Management Special         27,292         27,323           Fed U. S. Public Health Services         49,842         49,842           1000/121410         Gen Outreach Operator Training         14,014         13,983           3240/199000         Ded Environmental Management Special         27,292         27,323           Fed U. S. Public Health Services         9,820         9,820           3610/144200         Ninth Avenue Dump         9         9,820         9,820         9,820           3610/152800         Drinking Water Match         Fed U.	3610/141000	205 J Program Grant		
1000/129120         Gen Water Pollution - Match         3,529,144         3,630,192           Fed U. S. Public Health Services         1,557,650         1,601,506           Totals         5,086,794         5,231,698           3610/142400         Great Lakes Initiative         96,160         96,160           220/199000         Ded Environmental Management Special         96,160         96,160           Fed U. S. Public Health Services         204,340         204,340           Totals         300,500         300,500           3610/143700         Outreach Operator Training         14,014         13,983           3240/199000         Ded Environmental Management Special         27,292         27,323           Fed U. S. Public Health Services         49,842         49,842           1000/121410         Gen Outreach Operator Training         14,014         13,983           3240/199000         Ded Environmental Management Special         27,292         27,323           Fed U. S. Public Health Services         49,842         49,842           Totals         91,148         91,148           3610/144200         Ninth Avenue Dump         9,820         9,820           5610/152800         Drinking Water Match         Fed U. S. Public Health Services         100,		Fed U.S. Public Health Services	451,636	451,636
Fed U. S. Public Health Services         1,557,650         1,601,506           Totals         5,086,794         5,231,698           3610/142400         Great Lakes Initiative         96,160         96,160           3240/199000         Ded Environmental Management Special         96,160         96,160           Fed U. S. Public Health Services         204,340         204,340           Totals         300,500         300,500           3610/143700         Outreach Operator Training         14,014         13,983           1000/121410         Gen Outreach Operator Training         14,014         13,983           3240/199000         Ded Environmental Management Special         27,292         27,323           Fed U. S. Public Health Services         49,842         49,842           Totals         91,148         91,148           3610/144200         Ninth Avenue Dump         9,820         9,820           Fed U. S. Public Health Services         9,820         9,820           3610/152800         Drinking Water Match         168,574         168,664           Fed U. S. Public Health Services         1,00,000         100,000           3610/144600         Leaking Underground Storage Tanks         168,574         168,6647           6830/199000 </td <td>3610/141400</td> <td>Water Management Non-Permitting</td> <td></td> <td></td>	3610/141400	Water Management Non-Permitting		
Totals         5,086,794         5,231,698           3610/142400         Great Lakes Initiative         96,160         96,160           3240/199000         Ded Environmental Management Special         96,160         96,160           3240/199000         Fed U. S. Public Health Services         204,340         204,340           Totals         300,500         300,500         300,500           3610/143700         Outreach Operator Training         14,014         13,983           1000/121410         Gen Outreach Operator Training         14,014         13,983           3240/199000         Ded Environmental Management Special         27,292         27,323           Fed U. S. Public Health Services         49,842         49,842           Totals         91,148         91,148         91,148           3610/144200         Ninth Avenue Dump         9,820         9,820         9,820           Fed U. S. Public Health Services         9,820         9,820         9,820           3610/144600         Leaking Underground Storage Tanks         100,000         100,000           3610/144600         Leaking Underground Storage Tanks         1,517,181         1,517,983           3610/144700         Elkhart Well Air Stripper         1,685,755         1,686,647	1000/129120	Gen Water Pollution - Match	3,529,144	3,630,192
3610/142400         Great Lakes Initiative           3240/199000         Ded Environmental Management Special         96,160         96,160           Fed U. S. Public Health Services         204,340         204,340           Totals         300,500         300,500           3610/143700         Outreach Operator Training         14,014         13,983           1000/121410         Gen Outreach Operator Training         14,014         13,983           3240/199000         Ded Environmental Management Special         27,292         27,323           Fed U. S. Public Health Services         49,842         49,842           Totals         91,148         91,148           3610/14200         Ninth Avenue Dump         7         9,820         9,820           Fed U. S. Public Health Services         9,820         9,820         9,820           3610/152800         Drinking Water Match         7         100,000         100,000           3610/144600         Leaking Underground Storage Tanks         168,574         168,664           Fed U. S. Public Health Services         1,517,181         1,517,983           Totals         1,685,755         1,686,647           3610/144700         Elkhart Well Air Stripper         1,685,755         1,686,647 <td></td> <td>Fed U. S. Public Health Services</td> <td>1,557,650</td> <td>1,601,506</td>		Fed U. S. Public Health Services	1,557,650	1,601,506
3240/199000         Ded Environmental Management Special         96,160         96,160           Fed U. S. Public Health Services         204,340         204,340           300,500         300,500         300,500           3610/143700         Outreach Operator Training         14,014         13,983           3240/199000         Ded Environmental Management Special         27,292         27,323           Fed U. S. Public Health Services         49,842         49,842           Totals         91,148         91,148           3610/144200         Ninth Avenue Dump         9,820         9,820           Fed U. S. Public Health Services         9,820         9,820           3610/144200         Ninth Avenue Dump         Fed U. S. Public Health Services         9,820           3610/152800         Drinking Water Match         Fed U. S. Public Health Services         100,000           3610/144600         Leaking Underground Storage Tanks         168,574         168,664           Fed U. S. Public Health Services         1,517,181         1,517,983           3610/144700         Elkhart Well Air Stripper         1,685,755         1,686,647		Totals	5,086,794	5,231,698
Fed U. S. Public Health Services         204,340         204,340           Totals         300,500         300,500           3610/143700         Outreach Operator Training         14,014         13,983           1000/121410         Gen Outreach Operator Training         14,014         13,983           3240/199000         Ded Environmental Management Special         27,292         27,323           Fed U. S. Public Health Services         49,842         49,842           Totals         91,148         91,148           3610/144200         Ninth Avenue Dump         9,820         9,820           Fed U. S. Public Health Services         9,820         9,820           3610/152800         Drinking Water Match         100,000         100,000           5610/144600         Leaking Underground Storage Tanks         168,574         168,664           Fed U. S. Public Health Services         1,517,181         1,517,983           Totals         1,685,755         1,686,647           Seto/199000         Ded UPST - Trust         1,685,755         1,686,647           Seto/144700         Elkhart Well Air Stripper         1,685,755         1,686,647	3610/142400	Great Lakes Initiative		
Totals         300,500         300,500           3610/143700         Outreach Operator Training         14,014         13,983           1000/121410         Gen Outreach Operator Training         14,014         13,983           3240/199000         Ded Environmental Management Special         27,292         27,323           Fed U. S. Public Health Services         49,842         49,842           Totals         91,148         91,148           3610/144200         Ninth Avenue Dump         9,820         9,820           Fed U. S. Public Health Services         9,820         9,820           3610/152800         Drinking Water Match         100,000         100,000           3610/144600         Leaking Underground Storage Tanks         168,574         168,664           Fed U. S. Public Health Services         1,517,181         1,517,983           3610/144700         Ded UPST - Trust         168,575         1,686,647	3240/199000	Ded Environmental Management Special	96,160	96,160
3610/143700         Outreach Operator Training           1000/121410         Gen Outreach Operator Training         14,014         13,983           3240/199000         Ded Environmental Management Special         27,292         27,323           Fed U. S. Public Health Services         49,842         49,842           Totals         91,148         91,148           3610/144200         Ninth Avenue Dump         9,820         9,820           Fed U. S. Public Health Services         9,820         9,820           3610/152800         Drinking Water Match         100,000         100,000           3610/144600         Leaking Underground Storage Tanks         168,574         168,664           Fed U. S. Public Health Services         1,517,181         1,517,983           70tals         Totals         1,685,755         1,686,647		Fed U. S. Public Health Services	204,340	204,340
1000/121410         Gen Outreach Operator Training         14,014         13,983           3240/199000         Ded Environmental Management Special         27,292         27,323           Fed U. S. Public Health Services         49,842         49,842           Totals         91,148         91,148           3610/144200         Ninth Avenue Dump         9,820         9,820           Fed U. S. Public Health Services         9,820         9,820           3610/152800         Drinking Water Match         7         7           Fed U. S. Public Health Services         100,000         100,000           3610/144600         Leaking Underground Storage Tanks         168,574         168,664           Fed U. S. Public Health Services         1,517,181         1,517,983           3630/199000         Ded UPST - Trust         168,574         168,647           Totals         Totals         1,685,755         1,686,647           3610/144700         Elkhart Well Air Stripper         1,517,181         1,517,983		Totals	300,500	300,500
3240/199000         Ded Environmental Management Special         27,292         27,323           Fed U. S. Public Health Services         49,842         49,842         49,842           Totals         91,148         91,148         91,148           3610/144200         Ninth Avenue Dump         9,820         9,820           Fed U. S. Public Health Services         9,820         9,820           3610/152800         Drinking Water Match         7         7           Fed U. S. Public Health Services         100,000         100,000           3610/144600         Leaking Underground Storage Tanks         168,574         168,664           Fed U. S. Public Health Services         1,517,181         1,517,983           3610/144700         Elkhart Well Air Stripper         1,685,755         1,686,647	3610/143700	Outreach Operator Training		
Fed U. S. Public Health Services         49,842         49,842           Totals         91,148         91,148           3610/144200         Ninth Avenue Dump         9,820         9,820           Fed U. S. Public Health Services         9,820         9,820           3610/152800         Drinking Water Match         100,000         100,000           5610/144600         Leaking Underground Storage Tanks         168,574         168,664           Fed U. S. Public Health Services         1,517,181         1,517,983           Totals         Totals         1,685,755         1,686,647           3610/144700         Elkhart Well Air Stripper         1,685,755         1,686,647	1000/121410	Gen Outreach Operator Training	14,014	13,983
Totals         91,148         91,148           3610/144200         Ninth Avenue Dump Fed U. S. Public Health Services         9,820         9,820           3610/152800         Drinking Water Match Fed U. S. Public Health Services         100,000         100,000           3610/144600         Leaking Underground Storage Tanks         168,574         168,664           6830/199000         Ded UPST - Trust         1,517,181         1,517,983           7otals         Totals         1,685,755         1,686,647           3610/144700         Elkhart Well Air Stripper         1         1,685,755	3240/199000	Ded Environmental Management Special	27,292	27,323
3610/144200         Ninth Avenue Dump Fed U. S. Public Health Services         9,820         9,820           3610/152800         Drinking Water Match Fed U. S. Public Health Services         100,000         100,000           3610/144600         Leaking Underground Storage Tanks         168,574         168,664           6830/199000         Ded UPST - Trust         1,517,181         1,517,983           7 totals         Totals         1,685,755         1,686,647           3610/144700         Elkhart Well Air Stripper         1         1		Fed U. S. Public Health Services	49,842	49,842
Fed         U. S. Public Health Services         9,820         9,820           3610/152800         Drinking Water Match Fed              3610/152800         Drinking Water Match Fed          100,000         100,000           3610/144600         Leaking Underground Storage Tanks               6830/199000         Ded         UPST - Trust         168,574         168,664            Fed         U. S. Public Health Services         1,517,181         1,517,983            Totals         Totals         1,685,755         1,686,647           3610/144700         Elkhart Well Air Stripper		Totals	91,148	91,148
3610/152800         Drinking Water Match         100,000           Fed U. S. Public Health Services         100,000         100,000           3610/144600         Leaking Underground Storage Tanks         168,574         168,664           6830/199000         Ded UPST - Trust         168,574         168,664           Fed U. S. Public Health Services         1,517,181         1,517,983           Totals         1,685,755         1,686,647           3610/144700         Elkhart Well Air Stripper         1	3610/144200	Ninth Avenue Dump		
Fed         U. S. Public Health Services         100,000         100,000           3610/144600         Leaking Underground Storage Tanks		Fed U.S. Public Health Services	9,820	9,820
3610/144600         Leaking Underground Storage Tanks           6830/199000         Ded UPST - Trust         168,574         168,664           Fed U. S. Public Health Services         1,517,181         1,517,983           Totals         1,685,755         1,686,647           3610/144700         Elkhart Well Air Stripper         1,685,755	3610/152800			
6830/199000         Ded UPST - Trust         168,574         168,664           Fed U. S. Public Health Services         1,517,181         1,517,983           Totals         1,685,755         1,686,647           3610/144700         Elkhart Well Air Stripper         1,685,755		Fed U.S. Public Health Services	100,000	100,000
Fed         U. S. Public Health Services         1,517,181         1,517,983           Totals         1,685,755         1,686,647           3610/144700         Elkhart Well Air Stripper	3610/144600			
Totals         1,685,755         1,686,647           3610/144700         Elkhart Well Air Stripper         1,685,755         1,686,647	6830/199000	Ded UPST - Trust	168,574	168,664
3610/144700 Elkhart Well Air Stripper		Fed U. S. Public Health Services	1,517,181	1,517,983
		Totals	1,685,755	1,686,647
Fed U. S. Public Health Services18,14618,146	3610/144700	Elkhart Well Air Stripper		
		Fed U.S. Public Health Services	18,146	18,146

Account Number	State Agency Appropriation Name	Appropria	
		FY 2005-2006	FY 2006-2007
3610/145300	Core Superfund		
6130/199000	Ded Hazardous Substances Response Trust	127,435	127,467
	Fed U. S. Public Health Services	1,146,917	1,147,201
	Totals	1,274,352	1,274,668
3610/145700	Douglas Road Landfill		
	Fed U.S. Public Health Services	12,243	12,243
3610/146000	Revolving Loan Fund Operating		
	Ded U.S. Public Health Services	1,272,072	1,272,543
3610/146200	HIMCO		
	Fed U.S. Public Health Services	14,710	14,710
3610/147400	International Minerals & Chemicals		
	Fed U.S. Public Health Services	6,460	6,460
3610/147500	American Chemical Services		
	Fed U.S. Public Health Services	18,957	18,957
3610/147900	Auto Emissions Testing Program		
1000/104070	Gen Auto Emissions Testing Program	7,745,572	7,497,283
3610/148400	Lemon Lane Landfill		
	Fed U.S. Public Health Services	27,976	27,976
3610/148600	Lakeland Disposal		
	Fed U.S. Public Health Services	13,232	13,232
3610/149800	Ambient Air Monitoring Network Grant		
	Fed U.S. Public Health Services	915,176	915,323
3610/150500	Rural Hardship Grant		
	Fed U.S. Public Health Services	1,131,184	1,131,184
3610/150700	Technical Assistance		
	Fed U.S. Public Health Services	514,242	514,242
3610/150900	Source Water G-6 Drinking Water SRF		
	Fed U.S. Public Health Services	2,184,325	2,184,325
3610/152600	PWSS Source Water/Drinking SRF		
	Fed U.S. Public Health Services	424,993	424,993
6000/175000	Defense Environmental Restoration		
	Fed Defense Environmental Restoration	359,607	359,738
6130/108800	Hazardous Waste Site - State Clean-Up		
	Ded Hazardous Substances Response Trust	2,238,305	2,238,964
6130/108900	Hazardous Waste Sites - Natural Resource Damages		
	Ded Hazardous Substances Response Trust	855,339	855,465
6130/111000	Superfund Match		
	Ded Hazardous Substances Response Trust	354,985	354,985
6130/120000	Household Hazardous Waste		
	Ded Hazardous Substances Response Trust	483,750	483,776
6820/130000	Asbestos Trust - Operating		
	Ded Asbestos Trust	508,840	509,093
6850/100100	Underground Petroleum Storage Tank - Operating		
	Ded UPST - Excess Liability Trust	28,330,778	28,330,836
2640/101300	Waste Tire Management		
	Ded Waste Tire Management	1,054,000	1,054,000

Account Number	State Agency Appropriation Name	Appropris FY 2005-2006	ations FY 2006-2007
2840/101400			1120002001
2840/101400 3240/199000	Voluntary Compliance Ded Environmental Management Special	358,335	358,433
		000,000	000,400
3240/140600	Environmental Management Special Fund - Operating Ded Environmental Management Special	1,100,000	1,100,000
3610/148300	Small Town Compliance		
3240/199000	Ded Environmental Management Special	60,000	60,000
3610/148700	CEM - Grand Calumet Watershed		
	Fed U.S. Public Health Services	7,041	7,041
3610/150300	Bennett Stone Quarry Grant		
	Fed U.S. Public Health Services	24,423	24,423
3610/150400	CAM-OR Grant		
	Fed U.S. Public Health Services	15,311	15,311
3610/151100	Waste Inc.		
	Fed U.S. Public Health Services	10,925	10,925
3610/151200	Conrail Yard		
	Fed U.S. Public Health Services	36,522	36,522
3610/151300	Wetlands Protection		
3240/199000	Ded Environmental Management Special	50,401	50,401
	Fed U. S. Public Health Services	52,454	52,454
	Totals	102,855	102,855
3610/151400	Neal's Landfill		
	Fed U.S. Public Health Services	23,068	23,068
3610/151500	Drinking Water SRL Operating		
	Fed U.S. Public Health Services	357,780	357,931
3610/152200	E. Coli Monitoring Network		
	Fed U. S. Public Health Services	10,349	10,349
3610/152400	Brownfield Cleanup Revolving Loan		
	Fed U. S. Public Health Services	1,000,000	1,000,000
3610/153000	Public Water Data Entry		
	Fed U.S. Public Health Services	65,179	65,179
3610/153500	National Environmental Information Exchange Network		
	Fed U. S. Public Health Services	338,944	338,944
3610/153700	Counter-Terrorism Coordination		
	Fed U. S. Public Health Services	557,080	557,134
3610/153900	UST Field Pilot Project		
	Fed U. S. Public Health Services	200,000	200,000
3610/154000	Little Mississinewa River Superfund Grant		
	Fed U. S. Public Health Services	45,820	45,820
3610/154100	Mercury Reduction Outreach Grant		
1000/121780	Gen Pollution Prevention and Technical Assis	87,590	87,590
	Fed U. S. Public Health Services	90,000	90,000
	Totals	177,590	177,590
3610/154200	Bio Watch Monitoring		<u></u>
	Fed U. S. Public Health Services	285,844	285,844
3610/154400	Small Business Liability Relief & Brownfields Revitalizati		
	Fed U. S. Public Health Services	1,415,953	1,416,524

Account	State Agency	Appropri	Appropriations	
Number	Appropriation Name	FY 2005-2006	FY 2006-2007	
3610/154900	Operator Certification Expense Reimbursement			
	Fed U.S. Public Health Services	1,712,959	1,712,959	
6830/160100	Petroleum Trust - Operating			
	Ded UPST - Trust	705,781	705,966	
6860/100900	Lead Based Paint Activities Program			
	Ded Lead Trust	21,638	21,646	
	Fed Lead Trust	194,736	194,815	
	Totals	216,374	216,461	
	DEPARTMENT OF ENVIRONMENTAL MANAGEME	NT TOTALS		
	General Fund	32,422,454	32,438,378	
	Dedicated Funds	76,768,711	77,589,417	
	Federal Funds	42,282,695	42,335,927	
	Totals	151,473,860	152,363,722	

# OTHER ENVIRONMENTAL MANAGEMENT

1000/100350	Office of Environmental Adjudication		
	Gen Office of Environmental Adjudication	314,293	314,449
	CONSERVATION AND ENVIRONMENT TOTALS		
	General Fund	85,317,632	85,358,398
	Dedicated Funds	145,995,428	146,858,509
	Federal Funds	53,621,614	53,674,240
	Totals	284,934,674	285,891,147

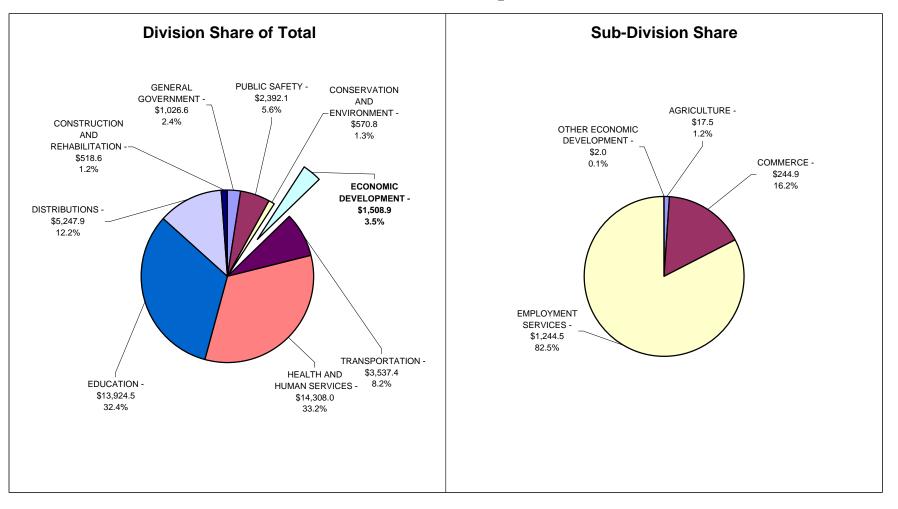
Account Number State Agency Appropriation Name

Appropriations FY 2005-2006 FY 2006-2007

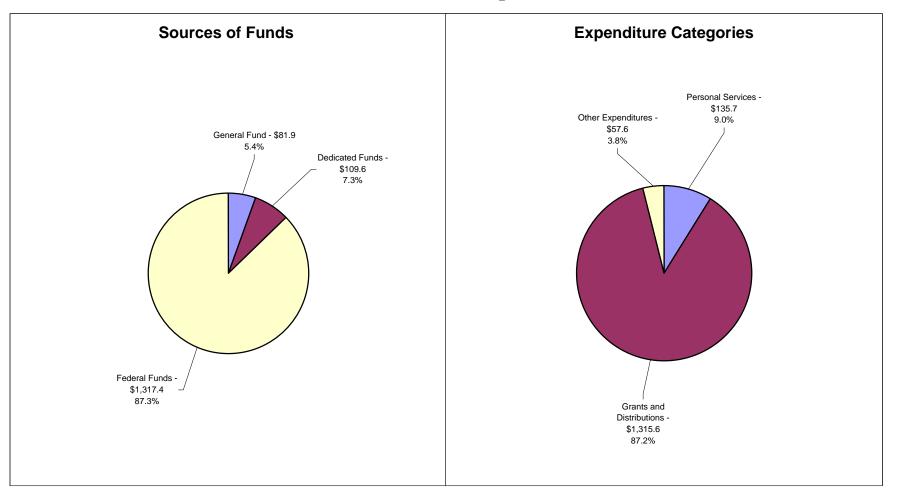
(This page intentionally left blank.)

# IV — ECONOMIC DEVELOPMENT

State of Indiana - Recommended Expenditures Economic Development



State of Indiana - Recommended Expenditures Economic Development



## ECONOMIC DEVELOPMENT

Account Number	State Agency Appropriation Name	Appropri FY 2005-2006	ations FY 2006-2007
	ECONOMIC DEVELOPMENT		
	AGRICULTURE		
	Department of Agriculture		
1000/100780	Office of the Commissioner of Agriculture Gen Office of the Commissioner of Agricultur	1,676,736	1,677,783
1000/212200	Value Added Research Program		
6330/100100	Gen Value Added Research Program Ded Tobacco Master Settlement Agreement	250,000 600,000	250,000 600,000
2020/121000	Totals Clean Water Indiana	850,000	850,000
3980/131000	Ded Cigarette Tax	3,750,000	3,750,000
3980/130600	Soil Conservation Division Ded Cigarette Tax	1,968,750	1,968,750
6000/134600	Livestock Industry PromotionDed_Livestock Industry Promotion	500,000	500,000
	Department of Agriculture Totals General Fund	1,926,736	1,927,783
	Dedicated Funds	6,818,750	6,818,750
		8,745,486	8,746,533
	AGRICULTURE TOTALS	1 006 706	1 007 700
	General Fund Dedicated Funds	1,926,736	1,927,783
	Totals	<u> </u>	6,818,750 8,746,533
	COMMERCE		
	Lieutenant Governor		
1000/101940	Office of Tourism Gen Office of Tourism	4,360,032	4,360,032
2580/126000	Recycling Operating Ded Recycling Promotion and Assistance	229,630	229,671
6000/138100	State Energy Program	220,000	223,071
1000/108840	Gen State Energy Program	283,648	283,648
	Fed State Energy Program	981,500	981,832
	Totals	1,265,148	1,265,480
6000/113800	Community Development Block Grant Fed Community Development Block Grant	36,858,153	36,858,424
6000/103600	Main Street Conference Ded Main Street Conference	15,000	15,000
2580/126200	Recycling Promotion and Assistance Program		·
	Ded Recycling Promotion and Assistance	1,500,000	1,500,000

ECONOMIC	DEVELOPMENT
----------	-------------

Account Number	State Agency Appropriation Name	Appropria FY 2005-2006	tions FY 2006-2007
			112000-2007
	Rural Development		
1000/101950	Office of Rural Affairs	4 005 004	4 005 700
	Gen Office of Rural Affairs	1,625,684	1,625,788
6330/101600	Rural Development Administration	o (oo ooo	
6330/100100	Ded Tobacco Master Settlement Agreement	2,400,000	2,400,000
6330/101700	Rural Development Council		
6330/100100	Ded Tobacco Master Settlement Agreement	1,203,480	1,203,483
6160/128700	Rural Rehabilitation Plan		
	Fed Department of Commerce	5,000	5,000
	Rural Development Totals		
	General Fund	1,625,684	1,625,788
	Dedicated Funds	3,603,480	3,603,483
	Federal Funds	5,000	5,000
	Totals	5,234,164	5,234,271
	Lieutenant Governor Totals		
	General Fund	6,269,364	6,269,468
	Dedicated Funds	5,348,110	5,348,154
	Federal Funds	37,844,653	37,845,256
	Totals	49,462,127	49,462,878
1000/102600	Administration Administrative and Financial Services		
	Gen Administrative and Financial Services	6,605,894	6,611,741
6000/135100	Ded Training 2000	185,630	185,630
6690/126000	Ded Industrial Development Grant	52,139	52,139
	Totals	6,843,663	6,849,510
1000/102680	International Trade		
	Gen International Trade	1,394,676	1,394,676
2180/126000	Enterprise Zone Program	, ,	
	Ded Indiana Enterprise Zone	260,024	260,065
	Administration Totals		,
	General Fund	8,000,570	8,006,417
	Dedicated Funds	497,793	497,834
	Totals	8,498,363	8,504,251
	Economic Development Funds		
1000/472650	LEDO/REDO Matching Grant Program		
	Gen LEDO/REDO Matching Grant Program	950,000	950,000
6000/135100	Training 2000	,	,
1000/479910	Gen Training 2000 Fund	11,574,925	11,575,113
	-	11,014,020	11,070,110
1000/479950	Business Promotion Program	4 405 754	1 105 754
2210/120200	Gen Business Promotion Program	1,135,754	1,135,754
2310/126000	Trade Promotion Program	000 000	200.000
1000/121580	Gen Trade Promotion Fund	200,000	200,000

# ECONOMIC DEVELOPMENT

Account Number	State Agency Appropriation Name	Appropria	
		FY 2005-2006	FY 2006-2007
6000/136600	Economic Development Grant and Loan Program		
1000/479940	Gen Economic Development Fund	600,000	600,000
6690/126000	Industrial Development Grant Program		
1000/479930	Gen Industrial Development Grant Program	3,250,000	3,250,000
4880/100100	21st Century Research & Technology Fund		
6330/100100	Ded Tobacco Master Settlement Agreement	37,500,000	37,500,000
6330/101800	Technology Development Grant Program		
6330/100100	Ded Tobacco Master Settlement Agreement	4,500,000	4,500,000
	Economic Development Funds Totals		
	General Fund	17,710,679	17,710,867
	Dedicated Funds	42,000,000	42,000,000
	Totals	59,710,679	59,710,867
	Economic Development Organizations		
	Indiana Finance Authority (IFA)		
1000/470070	Capital Access Program		
	Gen Capital Access Program	621,250	621,250
1000/470140	Environmental Remediation Revolving Loan Program		
	Gen Environmental Remediation Revolving Loan	1,250,000	1,250,000
1000/479980	Project Guaranty Program	,,	, ,
	Gen Project Guaranty Program	900,000	900,000
1000/479990	Business Development Loan Program		
	Gen Business Development Loan Program	1,000,000	1,000,000
	Indiana Finance Authority (IFA) Totals		
	General Fund	3,771,250	3,771,250
	Housing and Community Development Authority		
1000/108720	Indiana Individual Development Accounts		
	Gen Indiana Individual Development Accounts	1,000,000	1,000,000
	Economic Development Organizations Totals		
	General Fund	4,771,250	4,771,250
	Indiana Economic Development Corporation Totals		
	General Fund	30,482,499	30,488,534
	Dedicated Funds	42,497,793	42,497,834
	Totals	72,980,292	72,986,368
	COMMERCE TOTALS		_
	General Fund	36,751,863	36,758,002
	Dedicated Funds	47,845,903	47,845,988
	Federal Funds	37,844,653	37,845,256
	Totals	122,442,419	122,449,246

ECONOMIC	DEVELOPMENT
LOONOMIO	

Account	State Agency	Appropriations	
Number	Appropriation Name	FY 2005-2006	FY 2006-2007

# **EMPLOYMENT SERVICES**

# Indiana Department of Workforce Development

	Administration		
6710/151000	Administration		
1000/121760	Gen Administration - General Fund	1,148,027	1,148,027
	Fed Employment Security Administration	70,988,223	71,027,254
	Totals	72,136,250	72,175,281
1000/108610	Women's Commission		
	Gen Women's Commission	118,819	118,899
6330/101300	Commission on Hispanic/Latino Affairs		
6330/100100	Ded Tobacco Master Settlement Agreement	124,188	124,235
	Administration Totals		
	General Fund	1,266,846	1,266,926
	Dedicated Funds	124,188	124,235
	Federal Funds	70,988,223	71,027,254
	Totals	72,379,257	72,418,415
	Employment Services		
6740/151300	Benefit Fund (State)		
	Fed Employment Security Benefits	425,000,000	425,000,000
6770/151700	Benefits Fund (Federal)		
	Fed Employment Security Federal Benefit	13,500,000	13,500,000
6780/151800	Trade Expansion Benefits	,,	,,
	Fed Employment Security Trade Exp. Benefit	16,258,000	16,258,000
	Employment Services Totals	10,200,000	10,200,000
	Federal Funds	454,758,000	454,758,000
	Vocational and Technical Education		
0000/470000			
2330/172200	Special Vocational Education - Perkins Funds Fed Perkins Vocational Education	20 522 452	20 522 452
0000/445000		28,522,452	28,522,452
6000/145600	Reed Act	20,000,000	20,000,000
0000/4 50000	Fed Reed Act	20,000,000	20,000,000
6000/158800	Workforce Investment Act Fund	40 577 700	40 577 700
	Fed Workforce Investment Act Fund	46,577,736	46,577,736
	Vocational and Technical Education Totals	05 400 400	05 400 400
	Federal Funds	95,100,188	95,100,188
	Indiana Department of Workforce Development Totals		
	General Fund	1,266,846	1,266,926
	Dedicated Funds	124,188	124,235
	Federal Funds	620,846,411	620,885,442
	Totals	622,237,445	622,276,603
6000/171800	Human Resource Investment Council		
	Tfr Human Resource Investment Council	129,246	129,309

ECONOMIC	DEVELOPMENT
ECONOMIC	DEVELOPINENT

Account	State Agency	Appropri	ations
Number	Appropriation Name	FY 2005-2006	FY 2006-2007
	EMPLOYMENT SERVICES TOTALS		
	General Fund	1,266,846	1,266,926
	Dedicated Funds	124,188	124,235
	Federal Funds	620,846,411	620,885,442
	Totals	622,237,445	622,276,603
	OTHER ECONOMIC DEVELOPMENT		
	State Budget Agency		
1000/101880	I-Light Fiber Optic System		
	Gen I-Light Fiber Optic System	1,000,000	1,000,000
	ECONOMIC DEVELOPMENT TOTALS		
	General Fund	40,945,445	40,952,711
	Dedicated Funds	54,788,841	54,788,973

658,691,064

754,425,350

658,730,698 754,472,382

Federal Funds

Totals

#### ECONOMIC DEVELOPMENT

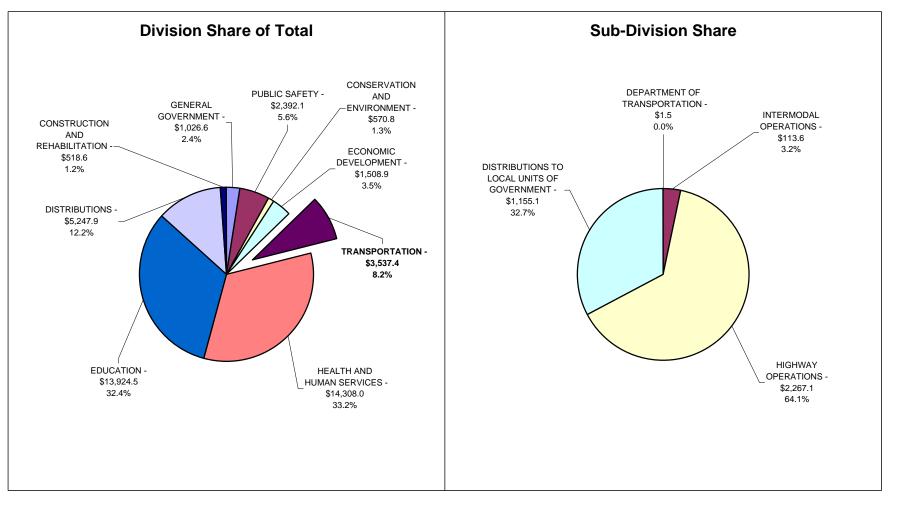
Account Number State Agency Appropriation Name

Appropriations FY 2005-2006 FY 2006-2007

(This page intentionally left blank.)

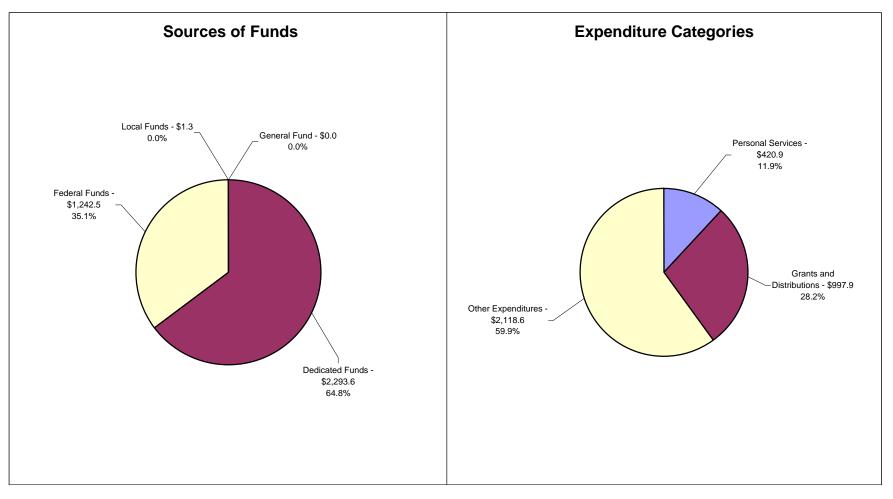
# V — TRANSPORTATION

## State of Indiana - Recommended Expenditures Transportation



Sector Values in Millions of Dollars Source: Indiana State Budget Agency

## State of Indiana - Recommended Expenditures Transportation



Sector Values in Millions of Dollars Source: Indiana State Budget Agency

	V-1		
	TRANSPORTATION		
Account	State Agency	Appropri	ations
Number	Appropriation Name	FY 2005-2006	FY 2006-2007
	TRANSPORTATION		
	DEPARTMENT OF TRANSPORTATION		
	Administration		
4000/108020	Planning and Administration		
4000/108000	Ded State Highway	509,370	509,666
1900/190200	Ded Public Mass Transportation	207,623	207,744
6000/135000	Ded Industrial Rail Service Fund	30,760	30,778
	Totals	747,753	748,188
	Administration Totals		
	Dedicated Funds	747,753	748,188
	INTERMODAL OPERATIONS		
4600/100400	Intermodal Operating		
1000/108000	Ded State Highway	533,581	533,915
1900/190100	Ded Public Mass Transportation	370,542	370,770
6000/135000	Ded Industrial Rail Service Fund	370,542	370,770
4600/106000	Fed Dept. of Transportation Administration	247,027	247,178
	Totals	1,521,692	1,522,633
4600/111000	Intermodal Grant Program		
4600/100400	Ded Dept. of Transportation Administration	42,000	42,000
1900/190100	Ded Public Mass Transportation	37,500	37,500
4600/106000	Loc Dept. of Transportation Administration	650,000	650,000
	Totals	729,500	729,500
4600/151000	Intermodal Grant Program - Federal		
4600/104000	Fed Dept. of Transportation Administration	378,000	378,000
1600/106000	Fed Dept. of Transportation Administration	2,100,000	2,100,000
	Totals	2,478,000	2,478,000
1000/211150	Railroad Grade Crossing Improvement		
3010/126000	Ded Motor Vehicle Highway Account	465,000	465,000
4650/180000	High Speed Rail		
		00.000	00.000

20,000

31,009,377

7,500,000

1,954,935

145,000

10,565,062

20,000

31,628,396

7,500,000

1,987,802

145,000

10,776,363

6000/135000

4900/110100

4900/150100

6000/135000

6110/180100

6610/109000

Ded Industrial Rail Service Fund

Fed Public Mass Transportation

Industrial Rail Service Fund Ded Industrial Rail Service Fund

Electric Rail Service Fund Ded Electric Rail Service

Ded Commuter Rail Service

Public Utility Tax

Public Mass Transportation Grant Fund - Federal Funds

Public Mass Transportation Ded Public Mass Transportation

	TRANSPORTATION		
Account Number	State Agency Appropriation Name	Appropri	
		FY 2005-2006	FY 2006-2007
	INTERMODAL OPERATIONS TOTALS	45 512 520	46 277 516
	Dedicated Funds Federal Funds	45,513,539 10,225,027	46,377,516 10,225,178
	Local Funds	650,000	650,000
	Totals	56,388,566	57,252,694
	HIGHWAY OPERATIONS		
	Administration		
4000/108070	Highway Operating		
4000/108000	Ded State Highway	248,242,363	248,381,078
	Program Support		
4000/108030	Highway Buildings and Grounds		
4000/108000	Ded State Highway	5,000,000	5,000,000
4000/108040	Highway Vehicle and Road Maintenance Equipment		
4000/108000	Ded State Highway	18,820,600	18,820,600
	Program Support Totals		,
	Dedicated Funds	23,820,600	23,820,600
	Program-State		
4000/108080	Highway Maintenance Work Program		
4000/108000	Ded State Highway	74,000,000	74,000,000
4000/118610	Right-of-Way		
4000/108000	Ded State Highway	17,000,000	17,000,000
4000/118500	Formal Contracts		
4000/108000	Ded State Highway	156,736,104	157,122,472
4000/118650	Consulting Services		
4000/108000	Ded State Highway	22,300,000	24,000,000
4000/101000	Institutional Road Construction		
4000/108000	Ded State Highway	5,000,000	5,000,000
4000/118700	Highway Planning and Research Program		
4000/108000	Ded State Highway	3,500,000	3,500,000
4580/106600	Construction and Improvement - Lease Rental Payments		
4580/100100	Ded State Highway Road Construct/Improve	65,875,392	66,534,146
4640/100100	Crossroads 2000 - Formal Contracts		
	Ded Crossroads 2000	13,093,301	437,179
4640/106600 4640/101500	Crossroads 2000 - Lease Rental Payments Ded Crossroads 2000	37,200,000	37,200,000
	Program-State Totals		
	Dedicated Funds	394,704,797	384,793,797
	Program-Federal		
4000/158610	Right-of-Way		
4000/108250	Fed State Highway	42,500,000	42,500,000
4000/158500	Formal Contracts		
4000/108250	Fed State Highway	324,500,000	354,740,000

#### TRANSPORTATION

Account	State Agency	Appropri	ations
Number	Appropriation Name	FY 2005-2006	FY 2006-2007
4640/155000	Formal Contracts - Crossroads		
4000/108250	Fed State Highway	40,000,000	(
4000/158650	Consulting Services		
4000/108250	Fed State Highway	51,000,000	60,760,000
4000/158700	Highway Planning and Research Program	- ,,	,
	Fed State Highway	13,000,000	13,000,000
4000/108250			13,000,000
	Program-Federal Totals	171 000 000	171 000 000
	Federal Funds	471,000,000	471,000,000
	Highway-Other		
5260/110000			
5360/110000	Wabash Memorial Bridge	GEE 089	656 201
		655,988 _	656,302
	HIGHWAY OPERATIONS TOTALS	007 400 740	
	Dedicated Funds	667,423,748	657,651,777
	Federal Funds Totals	<u> </u>	471,000,000
		1,130,423,740	1,120,001,777
	DISTRIBUTIONS TO LOCAL UNITS OF GOVER	NMENT	
9000/190100	Motor Vehicle Highway Fund Distribution to Cities	and Counties	
3010/105200	Ded Motor Vehicle Highway Account	195,106,774	199,008,506
3010/103200	<b>o ,</b>		
3010/105300	Ded Motor Vehicle Highway Account	91,814,953	
			93,651,062
3010/105300	Ded Motor Vehicle Highway Account	91,814,953	93,651,062 34,343,992
3010/105300	Ded Motor Vehicle Highway Account Ded Gasoline and Special Fuel Tax	91,814,953 33,669,993	93,651,062 34,343,992
3010/105300 3940/130000	Ded Motor Vehicle Highway Account Ded Gasoline and Special Fuel Tax Totals	91,814,953 33,669,993	93,651,062 34,343,992 327,003,560
3010/105300 3940/130000 9000/190300	Ded Motor Vehicle Highway Account Ded Gasoline and Special Fuel Tax Totals County Engineers	91,814,953 33,669,993 320,591,720	93,651,062 34,343,992 327,003,560
3010/105300 3940/130000 9000/190300 3010/105200 9000/190700	Ded Motor Vehicle Highway Account Ded Gasoline and Special Fuel Tax Totals County Engineers Ded Motor Vehicle Highway Account Local Road and Street Fund Distributions	91,814,953 33,669,993 320,591,720	93,651,062 34,343,992 327,003,560 880,000
3010/105300 3940/130000 9000/190300 3010/105200 9000/190700 6250/130000	Ded Motor Vehicle Highway Account Ded Gasoline and Special Fuel Tax Totals County Engineers Ded Motor Vehicle Highway Account Local Road and Street Fund Distributions Ded Primary Highway Road and Streets	91,814,953 33,669,993 320,591,720 880,000	93,651,062 34,343,992 327,003,560 880,000
3010/105300 3940/130000 9000/190300 3010/105200 9000/190700 6250/130000 9000/192500	Ded Motor Vehicle Highway Account Ded Gasoline and Special Fuel Tax Totals County Engineers Ded Motor Vehicle Highway Account Local Road and Street Fund Distributions Ded Primary Highway Road and Streets Special Distribution/HRS Formula	91,814,953 33,669,993 320,591,720 880,000 82,073,480	93,651,062 34,343,992 327,003,560 880,000 83,714,950
3010/105300 3940/130000 9000/190300 3010/105200 9000/190700 6250/130000 9000/192500 3940/110000	Ded Motor Vehicle Highway Account Ded Gasoline and Special Fuel Tax Totals County Engineers Ded Motor Vehicle Highway Account Local Road and Street Fund Distributions Ded Primary Highway Road and Streets Special Distribution/HRS Formula Ded Gasoline and Special Fuel Tax	91,814,953 33,669,993 320,591,720 880,000 82,073,480 7,500,000	93,651,062 34,343,992 327,003,560 880,000 83,714,950 7,500,000
3010/105300 3940/130000 9000/190300 3010/105200 9000/190700 6250/130000 9000/192500	Ded Motor Vehicle Highway Account Ded Gasoline and Special Fuel Tax Totals County Engineers Ded Motor Vehicle Highway Account Local Road and Street Fund Distributions Ded Primary Highway Road and Streets Special Distribution/HRS Formula Ded Gasoline and Special Fuel Tax Ded Gasoline and Special Fuel Tax	91,814,953 33,669,993 320,591,720 880,000 82,073,480 7,500,000 7,500,000	93,651,062 34,343,992 327,003,560 880,000 83,714,950 7,500,000 7,500,000
3010/105300 3940/130000 9000/190300 3010/105200 9000/190700 6250/130000 9000/192500 3940/110000 3940/120000	Ded Motor Vehicle Highway Account Ded Gasoline and Special Fuel Tax Totals County Engineers Ded Motor Vehicle Highway Account Local Road and Street Fund Distributions Ded Primary Highway Road and Streets Special Distribution/HRS Formula Ded Gasoline and Special Fuel Tax Ded Gasoline and Special Fuel Tax Totals	91,814,953 33,669,993 320,591,720 880,000 82,073,480 7,500,000	93,651,062 34,343,992 327,003,560 880,000 83,714,950 7,500,000 7,500,000
3010/105300 3940/130000 9000/190300 3010/105200 9000/190700 6250/130000 9000/192500 3940/110000 3940/120000	Ded Motor Vehicle Highway Account Ded Gasoline and Special Fuel Tax Totals County Engineers Ded Motor Vehicle Highway Account Local Road and Street Fund Distributions Ded Primary Highway Road and Streets Special Distribution/HRS Formula Ded Gasoline and Special Fuel Tax Ded Gasoline and Special Fuel Tax Totals Special Distribution/MVH Formula	91,814,953 33,669,993 320,591,720 880,000 82,073,480 7,500,000 7,500,000 15,000,000	93,651,062 34,343,992 327,003,560 880,000 83,714,950 7,500,000 7,500,000 15,000,000
3010/105300 3940/130000 9000/190300 3010/105200 9000/190700 6250/130000 9000/192500 3940/110000 9000/192600 3940/110000	Ded Motor Vehicle Highway Account Ded Gasoline and Special Fuel Tax Totals County Engineers Ded Motor Vehicle Highway Account Local Road and Street Fund Distributions Ded Primary Highway Road and Streets Special Distribution/HRS Formula Ded Gasoline and Special Fuel Tax Totals Special Distribution/MVH Formula Ded Gasoline and Special Fuel Tax	91,814,953 33,669,993 320,591,720 880,000 82,073,480 7,500,000 7,500,000 15,000,000 7,500,000	93,651,062 34,343,992 327,003,560 880,000 83,714,950 7,500,000 7,500,000 15,000,000 7,500,000
3010/105300 3940/130000 9000/190300 3010/105200 9000/190700 6250/130000 9000/192500 3940/110000 3940/120000	Ded Motor Vehicle Highway Account Ded Gasoline and Special Fuel Tax Totals County Engineers Ded Motor Vehicle Highway Account Local Road and Street Fund Distributions Ded Primary Highway Road and Streets Special Distribution/HRS Formula Ded Gasoline and Special Fuel Tax Ded Gasoline and Special Fuel Tax Totals Special Distribution/MVH Formula Ded Gasoline and Special Fuel Tax Ded Gasoline and Special Fuel Tax Ded Gasoline and Special Fuel Tax	91,814,953 33,669,993 320,591,720 880,000 82,073,480 7,500,000 7,500,000 15,000,000 7,500,000 7,500,000	93,651,062 34,343,992 327,003,560 880,000 83,714,950 7,500,000 7,500,000 7,500,000 7,500,000 7,500,000
3010/105300 3940/130000 9000/190300 3010/105200 9000/190700 6250/130000 9000/192500 3940/120000 9000/192600 3940/120000	Ded Motor Vehicle Highway Account Ded Gasoline and Special Fuel Tax Totals County Engineers Ded Motor Vehicle Highway Account Local Road and Street Fund Distributions Ded Primary Highway Road and Streets Special Distribution/HRS Formula Ded Gasoline and Special Fuel Tax Ded Gasoline and Special Fuel Tax Totals Special Distribution/MVH Formula Ded Gasoline and Special Fuel Tax Ded Gasoline and Special Fuel Tax Totals	91,814,953 33,669,993 320,591,720 880,000 82,073,480 7,500,000 7,500,000 15,000,000 7,500,000	93,651,062 34,343,992 327,003,560 880,000 83,714,950 7,500,000 7,500,000 7,500,000 7,500,000 7,500,000
3010/105300 <u>3940/130000</u> 9000/190300 3010/105200 9000/190700 6250/130000 9000/192500 3940/120000 9000/192600 3940/120000 3940/120000 4000/158160	Ded Motor Vehicle Highway Account Ded Gasoline and Special Fuel Tax Totals County Engineers Ded Motor Vehicle Highway Account Local Road and Street Fund Distributions Ded Primary Highway Road and Streets Special Distribution/HRS Formula Ded Gasoline and Special Fuel Tax Ded Gasoline and Special Fuel Tax Totals Special Distribution/MVH Formula Ded Gasoline and Special Fuel Tax Ded Gasoline and Special Fuel Tax Totals Federal Aid to Local Units	91,814,953 33,669,993 320,591,720 880,000 82,073,480 7,500,000 7,500,000 7,500,000 7,500,000 7,500,000 15,000,000	93,651,062 34,343,992 327,003,560 880,000 83,714,950 7,500,000 7,500,000 7,500,000 7,500,000 7,500,000 15,000,000
3010/105300 3940/130000 9000/190300 3010/105200 9000/190700 6250/130000 9000/192500 3940/120000 9000/192600 3940/120000	Ded Motor Vehicle Highway Account Ded Gasoline and Special Fuel Tax Totals County Engineers Ded Motor Vehicle Highway Account Local Road and Street Fund Distributions Ded Primary Highway Road and Streets Special Distribution/HRS Formula Ded Gasoline and Special Fuel Tax Ded Gasoline and Special Fuel Tax Totals Special Distribution/MVH Formula Ded Gasoline and Special Fuel Tax Totals Special Distribution/MVH Formula Ded Gasoline and Special Fuel Tax Totals Fed Gasoline and Special Fuel Tax Fed State Highway	91,814,953 33,669,993 320,591,720 880,000 82,073,480 7,500,000 7,500,000 7,500,000 7,500,000 15,000,000 15,000,000 140,000,000	93,651,062 34,343,992 327,003,560 880,000 83,714,950 7,500,000 7,500,000 7,500,000 7,500,000 7,500,000 15,000,000
3010/105300 <u>3940/130000</u> 9000/190300 3010/105200 9000/190700 6250/130000 9000/192500 3940/120000 9000/192600 3940/120000 3940/120000 4000/158160	Ded Motor Vehicle Highway Account         Ded Gasoline and Special Fuel Tax         Totals         County Engineers         Ded Motor Vehicle Highway Account         Local Road and Street Fund Distributions         Ded Primary Highway Road and Streets         Special Distribution/HRS Formula         Ded Gasoline and Special Fuel Tax         Ded Gasoline and Special Fuel Tax         Totals         Special Distribution/MVH Formula         Ded Gasoline and Special Fuel Tax         Totals         Special Distribution/MVH Formula         Ded Gasoline and Special Fuel Tax         Totals         Special Distribution/MVH Formula         Ded Gasoline and Special Fuel Tax         Totals         Federal Aid to Local Units         Fed State Highway         DISTRIBUTIONS TO LOCAL UNITS OF GOVER	91,814,953 33,669,993 320,591,720 880,000 82,073,480 7,500,000 7,500,000 7,500,000 7,500,000 7,500,000 15,000,000 140,000,000 NMENT TOTALS	93,651,062 34,343,992 327,003,560 880,000 83,714,950 7,500,000 7,500,000 7,500,000 7,500,000 15,000,000 15,000,000
3010/105300 <u>3940/130000</u> 9000/190300 3010/105200 9000/190700 6250/130000 9000/192500 3940/120000 9000/192600 3940/120000 3940/120000 4000/158160	Ded Motor Vehicle Highway Account Ded Gasoline and Special Fuel Tax Totals County Engineers Ded Motor Vehicle Highway Account Local Road and Street Fund Distributions Ded Primary Highway Road and Streets Special Distribution/HRS Formula Ded Gasoline and Special Fuel Tax Ded Gasoline and Special Fuel Tax Totals Special Distribution/MVH Formula Ded Gasoline and Special Fuel Tax Totals Special Distribution/MVH Formula Ded Gasoline and Special Fuel Tax Totals Federal Aid to Local Units Fed State Highway DISTRIBUTIONS TO LOCAL UNITS OF GOVERN Dedicated Funds	91,814,953 33,669,993 320,591,720 880,000 82,073,480 7,500,000 7,500,000 7,500,000 7,500,000 7,500,000 15,000,000 140,000,000 NMENT TOTALS 433,545,200	93,651,062 34,343,992 327,003,560 880,000 83,714,950 7,500,000 7,500,000 7,500,000 7,500,000 15,000,000 15,000,000 140,000,000 441,598,510
3010/105300 <u>3940/130000</u> 9000/190300 3010/105200 9000/190700 6250/130000 9000/192500 3940/120000 9000/192600 3940/120000 3940/120000 4000/158160	Ded Motor Vehicle Highway Account Ded Gasoline and Special Fuel Tax Totals County Engineers Ded Motor Vehicle Highway Account Local Road and Street Fund Distributions Ded Primary Highway Road and Streets Special Distribution/HRS Formula Ded Gasoline and Special Fuel Tax Ded Gasoline and Special Fuel Tax Totals Special Distribution/MVH Formula Ded Gasoline and Special Fuel Tax Totals Special Distribution/MVH Formula Ded Gasoline and Special Fuel Tax Totals Federal Aid to Local Units Fed State Highway DISTRIBUTIONS TO LOCAL UNITS OF GOVER Dedicated Funds Federal Funds	91,814,953 33,669,993 320,591,720 880,000 82,073,480 7,500,000 7,500,000 7,500,000 7,500,000 7,500,000 15,000,000 140,000,000 NMENT TOTALS 433,545,200 140,000,000	93,651,062 34,343,992 327,003,560 880,000 83,714,950 7,500,000 7,500,000 7,500,000 7,500,000 15,000,000 15,000,000 140,000,000
3010/105300 <u>3940/130000</u> 9000/190300 3010/105200 9000/190700 6250/130000 9000/192500 3940/120000 9000/192600 3940/120000 3940/120000 4000/158160	Ded Motor Vehicle Highway Account         Ded Gasoline and Special Fuel Tax         Totals         County Engineers         Ded Motor Vehicle Highway Account         Local Road and Street Fund Distributions         Ded Primary Highway Road and Streets         Special Distribution/HRS Formula         Ded Gasoline and Special Fuel Tax         Ded Gasoline Add Special Fuel Tax         Ded Gasoli	91,814,953 33,669,993 320,591,720 880,000 82,073,480 7,500,000 7,500,000 7,500,000 7,500,000 7,500,000 15,000,000 140,000,000 NMENT TOTALS 433,545,200	93,651,062 34,343,992 327,003,560 880,000 83,714,950 7,500,000 7,500,000 7,500,000 7,500,000 15,000,000 15,000,000 140,000,000
3010/105300 <u>3940/130000</u> 9000/190300 3010/105200 9000/190700 6250/130000 9000/192500 3940/120000 9000/192600 3940/120000 3940/120000 4000/158160	Ded Motor Vehicle Highway Account         Ded Gasoline and Special Fuel Tax         Totals         County Engineers         Ded Motor Vehicle Highway Account         Local Road and Street Fund Distributions         Ded Primary Highway Road and Streets         Special Distribution/HRS Formula         Ded Gasoline and Special Fuel Tax         Ded Gasoline and Special Fuel Tax         Totals         Special Distribution/MVH Formula         Ded Gasoline and Special Fuel Tax         Totals         Special Distribution/MVH Formula         Ded Gasoline and Special Fuel Tax         Totals         Special Distribution/MVH Formula         Ded Gasoline and Special Fuel Tax         Totals         Special Distribution/MVH Formula         Ded Gasoline and Special Fuel Tax         Totals         Federal Aid to Local Units         Fed State Highway         DISTRIBUTIONS TO LOCAL UNITS OF GOVER         Dedicated Funds         Federal Funds         Totals         Totals         Totals         Totals         Totals	91,814,953 33,669,993 320,591,720 880,000 82,073,480 7,500,000 7,500,000 7,500,000 7,500,000 7,500,000 15,000,000 140,000,000 NMENT TOTALS 433,545,200 140,000,000 573,545,200	93,651,062 34,343,992 327,003,560 880,000 83,714,950 7,500,000 7,500,000 7,500,000 7,500,000 15,000,000 15,000,000 140,000,000 441,598,510 140,000,000
3010/105300 <u>3940/130000</u> 9000/190300 3010/105200 9000/190700 6250/130000 9000/192500 3940/120000 9000/192600 3940/120000 3940/120000 4000/158160	Ded Motor Vehicle Highway Account         Ded Gasoline and Special Fuel Tax         Totals         County Engineers         Ded Motor Vehicle Highway Account         Local Road and Street Fund Distributions         Ded Primary Highway Road and Streets         Special Distribution/HRS Formula         Ded Gasoline and Special Fuel Tax         Ded Gasoline and Special Fuel Tax         Totals         Special Distribution/MVH Formula         Ded Gasoline and Special Fuel Tax         Totals         Special Distribution/MVH Formula         Ded Gasoline and Special Fuel Tax         Totals         Special Distribution/MVH Formula         Ded Gasoline and Special Fuel Tax         Totals         Federal Aid to Local Units         Fed State Highway         DISTRIBUTIONS TO LOCAL UNITS OF GOVER         Dedicated Funds         Federal Funds         Totals         Totals         Totals	91,814,953 33,669,993 320,591,720 880,000 82,073,480 7,500,000 7,500,000 7,500,000 7,500,000 7,500,000 15,000,000 140,000,000 NMENT TOTALS 433,545,200 140,000,000 573,545,200 1,147,230,240	93,651,062 34,343,992 327,003,560 880,000 83,714,950 7,500,000 7,500,000 7,500,000 7,500,000 15,000,000 15,000,000 140,000,000 441,598,510 140,000,000 581,598,510
3010/105300 <u>3940/130000</u> 9000/190300 3010/105200 9000/190700 6250/130000 9000/192500 3940/120000 9000/192600 3940/120000 3940/120000 4000/158160	Ded Motor Vehicle Highway Account         Ded Gasoline and Special Fuel Tax         Totals         County Engineers         Ded Motor Vehicle Highway Account         Local Road and Street Fund Distributions         Ded Primary Highway Road and Streets         Special Distribution/HRS Formula         Ded Gasoline and Special Fuel Tax         Ded Gasoline and Special Fuel Tax         Totals         Special Distribution/MVH Formula         Ded Gasoline and Special Fuel Tax         Totals         Special Distribution/MVH Formula         Ded Gasoline and Special Fuel Tax         Totals         Special Distribution/MVH Formula         Ded Gasoline and Special Fuel Tax         Totals         Special Distribution/MVH Formula         Ded Gasoline and Special Fuel Tax         Totals         Federal Aid to Local Units         Fed State Highway         DISTRIBUTIONS TO LOCAL UNITS OF GOVER         Dedicated Funds         Federal Funds         Totals         Totals         Totals         Totals         Totals	91,814,953 33,669,993 320,591,720 880,000 82,073,480 7,500,000 7,500,000 7,500,000 7,500,000 7,500,000 15,000,000 140,000,000 NMENT TOTALS 433,545,200 140,000,000 573,545,200	93,651,062 34,343,992 327,003,560 880,000 83,714,950 7,500,000 7,500,000 7,500,000 7,500,000 15,000,000 15,000,000 140,000,000 441,598,510 140,000,000

V-3

#### TRANSPORTATION

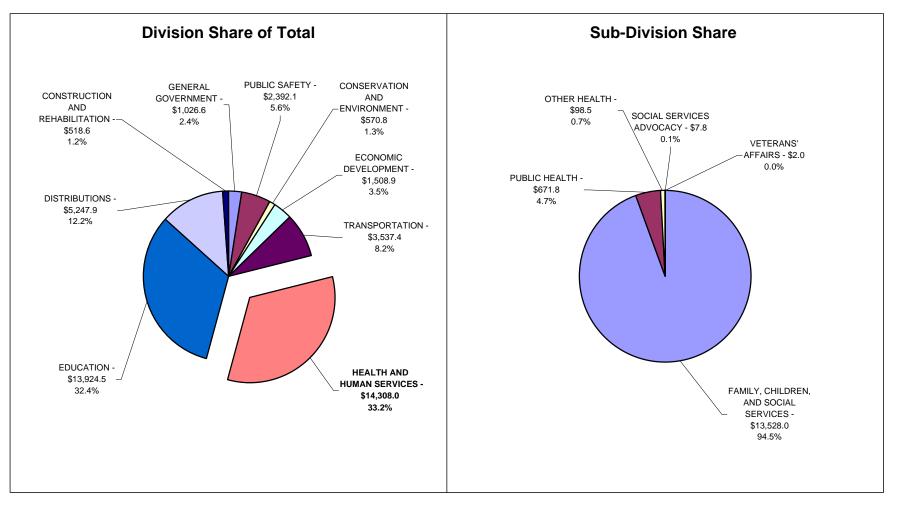
Account Number State Agency Appropriation Name

Appropriations FY 2005-2<u>006</u> <u>FY 2006-2007</u>

(This page intentionally left blank.)

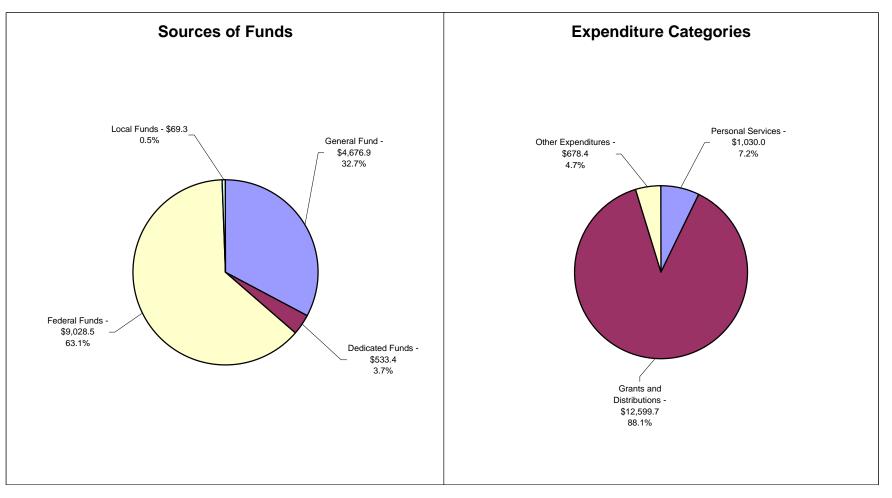
# VI — HEALTH & HUMAN SERVICES

State of Indiana - Recommended Expenditures Health and Human Services



Sector Values in Millions of Dollars Source: Indiana State Budget Agency

State of Indiana - Recommended Expenditures Health and Human Services



Sector Values in Millions of Dollars Source: Indiana State Budget Agency

HEALTH AND	HUMAN	SERVICES

Account	State Agency	Appropriations	
Number	Appropriation Name	FY 2005-2006	FY 2006-2007

### FAMILY, CHILDREN, AND SOCIAL SERVICES

## Family and Social Services Administration

	FSSA Administration		
3560/170600	Family and Social Services Administration		
1000/105200	Gen Family & Social Services Administration	13,816,018	13,823,693
	Fed Welfare - Work Incentive	15,595,551	15,604,119
	Totals	29,411,569	29,427,812
1000/479630	FSSA/Department of Health Institutional Contingency Fu	nd	
	Gen FSSA/Department of Health Institutional	1,000,000	1,000,000
1000/121790	Step Ahead		
	Gen Step Ahead	1,789,082	1,789,312
	FSSA Administration Totals		
	General Fund	16,605,100	16,613,005
	Federal Funds	15,595,551	15,604,119
	Totals	32,200,651	32,217,124
1000/105160	<b>Office of Medicaid Policy and Planning</b> Office of Medicaid Policy and Planning - Administration		
	Gen Office of Medicaid Policy and Planning -	5,458,790	5,462,653

3530/185600	Medicaid - Current Obligations		
1000/109240	Gen Medicaid - Current Obligations	1,397,100,000	1,467,000,000
2900/180000	Ded Hospital Care for the Indigent	21,700,000	21,700,000
	Fed Medicaid - Current Obligations	3,034,353,772	3,117,375,000
	Loc Medicaid - Current Obligations	27,000,000	28,700,000
1000/101970	Tfr Residential Services for Developmentally	106,400,000	116,700,000
1000/104130	Tfr Day Services - Developmentally Disabled	7,400,000	7,400,000
1000/104250	Tfr Evansville State Hospital	7,140,000	7,390,000
1000/104300	Tfr Madison State Hospital	7,140,000	7,390,000
1000/104350	Tfr Logansport State Hospital	7,140,000	7,390,000
1000/104400	Tfr Richmond State Hospital	7,140,000	7,240,000
1000/104500	Tfr Larue Carter Memorial Hospital	7,140,000	7,390,000
1000/109040	Tfr Distribution for Tuition Support	3,800,000	4,400,000
1000/121490	Tfr C.H.O.I.C.E. In-Home Services	6,700,000	7,000,000
2400/150000	Tfr Medical Assistance to Wards	14,100,000	14,200,000
2900/180000	Tfr Hospital Care for the Indigent	21,700,000	21,700,000
3280/141000	Tfr Mental Health Centers	115,600,000	124,200,000
3530/124400	Tfr Children's Health Insurance Program - As	28,300,000	31,700,000
	Totals	4,819,853,772	4,998,875,000
3550/170000	Medicaid Administration		
1000/109240	Gen Medicaid - Current Obligations	49,500,000	49,500,000
	Fed Welfare - Medicaid Administration	143,485,000	143,485,000
	Totals	192,985,000	192,985,000

Account	State Agency	Appropri	ations
Number	Appropriation Name	FY 2005-2006	FY 2006-2007
1000/105090	Medicaid Disability Eligibility Exams		
	Gen Medicaid Disability Eligibility Exams	3,195,000	3,195,000
3550/120000	Children's Health Insurance Program - Administration		
6330/100200	Ded Tobacco Master Settlement Agreement	1,335,718	1,335,718
	Fed Welfare - Medicaid Administration	3,801,657	3,801,771
	Totals	5,137,375	5,137,489
3530/124400	Children's Health Insurance Program - Assistance		
6330/100200	Ded Tobacco Master Settlement Agreement	28,600,000	32,500,000
	Fed Children's Health Insurance Program - As	81,633,786	92,934,194
	Totals	110,233,786	125,434,194
2900/180000	Hospital Care for the Indigent		
	Ded Hospital Care for the Indigent	56,900,000	56,900,000
	Office of Medicaid Policy and Planning Totals		
	General Fund	1,455,253,790	1,525,157,653
	Dedicated Funds	108,535,718	112,435,718
	Federal Funds	3,263,274,215	3,357,595,965
	Local Funds	27,000,000	28,700,000
	Totals	4,854,063,723	5,023,889,336

## **Division of Mental Health and Addictions**

#### **Mental Health**

3280/142000	Mental Health Administration		
1000/109600	Tfr Mental Health Administration	2,423,776	2,423,776
3230/141400	Tfr Gamblers' Assistance	158,617	158,723
6000/119200	Tfr DMHA Disaster Relief Grants	57,224	57,224
6000/139100	Tfr Substance Abuse, Prevention and Treatmen	991,348	992,013
6000/139200	Tfr Mental Health Services Block Grant	391,650	393,542
6000/156700	Tfr Methadone Diversion Control Oversight (M	23,525	23,525
	Totals	4,046,140	4,048,803
1000/124080	Quality Assurance/Research		
	Gen Quality Assurance/Research	884,304	884,304
6000/163300	Fed MHFR - Outreach Administration	170,000	170,000
	Totals	1,054,304	1,054,304
1000/109600	Mental Health Administration		
	Gen Mental Health Administration	2,365,294	2,365,294
6000/108300	Mental Illness (MI) DIG		
	Fed Mental Illness (MI) DIG	152,474	152,474
6000/163400	Olmstead Mental Health Grant		
	Fed Olmstead Mental Health Grant	12,514	12,514
6000/156700	Methadone Diversion Control Oversight (MDCO) Program		
	Ded Methadone Diversion Control Oversight (M	26,269	26,269
6000/188400	Mental Health Services for the Homeless (PATH)		
	Fed Mental Health Services for the Homeless	768,000	768,000
6000/163300	MHFR - Outreach Administration		
	Fed MHFR - Outreach Administration	26,505,023	26,505,056

Account	State Agency	Appropria	ations
Number	Appropriation Name	FY 2005-2006	FY 2006-2007
1000/124090	Seriously Emotionally Disturbed		
	Gen Seriously Emotionally Disturbed	16,469,493	16,469,493
3280/141000	Seriously Mentally III		
1000/109430	Gen Serious Mentally III (State Approp.)	93,862,579	93,862,579
	Ded Mental Health Centers	4,445,000	4,445,000
	Totals	98,307,579	98,307,579
6000/119100	Shelter Plus Care		
	Fed Shelter Plus Care	410,000	410,000
6000/139200	Mental Health Services Block Grant		
	Fed Mental Health Services Block Grant	8,272,877	8,272,877
6000/141200	Illness Management Recovery		
	Fed Illness Management Recovery	275,000	275,000
6000/188800	Child Mental Health Initiative for Northwest Indiana		
	Fed Child Mental Health Initiative for North	2,915,748	2,915,748
6330/102100	Community Mental Health Centers		
6330/100100	Ded Tobacco Master Settlement Agreement	2,000,000	2,000,000
	General Fund	113,581,670	113,581,670
	Dedicated Funds	6,471,269	6,471,269
	Federal Funds	39,481,636	39,481,669
	Totals	159,534,575	159,534,608
	Addiction Services		
3230/141300	Prevention		
3230/141200	Ded Gamblers' Assistance	2,946,936	2,946,936
1000/124130	Substance Abuse Treatment		
	Gen Substance Abuse Treatment	5,006,000	5,006,000
3230/141400	Tfr Gamblers' Assistance	400,000	400,000
	Totals	5,406,000	5,406,000
3230/141400	Gamblers' Assistance		
3230/141200	Ded Gamblers' Assistance	4,250,000	4,250,000
6000/116000	Substance Abuse (SA) DIG		
	Fed Substance Abuse (SA) DIG	100,000	100,000
6000/119200	DMHA Disaster Relief Grants		
	Fed DMHA Disaster Relief Grants	280,193	280,193
6000/139100	Substance Abuse, Prevention and Treatment Block Gran	t	
	Fed Substance Abuse, Prevention and Treatmen	33,153,648	33,153,648
6000/143700	DASIS		
	Fed DASIS	233,482	233,482
6000/167100	Drug-Free Schools & Community		
	Fed Drug-Free Schools & Community	1,498,260	1,498,260
6000/180400	DMHA Youth Tobacco Reduction Support Program		
3230/141400	Ded Gamblers' Assistance	54,000	54,000

Account	State Agency	Appropriations	
Number	Appropriation Name	FY 2005-2006	FY 2006-2007
	Addiction Services Totals		
	General Fund	5,006,000	5,006,000
	Dedicated Funds	7,250,936	7,250,936
	Federal Funds	35,265,583	35,265,583
	Totals	47,522,519	47,522,519
	State Facilities		
	Evansville Psychiatric Children's Center		
1000/104150	Evansville Psychiatric Children's Center		
3890/122000	Fed Mental Health	2,120,371	2,121,556
3530/185600	Tfr Medicaid - Current Obligations	1,299,580	1,300,306
	Totals	3,419,951	3,421,862
6000/178600	EPCC Federal School Lunch		
	Fed EPCC Federal School Lunch	20,376	20,376
	Evansville Psychiatric Children's Center Totals		
	Federal Funds	2,140,747	2,141,932
1000/104250	Evansville State Hospital		
	Gen Evansville State Hospital	22,395,551	22,407,654
3890/142500	Ded Mental Health	1,235,014	1,235,682
3890/122000	Fed Mental Health	5,362,558	5,365,457
3530/185600	Tfr Medicaid - Current Obligations	3,282,537	3,284,311
	Totals	32,275,660	32,293,104
	Larue Carter Memorial Hospital		
1000/104500	Larue Carter Memorial Hospital		
	Gen Larue Carter Memorial Hospital	18,887,386	18,895,892
3890/145000	Ded Mental Health	443,622	443,822
3890/122000	Fed Mental Health	5,101,658	5,103,957
3530/185600	Tfr Medicaid - Current Obligations	3,105,358	3,106,757
	Totals	27,538,024	27,550,428
6000/178900	Larue Carter Federal School Lunch		
	Fed Larue Carter Federal School Lunch	52,635	52,635
	Larue Carter Memorial Hospital Totals		
	General Fund	18,887,386	18,895,892
	Dedicated Funds	443,622	443,822
	Federal Funds	5,154,293	5,156,592
	Totals	24,485,301	24,496,306
	Logansport State Hospital		
1000/104350	Logansport State Hospital		
	Gen Logansport State Hospital	38,746,342	38,765,733
3890/143500	Ded Mental Health	1,764,662	1,765,546
3890/122000	Fed Mental Health	6,799,136	6,802,539
3530/185600	Tfr Medicaid - Current Obligations	4,204,045	4,206,148
	Totals		51,539,966

#### VI-4

Account	State Agency	Appropria	Appropriations	
Number	Appropriation Name	FY 2005-2006	FY 2006-2007	
1000/104390	Farm Revenue			
	Ded Farm Revenue	53,857	53,857	
	Logansport State Hospital Totals			
	General Fund	38,746,342	38,765,733	
	Dedicated Funds	1,818,519	1,819,403	
	Federal Funds	6,799,136	6,802,539	
	Totals	47,363,997	47,387,675	
1000/104300	Madison State Hospital			
	Gen Madison State Hospital	20,947,363	20,959,654	
3890/143000	Ded Mental Health	811,461	811,937	
3890/122000	Fed Mental Health	5,019,036	5,021,981	
3530/185600	Tfr Medicaid - Current Obligations	3,065,518	3,067,316	
	 Totals	29,843,378	29,860,888	
1000/104400	Richmond State Hospital			
1000/104400	Gen Richmond State Hospital	30,590,520	30,605,663	
3890/144000	Ded Mental Health	876,500	876,934	
3890/122000	Fed Mental Health	2,921,669	2,923,115	
	Tfr Medicaid - Current Obligations	1,826,044	1,826,948	
3530/185600	Totals	36,214,733	36,232,660	
	State Facilities, Other			
1000/101110				
1000/124140	Patient Payroll	216 900	216 900	
	Gen Patient Payroll	316,800	316,800	
	State Facilities Totals	404 000 000	101 051 000	
	General Fund Dedicated Funds	131,883,962 5,185,116	131,951,396 5,187,778	
	Federal Funds	27,397,439	27,411,616	
	Totals		164,550,790	
	Division of Mental Health and Addictions Totals		104,000,700	
	General Fund	250,471,632	250,539,066	
	Dedicated Funds	18,907,321	18,909,983	
	Federal Funds	102,144,658	102,158,868	
	Totals	371,523,611	371,607,917	
	Division of Family Resources			
1000/105000	Division of Family Resources Administration			
1000/100000	Gen Division of Family Resources Administration	5,625,078	5,630,796	
3500/186200	Tfr Welfare Federal Assistance	3,000,000	3,000,000	
3500/186300				
	IUUIS	8,625,078	8,630,796	

Account Number	State Agency Appropriation Name	Appropria FY 2005-2006	ations FY 2006-2007
2100/170000	State Welfare - County Administration		
1000/101920	Gen Div. of Family & Children Local Office A	49,501,684	49,501,684
1000,101020	Fed County Welfare Administration	62,453,813	62,574,001
3500/186300	Tfr Welfare Federal Assistance	8,286,533	8,286,533
6000/114400	Tfr Over Issuance of Food Stamps	500,000	500,000
	Totals	120,742,030	120,862,218
1000/101520	Commission on the Social Status of Black Males		
	Gen Commission on the Social Status of Black	131,628	131,711
2100/110900	Indiana Client Eligibility System (ICES)		
1000/105080	Gen Information Systems-Technology (State Ap	7,007,662	7,007,662
	Fed County Welfare Administration	8,672,684	8,673,508
	Totals	15,680,346	15,681,170
3510/110000	Central Reimbursement		
	Fed Title IV-D OASI Act	63,729,758	63,729,758
3510/120000	Central Reimbursement Office Program Administration	1	
1000/105030	Gen Prevention Services-Children (State Appr	6,399,705	6,399,705
	Fed Title IV-D OASI Act	612,375	612,375
1000/101980	Tfr Developmental Disability Client Services	1,250,000	1,250,000
	Totals	8,262,080	8,262,080
2700/150000	Child Care Licensing Fund		
	Ded Child Care	100,000	100,000
3510/150300	Electronic Benefit Transfer Program		
1000/105080	Gen Information Systems-Technology (State Ap	1,800,766	1,800,766
	Fed Title IV-D OASI Act	2,701,150	2,701,150
	Totals	4,501,916	4,501,916
2250/150000	IMPACT Program		
1000/121470	Gen IMPACT Program	2,449,580	2,449,683
	Fed Impact	6,530,515	6,530,618
	Totals	8,980,095	8,980,301
3560/170300	IMPACT - TANF		
1000/121480	Gen Education & Training (State Approp.)	5,768,527	5,768,672
	Fed Welfare - Work Incentive	11,600,865	11,601,010
	Totals	17,369,392	17,369,682
3500/185200	Temporary Assistance to Needy Families (TANF)		
1000/109080	Gen Public Assistance - Aid to Dependent Chi	40,457,943	40,457,943
	Fed Welfare Federal Assistance	136,844,012	136,844,012
3510/151100	Tfr Title IV-D OASI Act	3,500,000	3,500,000
	Totals	180,801,955	180,801,955
3500/185500	Temporary Assistance for Needy Families - Administra Fed Welfare Federal Assistance	tion 23,894,577	23,894,577
3500/186200	Child Care & Development Fund	-,	.,,
1000/108550	Gen Child Care Services (State Approp.)	35,056,200	35,056,200
1000, 100000	Fed Welfare Federal Assistance	138,945,485	138,945,485
		174,001,685	174,001,685
3500/186500	CCDF Administration Fund	,001,000	,501,000
	Fed Welfare Federal Assistance	14,920,177	14,922,361

Account Number	State Agency Appropriation Name	Appropria	
		FY 2005-2006	FY 2006-2007
3630/150800	Headstart		
	Fed Welfare - Child Services	177,407	177,471
1000/121790	Tfr Step Ahead	59,136	59,157
	Totals	236,543	236,628
6000/102700	CSBG - Community Services Block Grant		
	Fed CSBG - Community Services Block Grant	9,302,489	9,302,684
6000/102900	Food Assistance Program		
1000/122890	Gen Food Assistance (State Approp.)	145,506	145,506
	Fed Food Assistance Program	851,563	851,634
	Totals	997,069	997,140
6000/104100	Department of Energy Weatherization Assistance F	=	
	Fed Department of Energy Weatherization Assi	6,035,158	6,035,275
6360/100100	Housing Assistance Program		
	Fed H.A.P. Community Services Agency	20,858,673	20,859,099
3320/102000	Domestic Violence Prevention and Treatment		
1000/101770	Gen Domestic Violence Prevention & Treatment	1,000,000	1,000,000
	Ded Domestic Violence Prevention & Treatment	1,000,000	1,000,000
	Totals	2,000,000	2,000,000
2160/149700	School Age Child Care Project Fund		
1000/108550	Gen Child Care Services (State Approp.)	550,000	550,000
3560/170100	Sexual Offense Services		
	Fed Welfare - Work Incentive	148,899	148,899
6000/106400	Department of Energy Training & Technical Assista	ance Grant	
	Fed Department of Energy Training & Technica	545,041	545,041
6000/108700	Federal Family Violence		
	Fed Federal Family Violence	1,778,929	1,778,929
6000/114100	Emergency Shelter Program		
	Fed Emergency Shelter Program	1,868,684	1,868,716
6000/102700	Tfr CSBG - Community Services Block Grant	24,000	24,000
	Totals	1,892,684	1,892,716
6000/115700	Consolidated Outreach Program		
3520/102000	Tfr Title XX	129,122	129,122
3780/152600	Tfr Emergency Special Education Act (ESEA)	30,000	30,000
6000/102700	Tfr CSBG - Community Services Block Grant	40,878	40,878
6710/151000	Tfr Employment Security Administration	30,000	30,000
0710/131000	Totals		230,000
6000/118400	Federal Early Intervention	200,000	200,000
0000/110400	Fed Federal Early Intervention	8,705,607	8,705,938
6000/131000	-		0,700,900
0000/131000	LIHEAP - Low Income Home Energy Assistance Pr	-	10 700 176
	Fed LIHEAP - Low Income Home Energy Assistan	48,722,024	48,722,176
	Division of Family Resources Totals	155 004 070	155 000 000
	General Fund Dedicated Funds	155,894,279 1,100,000	155,900,328
	Federal Funds	569,899,885	1,100,000 570,024,717
			510,024,111

Account	State Agency	Appropriat	
Number	Appropriation Name	FY 2005-2006	FY 2006-2007
	Division of Aging		
1000/105120	Room and Board Assistance (R-CAP)		
	Gen Room and Board Assistance (R-CAP)	11,421,472	11,421,472
1000/121490	C.H.O.I.C.E. In-Home Services		
	Gen C.H.O.I.C.E. In-Home Services	48,765,643	48,765,897
1000/104950	Older Hoosiers Act		
	Gen Older Hoosiers Act	1,842,109	1,842,109
1000/122740	Adult Protective Services		
	Gen Adult Protective Services	2,021,540	2,021,540
1000/122930	Adult Guardianship Services		
	Gen Adult Guardianship Services	491,863	491,892
6000/105600	Title V Employment Grant (Older Workers)		
1000/104970	Gen Aging & Disability Services (State Appro	6,436	6,436
	Fed Title V Employment Grant (Older Workers)	2,135,773	2,135,815
	Totals	2,142,209	2,142,251
6000/149100	Title III Administration Grant		
1000/104970	Gen Aging & Disability Services (State Appro	307,282	307,446
	Fed Title III Administration Grant	921,846	922,338
	Totals	1,229,128	1,229,784
6000/149300	Nutrition Services Incentive Program		
	Fed Nutrition Services Incentive Program	2,067,862	2,067,862
6000/149800	HHS Title III B Area Administration Grants		
	Fed HHS Title III B Area Administration Gran	17,296,512	17,296,512
6000/182000	Ombudsman		
1000/104970	Gen Aging & Disability Services (State Appro	305,226	305,226
	Fed Ombudsman	362,980	363,027
	Totals	668,206	668,253
	Division of Aging Totals		
	General Fund	65,161,571	65,162,018
	Federal Funds	22,784,973	22,785,554
	Totals	87,946,544	87,947,572
	Division of Disability and Rehabilitation Service	es	
1000/108600	Division of Disability, Aging, and Rehabilitative Ser	vices Administration	
6330/100100	Ded Tobacco Master Settlement Agreement	3,012,462	3,012,462
1000/122870	Office of Deaf and Hearing Impaired Gen Office of Deaf and Hearing Impaired	496,432	496,631
3720/172700	Residential Services - Case Management		
1000/101280	Gen Developmental Disability Client Services	4,436,985	4,436,985
6330/100100	Ded Tobacco Master Settlement Agreement	2,050,626	2,050,626
	Fed Vocational Rehabilitation	2,649,869	2,655,393
	Totals	9,137,480	9,143,004
3720/172300	Vocational Rehabilitation Services		
1000/109070	Gen Vocational Rehabilitation (State Approp.	17,573,775	17,576,182
	Fed Vocational Rehabilitation	64,932,211	64,941,105
	Totals	82,505,986	82,517,287

Account Number	State Agency Appropriation Name	Appropriat	
		FY 2005-2006	FY 2006-2007
3720/172400	Aid to Independent Living		
1000/121510	Gen Independent Living (State Approp.)	22,008	22,008
	Fed Vocational Rehabilitation	198,072	198,072
	Totals	220,080	220,080
3760/172400	Disability Determination Division		
	Fed Disability Determination Division	30,299,939	30,311,558
6000/112300	ATTAIN Project		
	Fed ATTAIN Project	353,686	353,686
6140/182500	Blind Vending Operations		
1000/122880	Gen Blind Vending (State Approp.)	129,879	129,905
	Ded Agency for the Blind - Donations	146,672	146,701
	Fed Agency for the Blind - Donations	1,039,813	1,040,014
	Totals	1,316,364	1,316,620
1000/124050	Developmental Disability Residential Facilities Council		
	Gen Developmental Disability Residential Fac	16,138	16,138
3730/155700	Office of Services for the Blind and Visually Impaired		
1000/109070	Gen Vocational Rehabilitation (State Approp.	328,943	328,943
	Fed Agency for the Blind	1,183,841	1,184,665
	Totals	1,512,784	1,513,608
3760/172500	Employee Training		
1000/109070	Gen Vocational Rehabilitation (State Approp.	6,112	6,112
	Fed Disability Determination Division	55,008	55,008
	Totals	61,120	61,120
6000/108900	Medicaid Waiver		
1000/104970	Gen Aging & Disability Services (State Appro	316,333	316,390
	Fed Medicaid Waiver	632,666	632,780
1000/121490	Tfr C.H.O.I.C.E. In-Home Services	316,333	316,390
	Totals	1,265,332	1,265,560
6000/113700	VR Systems Change Project		
	Fed VR Systems Change Project	542,387	542,387
6000/143200	Independent Living for the Blind Elderly		
	Fed Independent Living for the Blind Elderly	619,557	619,557
6000/165400	Tfr SSA/VR	68,838	68,838
	Totals	688,395	688,395
6000/155500	OBRA/PASSARR		
1000/104970	Gen Aging & Disability Services (State Appro	90,212	90,268
	Fed OBRA/PASSARR	270,636	270,804
	Totals	360,848	361,072
6000/155800	Supported Employment		
	Fed Supported Employment	747,208	747,208
6000/165400	SSA/VR		
	Fed SSA/VR	349,632	349,632
6000/172400	Vocational Rehabilitation Local Projects		
	Fed Vocational Rehabilitation Local Projects	989,101	989,101
	Loc Vocational Rehabilitation Local Projects	267,698	267,698
	Totals	1,256,799	1,256,799

Account Number	State Agency Appropriation Name	Appropri	
		FY 2005-2006	FY 2006-2007
6000/119500	Bureau of Quality Improvement Services - BQIS		
1000/101280	Gen Developmental Disability Client Services	1,919,027	1,919,027
	Fed Bureau of Quality Improvement Services -	674,252	675,750
	Totals	2,593,279	2,594,777
1000/104130	Day Services - Developmentally Disabled		
	Gen Day Services - Developmentally Disabled	22,976,381	22,976,381
1000/104140	Diagnosis and Evaluation		
	Gen Diagnosis and Evaluation	930,788	930,788
1000/121460	Supported Employment		
	Gen Supported Employment	3,117,498	3,117,498
1000/124110	Epilepsy Program	0,111,100	0,111,100
1000/124110	Gen Epilepsy Program	460,954	460,954
1000/124190		400,334	400,334
1000/124190	Family Subsidy Program	1 004 700	1 004 700
4000/404070	Gen Family Subsidy Program	1,004,700	1,004,700
1000/101970	Residential Services for Developmentally Disabled Pers		107 007 077
	Gen Residential Services for Developmentally	91,749,831	107,967,677
6330/100100	Ded Tobacco Master Settlement Agreement	22,300,000	22,300,000
	Totals	114,049,831	130,267,677
	Division of Disability and Rehabilitation Services Totals		
	General Fund	145,575,996	161,796,587
	Dedicated Funds	27,509,760	27,509,789
	Federal Funds	105,537,878	105,566,720
	Local Funds	267,698	267,698
	Totals	278,891,332	295,140,794
	Developmental Center		
1000/104650	Fort Wayne State Developmental Center		
	Gen Fort Wayne State Developmental Center	359,900	359,900
3890/146500	Ded Mental Health	1,838,145	1,839,050
3530/185600	Tfr Medicaid - Current Obligations	63,809,902	63,841,302
	Totals	66,007,947	66,040,252
	Division of Disability and Rehabilitation Services Totals		
	General Fund	145,935,896	162,156,487
	Dedicated Funds	29,347,905	29,348,839
	Federal Funds	105,537,878	105,566,720
	Local Funds	267,698	267,698
	Totals	281,089,377	297,339,744
	Family and Social Services Administration Totals		
	General Fund	2,089,322,268	2,175,528,557
	Dedicated Funds	157,890,944	161,794,540
	Federal Funds	4,079,237,160	4,173,735,943
	Local Funds	27,267,698	28,967,698
			· · · · · · · · · · · · · · · · · · ·

#### VI-11

Account	State Agency Appropriat		ations	
Number	Appropriation Name	FY 2005-2006	FY 2006-2007	
	Department of Child Services			
1000/105300	Department of Child Services - State Administration Gen Department of Child Services - State Adm	985,528	985,528	
1000/101990	Department of Child Services - County Administration			
	Gen Department of Child Services - County Ad	62,160,531	70,080,537	
2100/170000	Fed County Welfare Administration	17,126,640	17,126,640	
3500/186300	Tfr Welfare Federal Assistance	7,777,451	7,777,451	
3520/102000	Tfr Title XX	8,070,714	8,070,714	
	Totals	95,135,336	103,055,336	
3500/180000	Special Needs Adoption II			
1000/129030	Gen Adoption Services (State Approp.)	676,905	677,068	
	Fed Welfare Federal Assistance	679,550	679,714	
	Totals	1,356,455	1,356,782	
3500/185700	Foster Care			
	Fed Welfare Federal Assistance	33,036,006	33,036,006	
3500/185900	Adoption Assistance			
1000/129030	Gen Adoption Services (State Approp.)	7,954,083	7,954,083	
	Fed Welfare Federal Assistance	25,594,936	25,594,936	
3520/150000	Tfr Title XX	1,470,239	1,470,239	
	Totals	35,019,258	35,019,258	
3500/186100	Kids First Trust			
	Ded Welfare Federal Assistance	2,680,423	2,680,423	
3500/186300	Child Welfare Services State Grants	, , -	, , .	
1000/216070	Gen Welfare Property Tax Replacement	10,698,884	10,698,884	
1000/210010	Ded Welfare Federal Assistance	6,275,000	6,275,000	
	Totals	16,973,884	16,973,884	
3510/150000	Title IV-D of the Federal Social Security Act (State Matc		-,,	
1000/105110	Gen Child Support Administration (State Appr	3,969,158	3,971,838	
1000,100110	Fed Title IV-D OASI Act	30,201,597	30,201,597	
	Totals	34,170,755	34,173,435	
6330/101900	Independent Living Transitional Services	,,	- , ,	
6330/100100	Ded Tobacco Master Settlement Agreement	1,000,000	1,000,000	
1000/120360	Youth Service Bureau	.,,	.,,	
1000/120300	Gen Youth Service Bureau	1,250,000	1 250 000	
1000/101010		1,250,000	1,250,000	
1000/121610	Project Safeplace	125 000	125.000	
0540/450500	Gen Project Safeplace	125,000	125,000	
3510/150500	Indiana Support Enforcement Tracking (ISETS)	4 007 500	4 007 740	
1000/105080	Gen Information Systems-Technology (State Ap	4,067,520	4,067,718	
	Fed Title IV-D OASI Act	7,895,774	7,896,161	
	Totals	11,963,294	11,963,879	
3630/150100	Title IV-B Child Welfare Administration			
1000/105170	Gen Child Welfare Administration (State Appr	484,286	484,560	
	Fed Welfare - Child Services	1,467,529	1,468,360	
	Totals	1,951,815	1,952,920	

#### VI-12

Account	State Agency	Appropriations	
Number	Appropriation Name	FY 2005-2006	FY 2006-2007
3630/150500	Independent Living Program		
	Fed Welfare - Child Services	2,908,995	2,908,995
3520/150000	Tfr Title XX	181,071	181,071
	Totals	3,090,066	3,090,066
3630/150600	Child Welfare Assistance		
	Fed Welfare - Child Services	4,997,671	4,997,671
3520/102000	Tfr Title XX	1,077,608	1,077,608
3520/150000	Tfr Title XX	1,366,951	1,366,951
	Totals	7,442,230	7,442,230
3630/150700	Non-Recurring Adoption Assistance		
1000/129030	Gen Adoption Services (State Approp.)	625,000	625,000
	Fed Welfare - Child Services	625,000	625,000
	Totals	1,250,000	1,250,000
3630/151000	Child Protection Automation Project (ICWIS)		
1000/105080	Gen Information Systems-Technology (State Ap	5,260,522	5,260,550
	Fed Welfare - Child Services	2,550,200	2,550,214
	Totals	7,810,722	7,810,764
6000/121100	Community-Based Family Resource & Support		
	Fed Community-Based Family Resource & Suppor	776,922	776,922
6000/127100	Child Welfare IV-B Part II		
	Fed Child Welfare IV-B Part II	7,215,476	7,215,476
6000/162100	Child Welfare Training		
1000/101300	Gen State Supplement to SSBG	1,106,281	1,106,281
	Fed Child Welfare Training	2,211,541	2,211,541
3500/186300	Tfr Welfare Federal Assistance	104,171	104,171
3520/150000	Tfr Title XX	287,530	287,530
	Totals	3,709,523	3,709,523
6000/185400	Healthy Families Indiana		
1000/102060	Gen Healthy Families Indiana	6,223,086	6,223,086
1000/104000	Tfr Department of Health - Administration	50,000	50,000
3280/141000	Tfr Mental Health Centers	300,000	300,000
3500/185200	Tfr Welfare Federal Assistance	32,641,870	32,641,870
3520/102000	Tfr Title XX	115,930	116,008
3520/150000	Tfr Title XX	436,227	436,227
0020,100000	Totals	39,767,113	39,767,191
6000/185700	Emergency Assistance	,,	,, ,
3500/185200	Tfr Welfare Federal Assistance	8,479,500	8,479,500
3300/103200		0, 11 0,000	0,0,000
0500/400000	Social Services Block Grant (SSBG)		
3520/102000	SSBG - Division of Family & Children, Family Protection		E E 10 10 1
1000/101300	Gen State Supplement to SSBG	5,515,999	5,516,161
	Fed_Title XX	9,110,965	9,111,044
	Totals	14,626,964	14,627,205
3520/140000	SSBG - State Dept. of Health		
1000/101300	Gen State Supplement to SSBG	296,504	296,504
	Fed_Title XX	206,667	206,667
	Totals	503,171	503,171

HEALTH AN	D HUMAN	SERVICES
-----------	---------	----------

Account Number	State Agency Appropriation Name	Appropri FY 2005-2006	ations FY 2006-2007
3520/141000	SSBG - Division of Mental Health		
3320/141000	Fed Title XX	5,175,272	5,175,272
2520/140700			5,175,272
3520/149700	SSBG - Division of Disability, Aging & Rehabilitative Se	1,030,877	1 020 977
1000/101300	Gen State Supplement to SSBG		1,030,877
	Fed Title XX	23,289,202	23,289,202
1000/104130	Tfr Day Services - Developmentally Disabled	14,346,381	14,346,381
1000/121460	Tfr Supported Employment	3,117,498	3,117,498
6330/100100	Tfr Tobacco Master Settlement Agreement	4,000,000	4,000,000
	Totals	45,783,958	45,783,958
3520/150000	SSBG - Division of Family & Children, Child Welfare		
1000/101300	Gen State Supplement to SSBG	12,725,150	12,725,150
	Fed Title XX	551,388	551,388
	Totals	13,276,538	13,276,538
3520/161500	SSBG - Department of Correction		
1000/101300	Gen State Supplement to SSBG	1,295,350	1,295,350
1000/101300	Fed Title XX	1,119,558	1,119,558
	Totals	2,414,908	2,414,908
		2,414,300	2,414,500
	Social Services Block Grant (SSBG) Totals	00.000.000	20.004.042
	General Fund	20,863,880	20,864,042
	Federal Funds	39,453,052	39,453,131
		60,316,932	60,317,173
	Department of Child Services Totals		
	General Fund	126,450,664	134,374,169
	Dedicated Funds	9,955,423	9,955,423
	Federal Funds	176,740,889	176,742,364
	Totals	313,146,976	321,071,956
	FAMILY, CHILDREN, AND SOCIAL SERVICES TOTA		
	General Fund	2,215,772,932	2,309,902,726
	Dedicated Funds	167,846,367	171,749,963
	Federal Funds	4,255,978,049	4,350,478,307
	Local Funds	27,267,698	28,967,698
	Totals	6,666,865,046	6,861,098,694
	PUBLIC HEALTH		
	State Department of Health		
1000/104000	Department of Health - Administration		
6330/100100	Ded Tobacco Master Settlement Agreement	27,325,612	27,341,425
1000/104060	Cancer Registry	, ,	
		253 651	253 803
6330/100100	Ded Tobacco Master Settlement Agreement	253,651	253,803
1000/104180	Minority Health Initiative		
6330/100100	Ded Tobacco Master Settlement Agreement	2,091,224	2,091,224
1000/101650	Sickle Cell		
6330/100100	Ded Tobacco Master Settlement Agreement	232,500	232,500
1000/211600	Aid to County Tuberculosis Hospitals		
6330/100100	Ded Tobacco Master Settlement Agreement	107,397	107,397
5550/100100		101,001	,

Account	State Agency	Appropriat	ions
Number	Appropriation Name		FY 2006-2007
1000/214070	Medicare-Medicaid Certification		
	Gen Medicare-Medicaid Certification	6,132,535	6,136,279
	Fed Medicare-Medicaid Certification	6,330,061	6,333,533
	Tfr Medicare-Medicaid Certification	0	2,735
3540/170300	Tfr Title 191 Certification/MMIS	4,967,678	4,967,678
	Totals	17,430,274	17,440,225
1000/121600	AIDS Education		
6330/100100	Ded Tobacco Master Settlement Agreement	699,804	700,099
1000/108620	HIV/AIDS Services		
6330/100100	Ded Tobacco Master Settlement Agreement	2,325,004	2,325,004
1000/108630	Test for Drug Afflicted Babies		
6330/100100	Ded Tobacco Master Settlement Agreement	62,496	62,496
1000/121770	State Chronic Diseases		
6330/100100	Ded Tobacco Master Settlement Agreement	544,847	544,917
1000/129410	Women, Infants, and Children Supplement		
6330/100100	Ded Tobacco Master Settlement Agreement	176,700	176,700
1000/129420	Maternal and Child Health Supplement		
	Ded Tobacco Master Settlement Agreement	176,700	176,700
6330/100100	-	170,700	170,700
1000/101530	Cancer Education and Diagnosis - Breast Cancer	02.000	02.000
6330/100100	Ded Tobacco Master Settlement Agreement	93,000	93,000
1000/101570	Cancer Education and Diagnosis - Prostate Cancer		
6330/100100	Ded Tobacco Master Settlement Agreement	93,000	93,000
2060/140000	Adoption History		
	Ded Adoption History	187,354	187,472
2070/140000	Children with Special Health Care Needs		
1000/105140	Gen Children with Special Health Care Needs	5,808,756	5,809,042
	Loc Children with Speicial Health Care Needs	6,553,728	6,553,728
	Tfr Children with Speicial Health Care Needs	1,500,000	1,500,000
	Totals	13,862,484	13,862,770
2150/140000	Local Health Maintenance Fund		
6330/100100	Ded Tobacco Master Settlement Agreement	3,860,000	3,860,000
2170/140000	Newborn Screening Program		
	Ded Newborn Screening	1,224,126	1,224,387
3610/150600	Universal Newborn Hearing Screening		
	Fed U.S. Public Health Services	173,105	173,105
2190/140000	Indiana Health Care Professional Recruitment and Ref		
	Ded Indiana Medical and Nursing Grant	137,201	137,201
	Fed Indiana Medical and Nursing Grant	137,202	137,202
	Totals	274,403	274,403
2420/140000	Radon Gas Trust Fund		
	Ded Radon Gas Trust	14,701	14,701
	Birth Problems Registry		
2550/140000			10 115
2550/140000	Ded Birth Problems Registry	43,426	43,445
2550/140000 3610/103000	Birth Defects Surveillance Program		
3610/103000	Birth Defects Surveillance Program Fed U. S. Public Health Services	43,426 201,314	201,314
	Birth Defects Surveillance Program		

HEALTH AND HUMAN SERVICES
---------------------------

Account	State Agency	Appropria	itions
Number	Appropriation Name	FY 2005-2006	FY 2006-2007
3610/101500	Tobacco Use Prevention and Control Program		
	Fed U. S. Public Health Services	1,779,160	1,779,240
3610/103100	Bioterrorism Hospital Planning		
	Fed U. S. Public Health Services	10,282,000	10,282,402
3610/103200	Bioterrorism Preparedness & Response Supplemental		
0010,100200	Fed U. S. Public Health Services	26,892,490	26,895,713
3610/103300	Small Rural Hospital Improvement Grant Program	_0,00_,000	_0,000,110
	Fed U. S. Public Health Services	233,472	233,472
3610/103400	Genetics Implementation Grant	200,112	200,112
3010/103400	Fed U. S. Public Health Services	300,000	300,000
3610/103500	Addressing Asthma	000,000	300,000
3010/103300	Fed U. S. Public Health Services	275,096	275,096
3610/103600	Core Injury Surveillance	275,050	215,050
3010/103000	Fed U. S. Public Health Services	118,321	118,321
2040/402700		110,521	110,521
3610/103700	Minority HIV/AIDS Demonstration Program Fed U. S. Public Health Services	205 719	205 720
0040/400000		205,718	205,739
3610/103800	Childhood Asthma Fed. U. S. Public Health Services	50.000	50.000
0040/400000		50,000	50,000
3610/103900	Early Hearing Detection and Intervention	4 47 074	4 4 7 0 7 4
	Fed U. S. Public Health Services	147,371	147,371
3610/130300	Childhood Lead Poison Prevention		
	Fed U. S. Public Health Services	256,294	256,468
3610/130700	Rural Health		
	Fed U. S. Public Health Services	150,000	150,000
3610/130900	AIDS Care Coordination		
	Tfr U. S. Public Health Services	561,206	561,206
3610/131300	Breast & Cervical Cancer		
	Fed U. S. Public Health Services	2,560,948	2,561,220
3610/131600	Mammography Inspection Program		
	Fed U. S. Public Health Services	134,987	135,051
3610/131700	Federally Enhanced Cancer Registry		
	Fed U. S. Public Health Services	1,063,880	1,063,918
3610/132300	Primary Health Care Associate Services		
	Fed U.S. Public Health Services	140,993	141,030
3610/140300	Tuberculosis Cooperative Grant		
	Fed U. S. Public Health Services	1,013,136	1,013,181
3610/141300	Health Program for Refugees		
	Fed U.S. Public Health Services	72,116	72,116
3610/141600	Sexually Transmitted Diseases		
	Fed U. S. Public Health Services	2,569,380	2,569,480
3610/142200	Behavioral Risk Factor Surveillance		
	Fed U.S. Public Health Services	183,377	183,377
3610/142300	United States Public Health Service (USPHS) Intensive	Immunization G	Grant
	Fed U. S. Public Health Services	4,314,927	4,315,548
3610/142500	WIC Program Grant (Women, Infants, and Children)		·
	Fed U. S. Public Health Services	102,840,736	102,841,440
		, ,	. , -

Account Number	State Agency	Appropria	tions
	Appropriation Name	FY 2005-2006	FY 2006-2007
3610/142700	HIV Care Grant		
	Fed U.S. Public Health Services	11,411,963	11,412,219
3610/143000	Reducing the Burden of Arthritis		
	Fed U.S. Public Health Services	215,204	215,204
3610/143100	Cooperative Health Statistics System Grant		
	Fed U.S. Public Health Services	1,571,849	1,572,227
3610/144100	AIDS Prevention		
	Fed U.S. Public Health Services	2,718,087	2,718,549
3610/144400	Aids Surveillance		
	Fed U.S. Public Health Services	521,423	521,654
3610/145500	Prenatal Substance Use Prevention		
	Tfr U. S. Public Health Services	338,600	338,600
3610/145600	Health Program Demo Assessment		
	Fed U. S. Public Health Services	273,039	273,192
3610/146600	Special Projects - PH Block Grant		
	Fed U.S. Public Health Services	3,614,300	3,614,300
3610/146700	Data Integration Federal Grant		
	Fed U. S. Public Health Services	90,000	90,000
3610/147100	Diabetes Grant		
	Fed U. S. Public Health Services	319,126	319,198
3610/148100	HIV Substance Abuse Program		
	Fed U. S. Public Health Services	900,000	900,000
3610/149600	Abstinence Education Block Grant		
	Fed U.S. Public Health Services	965,591	965,591
3610/153300	Rape Prevention & Education		
	Fed U.S. Public Health Services	883,210	883,210
3610/149900	Epidemiology and Lab Capacity of Infectious Diseases		
	Fed U. S. Public Health Services	756,401	756,401
3610/154300	Comprehensive Cancer Control		
	Fed U.S. Public Health Services	125,000	125,000
3610/154600	Early Childhood Comprehensive System Planning		
	Fed U.S. Public Health Services	100,000	100,000
3610/154700	Children's Oral Healthcare Access Program		
	Fed U.S. Public Health Services	100,000	100,000
3620/141600	Maternal and Child Health Block Grant		
	Fed Maternal Child Health Services	18,187,475	18,190,776
1000/108510	Project RESPECT		
	Gen Project RESPECT	596,280	596,280
1000/101010	Donated Dental Services		
	Gen Donated Dental Services	46,500	46,500
5350/140000	Water Sample Mail Expense Rotary		
	Ded Sexual Assault Victims Assistance	30,716	30,716
5350/186600	Sexual Assault Victims Assistance Fund		
	Ded Sexual Assault Victims Assistance	30,242	30,242
1000/100970	Office of Women's Health		
	Gen Office of Women's Health	159,599	159,599

	State Agency	Appropriations	
Number	Appropriation Name	FY 2005-2006	FY 2006-2007
6330/100700	Community Health Centers		
	Ded Tobacco Master Settlement Agreement	15,003,071	15,003,197
6330/101000	Tobacco Health Programs		
	Ded Tobacco Master Settlement Agreement	2,461,400	2,461,400
6330/100500	Local Health Department Account		
	Ded Tobacco Master Settlement Agreement	3,000,000	3,000,000
6330/101400	Minority Epidemiology		
	Ded Tobacco Master Settlement Agreement	500,000	500,000
6330/101200	Prenatal Substance Use & Prevention		
	Ded Tobacco Master Settlement Agreement	150,000	150,000
3610/101700	RHFP/Critical Access Hospitals		
	Fed U. S. Public Health Services	527,000	527,000
	State Department of Health Totals		· · · · ·
	General Fund	12,743,670	12,747,700
	Dedicated Funds	60,906,620	60,923,497
	Federal Funds	205,705,752	205,719,858
	Local Funds	6,553,728	6,553,728
	Totals	285,909,770	285,944,783
	Special Institutions		
	· Silvercrest Children's Development Center		
1000/104800			
1000/104800	Silvercrest Children's Development Center Silvercrest Children's Development Center Gen Silvercrest Children's Development Cente	8,396,941	8,402,442
1000/104800 6000/100700	Silvercrest Children's Development Center Silvercrest Children's Development Center Gen Silvercrest Children's Development Cente ESEA Chapter I Grant		
	Silvercrest Children's Development Center Silvercrest Children's Development Center Gen Silvercrest Children's Development Cente ESEA Chapter I Grant Fed ESEA Chapter I Grant	8,396,941 49,640	8,402,442 49,640
	Silvercrest Children's Development Center Silvercrest Children's Development Center Gen Silvercrest Children's Development Cente ESEA Chapter I Grant Fed ESEA Chapter I Grant Special Education		
6000/100700	Silvercrest Children's Development Center Silvercrest Children's Development Center Gen Silvercrest Children's Development Cente ESEA Chapter I Grant Fed ESEA Chapter I Grant Special Education Fed Special Education		
6000/100700	Silvercrest Children's Development Center Silvercrest Children's Development Center Gen Silvercrest Children's Development Cente ESEA Chapter I Grant Fed ESEA Chapter I Grant Special Education Fed Special Education Silvercrest Children's Development Center Totals	49,640 251,550	49,640 251,706
6000/100700	Silvercrest Children's Development Center Silvercrest Children's Development Center Gen Silvercrest Children's Development Cente ESEA Chapter I Grant Fed ESEA Chapter I Grant Special Education Fed Special Education Silvercrest Children's Development Center Totals General Fund	49,640 	49,640 251,706 8,402,442
6000/100700	Silvercrest Children's Development Center Silvercrest Children's Development Center Gen Silvercrest Children's Development Cente ESEA Chapter I Grant Fed ESEA Chapter I Grant Special Education Fed Special Education Silvercrest Children's Development Center Totals General Fund Federal Funds	49,640 	49,640 251,706 8,402,442 301,346
6000/100700	Silvercrest Children's Development Center Silvercrest Children's Development Center Gen Silvercrest Children's Development Cente ESEA Chapter I Grant Fed ESEA Chapter I Grant Special Education Fed Special Education Silvercrest Children's Development Center Totals General Fund	49,640 	49,640 251,706 8,402,442 301,346
6000/100700	Silvercrest Children's Development Center Silvercrest Children's Development Center Gen Silvercrest Children's Development Cente ESEA Chapter I Grant Fed ESEA Chapter I Grant Special Education Fed Special Education Silvercrest Children's Development Center Totals General Fund Federal Funds Totals	49,640 	49,640
6000/100700 6000/148000	Silvercrest Children's Development Center Silvercrest Children's Development Center Gen Silvercrest Children's Development Cente ESEA Chapter I Grant Fed ESEA Chapter I Grant Special Education Fed Special Education Silvercrest Children's Development Center Totals General Fund Federal Funds Totals	49,640 	49,640 251,706 8,402,442 301,346
6000/100700	Silvercrest Children's Development Center Silvercrest Children's Development Center Gen Silvercrest Children's Development Cente ESEA Chapter I Grant Fed ESEA Chapter I Grant Special Education Fed Special Education Silvercrest Children's Development Center Totals General Fund Federal Funds Totals Indiana Veterans' Home Indiana Veterans' Home	49,640 	49,640 251,706 8,402,442 <u>301,346</u> 8,703,788
6000/100700 6000/148000  1000/105700	Silvercrest Children's Development Center Silvercrest Children's Development Center Gen Silvercrest Children's Development Cente ESEA Chapter I Grant Fed ESEA Chapter I Grant Special Education Fed Special Education Silvercrest Children's Development Center Totals General Fund Federal Funds Totals Indiana Veterans' Home Gen Indiana Veterans' Home	49,640 	49,640 251,706 8,402,442 301,346 8,703,788 12,542,859
6000/100700 6000/148000	Silvercrest Children's Development Center Silvercrest Children's Development Center Gen Silvercrest Children's Development Cente ESEA Chapter I Grant Fed ESEA Chapter I Grant Special Education Fed Special Education Silvercrest Children's Development Center Totals General Fund Federal Funds Totals Indiana Veterans' Home Gen Indiana Veterans' Home Gen Indiana Veterans' Home	49,640 <u>251,550</u> 8,396,941 <u>301,190</u> 8,698,131 12,530,104 11,936,223	49,640 251,706 8,402,442 301,346 8,703,788 12,542,859 11,936,223
6000/100700 6000/148000 	Silvercrest Children's Development Center Silvercrest Children's Development Center Gen Silvercrest Children's Development Cente ESEA Chapter I Grant Fed ESEA Chapter I Grant Special Education Fed Special Education Silvercrest Children's Development Center Totals General Fund Federal Funds Totals Indiana Veterans' Home Gen Indiana Veterans' Home Gen Indiana Veterans' Home Ded Comfort-Welfare Fund Fed Comfort-Welfare Fund	49,640 <u>251,550</u> 8,396,941 <u>301,190</u> 8,698,131 12,530,104 11,936,223 <u>518,966</u>	49,640 251,706 8,402,442 301,346 8,703,788 12,542,859 11,936,223 518,966
6000/100700 6000/148000 1000/105700 6000/157000	Silvercrest Children's Development Center Silvercrest Children's Development Center Gen Silvercrest Children's Development Cente ESEA Chapter I Grant Fed ESEA Chapter I Grant Special Education Fed Special Education Silvercrest Children's Development Center Totals General Fund Federal Funds Totals Indiana Veterans' Home Indiana Veterans' Home Gen Indiana Veterans' Home Ded Comfort-Welfare Fund Fed Comfort-Welfare Fund Totals	49,640 <u>251,550</u> 8,396,941 <u>301,190</u> 8,698,131 12,530,104 11,936,223	49,640 251,706 8,402,442 301,346 8,703,788 12,542,859 11,936,223
6000/100700 6000/148000 	Silvercrest Children's Development Center Silvercrest Children's Development Center Gen Silvercrest Children's Development Cente ESEA Chapter I Grant Fed ESEA Chapter I Grant Special Education Fed Special Education Silvercrest Children's Development Center Totals General Fund Federal Funds Totals Indiana Veterans' Home Indiana Veterans' Home Gen Indiana Veterans' Home Ded Comfort-Welfare Fund Fed Comfort-Welfare Fund Totals Comfort-Welfare Fund	49,640 <u>251,550</u> 8,396,941 <u>301,190</u> 8,698,131 12,530,104 11,936,223 <u>518,966</u> <u>24,985,293</u>	49,640 <u>251,706</u> 8,402,442 <u>301,346</u> 8,703,788 12,542,859 11,936,223 <u>518,966</u> 24,998,048
6000/100700 6000/148000 1000/105700 6000/157000	Silvercrest Children's Development Center Silvercrest Children's Development Center Gen Silvercrest Children's Development Cente ESEA Chapter I Grant Fed ESEA Chapter I Grant Special Education Fed Special Education Silvercrest Children's Development Center Totals General Fund Federal Funds Totals Indiana Veterans' Home Indiana Veterans' Home Gen Indiana Veterans' Home Gen Indiana Veterans' Home Ded Comfort-Welfare Fund Fed Comfort-Welfare Fund Ded Comfort-Welfare Fund Ded Comfort-Welfare Fund	49,640 <u>251,550</u> 8,396,941 <u>301,190</u> 8,698,131 12,530,104 11,936,223 <u>518,966</u>	49,640 <u>251,706</u> 8,402,442 <u>301,346</u> 8,703,788 12,542,859 11,936,223 <u>518,966</u> 24,998,048
6000/100700 6000/148000 1000/105700 6000/157000	Silvercrest Children's Development Center Silvercrest Children's Development Center Gen Silvercrest Children's Development Cente ESEA Chapter I Grant Fed ESEA Chapter I Grant Special Education Fed Special Education Silvercrest Children's Development Center Totals General Fund Federal Funds Totals Indiana Veterans' Home Indiana Veterans' Home Gen Indiana Veterans' Home Ded Comfort-Welfare Fund Fed Comfort-Welfare Fund Totals Comfort-Welfare Fund Ded Comfort-Welfare Fund Ded Comfort-Welfare Fund Ded Comfort-Welfare Fund	49,640 <u>251,550</u> 8,396,941 <u>301,190</u> 8,698,131 12,530,104 11,936,223 <u>518,966</u> 24,985,293 <u>5,000,000</u>	49,640 <u>251,706</u> 8,402,442 <u>301,346</u> 8,703,788 12,542,859 11,936,223 <u>518,966</u> 24,998,048 <u>5,000,000</u>
6000/100700 6000/148000 1000/105700 6000/157000	Silvercrest Children's Development Center Silvercrest Children's Development Center Gen Silvercrest Children's Development Cente ESEA Chapter I Grant Fed ESEA Chapter I Grant Special Education Fed Special Education Silvercrest Children's Development Center Totals General Fund Federal Funds Totals Indiana Veterans' Home Indiana Veterans' Home Gen Indiana Veterans' Home Ded Comfort-Welfare Fund Fed Comfort-Welfare Fund Totals Comfort-Welfare Fund Ded Comfort-Welfare Fund Indiana Veterans' Home Totals General Fund	49,640 <u>251,550</u> 8,396,941 <u>301,190</u> 8,698,131 12,530,104 11,936,223 <u>518,966</u> 24,985,293 <u>5,000,000</u> 12,530,104	49,640 <u>251,706</u> 8,402,442 <u>301,346</u> 8,703,788 12,542,859 11,936,223 <u>518,966</u> 24,998,048 <u>5,000,000</u> 12,542,859
6000/100700 6000/148000 1000/105700 6000/157000	Silvercrest Children's Development Center Silvercrest Children's Development Center Gen Silvercrest Children's Development Cente ESEA Chapter I Grant Fed ESEA Chapter I Grant Special Education Fed Special Education Silvercrest Children's Development Center Totals General Fund Federal Funds Totals Indiana Veterans' Home Indiana Veterans' Home Gen Indiana Veterans' Home Ded Comfort-Welfare Fund Fed Comfort-Welfare Fund Totals Comfort-Welfare Fund Ded Comfort-Welfare Fund Ded Comfort-Welfare Fund Ded Comfort-Welfare Fund	49,640 <u>251,550</u> 8,396,941 <u>301,190</u> 8,698,131 12,530,104 11,936,223 <u>518,966</u> 24,985,293 <u>5,000,000</u>	49,640 251,706 8,402,442 301,346 8,703,788 12,542,859 11,936,223 518,966

VI-17

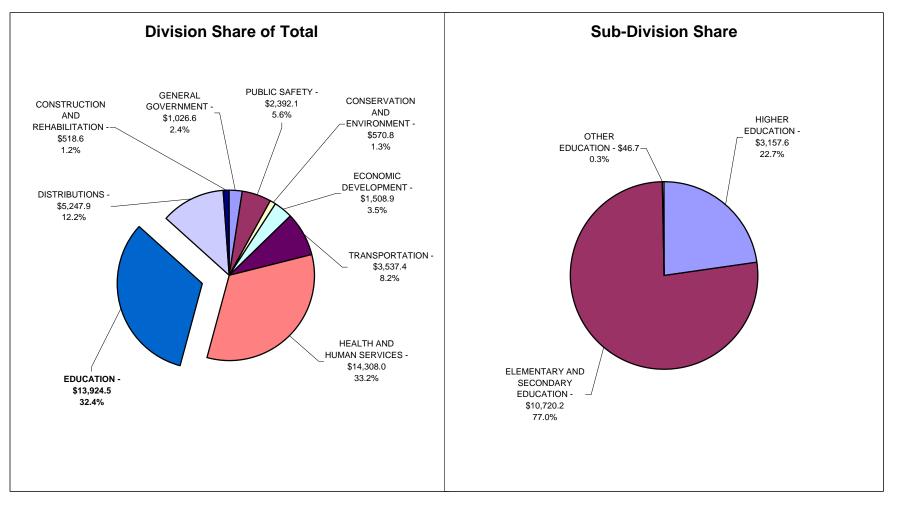
Account	State Agency	Appropria	ations
Number	Appropriation Name	FY 2005-2006	FY 2006-2007
	Indiana Soldiers' and Sailors' Children's Home		
1000/105800	Soldiers' and Sailors' Children's Home		
	Gen Soldiers' and Sailors' Children's Home	10,934,123	10,940,737
6000/105700	Vocational Education Reimbursement		
	Ded Vocational Education Reimbursement	79,653	79,653
6000/126000	ESEA Chapter I Grant	,	10,000
0000/120000	Fed ESEA Chapter I Grant	196,653	196,732
6000/100100	Disadvantaged and Handicapped Program	100,000	100,702
0000/100100	Disadvantaged and Handicapped Program	11,600	11,600
6000/126100			-
6000/126100	ESEA Chapter I Grant for Speech, Hearing, and Langua	•	-
	Ded ESEA Chapter I Grant for Speech, Hearing	38,830	38,830
	Indiana Soldiers' and Sailors' Children's Home Totals		
	General Fund	10,934,123	10,940,737
	Dedicated Funds	130,083	130,083
	Federal Funds	196,653	196,732
	Totals	11,260,859	11,267,552
	Special Institutions Totals		
	General Fund	31,861,168	31,886,038
	Dedicated Funds	17,066,306	17,066,306
	Federal Funds	1,016,809	1,017,044
	Totals	49,944,283	49,969,388
	PUBLIC HEALTH TOTALS		
	General Fund	44,604,838	44,633,738
	Dedicated Funds	77,972,926	77,989,803
	Federal Funds	206,722,561	206,736,902
	Local Funds	6,553,728	6,553,728
	Totals	335,854,053	335,914,171
	OTHER HEALTH		
	State Budget Agency		
6330/100400	Indiana Prescription Drug Program		
6330/100100	Ded Tobacco Master Settlement Agreement	8,000,000	8,000,139
		-,	-,,
	Tobacco Use Prevention and Cessation Board		
6000/184700	PSW/RWJ Leadership Grant		
	Fed PSW/RWJ Leadership Grant	16,450	16,450
6330/100600	Tobacco Use Prevention and Cessation Program		
	Ded Tobacco Master Settlement Agreement	10,858,441	10,859,308
	Tobacco Use Prevention and Cessation Board Totals		
	Dedicated Funds	10,858,441	10,859,308
	Federal Funds	16,450	16,450
	Totals	10,874,891	10,875,758
			, ,

Account	State Agency	Appropria	ations
Number	Appropriation Name	FY 2005-2006	FY 2006-2007
1000/105500	Indiana School for the Blind		
	Gen Indiana School for the Blind	11,113,611	11,117,060
6000/126300	ESEA Chapter I Grant		
	Fed ESEA Chapter I Grant	132,402	132,448
	Indiana School for the Blind Totals		
	General Fund	11,113,611	11,117,060
	Federal Funds	132,402	132,448
	Totals	11,246,013	11,249,508
	Indiana School for the Deaf		
1000/105600	Indiana School for the Deaf		
	Gen Indiana School for the Deaf	18,881,796	18,887,909
6000/126500	IDEA Part B and IDEA Early Childhood	,	.0,007,000
0000/120300	Fed IDEA Part B and IDEA Early Childhood	227,375	227,384
	Indiana School for the Deaf Totals		227,004
	General Fund	18,881,796	18,887,909
	Federal Funds	227,375	227,384
		19,109,171	19,115,293
	OTHER HEALTH TOTALS		10,110,200
	General Fund	29,995,407	30,004,969
	Dedicated Funds	18,858,441	18,859,447
	Federal Funds	376,227	376,282
	Totals	49,230,075	49,240,698
	VETERANS' AFFAIRS		
1000/101400	Disabled American Veterans of World Wars		
	Gen Disabled American Veterans of World Wars	40,000	40,000
1000/101470	American Veterans of World War II, Korea, and Vietnam		
	Gen American Veterans of World War II, Korea	30,000	30,000
1000/101700	Veterans of Foreign Wars		
	Gen Veterans of Foreign Wars	30,000	30,000
	Department of Veterans' Affairs		
1000/101600	Department of Veterans' Affairs		
	Gen Department of Veterans' Affairs	863,881	864,346
1000/479920	Vietnam Veterans of America		
	Gen Vietnam Veterans of America	10,000	10,000
6000/144900	IDVA State Approving Agency	,0	,
	Ded IDVA State Approving Agency	46,650	46,650
	Department of Veterans' Affairs Totals		+0,000
	General Fund	873,881	874,346
	Dedicated Funds	46,650	46,650
		920,531	920,996
	10(0)3	320,331	320,390

Account	State Agency	Appropriations	
Number	Appropriation Name	FY 2005-2006	FY 2006-2007
	VETERANS' AFFAIRS TOTALS		
	General Fund	973,881	974,346
	Dedicated Funds	46,650	46,650
	Totals	1,020,531	1,020,996
	SOCIAL SERVICES ADVOCACY		
6000/100600	Indiana Protection and Advocacy Services		
	Fed Indiana Protection and Advocacy Services	2,376,965	2,378,060
6000/188300	Governor's Council for Developmental Disabilities		
	Fed Governor's Council for Developmental Dis	1,523,788	1,523,999
	SOCIAL SERVICES ADVOCACY TOTALS		
	Federal Funds	3,900,753	3,902,059
	HEALTH AND HUMAN SERVICES TOTALS		
	General Fund	2,291,347,058	2,385,515,779
	Dedicated Funds	264,724,384	268,645,863
	Federal Funds	4,466,977,590	4,561,493,550
	Local Funds	33,821,426	35,521,426
	Totals	7,056,870,458	7,251,176,618

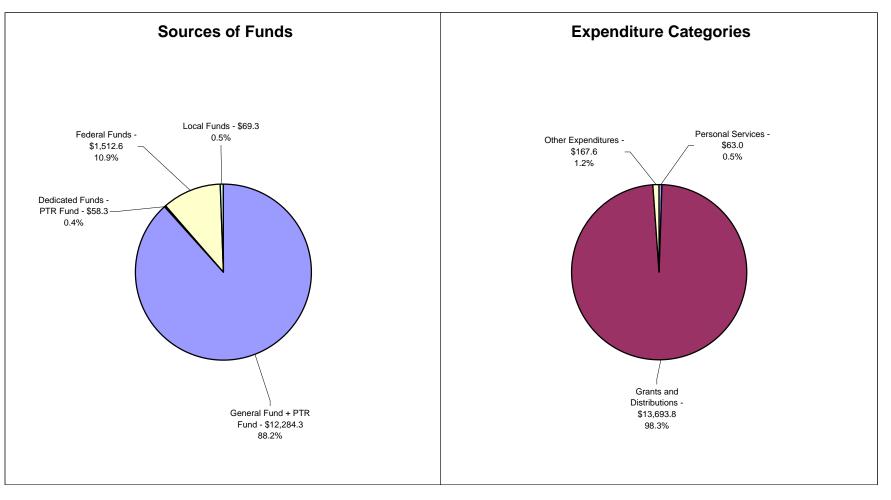
# VII — EDUCATION

# State of Indiana - Recommended Expenditures Education



Sector Values in Millions of Dollars Source: Indiana State Budget Agency

State of Indiana - Recommended Expenditures Education



Sector Values in Millions of Dollars Source: Indiana State Budget Agency

	EDUCATION				
Account Number	State Agency Appropriation Name	Appropri FY 2005-2006	ations FY 2006-200		
	EDUCATION				
	HIGHER EDUCATION				
	Indiana University				
1000/107500	Bloomington Campus				
	General Operating	192,152,673	191,855,23		
	Fee Replacement	18,297,029	24,575,67		
	Totals	210,449,702	216,430,9		
	Regional Campuses				
	East				
	General Operating	7,570,790	7,725,38		
	Fee Replacement	1,883,532	2,026,5		
	Totals	9,454,322	9,751,89		
	Kokomo				
	General Operating	10,162,502	10,124,24		
	Fee Replacement	2,254,333	2,425,40		
	Totals	12,416,835	12,549,7		
	Northwest				
	General Operating	17,514,736	17,563,88		
	Fee Replacement	3,979,214	4,281,2		
	Totals	21,493,950	21,845,16		
	South Bend				
	General Operating	22,660,743	22,395,7		
	Fee Replacement	5,495,632	5,912,8		
	Totals	28,156,375	28,308,5		
	Southeast				
	General Operating	19,141,674	19,251,96		
	Fee Replacement	4,835,198	5,202,23		
	Totals	23,976,872	24,454,19		
1000/107510	Indiana University Regional Campuses Totals				
	General Fund	95,498,354	96,909,48		
	I.U.P.U.I.				
	Health Divisions				
	General Operating	88,039,600	87,844,7		
	Fee Replacement	3,047,105	3,243,8		
	Totals	91,086,705	91,088,59		
	Evansville Regional Medical Center				
	General Operating	1,486,577	1,483,28		
	Fort Wayne Regional Medical Center				
	General Operating	1,367,557	1,364,5		
	Northwest Regional Medical Center				
	General Operating	1,942,802	1,938,50		
	General Operating	1,942,802	1,938		

#### VII-2 EDUCATION

Account	State Agency	Appropriations	
Number	Appropriation Name	FY 2005-2006	FY 2006-2007
	Lafayette Regional Medical Center		
	General Operating	1,734,224	1,730,387
	Muncie Regional Medical Center		
	General Operating	1,559,351	1,555,900
	South Bend Regional Medical Center		
	General Operating	1,446,111	1,442,911
	Terre Haute Regional Medical Center		
	General Operating	1,724,077	1,720,262
		, ,-	, , , -
	General Academic Divisions		
	General Operating	90,493,043	90,268,567
	Fee Replacement	15,409,015	16,403,766
	Totals	105,902,058	106,672,333
1000/107540	I.U.P.U.I. TOTALS		
	General Fund	208,249,462	208,996,707
1000/101190	Abilene Network Operations Center		
	Gen Abilene Network Operations Center	817,502	817,502
1000/101200	Spinal Cord and Head Injury Research Center		
	Gen Spinal Cord and Head Injury Research Cen	514,726	514,726
1000/102040	Adult Stem Cell Research Center		
	Gen Adult Stem Cell Research Center	50,000	0
1000/102850	Optometry Board Education Fund		
	Gen Optometry Board Education Fund	29,000	1,500
1000/107960	State Department of Toxicology		
	Gen State Department of Toxicology	644,058	644,058
1000/107970	Institute for the Study of Developmental Disabilities		
	Gen Institute for the Study of Developmental	2,432,526	2,432,526
	Ded Institute for the Study of Developmental	2,716,761	2,716,761
	Fed Institute for the Study of Developmental	875,119	875,119
	Totals	6,024,406	6,024,406
1000/129280	Geological Survey		
	Gen Geological Survey	3,046,002	3,046,002
1000/108560	Industrial Research Liaison Program		
	Gen Industrial Research Liaison Program	249,964	249,964
1000/101640	Local Government Advisory Commission		
	Gen Local Government Advisory Commission	55,518	55,518
	Indiana University Totals		
	General Fund	522,036,814	530,098,898
	Dedicated Funds	2,716,761	2,716,761
	Federal Funds	875,119	875,119
	Totals	525,628,694	533,690,778

VII-3
EDUCATION

Account	State Agency	Appropriations	
Number	Appropriation Name	FY 2005-2006	FY 2006-2007
	Purdue University		
1000/107600	West Lafayette		
	General Operating	239,076,505	241,258,923
	Fee Replacement	17,606,980	20,920,977
	Totals	256,683,485	262,179,900
	Regional Campuses		
	Calumet		
	General Operating	26,146,127	26,586,465
	Fee Replacement	1,930,940	1,941,138
	Totals	28,077,067	28,527,603
	North Central		
	General Operating	10,298,659	10,579,693
1000/107610	Purdue University - Regional Campuses Totals		
1000/10/010	General Fund	38,375,726	39,107,296
		30,373,720	59,107,290
1000/107580	I.U.P.U Ft. Wayne		
	General Operating	34,961,547	36,043,187
	Fee Replacement	3,334,353	3,240,770
	Totals	38,295,900	39,283,957
1000/107620	Animal Disease Diagnostic Laboratory System		
	Gen Animal Disease Diagnostic Laboratory Sys	3,387,166	3,387,166
	Ded Animal Disease Diagnostic Laboratory Sys	770,000	770,000
	Fed Animal Disease Diagnostic Laboratory Sys	69,215	69,215
	Totals	4,226,381	4,226,381
1000/107630	Statewide Technology		
	Gen Statewide Technology	5,468,960	5,468,960
	Ded Statewide Technology	4,186,223	4,186,223
	Totals	9,655,183	9,655,183
1000/103820	County Agricultural Extension Educators		
	Gen County Agricultural Extension Educators	7,103,447	7,103,447
1000/123150	Agricultural Research and Extension - Crossroads		
	Gen Agricultural Research and Extension - Cr	7,107,724	7,107,724
1000/101220	Center for Paralysis Research	1,101,121	1,101,121
1000/101220	-	512 095	512 095
4000/404750	Gen Center for Paralysis Research	513,085	513,085
1000/121750	University-Based Business Assistance		
	Gen University-Based Business Assistance	1,100,715	1,100,715
1000/121280	North Central - Valpo Nursing Partnership		
	Gen North Central - Valpo Nursing Partnershi	98,662	0
1000/731100	Veterinary Research		
	Ded Veterinary Research	150,000	150,000
2440/176000	Wine Grape Market Fund		
	Ded Wine Grape Market	479,886	479,886

[1000/107700 [1	State Agency Appropriation Name  Purdue University Totals General Fund Dedicated Funds Federal Funds Totals  Indiana State University General Operating Fee Replacement Totals  University of Southern Indiana	Appropria FY 2005-2006 358,134,870 5,586,109 69,215 363,790,194 76,085,538 6,663,721 82,749,259	ations <u>FY 2006-2007</u> 365,252,250 5,586,109 <u>69,215</u> 370,907,574 73,911,172 <u>7,282,616</u> 81,193,788
F	Purdue University Totals General Fund Dedicated Funds Federal Funds Totals ndiana State University General Operating Fee Replacement Totals Jniversity of Southern Indiana	358,134,870 5,586,109 69,215 363,790,194 76,085,538 6,663,721	365,252,250 5,586,109 69,215 370,907,574 73,911,172 7,282,616
 1000/107700    	General Fund Dedicated Funds Federal Funds Totals ndiana State University General Operating Fee Replacement Totals Jniversity of Southern Indiana	5,586,109 69,215 363,790,194 76,085,538 6,663,721	5,586,109 69,215 370,907,574 73,911,172 7,282,616
	Dedicated Funds Federal Funds Totals  ndiana State University General Operating Fee Replacement Totals  Jniversity of Southern Indiana	5,586,109 69,215 363,790,194 76,085,538 6,663,721	5,586,109 69,215 370,907,574 73,911,172 7,282,616
	Federal Funds         Totals         ndiana State University         General Operating         Fee Replacement         Totals	69,215 363,790,194 76,085,538 6,663,721	69,215 370,907,574 73,911,172 7,282,616
	Totals ndiana State University General Operating Fee Replacement Totals Jniversity of Southern Indiana	363,790,194 76,085,538 6,663,721	370,907,574 73,911,172 7,282,616
	ndiana State University General Operating Fee Replacement Totals Jniversity of Southern Indiana	76,085,538 6,663,721	73,911,172 7,282,616
	General Operating Fee Replacement Totals Jniversity of Southern Indiana	6,663,721	7,282,616
	Fee Replacement         Totals         Jniversity of Southern Indiana	6,663,721	7,282,616
	Totals Jniversity of Southern Indiana	· · · · · · · · · · · · · · · · · · ·	
	Jniversity of Southern Indiana	82,749,259	81,193,788
	-		
1000/107750 L			
1000/101100	Jniversity of Southern Indiana		
	General Operating	34,089,286	35,213,023
	Fee Replacement	5,855,701	5,901,601
	Totals	39,944,987	41,114,624
1000/101230 H	Historic New Harmony		
	Gen Historic New Harmony	356,216	356,216
	Ded Historic New Harmony	674,751	674,751
	Totals	1,030,967	1,030,967
1000/101240 Y	Young Abe Lincoln		
	Gen Young Abe Lincoln	270,000	1
ι	Jniversity of Southern Indiana Totals		
	General Fund	40,571,203	41,470,841
	Dedicated Funds	674,751	674,751
	Totals	41,245,954	42,145,592
E	Ball State University		
	Ball State University		
	General Operating	124,351,153	122,943,120
	Fee Replacement	7,824,168	10,808,931
	Totals	132,175,321	133,752,051
1000/122770 A	Academy for Science, Mathematics, and Humanities		
	Gen Academy for Science, Mathematics, and Hu	4,196,355	4,196,355
	Ded Academy for Science, Mathematics, and Hu	20,000	20,000
	Tfr Academy for Science, Mathematics, and Hu	1,785,000	1,785,000
	Totals	6,001,355	6,001,355
E	- Ball State University Totals		i
_	General Fund	136,371,676	137,948,406
	Dedicated Funds	20,000	20,000
	Totals	136,391,676	137,968,406
1000/107900	/incennes University		
1000/10/000	General Operating	36,654,617	36,403,169
	Fee Replacement	3,226,033	3,861,825
	Totals	39,880,650	40,264,994

V	II-5	

Account	State Agency	Appropria	ations
Number	Appropriation Name	FY 2005-2006	FY 2006-2007
	Ivy Tech State College		
1000/107850	Ivy Tech State College		
	General Operating	138,587,242	144,061,470
	Fee Replacement	11,757,465	13,119,374
	Totals	150,344,707	157,180,844
1000/102010	Valpo Nursing Partnership		
	Gen Valpo Nursing Partnership	0	98,662
	Ivy Tech State College Totals		
	General Fund	150,344,707	157,279,506
1000/107980	Indiana Higher Education Telecommunications Sys	stem (IHETS)	
	Gen Indiana Higher Education Telecommunicati	5,836,610	4,686,610
	Medical Education Board		
1000/213700	Family Practice Residency Fund		
	Gen Family Practice Residency Fund	2,249,791	2,249,791
	Commission for Higher Education		
6190/171900	Commission for Higher Education		
1000/107180	Gen Commission for Higher Education	1,478,533	1,478,533
	Fed Higher Education Commission	60,810	60,810
	Tfr Higher Education Commission	4,451,941	4,451,941
	Totals	5,991,284	5,991,284
6000/132800	Indiana Career and Postsecondary Advancement Cent	er	
1000/107200	Gen Indiana Career and Postsecondary Advance	500,000	1
6000/120600	Steering Comm Postsecondary		
	Ded Steering Comm Postsecondary	70,000	70,000
6000/158300	Math/Science Programs-Title II		
	Fed Math/Science Programs-Title II	1,198,676	1,198,676
6000/178200	Federal Vocational Education		
	Tfr Federal Vocational Education	8,623,217	8,623,217
	Commission for Higher Education Totals	· · · ·	
	General Fund	1,978,533	1,478,534
	Dedicated Funds	70,000	70,000
	Federal Funds	1,259,486	1,259,486
	Totals	3,308,019	2,808,020
	Department of Administration		
1000/121810	Animal Disease Diagnostic Laboratory Lease Rental		
	Gen Animal Disease Diagnostic Laboratory Lea	1,047,240	1,042,345
1000/101960	Columbus Learning Center Lease Payment		-
	Gen Columbus Learning Center Lease Payment	1,842,000	3,831,500
	Department of Administration Totals	,,	.,,
	General Fund	2,889,240	4,873,845
		_,,	.,

Account Number	State Agency Appropriation Name	Appropri FY 2005-2006	ations FY 2006-2007
-	State Budget Agency		112000-2007
1000/100840	GigaPop Project		
1000/100040	Gen GigaPop Project	727,638	727,638
1000/101260	South Central Educational Alliance - Bedford Serv		727,000
1000,101200	Gen South Central Educational Alliance - Bed	280,710	280,710
1000/108570	Southeast Indiana Education Services		200,710
	Gen Southeast Indiana Education Services	642,468	642,468
1000/108660	Degree Link	,	,
	Gen Degree Link	500,375	500,375
	Ded Degree Link	395,973	395,973
	Totals	896,348	896,348
1000/101750	Workforce Centers		
	Gen Workforce Centers	837,000	837,000
1000/101840	Midwest Higher Education Commission		
	Gen Midwest Higher Education Commission	255,000	90,000
	State Budget Agency Totals		
	General Fund	3,243,191	3,078,191
	Dedicated Funds	395,973	395,973
	Totals	3,639,164	3,474,164
	State Student Assistance Commission		
1000/107150	Student Assistance Commission		
	Gen Student Assistance Commission	1,240,723	1,240,723
2450/171600	Freedom of Choice Grants		
1000/107160	Gen Freedom of Choice Grants	41,751,997	46,035,799
2460/171700	Higher Education Award Program		
1000/107170	Gen Higher Education Award Program	106,959,572	120,674,940
2490/171500	Nursing Scholarship Program		
1000/121830	Gen Nursing Scholarships - General Fund Appr	402,142	402,142
2470/171900	Hoosier Scholar Program	··,··-	,
1000/107190	Gen Hoosier Scholar Program	400,000	400,000
	-	400,000	400,000
1000/101480	Statutory Fee Remission	15 082 240	10 140 100
1000/010110	Gen Statutory Fee Remission	15,982,349	18,148,108
1000/210410	Part-Time Grant Program	E 250.000	E 250 000
1000/100010	Gen Part-Time Grant Program	5,250,000	5,250,000
1000/122810	Contract for Instructional Opportunities in Southea		CO2 407
0450/474500	Gen Contract for Instructional Opportunities	603,407	603,407
6150/171500	Minority Teacher Scholarship Fund	200 700	200 700
1000/129130	Gen Minority Teacher Scholarship Fund	399,768	399,768
	Ded Education Loan Repayment Assistance	5,000	5,000
6170/171500	Totals College Work Study Program	404,768	404,768
6170/171500	College Work Study Program	005 400	00F 400
1000/129150	Gen College Work Study Program	805,189	805,189
2690/171500	21st Century Administration	<b>~</b>	0.000.000
1000/107910	Gen 21st Century - Administrative	2,000,000	2,000,000

Account	State Agency	Appropriations	
Number	Appropriation Name	FY 2005-2006	FY 2006-2007
2690/171600	21st Century Scholar Awards		
1000/100720	Gen 21st Century - Awards	18,402,449	19,171,429
	Ded 21st Century	3,500	3,500
	Totals	18,405,949	19,174,929
1000/210200	Robert C. Byrd Scholarship Program		
	Fed Robert C. Byrd Scholarship Program	871,500	871,500
6000/157600	Corrections Program		
	Fed Corrections Program	331,338	347,905
6000/183500	National Guard Scholarship		
1000/101810	Gen National Guard Tuition Supplement	3,033,730	3,299,821
	State Student Assistance Commission Totals		
	General Fund	197,231,326	218,431,326
	Dedicated Funds	8,500	8,500
	Federal Funds	1,202,838	1,219,405
	Totals	198,442,664	219,659,231
	HIGHER EDUCATION TOTALS		
	General Fund	1,543,517,870	1,588,306,980
	Dedicated Funds	9,472,094	9,472,094
	Federal Funds	3,406,658	3,423,225
	Totals	1,556,396,622	1,601,202,299

Account Number	State Agency Appropriation Name	Appropri	
- Number		FY 2005-2006	FY 2006-2007
	ELEMENTARY AND SECONDARY EDUCATION		
	Department of Education		
	Department of Education - Administration/Services		
	Superintendent's Office		
1000/121080	Superintendent's Office Gen Superintendent's Office	2,125,627	2,124,559
1000/101160	State Board of Education Gen State Board of Education	3,152,112	3,152,112
1000/127000	Public Television Distribution Gen Public Television Distribution		2,357,563
1000/100750	Research and Development Programs	2,557,563	2,337,303
	Gen Research and Development Programs Superintendent's Office Totals	387,348	387,349
	General Fund	8,222,650	8,021,583
	Deputy Superintendent's Office		
1000/121100	Deputy Superintendent's Office Gen Deputy Superintendent's Office	550,159	550,165
1000/121240	Riley Hospital Gen Riley Hospital	27,900	27,900
	Deputy Superintendent's Office Totals General Fund	578,059	578,065
	Administration and Financial Management		
1000/121090	Administration and Financial Management Gen Administration and Financial Management	2,441,271	2,441,346
2120/170000	Motorcycle Operator Safety Education Fund Ded Safety Education	1,024,480	1,024,484
3010/170000	School Traffic Safety Ded Motor Vehicle Highway Account	273,218	273,225
5250/170000	Child Nutrition Programs SAE Admin. Fed Special Food Service	1,987,122	1,988,036
5250/170100	Child Care Food Program Audits Fed Special Food Service	415,184	415,355
5250/170300	School Lunch Program Grant (Nutrition Education) Fed Special Food Service	133,808	133,898
5250/170500	Summer Food Program-SAE Admin. Fed Special Food Service	141,733	141,803
5260/170100	Commodity Distribution Processing		
6000/122300	Ded Commodity Distribution Salvage Consolidated School Health Programs	7,604,684	7,604,870
6000/129400	Fed Consolidated School Health Programs Nutrition Support Networks	230,204	230,208
	Fed Nutrition Support Networks	664,290	664,290

Account	State Agency Appropriations		ations
Number	Appropriation Name	FY 2005-2006	FY 2006-2007
	Administration and Financial Management Totals		
	General Fund	2,441,271	2,441,346
	Dedicated Funds	8,902,382	8,902,579
	Federal Funds	3,572,341	3,573,590
	Totals	14,915,994	14,917,515
	School Assessment		
1000/121110	Center for School Assessment		
	Gen Center for School Assessment	1,016,802	1,016,804
1000/121170	Accreditation System	.,	.,,
1000,121110	Gen Accreditation System	960,937	960,942
	School Assessment Totals		000,042
	General Fund	1 077 720	1 077 746
		1,977,739	1,977,746
	<b>Community Relations and Special Populations</b>		
1000/107310	Special Education (S-5)		
	Gen Special Education (S-5)	30,000,000	30,000,000
1000/121120	Center For Community Relations and Special Populations	S	
	Gen Center For Community Relations and Speci	313,455	313,459
000/123110	GED-On-TV Program		
	Gen GED-On-TV Program	229,500	229,500
3090/171000	Special Education Excise		
	Ded Alcoholic Beverage Excise Tax	344,177	344,351
3780/152200	ESEA Chapter I, SAE Admin.		
	Fed Emergency Special Education Act (ESEA)	1,696,128	1,696,736
3780/152600	Chapter I, Migrant, SAE Admin.	, , -	, ,
	Fed Emergency Special Education Act (ESEA)	1,513,933	1,514,841
3780/154800	Handicapped Education, State Admin., 94-142	1,010,000	1,014,041
5760/154600	Fed Emergency Special Education Act (ESEA)	2,457,355	2,458,667
2000/400000		2,437,333	2,430,007
6000/100900	Bilingual Education Grant	4 070 444	4 070 400
	Fed Bilingual Education Grant	4,278,144	4,278,190
6000/101800	Rural and Low Income Schools	00.070	00.070
	Fed Rural and Low Income Schools	22,276	22,276
6000/111600	Even Start		
	Fed Even Start	2,888,512	2,888,513
6000/135300	Preschool Special Education		
	Fed Preschool Special Education	9,041,055	9,041,055
6000/174100	Adult Basic Education/Teacher Training		
	Fed Adult Basic Education/Teacher Training	513,664	513,877
6000/174500	Javits Gifted and Talented Students		
	Fed Javits Gifted and Talented Students	285,715	285,715
6000/175700	McKinney Homeless Assistance Grant		
	Fed McKinney Homeless Assistance Grant	669,423	669,500
6000/175900	IHSAA Review Panel		,
	Loc IHSAA Review Panel	1,790	1,790
		.,, 00	1,100

Account	State Agency	Appropri	
Number	Appropriation Name	FY 2005-2006	FY 2006-2007
	Community Relations and Special Populations Totals		
	General Fund	30,542,955	30,542,959
	Dedicated Funds	344,177	344,351
	Federal Funds	23,366,205	23,369,370
	Local Funds	1,790	1,790
	Totals	54,255,127	54,258,470
	School Improvement and Performance		
1000/109100	Vocational Education		
	Gen Vocational Education	1,358,911	1,358,937
1000/217400	Advanced Placement Program		
	Gen Advanced Placement Program	894,400	894,400
1000/107320	PSAT Program		
	Gen PSAT Program	717,449	717,449
1000/121130	Center for School Improvement and Performance		
	Gen Center for School Improvement and Perfor	2,679,509	2,679,536
3780/152100	Technology Literacy Challenge Grant - Admin		
	Fed Emergency Special Education Act (ESEA)	431,799	431,801
3780/152400	Reading First - State Administration		
	Fed Emergency Special Education Act (ESEA)	2,266,591	2,266,600
3780/152700	Title II - Subpart 2 - State Activities		
	Fed Emergency Special Education Act (ESEA)	1,212,763	1,212,776
3780/152800	Title II - Section 2113 (2) - State Administration		
	Fed Emergency Special Education Act (ESEA)	430,282	430,287
3780/152900	Title V - Innovative Programs - State Administration		
	Fed Emergency Special Education Act (ESEA)	949,973	949,990
6000/100300	Workshops/In-Service Training		
	Loc Workshops/In-Service Training	130,500	130,500
6000/101500	Byrd Scholarship		
	Fed Byrd Scholarship	864,000	864,000
6000/137200	Service America		
	Fed Service America	371,012	371,012
6000/138900	Technology Literacy Challenge Grant		
	Fed Technology Literacy Challenge Grant	8,139,004	8,139,004
6000/170000	DOE Professional Library		
	Tfr DOE Professional Library	24,875	24,875
6000/182500	Math and Science Partnerships Program, Title II Part B		
	Fed Math and Science Partnerships Program, T	1,980,668	1,980,668
6000/183700	Special Education Program Improvement Grants	, ,	,,
	Fed Special Education Program Improvement Gr	1,324,976	1,324,976
9000/193500	Education Plate Fee	,, •	,
6000/150800	Ded Bureau of Motor Vehicles Holding Account	510,625	495,300
0000/100000		010,020	100,000

	EDUCATION		
Account	State Agency	Appropri	ations
Number	Appropriation Name	FY 2005-2006	FY 2006-2007
	School Improvement and Performance Totals		
	General Fund	5,650,269	5,650,322
	Dedicated Funds	510,625	495,300
	Federal Funds	17,971,068	17,971,114
	Local Funds	130,500	130,500
	Totals	24,262,462	24,247,236
	Professional Development		
1000/107070	Principal Leadership Academy		
	Gen Principal Leadership Academy	462,832	462,836
1000/210300	Education License Fees		
	Ded Education License Fees	141,200	141,200
1000/121140	Professional Standards Division		
	Gen Professional Standards Division	1,316,502	2,816,502
6000/141800	Professional Standards Board Licensing Fund		
	Ded Professional Standards Board Licensing F	2,400,000	900,000
	Professional Development Totals		
	General Fund	1,779,334	3,279,338
	Dedicated Funds	2,541,200	1,041,200
	Totals	4,320,534	4,320,538
	Department of Education - Administration/Services Tota		· · · ·
	General Fund	51,192,277	52,491,359
	Dedicated Funds	12,298,384	10,783,430
	Federal Funds	44,909,614	44,914,074
	Local Funds	132,290	132,290
	Totals	108,532,565	108,321,153
	Department of Education - Local School Funding		
1000/121160	Education Service Centers		
1000/121100	Gen Education Service Centers	1,721,287	1,721,287
	Administration and Financial Management		
1000/107040	Transfer Tuition (State Employees' Children and Eligibl Gen Transfer Tuition (State Employees' Child	e MH Children) 50,000	50,000
1000/108260	Teachers' Social Security and Retirement Distribution	0 400 700	0 400 700
	Gen Teachers' Social Security and Retirement	2,403,792	2,403,792
1000/109040	Distribution for Tuition Support		
	Gen Distribution for Tuition Support	2,102,629,408	2,099,725,241
6070/109000	Ded Property Tax Replacement	1,654,753,925	1,651,849,759
	Totals	3,757,383,333	3,751,575,000
1000/109230	Distribution for Summer School		
	Gen Distribution for Summer School	18,360,000	18,360,000
1000/108700	Early Intervention Program		
	Gen Early Intervention Program	3,720,000	3,720,000
1000/101720	Reading Diagnostic Assessment		
	Gen Reading Diagnostic Assessment	1 000 000	1 000 000

1,000,000

1,000,000

Gen Reading Diagnostic Assessment

## VII-11

Account	State Agency	Appropri	ations
Number	Appropriation Name	FY 2005-2006	FY 2006-2007
1000/109260	Adult Education Distribution		
1000/109200	Gen Adult Education Distribution	14,000,000	14,000,000
4000/400070		14,000,000	14,000,000
1000/109370	National School Lunch Program		
	Gen National School Lunch Program	5,400,000	5,400,000
1000/217000	Marion County Desegregation Court Order		
	Gen Marion County Desegregation Court Order	18,200,000	18,200,000
9000/190500	Loc Distribution	34,318,355	34,318,355
	Totals	52,518,355	52,518,355
1000/121210	Textbook Reimbursement		
	Gen Textbook Reimbursement	19,902,559	19,902,644
3750/170400	National School Lunch Program		
	Fed National School Lunch	154,455,160	154,455,160
5250/170600	Child Care Food Program Distribution	,,	,,
0200/110000	Fed Special Food Service	32,859,716	32,859,716
5050/470700		52,059,710	52,059,710
5250/170700	Summer Food Service Program Distribution	0.040.007	0.040.007
	Fed Special Food Service		3,046,837
	Administration and Financial Management Totals		
	General Fund	2,185,665,759	2,182,761,677
	Dedicated Funds	1,654,753,925	1,651,849,759
	Federal Funds	190,361,713	190,361,713
	Local Funds	34,318,355	34,318,355
	Totals	4,065,099,752	4,059,291,504
	School Assessment		
1000/107090	Testing/Remediation		
	Gen Testing/Remediation	31,410,450	31,410,450
1000/100790	Graduation Exam Remediation		
	Gen Graduation Exam Remediation	4,958,910	4,958,910
6000/159700	No Child Left Behind		
	Fed No Child Left Behind	8,998,754	8,998,754
	School Assessment Totals		
	General Fund	36,369,360	36,369,360
	Federal Funds	8,998,754	8,998,754
	Totals	45,368,114	45,368,114
	Community Relations and Special Populations		
1000/121840	Special Education Preschool		
	Gen Special Education Preschool	27,173,300	27,173,300
1000/101170	Non-English Speaking Program		
	Gen Non-English Speaking Program	700,000	700,000
6000/103000	Assessments and Related Activities		,
	Fed Assessments and Related Activities	7,962,175	7,962,175
6000/400000		1,302,175	1,302,173
6000/169900	Title I Program Improvement Audit	0 000 100	0 000 /
	Fed Title I Program Improvement Audit	6,696,196	6,696,196
6000/145900	Title I Comprehensive Reform		
	Fed Title I Comprehensive Reform	4,667,927	4,667,927

EDU	c,	\ TI/	ואר
EUU			אוכ

Account	State Agency	Appropria	ations
Number	Appropriation Name	FY 2005-2006	FY 2006-2007
6000/170100	Adult Education Distribution		
	Fed Adult Education Distribution	9,590,085	9,590,085
6000/170700	ECIA Chapter I, LEA Distribution	0,000,000	0,000,000
5000, 110100	Fed ECIA Chapter I, LEA Distribution	159,034,659	159,034,659
6000/170900	Chapter I, Migrant Distribution	153,054,053	153,054,053
0000/170300	Fed Chapter I, Migrant Distribution	3,717,954	3,717,954
6000/171000	Handicapped Education - 94-142	5,717,854	3,717,934
000/171000	Fed Handicapped Education - 94-142	223,135,138	223,135,138
000/171400		223,133,130	223,133,130
6000/171400	Chapter I, Neglected	67.029	67 029
000/171000	Fed Chapter I, Neglected	67,938	67,938
6000/171600	Chapter I, Delinquent	1 1 1 0 0 1 0	
	Fed Chapter I, Delinquent	1,119,843	1,119,843
6000/176700	Migrant Refugee Children School Impact		
	Fed Migrant Refugee Children School Impact	74,153	74,153
	Community Relations and Special Populations Totals		
	General Fund	27,873,300	27,873,300
	Federal Funds	411,398,141	411,398,141
	Totals	439,271,441	439,271,441
	School Improvement and Performance		
1000/101310	Alternative Schools		
	Gen Alternative Schools	6,380,059	6,380,319
1000/101710	Full Day Kindergarten		
	Gen Full Day Kindergarten	8,500,000	8,500,000
000/107080	School Safety Training		
	Tfr School Safety Training	754,732	754,737
1000/107130	Gifted and Talented Education Program	,	
	Gen Gifted and Talented Education Program	5,836,337	5,836,340
1000/107220	Distribution for Adult Vocational Education	0,000,001	0,000,010
1000, 107220	Gen Distribution for Adult Vocational Educat	250,000	250,000
1000/108650	Professional Development Distribution	200,000	200,000
1000/108030	Gen Professional Development Distribution	13,812,500	13,812,500
1000/100250		13,012,300	13,012,300
1000/109250	PrimeTime Gen PrimeTime	207 024	207 022
		207,031	207,033
1000/123140	Drug Free Schools		
	Gen Drug Free Schools	72,453	72,454
1000/217130	Educational Technology Program and Fund/4R's Techr		-
	Gen Educational Technology Program and Fund/	2,109,031	2,109,036
1000/470280	Technology Plan Grant Program		
	Gen Technology Plan Grant Program	2,500,000	2,500,000
3780/132700	Administration - Drug Free Schools Grant		
	Fed Emergency Special Education Act (ESEA)	421,880	421,882
3780/154500	21st Century Learning Centers - SEA Expense		
	Fed Emergency Special Education Act (ESEA)	600,441	600,445
6000/163000	Aids School Health Education		
	Fed Aids School Health Education	203,341	203,343

VII-14
EDUCATION

6000/164400         Public Charter Schools         3,137,483         4,142,84           6000/170200         Indiana Promise         182,000         182,000           6000/170800         Title V LEA Distribution         5,285,839         5,285,839           6000/170800         Title V LEA Distribution         5,285,839         5,285,839           6000/17200         Title II A Teacher Quality         45,549,674         45,549,674           6000/17200         Drug Free Schools and Communities         5,574,866         5,574,866           6000/17200         Drug Free Schools and Communities         5,574,866         5,574,866           6000/17200         21st Century Learning Centers - LEA Distributions         Fed Zist Century Learning Centers - LEA Dist         11,336,514         11,336,514           6000/178100         Perkins Vocational Education         15,962,498         15,962,498         15,962,498           School Improvement and Performance Totals         General Fund         39,667,411         39,667,411         39,667,411           General Funds         182,000         182,000         182,000         182,000         182,000           Totals         General Funds         132,598,674         133,598,51         1,561,413,99,55         1,651,453,925         1,651,453,935           Totals <th>Account</th> <th>State Agency</th> <th>Appropri</th> <th>ations</th>	Account	State Agency	Appropri	ations
Fed Public Charter Schools         3,137,483         4,142,84           6000/170200         Indiana Promise         182,000         182,000           6000/170200         Title V LEA Distribution         5,285,839         5,285,839           6000/171200         Title V LEA Distribution         5,285,839         5,285,839           6000/171200         Title II A Teacher Quality         45,549,674         45,549,674           6000/17200         Drug Free Schools and Communities         5,574,866         5,574,866           6000/17200         Drug Free Schools and Communities         5,574,866         5,574,866           6000/17200         Perk Schools and Communities         11,336,514         11,336,514           6000/178100         Perkins Vocational Education         15,962,449         15,962,49           School Improvement and Performance Totals         General Fund         39,667,411         39,667,481           8         Local Funds         122,699,874         133,595,51         122,000         122,000           1000/107400         Perkins Vocational Education - Local School Funding Totals         General Fund         2,291,297,117         2,288,393,30           1000/107430         Dedicated Funds         1,654,763,925         1,651,849,754         4,632,449,394         2,340,884,66	Number	Appropriation Name	FY 2005-2006	FY 2006-2007
6000/170200         Indiana Promise         182,000         182,000           6000/170800         Title V LEA Distribution         5,285,839         5,285,839           6000/171200         Title II A Teacher Quality         45,549,674         45,549,674           6000/171200         Title II A Teacher Quality         45,549,674         45,549,674           6000/17200         Drug Free Schools and Communities         5,574,866         5,574,866           6000/17200         21st Century Learning Centers - LEA Distributions         Tead 21st Century Learning Centers - LEA Distributions           Fed 21st Century Learning Centers - LEA Dist         11,336,514         11,336,67,88           6000/178100         Perkins Vocational Education         15,962,498         15,962,498           School Improvement and Performance Totals         General Fund         39,667,411         39,667,88           General Fund         132,599,874         133,595,51         132,599,874         133,595,51           Department of Education - Local School Funding Totals         General Fund         2,291,297,117         2,288,393,30           Local Funds         1,654,753,325         1,651,849,75         Federal Funds         4,684,050,468         4,670,92,399           Dedicated Funds         1,667,052,309         1662,633,18         1662,053,249	6000/164400	Public Charter Schools		
6000/170200         Indiana Promise         182,000         182,000           6000/170800         Title V LEA Distribution         5,285,839         5,285,839           6000/171200         Title II A Teacher Quality         45,549,674         45,549,674           6000/171200         Title II A Teacher Quality         45,549,674         45,549,674           6000/17200         Drug Free Schools and Communities         5,574,866         5,574,866           6000/17200         21st Century Learning Centers - LEA Distributions         Tead 21st Century Learning Centers - LEA Distributions           Fed 21st Century Learning Centers - LEA Dist         11,336,514         11,336,67,88           6000/178100         Perkins Vocational Education         15,962,498         15,962,498           School Improvement and Performance Totals         General Fund         39,667,411         39,667,88           General Fund         132,599,874         133,595,51         132,599,874         133,595,51           Department of Education - Local School Funding Totals         General Fund         2,291,297,117         2,288,393,30           Local Funds         1,654,753,325         1,651,849,75         Federal Funds         4,684,050,468         4,670,92,399           Dedicated Funds         1,667,052,309         1662,633,18         1662,053,249		Fed Public Charter Schools	3,137,483	4,142,843
Loc Indiana Promise         182,000         182,000           6000/170800         Title V LEA Distribution         5,285,839         5,285,839           6000/171200         Title II A Teacher Quality         45,549,674         45,549,67           6000/172200         Drug Free Schools and Communities         5,574,866         5,574,866           6000/172200         Drug Free Schools and Communities         5,574,866         5,574,866           6000/17200         21st Century Learning Centers - LEA Distributions         Fed 21st Century Learning Centers - LEA Distributions           Fed 21st Century Learning Centers - LEA Dist         11,336,514         11,336,514           6000/178100         Perkins Vocational Education         15,962,498         15,962,498           School Improvement and Performance Totals         General Fund         39,667,411         39,667,868           General Fund         132,589,874         133,595,517         122,288,393,300         182,000           Totals         132,589,874         133,595,517         133,595,517         2,288,393,907         704,504,33           Local Funds         1,647,753,825         1,651,849,757         Federal Funds         34,500,355         1,651,849,757           Dedicated Funds         1,647,753,825         1,651,849,757         1,662,633,187         1,66	6000/170200			
6000/170800         Title V LEA Distribution         5,285,839         5,285,839           6000/171200         Title II A Teacher Quality         45,549,674         45,549,674           6000/172200         Drug Free Schools and Communities         5,574,866         5,574,866           6000/17200         21st Century Learning Centers - LEA Distributions         Fed Title V LEA Distributions         11,336,514         11,336,514           6000/172100         Perkins Vocational Education         15,962,498         15,962,498         15,962,498           6000/178100         Perkins Vocational Education         15,962,498         15,962,498         13,9667,681           6000/178100         Perkins Vocational Education         15,962,498         13,9667,681         126,000           General Fund         39,667,411         39,667,411         39,667,681         138,595,517           Department of Education - Local School Funding Totals         128,200         182,000         182,000           Totals         13,651,849,757         133,595,517         133,595,517         133,595,517           Department of Education - Local School Funding Totals         General Fund         2,288,393,30         1,651,849,757           Dedicated Funds         1,664,750,255         3,4500,355         34,500,355         34,500,355         34,500,355	0000, 110200		182 000	182 000
Fed Title V LEA Distribution         5,285,839         5,285,839           6000/171200         Title II A Teacher Quality         45,549,674         45,549,674           6000/17200         Drug Free Schools and Communities         5,574,866         5,574,866           6000/17200         21st Century Learning Centers - LEA Distributions         Fed 21st Century Learning Centers - LEA Distributions           Fed 21st Century Learning Centers - LEA Distributions         Fed 21st Century Learning Centers - LEA Distributions           6000/177100         Perkins Vocational Education         15,962,498           School Improvement and Performance Totals         General Fund         39,667,411           General Fund         182,000         182,000           Totals         128,200         182,000           Department of Education - Local School Funding Totals         General Fund         2,291,297,117           Department of Education - Local School Funding Totals         General Fund         704,504,43           Local Funds         1,667,052,305         1,681,849,75           Department of Education Totals         General Fund         2,342,489,394         2,340,884,66           Decicated Funds         1,667,052,309         1,662,633,18         Federal Funds         749,418,61           Local Funds         1,682,683, 749,418,61         1,	6000/170800		102,000	102,000
6000/171200         Title II A Teacher Quality         45,549,674         45,549,674           6000/172200         Drug Free Schools and Communities         5,574,866         5,574,866           6000/177200         21st Century Learning Centers - LEA Distributions         11,336,514         11,336,514           6000/177200         21st Century Learning Centers - LEA Dist         11,336,514         11,336,514           6000/178100         Perkins Vocational Education         15,962,498         15,962,498           School Improvement and Performance Totals         General Fund         39,667,681           General Fund         132,589,874         133,595,511           Department of Education - Local School Funding Totals         132,589,874         133,595,511           Department of Education - Local School Funding Totals         General Fund         2,291,297,117         2,288,393,30           Dedicated Funds         1,654,753,2925         1,651,849,75         Federal Funds         34,500,355         34,500,355           Totals         1664,753,2925         1,651,849,75         1661,849,75         564,753,925         1,651,849,75           Department of Education Totals         General Fund         2,342,489,394         2,340,884,666         1,667,9247,85           Department of Education Totals         General Fund         1,862,	0000/170000		5 295 920	5 205 020
Fed         Title II A Teacher Quality         45,549,674         45,549,674           6000/172200         Drug Free Schools and Communities         5,574,866         5,574,866           6000/177200         21st Century Learning Centers - LEA Distributions         Fed 21st Century Learning Centers - LEA Dist         11,336,514         11,336,514           6000/177200         Perkins Vocational Education         15,962,498         15,962,498         15,962,498           6000/178100         Perkins Vocational Education         15,962,498         15,962,498         13,9667,688           6eneral Fund         39,667,411         39,667,411         39,667,688         132,569,874         133,595,51           Department of Education - Local School Funding Totals         182,000         182,000         182,000         182,000           Cocal Funds         1,654,753,925         1,651,849,75         1,654,753,925         1,651,849,75           Department of Education - Local School Funding Totals         General Fund         2,249,39,01         704,504,33           Local Funds         4,680,050,468         4,679,247,85         4,650,453,925         1,651,849,75           Department of Education Totals         General Fund         2,342,489,394         2,340,884,66         1,662,633,185           Dedicated Funds         1,662,633,185	0000/171000		5,265,639	5,265,639
6000/172200         Drug Free Schools and Communities         5,574,866         5,574,866           6000/177200         21st Century Learning Centers - LEA Distributions         Fed 21st Century Learning Centers - LEA Dist         11,336,514         11,336,514           6000/178100         Perkins Vocational Education         15,962,498         15,962,498         15,962,498           School Improvement and Performance Totals         General Fund         39,667,411         39,667,881           Local Funds         92,740,463         93,745,83           Local Funds         92,740,463         93,745,83           Local Funds         122,589,874         133,595,511           Department of Education - Local School Funding Totals         General Fund         2,291,297,117         2,288,393,300           Dedicated Funds         1,654,753,925         1,651,849,751         703,489,071         704,504,433           Local Funds         2,421,297,117         2,288,393,300         Dedicated Funds         1,657,53,925         1,651,849,755           Department of Education - Local School Funding Totals         General Fund         2,342,489,394         2,340,884,66           Dedicated Funds         1,667,052,309         1,662,633,18         Federal Funds         1,662,633,18           Local Funds         1,667,052,309         1,662,633,	6000/171200	-		
Fed Drug Free Schools and Communities         5,574,866         5,574,866           6000/177200         21st Century Learning Centers - LEA Distributions         11,336,514         11,336,514           6000/178100         Perkins Vocational Education         15,962,498         15,962,498           School Improvement and Performance Totals         General Fund         39,667,411         39,667,688           General Fund         39,667,411         39,667,688         182,000         182,000           Totals         132,589,874         133,595,511         132,589,874         133,595,511           Department of Education - Local School Funding Totals         General Fund         2,291,297,117         2,288,393,30           Dedicated Funds         1,657,453,925         1,651,849,75         1,651,849,75         1,651,849,75           Dedicated Funds         1,657,53,925         1,651,849,75         1,651,849,75         1,651,849,75           Dedicated Funds         1,657,03,925         3,4500,355         3,4,500,355         3,4,500,355           Department of Education Totals         General Fund         2,342,489,394         2,340,884,666           Dedicated Funds         1,667,052,309         1,662,633,18         Federal Funds         34,632,645         34,632,645         34,632,645         34,632,645         34,632		-	45,549,674	45,549,674
6000/177200         21st Century Learning Centers - LEA Distributions Fed 21st Century Learning Centers - LEA Dist         11,336,514         11,336,514           6000/178100         Perkins Vocational Education         15,962,498         15,962,498           School Improvement and Performance Totals         General Fund         39,667,411         39,667,681           General Fund         39,274,633         93,745,533         122,000         182,000           Totals         132,589,874         133,595,511         133,595,511           Department of Education - Local School Funding Totals         General Fund         2,291,297,117         2,288,393,300           Dedicated Funds         1,664,753,2925         1,651,849,75         1,654,753,925         1,651,849,75           Dedicated Funds         703,499,071         704,450,439         1,450,434         1,450,434           Local Funds         1,664,753,2925         1,662,633,189         1,662,633,189         1,662,633,189           Department of Education Totals         General Fund         2,342,489,394         2,340,884,665         749,418,51           Local Funds         1,667,052,309         1,662,633,189         1,662,633,189         1,662,633,189         1,662,633,189         1,662,633,189         1,662,653,189         1,794,463         1,632,645         3,4,632,645 <t< td=""><td>6000/172200</td><td>-</td><td></td><td></td></t<>	6000/172200	-		
Fed 21st Century Learning Centers - LEA Dist         11,336,514         11,336,514           6000/178100         Perkins Vocational Education         15,962,498         15,962,498           School Improvement and Performance Totals         General Fund         39,667,411         39,667,688           General Fund         39,667,411         39,667,688         92,740,463         93,745,83           Local Funds         122,000         182,000         182,000           Totals         122,589,874         133,595,511           Department of Education - Local School Funding Totals         General Fund         2,291,297,117         2,288,393,300           Dedicated Funds         1,654,753,925         1,651,849,755         746,604,335         34,500,355         34,500,355           Local Funds         703,499,071         704,504,433         1,667,052,309         1,624,933,48         4,679,247,855           Department of Education Totals         General Fund         2,342,489,394         2,340,884,666         34,632,645         34,632,645         34,632,645         34,632,645         34,632,645         34,632,645         34,632,645         34,632,645         34,632,645         34,632,645         34,632,645         34,632,645         34,632,645         34,632,645         34,632,645         34,632,645         34,632,645		-	5,574,866	5,574,866
6000/178100         Perkins Vocational Education         15,962,498         15,962,498           School Improvement and Performance Totals         39,667,411         39,667,68.           General Funds         92,740,463         93,745,83           Local Funds         132,589,874         133,595,51.           Department of Education - Local School Funding Totals         34,500,355         1451,847,753,925           General Funds         2,291,297,117         2,288,393,30           Dedicated Funds         703,499,071         704,504,335           General Funds         703,499,071         704,504,335           Local Funds         703,499,071         704,504,433           Local Funds         703,499,071         704,504,435           Local Funds         703,499,071         704,504,433           Local Funds         704,504,435         34,500,355           General Funds         2,342,489,394         2,340,884,666           Dedicated Funds         1,662,752,309         1,662,633,164           Dedicated Funds         1,662,752,309         1,662,633,645           General Fund         50,427,438         34,632,645           Local Funds         748,408,686         749,418,51           Local Funds         0         1,184,465	6000/177200	21st Century Learning Centers - LEA Distributions		
Fed Perkins Vocational Education         15,962,498         15,962,498           School Improvement and Performance Totals		Fed 21st Century Learning Centers - LEA Dist	11,336,514	11,336,514
School Improvement and Performance Totals         39,667,411         39,667,681           General Fund         39,667,411         39,667,681           Federal Funds         92,740,463         93,745,83           Local Funds         182,000         182,000           Totals         132,589,874         133,595,511           Department of Education - Local School Funding Totals         General Fund         2,291,297,117         2,288,393,30           Dedicated Funds         1,654,753,925         1,651,849,751         Federal Funds         703,499,071         704,504,433           Local Funds         1,654,753,925         1,651,849,753         Federal Funds         34,500,355         34,500,355           Totals         4,684,050,468         4,679,247,857         704,504,433         4,684,050,468         4,679,247,857           Department of Education Totals         General Fund         2,342,489,394         2,340,884,665         749,418,517           Local Funds         1,667,052,309         1,662,633,187         748,408,685         749,418,517           Local Funds         34,632,645         34,632,645         34,632,645         34,632,645           Local Funds         0         1,184,467         0         1,184,467           Dedicated Funds         0	6000/178100	Perkins Vocational Education		
General Fund         39,667,411         39,667,68           Federal Funds         92,740,463         93,745,83           Local Funds         182,000         182,000           Totals         132,589,874         133,595,51           Department of Education - Local School Funding Totals         2,291,297,117         2,288,393,30           Dedicated Funds         1,654,753,925         1,651,849,755           Federal Fund         2,291,297,117         2,288,393,30           Local Funds         703,499,071         704,504,433           Local Funds         34,500,355         34,500,355           Totals         4,684,050,468         4,679,247,855           Department of Education Totals         34,632,645         34,632,645           General Fund         2,342,489,394         2,340,884,666           Dedicated Funds         1,667,052,309         1,662,633,18           Federal Fund         2,342,489,394         2,340,884,666           Dedicated Funds         1,667,052,309         1,662,633,18           Federal Fund         34,632,645         34,632,645           Local Funds         34,632,645         34,632,645           Local Funds         0         1,184,465           Totals         4,792,583,033         <		Fed Perkins Vocational Education	15,962,498	15,962,498
General Fund         39,667,411         39,667,68           Federal Funds         92,740,463         93,745,83           Local Funds         182,000         182,000           Totals         132,589,874         133,595,51           Department of Education - Local School Funding Totals         2,291,297,117         2,288,393,30           Dedicated Funds         1,654,753,925         1,651,849,755           Federal Fund         2,291,297,117         2,288,393,30           Local Funds         703,499,071         704,504,433           Local Funds         34,500,355         34,500,355           Totals         4,684,050,468         4,679,247,855           Department of Education Totals         34,632,645         34,632,645           General Fund         2,342,489,394         2,340,884,666           Dedicated Funds         1,667,052,309         1,662,633,18           Federal Fund         2,342,489,394         2,340,884,666           Dedicated Funds         1,667,052,309         1,662,633,18           Federal Fund         34,632,645         34,632,645           Local Funds         34,632,645         34,632,645           Local Funds         0         1,184,465           Totals         4,792,583,033         <		School Improvement and Performance Totals		
Federal Funds         92,740,463         93,745,83           Local Funds         182,000         182,000           Totals         132,589,874         133,595,511           Department of Education - Local School Funding Totals         General Fund         2,291,297,117         2,288,393,30           Dedicated Funds         1,654,753,925         1,651,849,755         Federal Funds         703,499,071         704,504,43           Local Funds         34,500,355         34,500,355         34,500,355         34,500,355           Totals         4,684,050,468         4,679,247,855         0edicated Funds         1,667,052,309         1,662,633,18           General Fund         2,342,489,394         2,340,884,66         0,622,643         34,632,645		•	39,667,411	39,667,682
Local Funds         182,000         182,000           Totals         132,589,874         133,595,513           Department of Education - Local School Funding Totals         General Fund         2,291,297,117         2,288,393,300           Dedicated Funds         1,651,753,925         1,651,849,757         Federal Funds         1,654,753,925         1,651,849,757           Local Funds         703,499,071         704,504,433         1,654,753,925         1,450,0355         34,500,355           Totals         4,684,050,468         4,679,247,857         4,684,050,468         4,679,247,857           Department of Education Totals         General Fund         2,342,489,394         2,340,884,666           Dedicated Funds         1,667,052,309         1,662,633,187           Federal Funds         1,667,052,309         1,662,633,187           Local Funds         1,667,052,309         1,662,633,187           Local Funds         1,667,052,303         4,787,569,013           Local Funds         1,667,052,303         4,787,569,013           Local Funds         0         1,184,466           Totals         4,792,583,033         4,787,569,013           1000/107430         Postretirement Pension Increases         0         1,184,466           Totals		Federal Funds		93,745,831
Image: Totals         132,589,874         133,595,51           Department of Education - Local School Funding Totals         General Fund         2,291,297,117         2,288,393,300           Dedicated Funds         1,654,753,925         1,651,849,755         1,651,849,755           Federal Funds         703,499,071         704,504,433         34,500,355         34,500,355           Image: Totals         34,500,355         34,500,355         34,500,355         34,500,355           Image: Totals         4,684,050,468         4,679,247,857         2,340,884,666         1,667,052,309         1,662,633,18           Federal Fund         2,342,489,394         2,340,884,665         749,418,517         1,662,633,18           Federal Funds         1,667,052,309         1,662,633,18         1,667,052,309         1,662,633,18           Federal Funds         1,667,052,303         4,787,569,017         1,784,408,685         749,418,517           Local Funds         1,667,052,303         4,787,569,017         1,784,408,685         749,418,517           I000/107430         Postretirement Pension Increases         0         1,184,466         1,184,466           I000/107430         Postretirement Fund Distribution         0         1,184,466         1,88,456           I000/107450         Teach		Local Funds		182,000
Department of Education - Local School Funding Totals           General Fund         2,291,297,117         2,288,393,300           Dedicated Funds         1,654,753,925         1,651,849,753           Federal Funds         703,499,071         704,504,433           Local Funds         34,500,355         34,500,355           Totals         4,684,050,468         4,679,247,855           Department of Education Totals         34,602,648         4,679,247,855           Department of Education Totals         34,632,645         34,632,645           General Fund         2,342,489,394         2,340,884,666           Dedicated Funds         1,667,052,309         1,662,633,18           Federal Funds         34,632,645         34,632,645           Local Funds         34,632,645         34,632,645           Totals         4,792,583,033         4,787,569,011           Totals         4,792,583,033         4,787,569,011           Dodicated Funds         0         1,184,465           Totals         50,427,438         49,797,08           Dedicated Funds         0         1,184,465           Totals         50,427,438         50,981,55           1000/107450         Teachers' Retirement Fund Distribution         502,400,000				133,595,513
General Fund         2,291,297,117         2,288,393,300           Dedicated Funds         1,654,753,925         1,651,849,753           Federal Funds         703,499,071         704,504,433           Local Funds         34,500,355         34,500,355           Totals         4,684,050,468         4,679,247,855           Department of Education Totals         2,342,489,394         2,340,884,661           Dedicated Funds         1,667,052,309         1,662,633,18           Federal Fund         2,342,489,394         2,340,884,665           Dedicated Funds         1,667,052,309         1,662,633,18           Federal Funds         34,632,645         34,632,645           Jocal Funds         34,632,645         34,632,645           Local Funds         34,632,645         34,632,645           Jocal Funds         4,792,583,033         4,787,569,013           Totals         4,792,583,033         4,787,569,013           J000/107430         Postretirement Pension Increases         0         1,184,466           General Fund         0         1,184,466         50,427,438         50,981,55           J000/107450         Teachers' Retirement Fund Distribution         502,400,000         536,200,000         536,200,000         536,200,000		Department of Education - Local School Funding Totals	· · · · ·	
Dedicated Funds         1,654,753,925         1,651,849,755           Federal Funds         703,499,071         704,504,433           Local Funds         34,500,355         34,500,355           Totals         4,684,050,468         4,679,247,855           Department of Education Totals         6         6           General Fund         2,342,489,394         2,340,884,666           Dedicated Funds         1,667,052,309         1,662,633,183           Federal Funds         748,408,685         749,418,513           Local Funds         34,632,645         34,632,645           Jood/107430         Postretirement Pension Increases         6           General Fund         50,427,438         49,797,08-           Dedicated Funds         0         1,184,467           Totals         50,427,438         50,981,55           1000/107450         Teachers' Retirement Fund Distribution         502,400,000         536,200,000           General Fund         502,400,000         536,200,000         536,200,000           Teacher Pensions Totals         0         1,184,463         1,184,463           General Fund         552,827,438         585,997,08-         1,184,463           Dedicated Funds         0         1,184,463			2 291 297 117	2 288 393 306
Federal Funds         703,499,071         704,504,43           Local Funds         34,500,355         34,500,355           Totals         4,684,050,468         4,679,247,855           Department of Education Totals         2,342,489,394         2,340,884,666           Dedicated Funds         1,667,052,309         1,662,633,188           Federal Funds         34,632,645         34,632,645           Local Funds         34,632,645         34,632,645           Local Funds         34,632,645         34,632,645           Local Funds         34,632,645         34,632,645           Totals         4,792,583,033         4,787,569,013           1000/107430         Postretirement Pension Increases         0         1,184,466           General Fund         50,427,438         49,797,08-           Dedicated Funds         0         1,184,466           Totals         50,427,438         50,981,55           1000/107450         Teachers' Retirement Fund Distribution         502,400,000         536,200,000           General Fund         552,827,438         585,997,08-           General Fund         552,827,438         585,997,08-           Dedicated Funds         0         1,184,466				
Local Funds         34,500,355         34,500,355         34,500,355         34,500,355         34,500,355         34,500,355         34,500,355         34,500,355         34,500,355         34,500,355         34,500,355         34,500,355         34,500,355         34,500,355         34,500,355         34,500,355         34,500,355         34,602,448         4,679,247,855         34,500,355         34,602,645         34,632,645         34,787,569,013         355         36,79,				
Totals         4,684,050,468         4,679,247,85           Department of Education Totals         General Fund         2,342,489,394         2,340,884,668           Dedicated Funds         1,667,052,309         1,662,633,188           Federal Funds         748,408,685         749,418,511           Local Funds         34,632,645         34,632,645           Totals         4,792,583,033         4,787,569,011           1000/107430         Postretirement Pension Increases         0           General Fund         50,427,438         49,797,08           Dedicated Funds         0         1,184,466           Totals         50,427,438         50,981,55           1000/107450         Teachers' Retirement Fund Distribution         502,400,000         536,200,000           General Fund         502,400,000         536,200,000         536,200,000           Teacher Pensions Totals         General Fund         552,827,438         585,997,08           Dedicated Funds         0         1,184,469         0         1,184,469				
Department of Education Totals           General Fund         2,342,489,394         2,340,884,666           Dedicated Funds         1,667,052,309         1,662,633,183           Federal Funds         748,408,685         749,418,513           Local Funds         34,632,645         34,632,645           Totals         4,792,583,033         4,787,569,013           1000/107430         Postretirement Pension Increases         0         1,184,465           Dedicated Funds         0         1,184,465         50,427,438         49,797,08-           Dedicated Funds         0         1,184,465         50,427,438         50,981,55           1000/107450         Teachers' Retirement Fund Distribution         502,400,000         536,200,000           Teacher Pensions Totals         General Fund         502,400,000         536,200,000           Dedicated Funds         0         1,184,465         552,827,438         585,997,08-           Dedicated Funds				
General Fund         2,342,489,394         2,340,884,666           Dedicated Funds         1,667,052,309         1,662,633,186           Federal Funds         748,408,685         749,418,513           Local Funds         34,632,645         34,632,645           Totals         4,792,583,033         4,787,569,013           1000/107430         Postretirement Pension Increases         0         1,184,466           General Fund         50,427,438         49,797,086           Dedicated Funds         0         1,184,466           Totals         50,427,438         50,981,55           1000/107450         Teachers' Retirement Fund Distribution         502,400,000         536,200,000           Gen Teachers' Retirement Fund Distribution         502,400,000         536,200,000         536,200,000           Teacher Pensions Totals         0         1,184,466         1,184,466           General Fund         552,827,438         585,997,086         0           Dedicated Funds         0         1,184,466         0         1,184,466				.,,,
Dedicated Funds         1,667,052,309         1,662,633,183           Federal Funds         748,408,685         749,418,513           Local Funds         34,632,645         34,632,645           Totals         4,792,583,033         4,787,569,013           Teacher Pensions           1000/107430         Postretirement Pension Increases           General Fund         50,427,438         49,797,084           Dedicated Funds         0         1,184,467           Totals         50,427,438         50,981,55           1000/107450         Teachers' Retirement Fund Distribution         502,400,000           Gen Teachers' Retirement Fund Distribution         502,400,000         536,200,000           Teacher Pensions Totals         General Fund         552,827,438         585,997,084           Dedicated Funds         0         1,184,467         0         1,184,467		-	2 342 480 304	2 340 884 665
Federal Funds         748,408,685         749,418,513           Local Funds         34,632,645         34,632,645         34,632,645           Totals         4,792,583,033         4,787,569,013           1000/107430         Postretirement Pension Increases         6           General Fund         50,427,438         49,797,084           Dedicated Funds         0         1,184,466           Totals         50,427,438         50,981,55           1000/107450         Teachers' Retirement Fund Distribution         502,400,000         536,200,000           Gen Teachers' Retirement Fund Distribution         502,400,000         536,200,000         536,200,000           Teacher Pensions Totals         0         1,184,466         0         1,184,466           Dedicated Funds         0         1,184,466         0         1,184,466         0         1,184,466         0         1,184,466         0         1,184,466         0         1,184,466         0         1,184,466         0         1,184,466         0         1,184,466         0         1,184,466         0         1,184,466         0         1,184,466         0         1,184,466         0         1,184,466         0         1,184,466         0         0         1,184,466				
Local Funds         34,632,645         34,632,645         34,632,645         34,632,645         34,632,645         34,632,645         34,632,645         34,632,645         34,632,645         34,632,645         34,632,645         34,632,645         34,632,645         34,632,645         34,632,645         34,632,645         34,632,645         4,792,583,033         4,787,569,012         5,184,56         5,184,56         5,184,56         5,184,55         5,184,55         5,185,51         5,195,51         5,184,55         5,184,55         5,184,55         5,184,55         5,184,55         5,184,55         5,				
Totals4,792,583,0334,787,569,013Teacher Pensions1000/107430Postretirement Pension IncreasesGeneral Fund50,427,43849,797,08Dedicated Funds01,184,46Totals50,427,43850,981,551000/107450Teachers' Retirement Fund Distribution502,400,000536,200,000Gen Teachers' Retirement Fund Distribution502,400,000536,200,000Teacher Pensions TotalsGeneral Fund552,827,438585,997,08-Dedicated Funds01,184,46				
Teacher Pensions         1000/107430       Postretirement Pension Increases         General Fund       50,427,438       49,797,08         Dedicated Funds       0       1,184,46         Totals       50,427,438       50,981,55         1000/107450       Teachers' Retirement Fund Distribution       502,400,000       536,200,000         Gen Teachers' Retirement Fund Distribution       502,400,000       536,200,000         Teacher Pensions Totals       General Fund       552,827,438       585,997,084         Dedicated Funds       0       1,184,464				
1000/107430         Postretirement Pension Increases           General Fund         50,427,438         49,797,08           Dedicated Funds         0         1,184,46           Totals         50,427,438         50,981,55           1000/107450         Teachers' Retirement Fund Distribution         502,400,000         536,200,000           General Fund         502,400,000         536,200,000         536,200,000           Teacher Pensions Totals         General Fund         552,827,438         585,997,084           Dedicated Funds         0         1,184,466         0		Totals	4,792,303,033	4,707,309,012
1000/107430         Postretirement Pension Increases           General Fund         50,427,438         49,797,08           Dedicated Funds         0         1,184,46           Totals         50,427,438         50,981,55           1000/107450         Teachers' Retirement Fund Distribution         502,400,000         536,200,000           General Fund         502,400,000         536,200,000         536,200,000           Teacher Pensions Totals         General Fund         552,827,438         585,997,084           Dedicated Funds         0         1,184,466         0				
General Fund         50,427,438         49,797,08           Dedicated Funds         0         1,184,46           Totals         50,427,438         50,981,55           1000/107450         Teachers' Retirement Fund Distribution         502,400,000         536,200,000           General Fund         552,827,438         585,997,084           Dedicated Funds         0         1,184,46				
Dedicated Funds01,184,46Totals50,427,43850,981,551000/107450Teachers' Retirement Fund Distribution502,400,000Gen Teachers' Retirement Fund Distribution502,400,000536,200,000Teacher Pensions TotalsGeneral Fund552,827,438585,997,084Dedicated Funds01,184,464	1000/107430	Postretirement Pension Increases		
Totals50,427,43850,981,551000/107450Teachers' Retirement Fund Distribution502,400,000536,200,000Gen Teachers' Retirement Fund Distribution502,400,000536,200,000Teacher Pensions TotalsGeneral Fund552,827,438585,997,080Dedicated Funds01,184,460		General Fund	50,427,438	49,797,084
1000/107450       Teachers' Retirement Fund Distribution         Gen Teachers' Retirement Fund Distribution       502,400,000         Teacher Pensions Totals       552,827,438         General Fund       552,827,438         Dedicated Funds       0		Dedicated Funds	0	1,184,467
Gen Teachers' Retirement Fund Distribution502,400,000536,200,000Teacher Pensions TotalsGeneral Fund552,827,438585,997,080Dedicated Funds01,184,460		Totals	50,427,438	50,981,551
Teacher Pensions Totals         552,827,438         585,997,08           General Fund         0         1,184,465	1000/107450	Teachers' Retirement Fund Distribution		
General Fund         552,827,438         585,997,08           Dedicated Funds         0         1,184,46		Gen Teachers' Retirement Fund Distribution	502,400,000	536,200,000
Dedicated Funds 0 1,184,46		Teacher Pensions Totals		_
Dedicated Funds 0 1,184,46		General Fund	552,827,438	585,997,084
		Dedicated Funds	0	1,184,467
		Totals	552,827,438	587,181,551

	EDUCATION		
Account Number	State Agency Appropriation Name	Appropr FY 2005-2006	iations FY 2006-2007
	ELEMENTARY AND SECONDARY EDUCATION TO	:	11 2000-2007
	General Fund	2,895,316,832	2,926,881,749
	Dedicated Funds	1,667,052,309	1,663,817,656
	Federal Funds	748,408,685	749,418,513
	Local Funds	34,632,645	34,632,645
	Totals	5,345,410,471	5,374,750,563
	OTHER EDUCATION		
	Education Employment Relations Board		
1000/125050	Education Employment Relations Board		
	Gen Education Employment Relations Board	682,753	683,160
1000/210700	Public Employee Relations Board		
	Gen Public Employee Relations Board	32,550	32,550
	Education Employment Relations Board Totals		
	General Fund	715,303	715,710
6510/174000	Teachers' Retirement Fund - Administration		
	Ded Teachers' Retirement	6,861,533	7,066,896
	Indiana State Library		
1000/100560	Distribution to Public Libraries		
	Gen Distribution to Public Libraries	607,936	607,936
1000/107300	Extension Service	,	
	Gen Extension Service	3,597,694	3,599,704
1000/107410	Indiana Cooperative Library Services Authority	0,001,001	0,000,101
1000/107410	Gen Indiana Cooperative Library Services Automy	2,408,848	2,408,848
1000/107050		2,400,040	2,400,040
1000/107250	Academy of Science	0.011	0.014
	Gen Academy of Science	8,811	8,811
2130/110000	Statewide Library Card Program		
	Ded Statewide Library Card Program	220,453	220,453
3390/129600	Library Certification Board		
	Ded Library Certification Board	100	100
3790/173000	LSCA Extension Services		
	Fed Library Extension Service	3,236,933	3,237,258
6000/142900	Robert Kraft Estate		
	Ded Robert Kraft Estate	95,000	95,000
6000/173000	Darrach Genealogy Fund		
	Ded Darrach Genealogy Fund	50,000	50,000
6000/173200	Publications Fund	,-00	,-00
2000, 110200	Ded Publications Fund	16,800	16,800
6000/172200	Library & Historical Board Fund	10,000	10,000
6000/173300	-	00 604	00 604
	Ded Library & Historical Board Fund	99,681	99,681

	EDUCATION		
Account Number	State Agency Appropriation Name	Appropri	
		FY 2005-2006	FY 2006-2007
	Indiana State Library Totals		
	General Fund	6,623,289	6,625,299
	Dedicated Funds	482,034	482,034
	Federal Funds	3,236,933	3,237,258
	Totals	10,342,256	10,344,591
	Indiana Arts Commission		
1000/107050	Arts Commission Administration		
	Gen Arts Commission Administration	3,632,215	3,632,224
6000/133500	Challenge America		
	Fed Challenge America	124,000	124,000
6000/163200	Underserved		
	Fed Underserved	52,500	52,500
6000/170500	Basic State Grant	02,000	02,000
0000/170300	Fed Basic State Grant	395,566	395,572
0000/470000		395,500	393,372
6000/170600	Arts in Education	10.000	40.000
	Fed Arts in Education	40,000	40,000
	Indiana Arts Commission Totals		
	General Fund	3,632,215	3,632,224
	Federal Funds	612,066	612,072
	Totals	4,244,281	4,244,296
	Historical Bureau		
1000/107350	Historical Bureau Administration		
	Gen Historical Bureau Administration	412,678	412,962
1000/470130	Historical Marker Program		
	Gen Historical Marker Program	17,150	17,150
6000/113200	Publications Fund		
	Ded Publications Fund	31,380	31,380
6000/129300	Historic Marker Donations	0,000	01,000
0000/120000	Ded Historic Marker Donations	51,750	51,750
6000/196000		51,750	51,750
6000/186000	Governors' Portrait Fund	500	500
	Ded Governors' Portrait Fund	500	500
	Historical Bureau Totals	400.000	
	General Fund	429,828	430,112
	Dedicated Funds	83,630	83,630
	Totals	513,458	513,742
	Commission on Proprietary Education		
1000/107030	Commission on Proprietary Education Administration		
	Gen Commission on Proprietary Education Admi	454,671	454,994
6990/100100	Institutional Surety Bonds	·	
	Ded Grain Indemnity	1,250	1,250
6000/169800	Veterans Education Fund	1,200	1,200
0000/100000	Fed Veterans Education Fund	126,792	126 850
		120,192	126,859

	EDUCATION		
Account	State Agency	Appropri	ations
Number	Appropriation Name	FY 2005-2006	FY 2006-200
	Commission on Proprietary Education Totals		
	General Fund	454,671	454,994
	Dedicated Funds	1,250	1,250
	Federal Funds	126,792	126,859
	Totals	582,713	583,103
	OTHER EDUCATION TOTALS		
	General Fund	11,855,306	11,858,339
	Dedicated Funds	7,428,447	7,633,810
	Federal Funds	3,975,791	3,976,189
	Totals	23,259,544	23,468,338
	EDUCATION TOTALS		
	General Fund	4,450,690,008	4,527,047,068
	Dedicated Funds	1,683,952,850	1,680,923,560
	Federal Funds	755,791,134	756,817,927
	Local Funds	34,632,645	34,632,64
	Totals	6,925,066,637	6,999,421,200

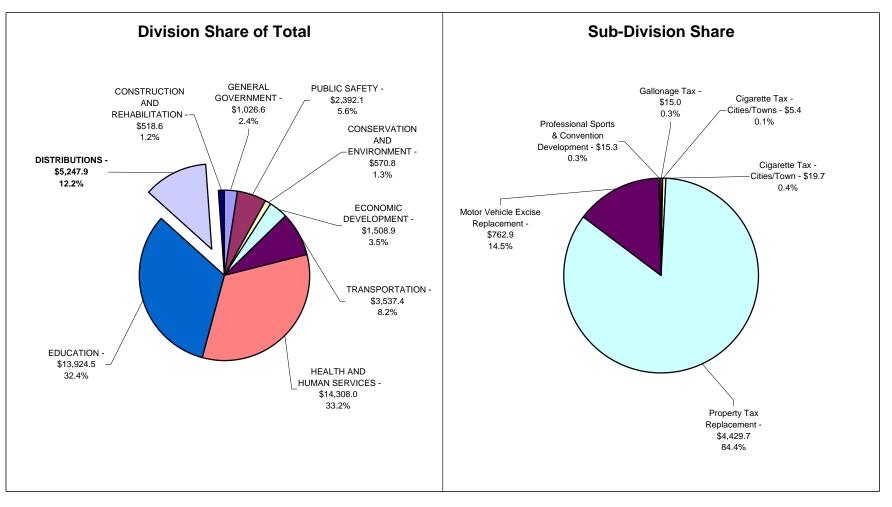
Account Number State Agency Appropriation Name

Appropriations FY 2005-2006 FY 2006-2007

(This page intentionally left blank.)

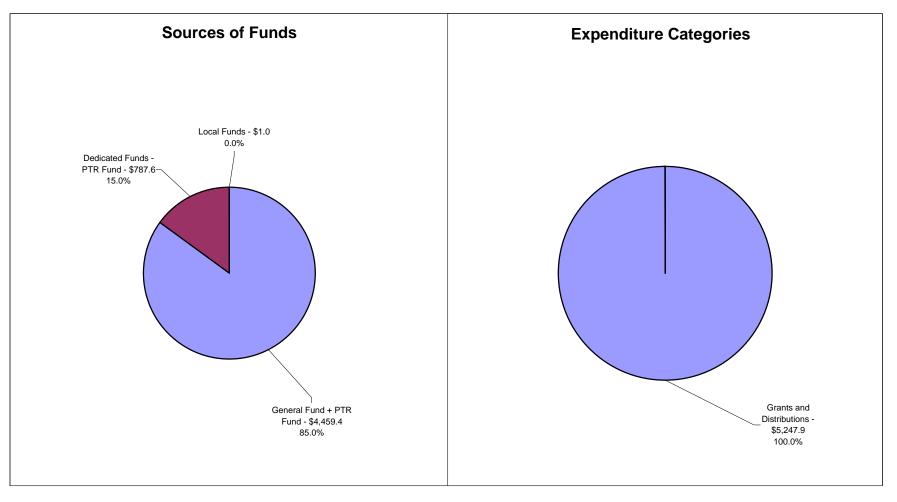
# VIII — DISTRIBUTIONS

# State of Indiana - Recommended Expenditures Distributions



Sector Values in Millions of Dollars Source: Indiana State Budget Agency

# State of Indiana - Recommended Expenditures Distributions



Sector Values in Millions of Dollars Source: Indiana State Budget Agency

VIII-1
DISTRIBUTIONS

Number	State Agency	Appropri	ations
	Appropriation Name	FY 2005-2006	FY 2006-2007
	DISTRIBUTIONS		
9000/191200	AB Gallonage Tax		
1000/109120	Gen ABC Gallonage Tax	7,402,700	7,550,750
9000/192000	Cigarette Tax-Cities/Towns		
3160/109000	Ded Cigarette Tax	2,823,150	2,540,800
9000/192200	Cigarette Tax-Cities/Town		
3160/109000	Ded Cigarette Tax	10,351,560	9,316,40
6070/105000	Riverboat Wagering Tax		
	Ded Property Tax Replacement	186,352,814	186,352,814
9000/199000	Property Tax Replacement	, ,	
	Ded Distribution	2,028,509,197	2,028,509,19
1000/210500	Motor Vehicle Excise Tax Replacement	,,, -	,,, -
	Gen Motor Vehicle Excise Tax Replacement	203,688	203,688
	Ded Motor Vehicle Excise Tax Replacement	236,212,440	236,212,440
	Totals	236,416,128	236,416,12
6250/140000	Primary Highway Fund		
	Ded Primary Highway Road and Streets	145,053,935	145,053,93
2790/104900	Professional Sports & Convention Developmen Indianapolis Professional Sports & Convention Dev Gen Professional Sports Development		6,011,18
	Loc Professional Sports Development	438,816	
		430,010	438,816
	Totals	6,450,000	
2790/108200	Totals Evansville Professional Sports & Convention Deve	6,450,000	
2790/108200	Evansville Professional Sports & Convention Deve Gen Professional Sports Development	6,450,000	6,450,000 44,455
2790/108200	Evansville Professional Sports & Convention Deve Gen Professional Sports Development Loc Professional Sports Development	6,450,000 lopment Fund 44,455 4,445	6,450,00 44,45 4,44
	Evansville Professional Sports & Convention Deve Gen Professional Sports Development Loc Professional Sports Development Totals	6,450,000 lopment Fund 44,455 4,445 48,900	6,450,000 44,455 4,445
	Evansville Professional Sports & Convention Deve Gen Professional Sports Development Loc Professional Sports Development Totals Huntingburg Professional Sports & Convention Dev	lopment Fund 44,455 4,445 48,900 velopment Area	6,450,000 44,455 4,445 48,900
2790/101900	Evansville Professional Sports & Convention Deve Gen Professional Sports Development Loc Professional Sports Development Totals Huntingburg Professional Sports & Convention Dev Gen Professional Sports Development	lopment Fund 44,455 4,445 48,900 velopment Area 7,650	6,450,000 44,455 4,445 48,900
2790/101900	Evansville Professional Sports & Convention Deve Gen Professional Sports Development Loc Professional Sports Development Totals Huntingburg Professional Sports & Convention Dev Gen Professional Sports Development Allen County Professional Sports & Convention Development	6,450,000 lopment Fund 44,455 4,445 48,900 velopment Area 7,650 velopment Area	6,450,000 44,455 4,445 48,900 7,650
2790/101900	Evansville Professional Sports & Convention Deve Gen Professional Sports Development Loc Professional Sports Development Totals Huntingburg Professional Sports & Convention Dev Gen Professional Sports Development Allen County Professional Sports & Convention Dev Gen Professional Sports Development	6,450,000 lopment Fund 44,455 4,445 48,900 velopment Area 7,650 velopment Area 704,291	6,450,000 44,455 4,445 48,900 7,650 704,29
2790/101900	Evansville Professional Sports & Convention Deve Gen Professional Sports Development Loc Professional Sports Development Totals Huntingburg Professional Sports & Convention Dev Gen Professional Sports Development Allen County Professional Sports & Convention Dev Gen Professional Sports Development Loc Professional Sports Development	6,450,000 lopment Fund 44,455 48,900 velopment Area 7,650 velopment Area 704,291 50,709	6,450,000 44,455 4,445 48,900 7,650 704,29 50,705
2790/108200 2790/101900 2790/100200	Evansville Professional Sports & Convention Deve Gen Professional Sports Development Loc Professional Sports Development Totals Huntingburg Professional Sports & Convention Dev Gen Professional Sports Development Allen County Professional Sports & Convention De Gen Professional Sports Development Loc Professional Sports Development Totals	6,450,000 lopment Fund 44,455 4,445 48,900 velopment Area 7,650 velopment Area 704,291 50,709 755,000	6,450,000 44,455 4,445 48,900 7,650 704,29 50,705
2790/101900 2790/100200	Evansville Professional Sports & Convention Deve Gen Professional Sports Development Loc Professional Sports Development Totals Huntingburg Professional Sports & Convention Dev Gen Professional Sports Development Allen County Professional Sports & Convention De Gen Professional Sports Development Loc Professional Sports Development Totals South Bend Professional Sports & Convention Dev	6,450,000 lopment Fund 44,455 4,445 48,900 velopment Area 7,650 velopment Area 704,291 50,709 755,000 velopment Area	6,450,000 44,455 4,445 48,900 7,650 704,29 50,705 755,000
2790/101900 2790/100200	Evansville Professional Sports & Convention Deve Gen Professional Sports Development Loc Professional Sports Development Totals Huntingburg Professional Sports & Convention Dev Gen Professional Sports Development Allen County Professional Sports & Convention De Gen Professional Sports Development Loc Professional Sports Development Totals South Bend Professional Sports & Convention Dev Gen Professional Sports Development	6,450,000 lopment Fund 44,455 48,900 velopment Area 7,650 velopment Area 704,291 50,709 755,000 velopment Area 368,000	6,450,000 44,455 4,443 48,900 7,650 704,29 50,705 755,000
2790/101900 2790/100200	Evansville Professional Sports & Convention Deve Gen Professional Sports Development Loc Professional Sports Development Totals Huntingburg Professional Sports & Convention Dev Gen Professional Sports Development Allen County Professional Sports & Convention Dev Gen Professional Sports Development Loc Professional Sports Development Totals South Bend Professional Sports & Convention Dev Gen Professional Sports Development Professional Sports & Convention Dev	6,450,000 lopment Fund 44,455 4,445 48,900 velopment Area 7,650 velopment Area 704,291 50,709 755,000 velopment Area 368,000 otals	6,450,000 44,453 4,444 48,900 7,650 704,29 50,700 755,000 368,000
2790/101900 2790/100200	Evansville Professional Sports & Convention Deve Gen Professional Sports Development Loc Professional Sports Development Totals Huntingburg Professional Sports & Convention Dev Gen Professional Sports Development Allen County Professional Sports & Convention De Gen Professional Sports Development Loc Professional Sports Development Totals South Bend Professional Sports & Convention Dev Gen Professional Sports Development Professional Sports & Convention Dev Gen Professional Sports Development	6,450,000 lopment Fund 44,455 4,445 48,900 velopment Area 704,291 50,709 755,000 velopment Area 368,000 otals 7,135,580	6,450,000 44,453 4,444 48,900 7,650 704,29 50,709 50,709 755,000 368,000 7,135,580
2790/101900 2790/100200	Evansville Professional Sports & Convention Deve Gen Professional Sports Development Loc Professional Sports Development Totals Huntingburg Professional Sports & Convention Dev Gen Professional Sports Development Allen County Professional Sports & Convention De Gen Professional Sports Development Loc Professional Sports Development Totals South Bend Professional Sports & Convention Dev Gen Professional Sports Development Professional Sports Development Professional Sports & Convention Dev General Fund Local Funds	6,450,000 lopment Fund 44,455 4,445 48,900 velopment Area 704,291 50,709 755,000 velopment Area 368,000 otals 7,135,580 493,970	6,450,000 44,455 4,44 48,900 7,650 704,29 50,709 755,000 368,000 7,135,580 493,970
2790/101900 2790/100200	Evansville Professional Sports & Convention Deve Gen Professional Sports Development Loc Professional Sports Development Totals Huntingburg Professional Sports & Convention Dev Gen Professional Sports Development Allen County Professional Sports & Convention De Gen Professional Sports Development Loc Professional Sports Development Totals South Bend Professional Sports & Convention Dev Gen Professional Sports Development Professional Sports Development Convention Development Professional Sports & Convention Development Convention Development Development Development Professional Sports & Convention Development Totals Totals Totals	6,450,000 lopment Fund 44,455 4,445 48,900 velopment Area 704,291 50,709 755,000 velopment Area 368,000 otals 7,135,580	6,450,00 44,45 4,44 48,90 7,65 704,29 50,70 755,00 368,00 7,135,58 493,97
2790/101900 2790/100200	Evansville Professional Sports & Convention Deve Gen Professional Sports Development Loc Professional Sports Development Totals Huntingburg Professional Sports & Convention Dev Gen Professional Sports Development Allen County Professional Sports & Convention Dev Gen Professional Sports Development Loc Professional Sports Development Totals South Bend Professional Sports & Convention Dev Gen Professional Sports Development Professional Sports & Convention Dev Gen Professional Sports & Convention Dev Gen Professional Sports & Convention Dev Gen Professional Sports & Convention Dev General Fund Local Funds Totals DISTRIBUTIONS TOTALS	6,450,000 lopment Fund 44,455 4,445 48,900 velopment Area 704,291 50,709 755,000 velopment Area 368,000 otals 7,135,580 493,970 7,629,550	6,450,000 44,453 4,444 48,900 7,650 704,29 50,700 755,000 368,000 7,135,580 493,970 7,629,550
2790/101900 2790/100200	Evansville Professional Sports & Convention Deve Gen Professional Sports Development Loc Professional Sports Development Totals Huntingburg Professional Sports & Convention Dev Gen Professional Sports Development Allen County Professional Sports & Convention De Gen Professional Sports Development Loc Professional Sports Development Totals South Bend Professional Sports & Convention Dev Gen Professional Sports Development Professional Sports & Convention Dev General Fund Local Funds Totals DISTRIBUTIONS TOTALS General Fund	6,450,000 lopment Fund 44,455 4,445 48,900 velopment Area 704,291 50,709 755,000 velopment Area 368,000 velopment Area 368,000 otals 7,135,580 493,970 7,629,550 14,741,968	6,450,000 44,453 4,444 48,900 7,650 704,29 50,702 755,000 368,000 7,135,586 493,970 7,629,555 14,890,013
2790/101900	Evansville Professional Sports & Convention Deve Gen Professional Sports Development Loc Professional Sports Development Totals Huntingburg Professional Sports & Convention Dev Gen Professional Sports Development Allen County Professional Sports & Convention Dev Gen Professional Sports Development Loc Professional Sports Development Totals South Bend Professional Sports & Convention Dev Gen Professional Sports Development Professional Sports & Convention Dev Gen Professional Sports & Convention Dev Gen Professional Sports & Convention Dev Gen Professional Sports & Convention Dev General Fund Local Funds Totals DISTRIBUTIONS TOTALS	6,450,000 lopment Fund 44,455 4,445 48,900 velopment Area 704,291 50,709 755,000 velopment Area 368,000 otals 7,135,580 493,970 7,629,550	438,816 6,450,000 44,455 4,445 48,900 7,650 704,29 50,705 755,000 368,000 7,135,580 493,970 7,629,550 14,890,018 2,607,985,586 493,970

#### DISTRIBUTIONS

Account Number State Agency Appropriation Name

Appropriations FY 2005-2006 FY 2006-2007

(This page intentionally left blank.)