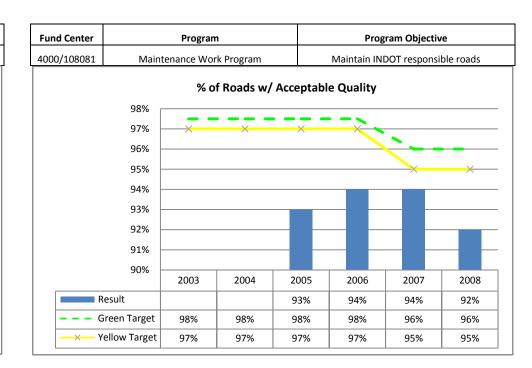
2009-11 Budget Supplement: Program Performance Measures

Volume V: Transportation

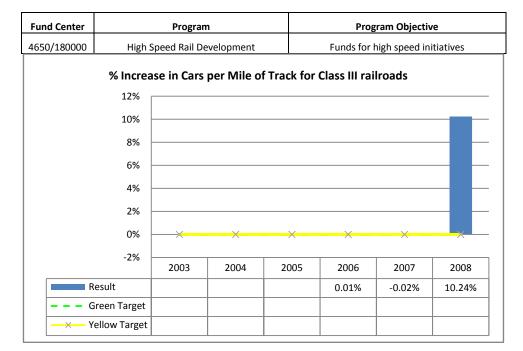
Department of Transportation	1
------------------------------	---

Department of Transportation

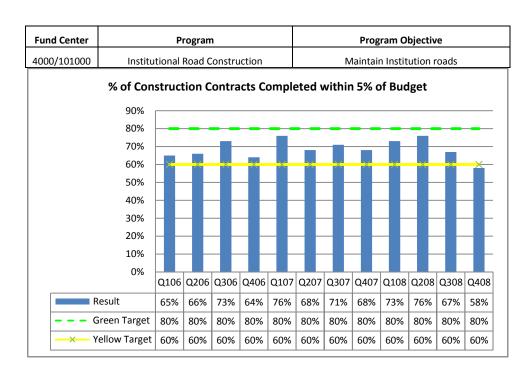
Fund Center		Progran	n		Prog	gram Objectiv	re .
1000/211150	P.S.C.I. I	Railroad Cro	ssing Improv		Provide fu	nds for small	projects
	% Increa	ase in Car	s per Mile	of Track fo	r Class III ra	ailroads	
	10%						
	8%						
	6%						
	4%						
	2%						
	0%	<u></u>	×	×	×	×_	X
	-2%			1			
		2003	2004	2005	2006	2007	2008
Re	esult				0.01%	-0.02%	10.24%
G	reen Target						
			T				



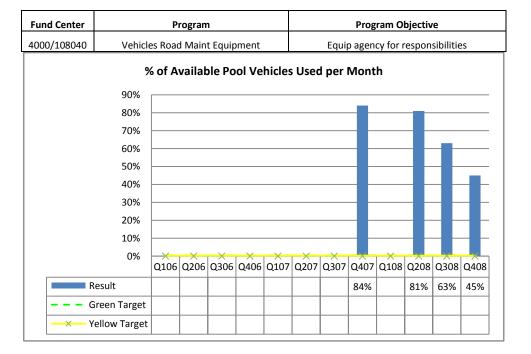
Fund Center		Program	1		Prog	ram Objectiv	e
4000/108080	Maint	tenance Wor	k Program		Maintain INI	DOT responsi	ble roads
		% o	f Bridges w	ı/ an Acce _l	otable Eval	uation	
	98%						
	97%	×	×	×	×		
	96%						
	95%						
	94%						
	93%						
	92%						
	91%						
	90%			I			
		2003	2004	2005	2006	2007	2008
F	Result				96%	95%	95%
0	Green Target	98%	98%	98%	98%	98%	98%
	'ellow Target	97%	97%	97%	97%	97%	97%



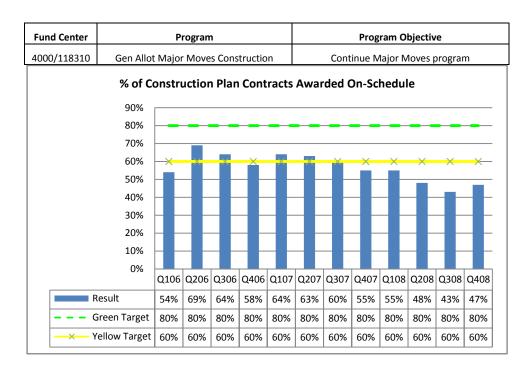
bepar un		Trumb	or tuti	U11 (001	10.7		
Fund Center		Progran	n			Prog	ram Objectiv	re .
1000/211150	P.S.C.I.	Railroad Cro	ssing Improv	,		Provide fur	nds for small	projects
	% Increa	ase in Cars	per Mile o	of Trac	k for	Class III rai	Iroads	
	12%							
	10%							
	8%							
	6%							
	4%							
	2%							
	0%	×	×			×	×	×
	-2%							
	2,0	2003	2004	20	05	2006	2007	2008
R	esult					0.01%	-0.02%	10.24%
– – G	reen Target							
—×— Ye	ellow Target							



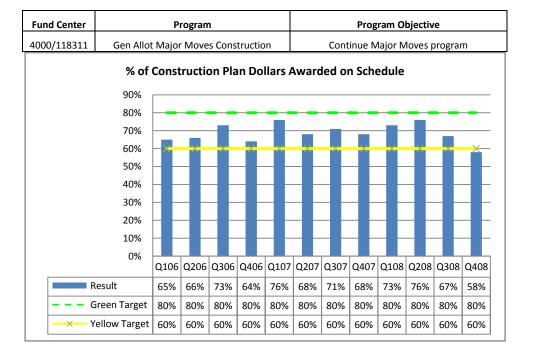
Fund Center		Pı	ogran	1					Prog	ram O	bjectiv	e	
4000/101000	Institu	tional	Road C	onstru	iction			M	laintaiı	n Instit	ution r	oads	
	% (of Con	struc	tion (Contra	acts C	ompl	eted	On-Ti	me			
	90%												
	80%				_					_	_	_	_
	70%												
	60%	_×	×	\rightarrow	×	\rightarrow	×	X	×	×	×	×	×
	50%		+				-	4			_		
	40%		4				-	4	-				
	30%		4				-	4	-			-	-
	20%		4	-	_		-	-	-	_	-	-	-
	10%		4	-			-	4	-			-	-
	0%												
		Q106	Q206	Q306	Q406	Q107	Q207	Q307	Q407	Q108	Q208	Q308	Q408
R	esult	54%	69%	64%	58%	64%	63%	60%	55%	55%	48%	43%	47%
6	ireen Target	80%	80%	80%	80%	80%	80%	80%	80%	80%	80%	80%	80%
	ellow Target	60%	60%	60%	60%	60%	60%	60%	60%	60%	60%	60%	60%



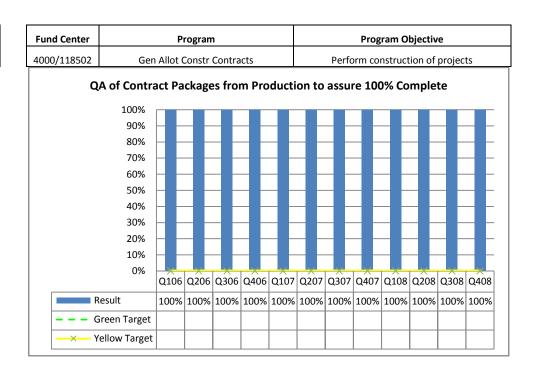
Fund Center		P	rogran	1					Prog	ram O	bjectiv	e	
4000/108040	Vehicle	es Road	d Main	t Equip	ment			Equip	o agen	cy for r	espon	sibilitie	es
		Stock	Rooi	m Inv	entor	y, var	iance	from	goal				
	6%												
	5%	_×	×	×	×	×	×	×	×	×	×	×	_ ×
	4%												
	3%												
	2%												
	1%												
	0%												
	070	Q106	Q206	Q306	Q406	Q107	Q207	Q307	Q407	Q108	Q208	Q308	Q408
	Result							1.00%	1.00%	1.00%	1.00%	1.00%	1.25%
	Green Target	2%	2%	2%	2%	2%	2%	2%	2%	2%	2%	2%	2%
×_	Yellow Target	5%	5%	5%	5%	5%	5%	5%	5%	5%	5%	5%	5%



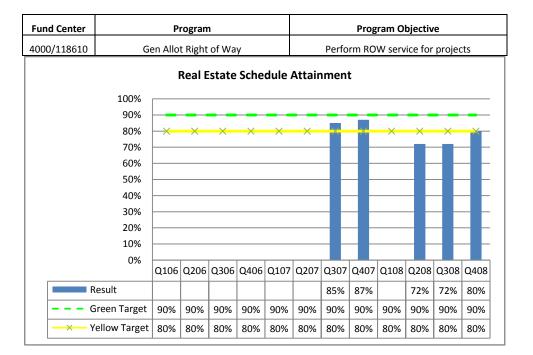
Fund Center		P	rogram	1					Prog	ram O	bjectiv	e	
4000/108070		Ор	eration	าร				En	sure o	peratio	n stan	dards	
9	% Total IND	OT B	udget	•		Consu vatio	•	ROW	, Con	struc	tion 8	k	
	90%												
	80%										_		
	70%												
	60%	×	×	×	×	×	×	×	×	×	×	×	\rightarrow
	50%												
	40%												
	30%												
	20%												
	10%												
	0%	Q106	Q206	Q306	Q406	Q107	Q207	Q307	Q407	Q108	Q208	Q308	Q408
R	esult	59%	58%	66%	74%	69%	74%	70%	82%	74%	78%	79%	83%
 G	ireen Target	65%	65%	65%	65%	65%	65%	65%	65%	65%	65%	65%	65%
	ellow Target	59%	59%	59%	59%	59%	59%	59%	59%	59%	59%	59%	59%



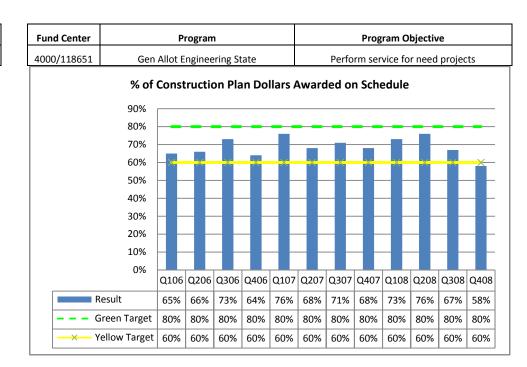
Fund Center		Pi	ogran	1					Prog	ram O	bjectiv	e	
4000/118500	Gen	Allot (Constr	Contra	icts			Perfo	rm co	nstruct	ion of	projec	ts
	% of Co	onstru	ıctior	ı Plan	Cont	racts	Awar	ded (On-Sc	hedul	e		
	90%												
	80%				_	_					_		
	70%												
	60%	-×-	×	-×-	×	×	×	×	×	×	×	×	<u>×</u>
	50%		-	-	-		-	-			_		_
	40%	-	-	-	-	_	-	-	-	-	-	-	-
	30%	-	-	-	-	-	-	-	-	-	-	-	-
	20%	+	-	-	-	_	-	-	-	-	-	-	-
	10%	+	-	-	-	_	-	-	-	-	-	-	-
	0%												
		Q106	Q206	Q306	Q406	Q107	Q207	Q307	Q407	Q108	Q208	Q308	Q408
F	Result	54%	69%	64%	58%	64%	63%	60%	55%	55%	48%	43%	47%
(Green Target	80%	80%	80%	80%	80%	80%	80%	80%	80%	80%	80%	80%
—×\	ellow Target	60%	60%	60%	60%	60%	60%	60%	60%	60%	60%	60%	60%



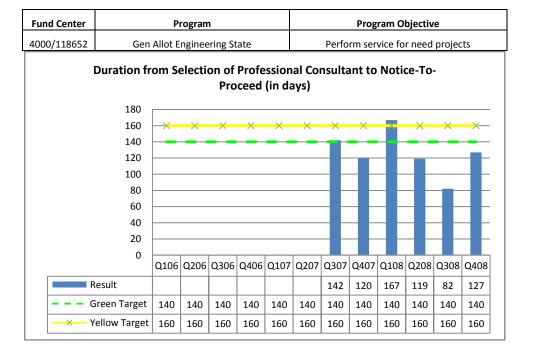
Fund Center		Pi	rogran	1					Prog	ram O	bjectiv	re	
4000/118501	Gen	Allot (Constr	Contra	cts			Perfo	rm co	nstruct	ion of	projec	ts
	% of 90% 80% 70% 60% 50%	Const	ructio	on Pla	nn Dol	llars A	Award	led or	n Sche	edule	1		
	40% 30% 20% 10%								ł	ł		ł	
	070	Q106	Q206	Q306	Q406	Q107	Q207	Q307	Q407	Q108	Q208	Q308	Q408
R	esult	65%	66%	73%	64%	76%	68%	71%	68%	73%	76%	67%	58%
 G	ireen Target	80%	80%	80%	80%	80%	80%	80%	80%	80%	80%	80%	80%
	ellow Target	60%	60%	60%	60%	60%	60%	60%	60%	60%	60%	60%	60%



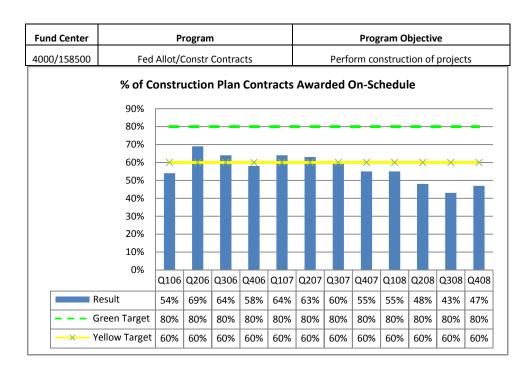
Fund Center		Р	rogran	1					Prog	ram O	bjectiv	/e	
4000/118611	G	en Allo	t Right	of Wa	у			Perfo	rm RO	W serv	ice for	· projed	cts
			Perc	entag	e of (Conde	emnat	ions					
	12%												
	10%	_×	×	×	×	×	×	×	Ă	×	×	×	<u>~</u>
	8%												
	6%							+			-		
	4%										_		
	2%												
	0%												
		Q106	Q206	Q306	Q406	Q107	Q207	Q307	Q407	Q108	Q208	Q308	Q408
	Result							8%	10%		7%	9%	
	Green Target	6%	6%	6%	6%	6%	6%	6%	6%	6%	6%	6%	6%
×_	Yellow Target	10%	10%	10%	10%	10%	10%	10%	10%	10%	10%	10%	10%



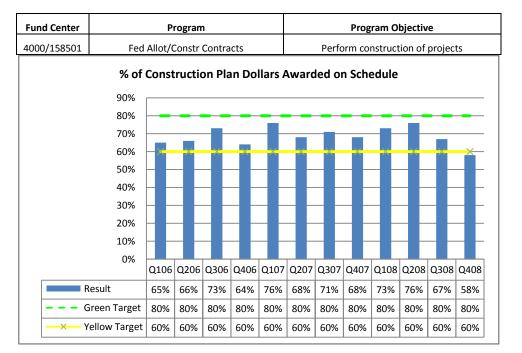
Fund Center		Pi	rogran	1					Prog	ram O	bjectiv	е	
4000/118650	Gen	Allot E	nginee	ering St	ate			Perfo	rm ser	vice fo	r need	projec	ts
	% of C	onstru	uction	ı Plan	Cont	racts	Awar	ded (On-Sc	hedul	e		
	90%												
	80%				_	_					_		
	70%												
	60%	\rightarrow	×	×	×	×	×	×	×	×	×	×	_ ×
	50%		-	-	-	-	_	-			_		
	40%		-	-	-	-	-	-	-	-	-		
	30%		-		-			-				-	
	20%		-	-			-		-				
	10%						-		-				
	0%												
		Q106	Q206	Q306	Q406	Q107	Q207	Q307	Q407	Q108	Q208	Q308	Q408
F	Result	54%	69%	64%	58%	64%	63%	60%	55%	55%	48%	43%	47%
	Green Target	80%	80%	80%	80%	80%	80%	80%	80%	80%	80%	80%	80%
—×— Y	'ellow Target	60%	60%	60%	60%	60%	60%	60%	60%	60%	60%	60%	60%



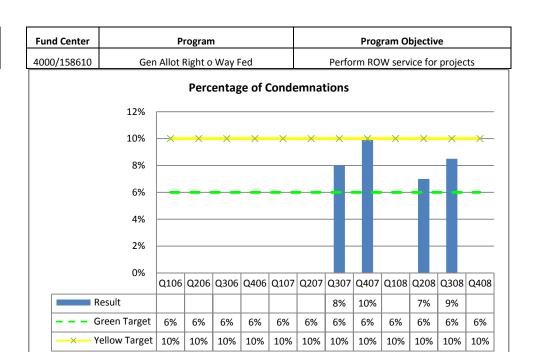
cpar tii	icht of	Hu	115	<i>,</i>	atr	OII (COI	16.7					
Fund Center		Pi	rogran	1					Prog	ram O	bjectiv	e	
4000/118700	Ge	en Allot	HPR F	rograr	n			Planr	ning an	d Rese	arch ir	nitiative	es
	% of Re	searcl	h Proj	jects v	which	resu	lt in a	n Imp	leme	ntati	on		
	100%												
	90%												
	80%												
	70%												
	60%				No	Hict	orica	ıl Dat	· 2				
	50%				INC	11130	Orica	ıı Dat	.a				
	40%												
	30%												
	20%												
	10%												
	0%	X Q106	X Q206	X Q306	X Q406	X Q107	X Q207	X Q307	X Q407	X Q108	X Q208	X Q308	X Q408
6	ireen Target												
—×— Y	ellow Target												

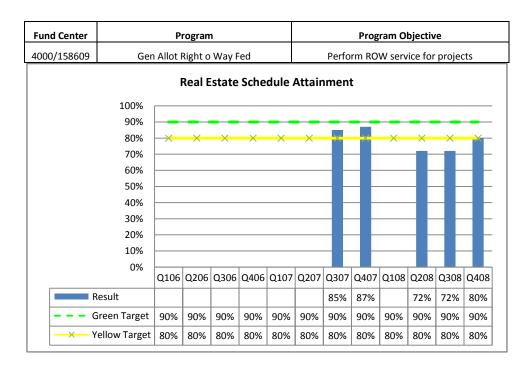


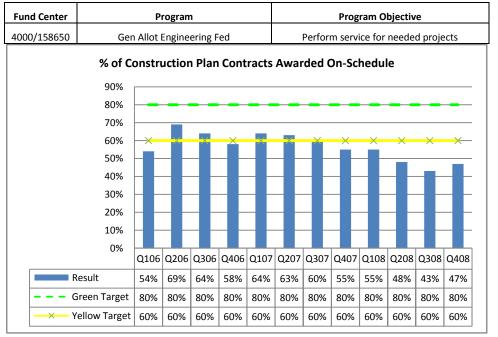
Fund Center		P	rogran	1					Prog	ram O	bjectiv	e	
4000/158160	Fed	Federal funds to local units											
	% of	LPAs	Subm	itting	the S	Stand	ard Q	uarte	rly Re	port			
	90%												
	80%					_				_			
	70%												
	60%	_×	×	×	×	×	×	×	×	×	×	×	_
	50%										+	+	
	40%										+	+	
	30%												
	20%												
	10%										-	-	
	0%	0100	0206	0206	0.406	0407	0207	0207	0.407	0400	0200	0200	0.400
		Q106	Q206	Q306	Q406	Q107	Q207	Q307	Q407	Q108	-	Q308	Q408
F	Result										63%	64%	
(Green Target	80%	80%	80%	80%	80%	80%	80%	80%	80%	80%	80%	80%
	ellow Target	60%	60%	60%	60%	60%	60%	60%	60%	60%	60%	60%	60%



Fund Center		P	rogran	1					Prog	ram O	bjectiv	e			
4000/158502	Fed	Allot/0	Constr	Contra	cts		Perform construction of projects								
Q	(A of Contra	act Pa	ckage	es froi	m Pro	ducti	on to	assuı	re 100	0% Co	mple	te			
	100%														
	90%														
	80%														
	70%					-						-	-		
	60%		-		-	_						_	-		
	50%		-		-	_			_			_	-		
	40%		_		_				-			-	-		
	30%		_		_								-		
	20%		_		_								-		
	10%					_						_	_		
	0%	×	X	X	X	X	X	X	X	X	X	X	×		
		Q106	Q206	Q306	Q406	Q107	Q207	Q307	Q407	Q108	Q208	Q308	Q408		
F F	Result	100%	100%	100%	100%	100%	100%	100%	100%	100%	100%	100%	100%		
(Green Target														
—×— \	ellow Target							İ							



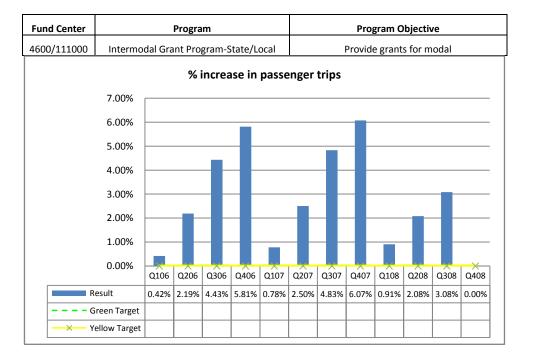




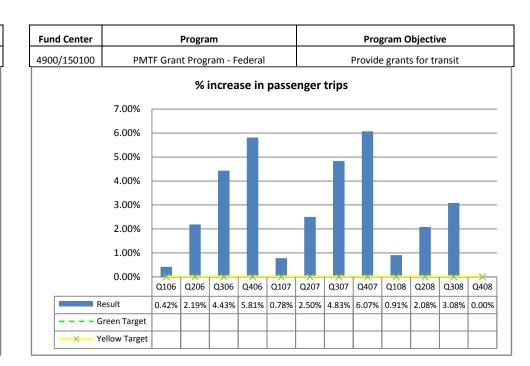
Depai in	icht of	11 a	ոշբ	ווטי	aur	ווע	CUI	ııı						
Fund Center		Pi	rogran	1					Prog	ram O	bjectiv	re		
4000/158651	Ger	Allot I	Engine	ering F	ed	Perform service for needed projects								
	% of	Const	ructio	on Pla	ın Do	llars /	Award	led o	n Sch	edule				
	90%													
	80%		_								-			
	70%						_		_					
	60%	$-\times$	\rightarrow	\rightarrow	\rightarrow	×	\rightarrow	\rightarrow	×	×	×	×	×	
	50%		-	-	-	-	-	-	_				-	
	40%	\vdash	-	-	-	-		-	_	-		_	-	
	30%	-	-	-	-	-	-	-	_	_		_	-	
	20%		-	-	-	-	-	-	_	_			-	
	10%		-	-	-	_	_	_	_	_		_	_	
	0%													
		Q106	Q206	Q306	Q406	Q107	Q207	Q307	Q407	Q108	Q208	Q308	Q408	
F	Result	65%	66%	73%	64%	76%	68%	71%	68%	73%	76%	67%	58%	
0	Green Target	80%	80%	80%	80%	80%	80%	80%	80%	80%	80%	80%	80%	
—×— Y	'ellow Target	60%	60%	60%	60%	60%	60%	60%	60%	60%	60%	60%	60%	

Fund Center		P	rogran	1			Program Objective								
4000/158700	Н	PR Pro	gram-l	Federa	I		Planning and Research initiatives								
	% of Re	searc	h Proj	jects v	which	resu	lt in a	n Imp	oleme	ntatio	on				
	100%														
	90%														
	80%														
	70%														
	60%					No H	listor	ical E	ata						
	50%														
	40%														
	30%														
	20%														
	10%														
	0%	X Q106	X Q206	X Q306	X Q406	X Q107	X Q207	X Q307	X Q407	X Q108	X Q208	X Q308	X Q408		
 G	ireen Target														
	ellow Target														

Fund Center		Pi	ogram	1					Prog	ram O	bjectiv	e		
4000/158652	Ger	Allot I	Engine	ering F	ed		Perform service for needed projects							
ı	Duration fr	om Se	electio			ssion (in da		nsulta	ant to	Noti	ce-To	-		
	180													
	160	\rightarrow	×	×	×	×	×	×	×	×	×	×	_ ×	
	140									_				
	120							-		-				
	100													
	80													
	60													
	40													
	20													
	0	Q106	Q206	Q306	Q406	Q107	Q207	Q307	Q407	Q108	Q208	Q308	Q408	
R	esult							142	120	167	119	82	127	
G	reen Target	140	140	140	140	140	140	140	140	140	140	140	140	
—×— Y	ellow Target	160	160	160	160	160	160	160	160	160	160	160	160	



Jepai tili		'		P 0 -		-	(00)							
Fund Center			Progra	m					Prog	gram O	bjectiv	/e		
4600/151000	Interm	odal Gr	ant Pr	ogram	- Fede	ral	Provide grants for modal							
			% i	increa	se in	passe	nger	trips						
	7.00%													
	6.00%													
	5.00%								-					
	4.00%				+				-					
	3.00%				+									
	2.00%											+		
	1.00%													
	0.00%	Q106	Q206	Q306	Q406	Q107	Q207	Q307	Q407	Q108	Q208	Q308	X Q408	
Re	esult	0.42%	2.19%	4.43%	5.81%	0.78%	2.50%	4.83%	6.07%	0.91%	2.08%	3.08%	0.00%	
G	reen Target													
——— Ye	ellow Target													



Fund Center			Progra	m					Prog	gram O	bjectiv	/e		
4900/110100	PM	ITF Gra	nt Pro	gram -	State		Provide grants for transit							
			% i	increa	se in	passe	nger	trips						
	7.00%													
	6.00%													
	5.00%													
	4.00%													
	3.00%													
	2.00%													
	1.00%													
	0.00%	Q106	Q206	Q306	Q406	Q107	Q207	Q307	Q407	Q108	Q208	Q308	Q408	
Re	sult	0.42%	2.19%	4.43%	5.81%	0.78%	2.50%	4.83%	6.07%	0.91%	2.08%	3.08%	0.00%	
 Gr	een Target													
—×— Ye	llow Target													

