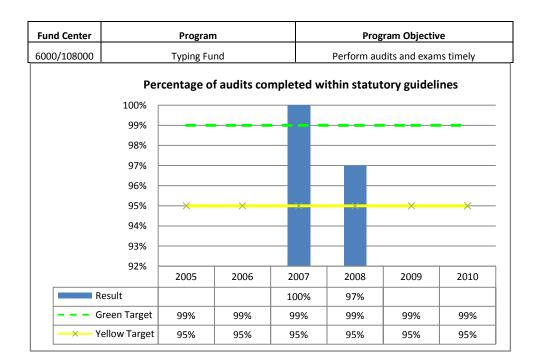
2009-11 Budget Supplement: Program Performance Measures

Volume I: General Government

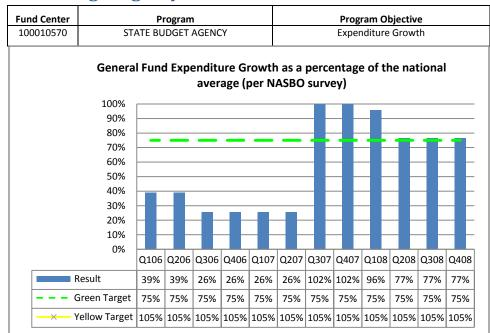
State Board of Accounts	1
State Budget Agency	2
Public Employees Retirement Fund	3
Department of Revenue	5
Indiana Gaming Commission	6
Indiana Horse Racing Commission	8
Department of Local Government Finance	10
Indiana Board of Tax Review	11
Department of Administration	12
State Personnel Department	15
State Employees' Appeals Commission	20
Technology	21
Commission on Public Records	25
Public Access Counselor	26
Secretary of State - Election Division	27
Inspector General	28
Faith Based & Community Initiatives	29

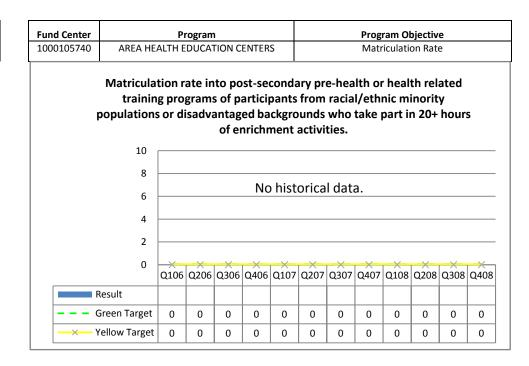
State Board of Accounts

Fund Center		Progran	n		Prog	ram Objectiv	re e
.000/100800	Bd of	Accounts - I	Field Exam		Perform au	dits and exan	ns timely
	Per	entage o	f audits co	mnleted w	rithin statut	orv guideli	ines
	100% -	cirtuge o	r dudits co	inpicted W	Termi Statu	ory guiden	
	99%						
	98%						
	97%						
	96%						
	95%	×	×	×	×	×	×
	94%						
	93%						
	92%		1				
		2005	2006	2007	2008	2009	2010
Re	esult			100%	97%		
G	reen Target	99%	99%	99%	99%	99%	99%
	ellow Target	95%	95%	95%	95%	95%	95%

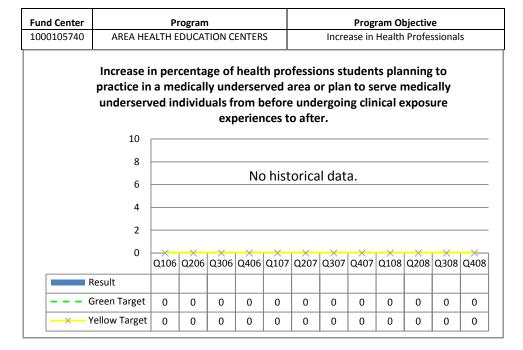


State Budget Agency

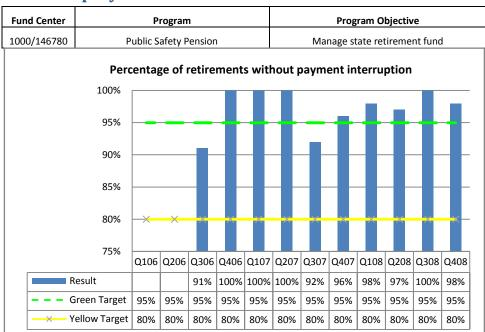


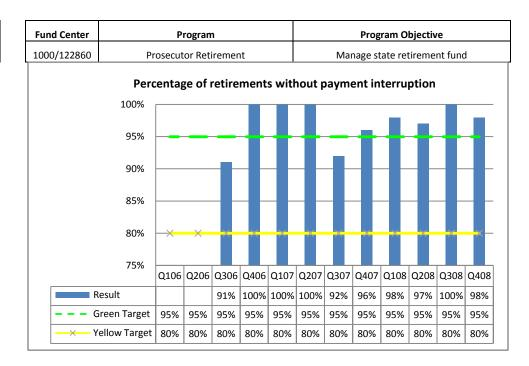


Fund Center		Program	1		Prog	ram Objectiv	e
100010570	STA	TE BUDGET	AGENCY		Reversion	ns to General	Fund
	Total An	nual Reve	rsions to t	he Genera	l Fund (non	-capital) in	millions
	\$140						
	\$120						
	\$100						
	\$80	×	×	×	*	×	_
	\$60						
	\$40						
	\$20						
	\$0						
	,	2003	2004	2005	2006	2007	2008
R	esult		\$63.4	\$60.7	\$124.9	\$118.6	\$132.8
G	reen Target	\$125	\$125	\$125	\$125	\$125	\$125
——— Y	ellow Target	\$75	\$75	\$75	\$75	\$75	\$75

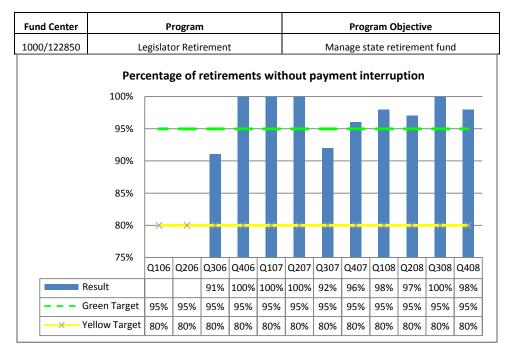


Public Employees Retirement Fund





Fund Center		P	rogran	1					Prog	ram O	bjectiv	re .	
1000/120720	J	udges I	Pensio	n Fund				Mar	nage st	ate ret	tireme	nt func	l
		entag	ge of	retire	ment	s with	nout p	oaymo	ent in	terru	ption		
	100%												_
	95%												
	90%												
	85%												
	80%	_×_	×	×	×	×	×	×	×	×	×	×	- ×-
	75%												
		Q106	Q206	Q306	Q406	Q107	Q207	Q307	Q407	Q108	Q208	Q308	Q408
R	esult			91%	100%	100%	100%	92%	96%	98%	97%	100%	98%
G	reen Target	95%	95%	95%	95%	95%	95%	95%	95%	95%	95%	95%	95%
Y	ellow Target	80%	80%	80%	80%	80%	80%	80%	80%	80%	80%	80%	80%



Public Employees Retirement Fund (cont'd)

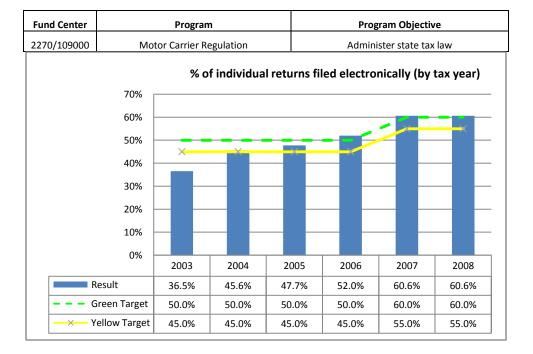
ublic Eli	ipioye	C3 I	CU	CII	ICII	tiu	mu	CU	III (<u> </u>			
Fund Center		P	rogran	1					Prog	ram O	bjectiv	e	
6520/107200		P.E.R.f	. Oper	ating				Mar	nage st	ate ret	ireme	nt func	l
			5 yea	ar act	ual re	turn	vs. ac	tuaria	ally ta	rgete	d ret	urn	
	3%												
	2%												
	1% 0%				~					~			
	-1%		^	^	^	^			^	^	^		
	-2%												
	-3%												
	-4%												_
	-5%												_
	-6%												
	-7%												
	-8%	Q106	Q206	Q306	Q406	Q107	Q207	Q307	Q407	Q108	Q208	Q308	Q408
R	esult										1.6%	-1.6%	-7.0%
G	reen Target	0%	0%	0%	0%	0%	0%	0%	0%	0%	0%	0%	0%
—×— Y	ellow Target	0%	0%	0%	0%	0%	0%	0%	0%	0%	0%	0%	0%

Department of Revenue

Fund Center			Progr	am					Pro	gram C	Objectiv	ve	
1000/100900	R	evenue	e Dept	Coll - A	dmin				Admir	ister st	tate tax	k law	
	Co	ost pe	r taxp	ayer	(Gene	eral Fu	ınd oı	nly)					
	\$17.00												
	\$16.50	<u> </u>	×	×	×	×	×	×	×	×	×	×	- ×-
	\$16.00												
	\$15.50	-	-	-									
	\$15.00		4	-		-							
	\$14.50		-	-	-	-		-	-	+			_
	\$14.00		-	-	-	-	-	-	-	+			_
	\$13.50						4			_			
	\$13.00												
	7-0.00	Q106	Q206	Q306	Q406	Q107	Q207	Q307	Q407	Q108	Q208	Q308	Q408
Re	esult	\$15.59	\$15.63	\$15.63	\$15.50	\$15.45	\$14.59	\$15.43	\$14.95	\$14.95	\$14.26	\$14.19	\$15.50
G	reen Target	\$15.50	\$15.50	\$15.50	\$15.50	\$15.50	\$15.50	\$15.50	\$15.50	\$15.50	\$15.50	\$15.50	\$15.50
	ellow Target	\$16.50	\$16.50	\$16.50	\$16.50	\$16.50	\$16.50	\$16.50	\$16.50	\$16.50	\$16.50	\$16.50	\$16.50

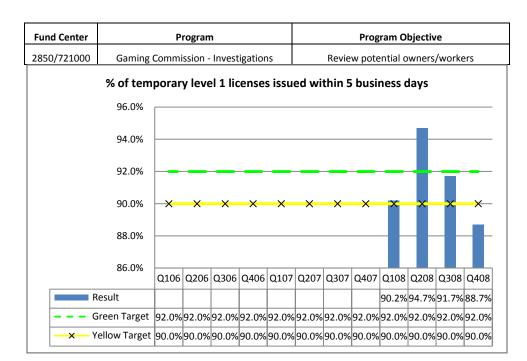
Fund Center		Progran	1			Р	rogra	m Objecti	ve
3010/109420	M	otor Vehicle	Fuel Tax			Adn	niniste	er state ta	x law
	70%	% o	f individua	l retur	ns fil	led elect	roni	cally (by	tax year)
	60%							. 61	-
	50%				_				
	40%	×							
	30%				H				
	20%				H				
	10%			_	H			_	
	0%								
		2003	2004	200)5 	2006		2007	2008
R	tesult	36.5%	45.6%	47.7	'%	52.0%		60.6%	60.6%
	reen Target	50.0%	50.0%	50.0)%	50.0%		60.0%	60.0%
Y	ellow Target	45.0%	45.0%	45.0)%	45.0%		55.0%	55.0%

Fund Center		Program	1		Prog	ram Objectiv	/e
1000/100900	Reve	enue Dept Co	ll - Admin		Admini	ster state tax	(law
	70% 60% 50% 40% 30% 20%	% o	findividua	l returns	s filed electro	nically (by	tax year)
	0%	2003	2004	2005	2006	2007	2008
R	esult	36.5%	45.6%	47.7%	52.0%	60.6%	60.6%
G	reen Target	50.0%	50.0%	50.0%	50.0%	60.0%	60.0%
	ellow Target	45.0%	45.0%	45.0%	45.0%	55.0%	55.0%

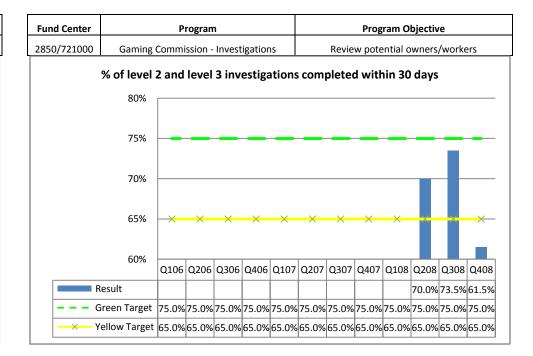


Indiana Gaming Commission

Fund Center		P	rogran	1					Prog	ram O	bjectiv	re	
2650/110000	Chari	ty Gan	ning En	forcen	nent			Adm	inister	and m	onitor	license	es
	Nu	mber	of ins	pecti	ons o	f qua	lified	orgar	nizatio	ons			
	1												
	0.9												
	0.8												
	0.7												
	0.6			NI	ր Hic	toric	al Da	ta					
	0.5			IN	2 1113	toric	ат Ба	ιa					
	0.4												
	0.3												
	0.2												
	0.1												
	0	0106	0306	0306	0406	0107	0207	Q307	0407	0100	0200	0200	0409
		Q106	Q206	Q306	Q406	Q107	Q207	Q307	Q407	Q108	Q208	Q308	Q408
R	esult												
– – G	reen Target												
Y	ellow Target												



Fund Center		P	rogran	า					Prog	ram O	bjectiv	e	
2850/101900	Gaming C	Commis	ssion -	Admin	istratio	n		Revie	w pote	ntial o	wners	/worke	ers
	%	of wa	aiver	reque	sts ar	ıswer	ed w	ithin	30 da	ys			
	90%												
	80%												
	70%												
	60%	- -			_						_		-
	50%												-
	40%	-×-	×	×	×	×	×	×	×	×	×	×	- ×-
	30%												-
	20%												-
	10%										-	-	-
	0%												
		Q106	Q206	Q306	Q406	Q107	Q207	Q307	Q407	Q108	Q208	Q308	Q408
	Result									0%	24%	33%	83%
	Green Target	60%	60%	60%	60%	60%	60%	60%	60%	60%	60%	60%	60%
	ellow Target	40%	40%	40%	40%	40%	40%	40%	40%	40%	40%	40%	40%



Indiana Gaming Commission (cont'd)

65.0%

60.0%

Result

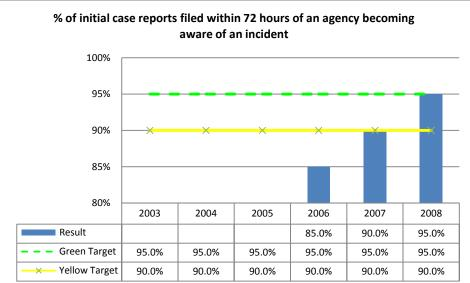
nalana G	raming	Commission (co	ntaj
Fund Center		Program	Program Objective
6000/141320	G	aming Investigations	Review potential owners/workers
	% of tem	porary level 1 licenses issu	ed within 5 business days
	96%		
	94%		
	92%		
	90%		× × × - ×

	90%	_×	×	×	×	×	×	×	×	×	×	×	- ×-
	88%									+			
	86%	Q106	Q206	Q306	Q406	Q107	Q207	Q307	Q407	Q108	Q208	Q308	Q408
F	Result									90.2%	94.7%	91.7%	88.7%
	Green Target	92.0%	92.0%	92.0%	92.0%	92.0%	92.0%	92.0%	92.0%	92.0%	92.0%	92.0%	92.0%
Y	'ellow Target	90.0%	90.0%	90.0%	90.0%	90.0%	90.0%	90.0%	90.0%	90.0%	90.0%	90.0%	90.0%
Fund Center		P	rogran	n					Prog	ram O	bjectiv	re	
Fund Center 6000/141320	Gaming (istratio	on		Revie				'e /worke	ers
6000/141320	% of level	Commi	ssion -	Admin			com		w pote	ential o	wners	/worke	ers
6000/141320		Commi	ssion -	Admin			com		w pote	ential o	wners	/worke	ers

Q106 Q206 Q306 Q406 Q107 Q207 Q307 Q407 Q108 Q208 Q308 Q408

- Green Target 75.0% 75.

Fund Center	Program	Program Objective
6000/151700	Gaming Enforcement Agent Cost	Administer and monitor licenses
%	of initial case reports filed within 72	hours of an agency becoming

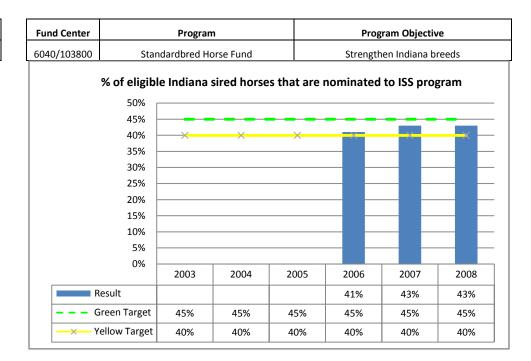


General Government Page I-7

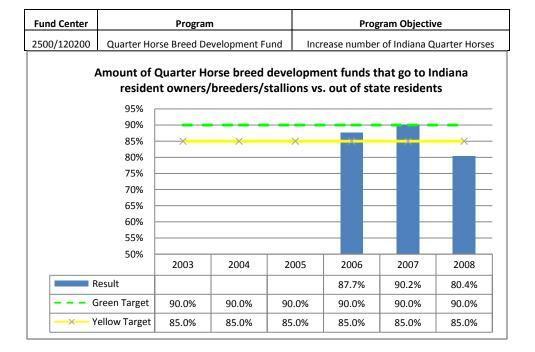
70.0% 73.5% 61.5%

Indiana Horse Racing Commission

Fund Center		Progran	n		Prog	ram Objectiv	/e
2500/120000	Standard Br	ed Breed De	velopment F	und N	∕leasure quali	ty of Indiana	bred horses
	% of purs	es earned	-	sired hors	ses compet ks	ing in oper	1
	70%						
	60%						
	50%	×	×	×	\rightarrow	\rightarrow	
	40%						
	30%						
	20%						
	10%						
	0%						2222
		2003	2004	2005	2006	2007	2008
R	Result				58%	58%	60%
@	Green Target	60%	60%	60%	60%	60%	60%
Y	ellow Target	50%	50%	50%	50%	50%	50%



Fund Center		Program	1			Prog	ram Objectiv	re
2500/120100	Thoroughbi	ed Breed De	velopment F	und	Incr	ease number	of Indiana Tl	noroughbreds
	Amount Indiana res		•			pment awa	•	
	85%							
	80%							
	75%							
	70%				_			
	65%							
	60%	×	×			×		
	55%							
	50%							
		2003	2004	20	05	2006	2007	2008
R	esult					66.1%	80.3%	64.3%
6	ireen Target	70.0%	70.0%	70.	0%	70.0%	70.0%	70.0%
Y	ellow Target	60.0%	60.0%	60.	0%	60.0%	60.0%	60.0%

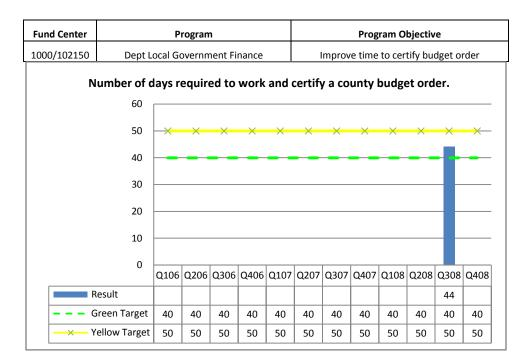


Indiana Horse Racing Commission (cont'd)

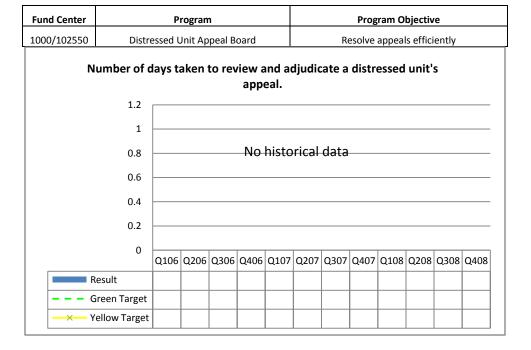
ilulalia II	OI SC I	uci	<u></u>	3011		3310) 11	COII	it u				
Fund Center		P	rogran	1					Prog	ram O	bjectiv	e	
2500/100100	Indian	a Horse	e Racir	g Ope	rating		Provi	ide ove	rsight	of the	horse	racing	industry
	N (umbe	r of v	ehicle	and	tack ı	room	searc	hes				
	20												
	15												\blacksquare
	10												* — * — * * * * * * * * * * * * * * * *
	5				~			~					
	U	Q106	Q206	Q306	Q406	Q107	Q207	Q307	Q407	Q108	Q208	Q308	Q408
Re	esult									0	2	17	20
– – G	reen Target									0	7	7	11
Ye	ellow Target									0	6	6	8

Department of Local Government Finance

Fund Center		P	rogran	1					Prog	ram O	bjectiv	e	
1000/102150	Dept L	ocal Go	vernn	nent Fi	nance		lı .	mprov	e comp	oliance	% of c	ounty	data
P	ercentage (of cou	inty d	ata s	ets co	mplia	ınt wi	ith sta	ate da	ıta sta	andar	ds.	
	100%												
	90%												
	80%										× /		
	70%	_ X	×	X	×	×	×	X	-				
	60%									-			
	50%					_				-	_		
	40%					-	-			-			_
	30%						-						
	20%												
	10%												
	0%												
		Q106	Q206	Q306	Q406	Q107	Q207	Q307	Q407	Q108	Q208	Q308	Q408
R	esult			40.6%	46.4%	55.2%	55.2%	65.7%	73.1%	76.2%	79.2%	84.0%	89.7%
G	ireen Target	100%	100%	100%	100%	100%	100%	100%	100%	100%	100%	100%	100%
<u>→</u> ×— Y	ellow Target	75%	75%	75%	75%	75%	75%	75%	75%	75%	75%	75%	75%



Fund Center		Р	rogran	1					Prog	ram O	bjectiv	e	
1000/102150	Dept L	ocal G	overnn	nent Fi	nance			Improv	e time	to app	orove r	atio st	udy
N	lumber of d	-								-		ıa	
	35												
	30												
	25												
	20												
	15											+	
	10											-	
	5	<u>×</u>	×	×	×	×	×	×	×	×	×		<u>×</u>
	0	0406	0206	0206	0.406	0407	0207	0207	0.407	0400	0200	0200	0.400
		Q106	Q206	Q306	Q406	Q107	Q207	Q307	Q407	Q108	Q208		Q408
F	Result											29	
(Green Target	3	3	3	3	3	3	3	3	3	3	3	3
	'ellow Target	5	5	5	5	5	5	5	5	5	5	5	5



Indiana Board of Tax Review

- - - Green Target | 98% | 98%

Yellow Target | 95% | 95%

													
Fund Center		F	rograi	n					Pro	gram C	bjectiv	⁄e	
1000/101460	Indi	ana Bo	ard of	Tax Re	view				Re	view ta	x case:	s	
P	ercentage 100%	of cas	ses re	solve	d witl	hout g	going	to ta	x cou	rt			_
	95%	_×	×	×	×	×	×	×	×	->< -	×	×	×-
	90%												
	85%												
	80%												-
75%	Q106	Q206	Q306	Q406	Q107	Q207	Q307	Q407	Q108	Q208	Q308	Q408	
F	Result						98.4%	86.3%	98.3%	99.0%	89.0%	99.0%	98.19

98% 98%

95%

95%

98%

95%

98%

95%

98%

95%

98%

95%

98%

98%

95% 95% 95%

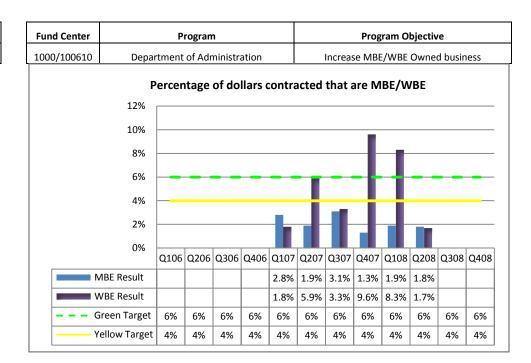
98%

98%

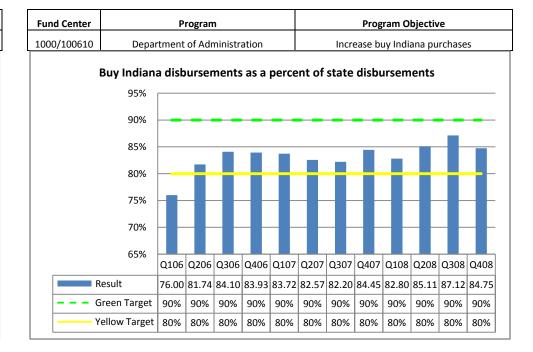
95%

Department of Administration

Fund Center		P	rogran	1					Prog	ram O	bjectiv	e	
1000/100610	Depar	tment	of Adr	ninistra	ation			Ope	rate G	overnn	nent C	omple	x
	c	pera	ting c	ost pe	er squ	are fo	oot (G	over	nmen	t Con	nplex)	
	1												
	0.9												
	0.8												
0.7 No historical data													
No historical data													
	0.5												
	0.4												
	0.3												
	0.2												
	0.1												
	0												
		Q106	Q206	Q306	Q406	Q107	Q207	Q307	Q407	Q108	Q208	Q308	Q408
R	esult												
G	reen Target												
Y	ellow Target												



Fund Center			Progra	m					Prog	gram O	bjectiv	/e	
1000/100610	Dep	artmer	nt of Ac	dminist	ration			Lea	se off-	campu	ıs offic	e space	9
		Cost	oer so	luare	foot o	of offi	ce spa	ace					
	\$16.00												
	\$14.00												
	\$12.00		_		_		•	-	- -	-	_		
	\$10.00	\$10.00											
	\$8.00						-						
	\$6.00								_	-	+		
	\$4.00								-	-	+		
	\$2.00								-	-	+		
	\$0.00												
		Q106	Q206	Q306	Q406	Q107	Q207	Q307	Q407	Q108	Q208	Q308	Q408
R	esult						\$12.1	\$12.0	\$12.0	\$12.6	\$12.7	\$13.6	\$13.5
G	reen Target	\$11.5	\$11.5	\$11.5	\$11.5	\$11.5	\$11.5	\$11.5	\$11.5	\$11.5	\$11.5	\$11.5	\$11.5
Y	ellow Target	\$12.0	\$12.0	\$12.0	\$12.0	\$12.0	\$12.0	\$12.0	\$12.0	\$12.0	\$12.0	\$12.0	\$12.0

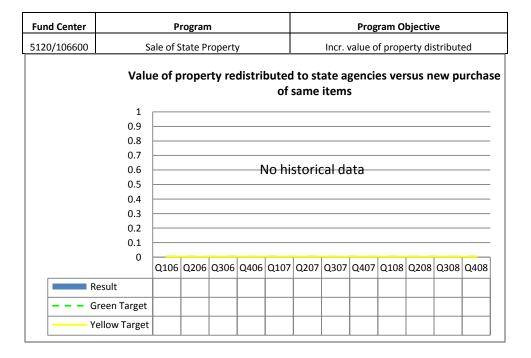


Department of Administration (cont'd)

Fund Center		P	rogran	1					Prog	ram O	bjectiv	e	
1000/100610	Depar	tment	of Adr	ninistr	ation			Mar	nage P	ublic W	orks F	roject	5
	P	ercen	t of p	rojec	ts cor	nplet	ed on	ı-time	and	on-bı	ıdget		
	90%												
	80%	-	_					_					-
	70%												Ŧŀ
	60%					-				-		-	-
	50%					-	-	-	-			-	_
	40%					+	-	+	-		-	+	_
	30%					+	-	+	-	-	-	+	-
	20%												_
	10%					-	-	+	-	+	-	-	
	0%	Q106	Q206	Q306	Q406	Q107	Q207	Q307	Q407	Q108	Q208	Q308	Q408
	Result					66%	62%	62%	60%	71%	50%	75%	83%
	Green Target	80%	80%	80%	80%	80%	80%	80%	80%	80%	80%	80%	80%
	Yellow Target	75%	75%	75%	75%	75%	75%	75%	75%	75%	75%	75%	75%

Fund Center		Р	rogran	n					Prog	ram O	bjectiv	e		
1000/210650		Pape	r Recy	cling				Incre	ease re	venue	from r	ecyclin	ıg	
	Rev	enue/	from	recy	cled n	nater	ials in Com		ndiar	na Go	verne	ment	Cente	
	1													
	0.9													
	0.8													
	0.7		No lette de la description											
	0.6	No historical data												
	0.5													
	0.4													
	0.3													
	0.2													
	0.1													
	0	Q106	Q206	Q306	Q406	Q107	Q207	Q307	Q407	Q108	Q208	Q308	Q408	
R	esult													
G	reen Target													
Y	ellow Target													

Fund Center			Progra	m					Pro	gram O	bjectiv	/e	
1000/210560		IDOA P	arking	Faciliti	es			Inc	rease r	evenue	from	garage	s
	\$25.00	Parki	ng ga	rage r	net in	come	per s	pace					
	\$20.00												
	\$15.00		_									1	
	\$10.00					+	+	_				╂	
	\$5.00					+	+		╂			╂	╂
	\$0.00	0406	0206	0206	0.100	0407	0207	0207	0.407	0400	0200	0200	0.400
R	esult	Q106	Q206	Q306	Q406	Q107 \$13.7	Q207 \$20.7	Q307 \$7.87	Q407 \$8.46	Q108 \$5.87	Q208 \$6.49	Q308 \$17.7	Q408 \$10.6
l	reen Target	\$17.1	\$17.1	\$17.1	\$17.1	_	i i	-	ļ.	\$17.1	\$17.1	-	\$17.1
	ellow Target	· .	<u> </u>	\$15.7	\$15.7	\$15.7	\$15.7	\$15.7	\$15.7	\$15.7	\$15.7	\$15.7	\$15.7



Department of Administration (cont'd)

Fund Center		P	rograi	m					Prog	ram O	bjectiv	re	
5220/106200	Mot	or Poo	l Revol	ving R	otary			Re	duce th	ne size	of stat	e fleet	
	ı	Percei	nt rec	luctio	n in s	tate f	leet						
	5%												
	4%												-
	3%												-
	2%											_	-
	1%	_											_
	0%												
	-1%												
	-2%												
	-2/0	Q106	Q206	Q306	Q406	Q107	Q207	Q307	Q407	Q108	Q208	Q308	Q408
R	esult					-1.54	0.00%	0.30%	-1.10	0.30%	-0.59	3.93%	4.30%
G	ireen Target	0.75%	0.75%	0.75%	0.75%	0.75%	0.75%	0.75%	0.75%	0.75%	0.75%	0.75%	0.75%
Y	ellow Target	0.625	0.625	0.625	0.625	0.625	0.625	0.625	0.625	0.625	0.625	0.625	0.625

Fund Center		P	rogran	n					Prog	ram O	bjectiv	e	
5290/106900		Wa	r Surp	lus				Increa	se valı	ue of re	edistrik	outed p	ro
	V	alue	of Fed	deral	surpli	us dis	tribut	ed to	state	and	local	entiti	es
	1												
	0.9												
	0.8												
	0.7												
	0.6				No h	istor	ical c	ata					
	0.5												
	0.4												
	0.3												
	0.2												
	0.1												
	0	Q106	Q206	Q306	Q406	Q107	Q207	Q307	Q407	Q108	Q208	Q308	Q408
R	lesult												
G	reen Target												
	ellow Target												

Fund Center	Program	Program Objective
5220/106700	Aviation Division	Manage flight operations

Fund Center		Pı	rogran	า					Prog	ram O	bjectiv	e	
6000/145770	Minority	/ Busin	ess Ent	terpris	e Gran	t		Incre	ase val	ue of c	lient c	ontrac	ts
	C	ollar	value	of cl	ient c	ontra	cts ar	nd pro	cure	ments	5		
	1												
	0.9												
	0.8												
	0.7												
	0.6				N	lo hi	storio	cal da	ita				
	0.5												
	0.4												
	0.3												
	0.2												
	0.1												
	0	Q106	Q206	Q306	Q406	Q107	Q207	Q307	Q407	Q108	Q208	Q308	Q408
R	esult												
	ireen Target												
Υ	ellow Target												

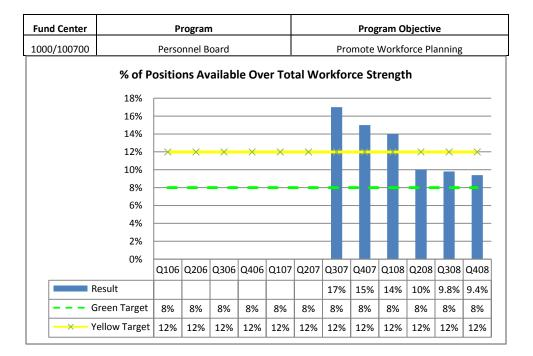
Under Development

State Personnel Department

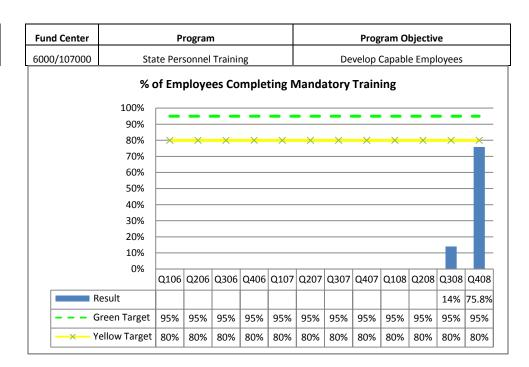
Fund Center		P	rogran	1					Prog	ram O	bjectiv	e	
1000/100700		Perso	nnel B	oard				Co	mplete	HR C	entrali	zation	
	% o	f Exec	utive	Bran	ch En	ploy	ees Se	ervice	d by	SPD			
	1												
	0.9												
	0.8	_×	×	×	×	×	×	×	×	×	×	×	×
	0.7												
	0.6												
	0.5												
	0.4									-			-
	0.3									-			-
	0.2												_
	0.1												_
	0												
		Q106	Q206	Q306	Q406	Q107	Q207	Q307	Q407	Q108	Q208	Q308	Q408
R	esult							40%	49%	55%	55%	55%	57.8%
G	ireen Target	100%	100%	100%	100%	100%	100%	100%	100%	100%	100%	100%	100%
—×— Y	ellow Target	80%	80%	80%	80%	80%	80%	80%	80%	80%	80%	80%	80%

Fund Center		Р	rogran	1					Prog	ram O	bjectiv	re	
1000/100700		Perso	nnel B	oard				Mar	rket Ba	sed Pa	y Pene	tration	1
TI	he Range of		•	npari ted Cl					•	ınd St	ate P	ay	
	45%												
	40%		-					-					
	35%												
	30%												
		l .											
	25%	_×	×	×	→No	o hist	orica	al dat	a×	×	×	×	×
	25% 20%	_×_	×	×	→No	o hist	orica	al dat	a×	×	×	×	×
		_×	×	×	→No	o hist	orica	al dat	:a×	×	×	×	×
	20%	_×	×	×	→N (o hist	orica	al dat	:a×	×	<u> </u>	×	×
	20% 15%		×	×	→N(o hist	orica	al dat	a×	×	×	×	_×
	20% 15% 10%	-×-											×
	20% 15% 10% 5%	Q106										X Q308	Q408
	20% 15% 10% 5%	Q106											Q408
	20% 15% 10% 5% 0%	Q106											Q408

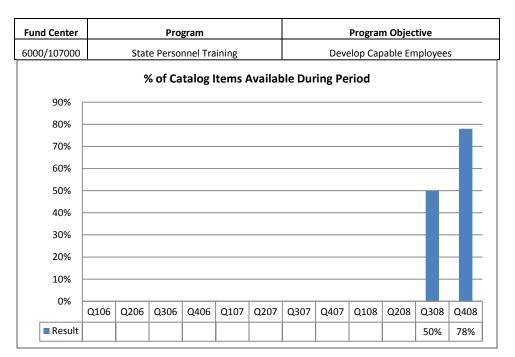
Fund Center		P	rogran	1					Prog	ram O	bjectiv	re	
1000/100700		Perso	nnel B	oard				Drive	Perfo	rmance	e Mana	ageme	nt
Va	alue of Surv	ey Re Ques	•				_			•	geme	nt	
	100%												
	90%												
	80%		×	×	×	×	×	×	×	×	×	×	_ ×
	70%												
	60%												
	50%				No-	histo	rical	data					
	40%												
	30%												
	20%												
	10%												
	0%	Q106	Q206	Q306	Q406	Q107	Q207	Q307	Q407	Q108	Q208	Q308	Q408
R	esult												
G	reen Target	90%	90%	90%	90%	90%	90%	90%	90%	90%	90%	90%	90%
Y	ellow Target	80%	80%	80%	80%	80%	80%	80%	80%	80%	80%	80%	80%



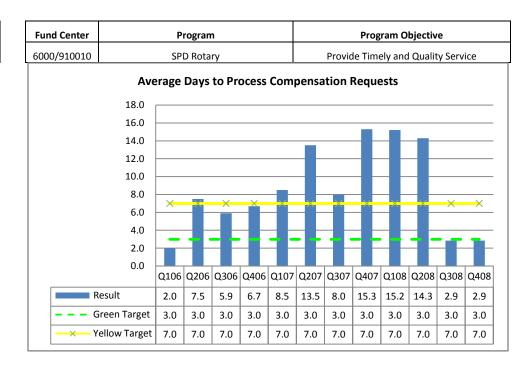
Fund Center		P	rogran	1					Prog	ram O	bjectiv	e	
1000/100700		Perso	nnel B	oard				Pro	mote \	Workfo	orce Pla	anning	
			%	of St	atewi	ide Tu	irnov	er					
	30%												
	25%												
	20%								+				
	15%	_×	×	×	×	×	×	×	×	X	X	×	×
	10%								-		-	-	
	5%												+
	0%												
	0,0	Q106	Q206	Q306	Q406	Q107	Q207	Q307	Q407	Q108	Q208	Q308	Q408
R	esult							25.6%	24%	15.3%	14.7%	13.8%	13.2%
 G	reen Target	10%	10%	10%	10%	10%	10%	10%	10%	10%	10%	10%	10%
—×— Y	ellow Target	15%	15%	15%	15%	15%	15%	15%	15%	15%	15%	15%	15%



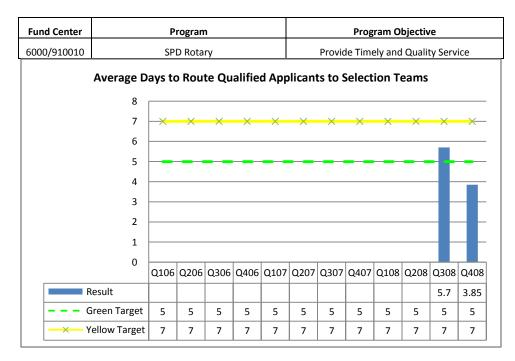
Fund Center		P	rogran	1					Prog	ram O	bjectiv	e	
1000/100700		Perso	nnel B	oard				Pro	mote \	Workfo	orce Pla	anning	
	% of Age	ncies	That	Have	an Op	erati	onali	zed W	/orkfo	orce F	lan		
	100%												
	90%												
	80%	<u> </u>											
	70%			×									
	60%				^	^			^				
	50%												
	40%												
	30%												
	20%												
	10%												
	0%	0106	0000	0006	0.406	0407	0007	0007	0.407	0400		0000	0.400
		Q106	Q206	Q306	Q406	Q107	Q207	Q307	Q407	Q108	Q208	Q308	Q408
F	Result											65%	89%
(Green Target	85%	85%	85%	85%	85%	85%	85%	85%	85%	85%	85%	85%
—×— Y	'ellow Target	65%	65%	65%	65%	65%	65%	65%	65%	65%	65%	65%	65%



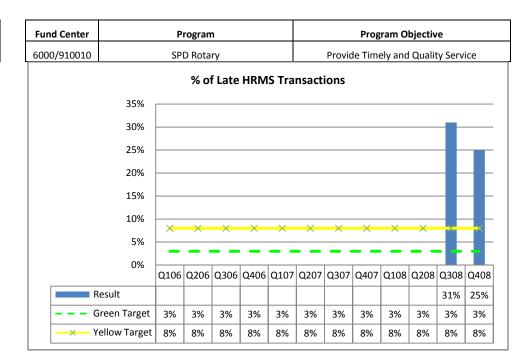
Fund Center		Pı	ogran	1					Prog	ram O	bjectiv	е	
6000/107000	Sta	te Pers	onnel	Trainiı	ng			De	velop (Capable	e Empl	oyees	
	%	of Po	sitive	e Imp	act Re	espon	ses fr	om T	rainin	g			
	100%												
	90%		-		_		-	-		_			
	80%	-×-	×	×	×	×	×	×	×	×	×	×	×
	70%												
	60%												
	50%												
	40%												
	30%												
	20%												
	10%												
	0%	Q106	Q206	Q306	Q406	Q107	Q207	Q307	Q407	Q108	Q208	Q308	Q408
R	esult											90%	91%
G	reen Target	90%	90%	90%	90%	90%	90%	90%	90%	90%	90%	90%	90%
	ellow Target	80%	80%	80%	80%	80%	80%	80%	80%	80%	80%	80%	80%



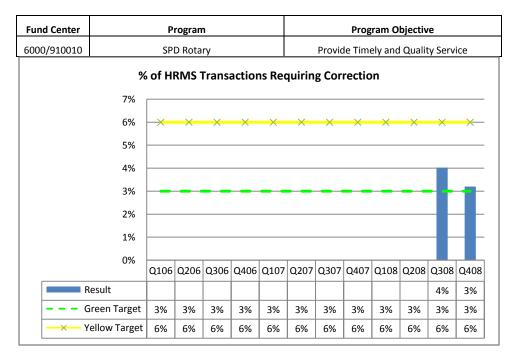
Fund Center		P	rogran	า					Prog	ram O	bjectiv	e	
6000/910010		SPI) Rota	ry				Provid	le Time	ely and	Qualit	ty Serv	ice
	%	of Ov	erall (Custo	mer S	atisfa	ection	from	Surv	ey			
	100%												
	90%		_		_			_			_		
	80%	\rightarrow	×	×	×	×	×	×	×	×	×	×	
	70%												
	60%												
	50%				No	hist	orica	ıl dat	a				
	40%												
	30%												
	20%												
	10%												
	0%	Q106	Q206	Q306	Q406	Q107	Q207	Q307	Q407	Q108	Q208	Q308	Q408
	Result												
(Green Target	90%	90%	90%	90%	90%	90%	90%	90%	90%	90%	90%	90%
	ellow Target	80%	80%	80%	80%	80%	80%	80%	80%	80%	80%	80%	80%



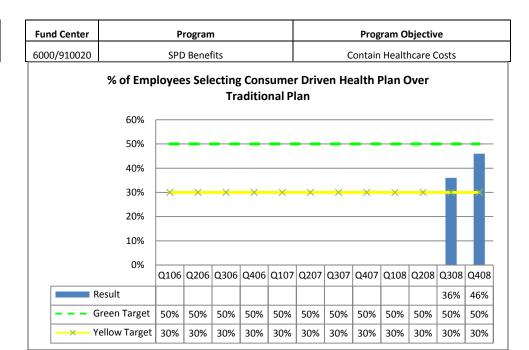
Fund Center		Р	rogran	1					Prog	ram O	bjectiv	e	
6000/910010		SP	D Rota	ry				Provid	le Time	ely and	Qualit	ty Serv	ice
		A	verag	e Day	s to F	ill Op	en Po	sition	าร				
	60												
	50	×	×	×	×	×	×	_×	×	×	×		<u>~</u> ×
	40	_			_					_		-	_
	30												
	20											+	
	10												
	0												
	O	Q106	Q206	Q306	Q406	Q107	Q207	Q307	Q407	Q108	Q208	Q308	Q408
R	esult											52	31
	reen Target	45	45	45	45	45	45	45	45	45	45	45	45
		1											75



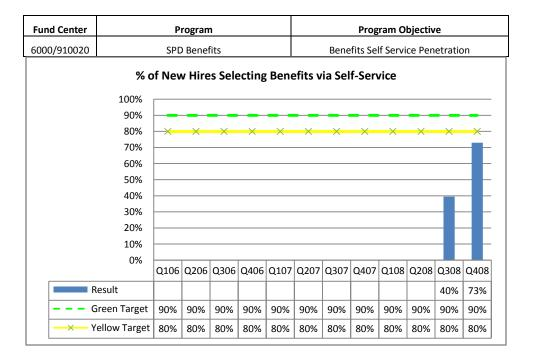
Fund Center		Р	rogran	n					Prog	ram O	bjectiv	e	
6000/910010		SP	D Rota	ry				Provid	le Time	ely and	Qualit	ty Serv	ice
	A	vera	ge Da	ys of	Entry	for E	mploy	yee Ro	ecord	s			
	14												
	12												
	10											+	
	8											+	
	6											+	
	4												
	2		^		^	^	^	^	^	^	^		
	0	_	_		_	_	_	_		_	_		
		Q106	Q206	Q306	Q406	Q107	Q207	Q307	Q407	Q108	Q208	Q308	Q408
R	esult											13	4
G	reen Target	1	1	1	1	1	1	1	1	1	1	1	1
	ellow Target	3	3	3	3	3	3	3	3	3	3	3	3



Fund Center		P	rogran	1					Prog	ram O	bjectiv	e	
6000/910010		SPI	D Rota	ry				Provid	le Time	ely and	Qualit	ty Serv	ice
	%	of He	elp Tio	kets	Resol	ved ii	1 72 F	lours	or Le	ss			
	100%												
	90%		_		_	_				_	_	_	_
	80%	-×-	×	×	×	×	×	×	×	×	×	×	- ×-
	70%												
	60%											-	-
	50%											-	
	40%											-	-
	30%												
	20%												
	10%												
	0%	Q106	Q206	Q306	Q406	Q107	Q207	Q307	Q407	Q108	Q208	Q308	Q408
	Result											71%	71%
	Green Target	90%	90%	90%	90%	90%	90%	90%	90%	90%	90%	90%	90%
×_	Yellow Target	80%	80%	80%	80%	80%	80%	80%	80%	80%	80%	80%	80%

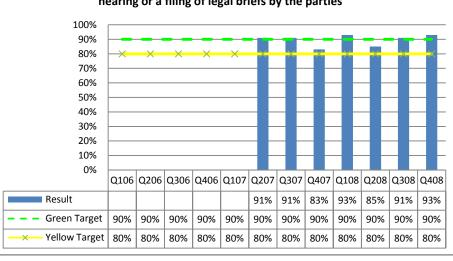


Fund Center		P	rogran	1					Prog	ram O	bjectiv	e	
6000/910020		SPD	Benef	fits				С	ontain	Healtl	ncare C	Costs	
		0	ne Ca	are St	reet F	Partic	ipatio	n Rat	е				
	70%												
	60%		-			_		_		_	_		-
	50%	×	×	×	×	×	×	×	×	×	×	×	- ×-
	40%											+	
	30%								-		+	+	
	20%								-		+	+	-
	10%											+	-
	0%												
		Q106	Q206	Q306	Q406	Q107	Q207	Q307	Q407	Q108	Q208	Q308	Q408
R	esult							53%	53%	53%	53%	53%	66%
G	reen Target	60%	60%	60%	60%	60%	60%	60%	60%	60%	60%	60%	60%
Y	ellow Target	50%	50%	50%	50%	50%	50%	50%	50%	50%	50%	50%	50%



State Employees' Appeals Commission

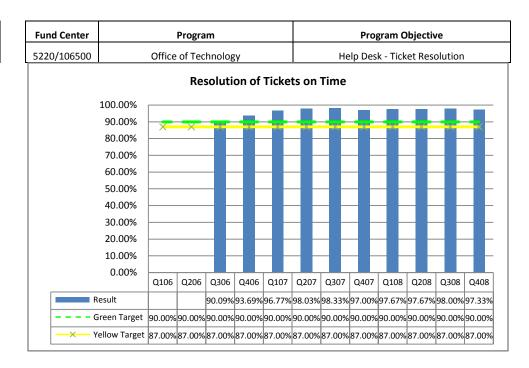
tate Emp	pioyees Appeals Comi	111551011
Fund Center	Program	Program Objective
1000/100740	Employees' Appeals Commission	Resolve Employee Appeals
Pei	rcentage of complaints settled with hearing or a filing of legal	-
	100%	



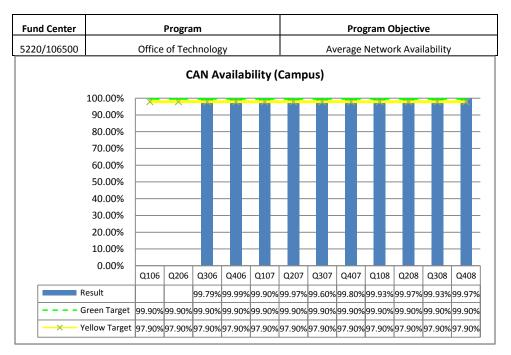
Fund Center		P	rogran	ı					Prog	ram O	bjectiv	e	
1000/100740	Employ	ees' A	ppeals	Comm	sision			Re	esolve	Emplo	yee Ap	peals	
	Percentage judge aff							•				e	
	100%												
	90%												
	80% 70%	×	×	×	×	×				×	×		
	60%												
	50%												
	40%												
	30%							_					
	20%							_					-
	10%									-	-		-
	0%	Q106	Q206	Q306	Q406	Q107	Q207	Q307	Q407	Q108	Q208	Q308	Q408
	Result						90%	100%	100%	100%	100%	92%	89%
	Green Target	90%	90%	90%	90%	90%	90%	90%	90%	90%	90%	90%	90%
×_	Yellow Target	80%	80%	80%	80%	80%	80%	80%	80%	80%	80%	80%	80%

Technology

Fund Center			Progra	m					Pro	gram O	bjectiv	/e	
5220/106500		Office	of Tec	hnolog	Sy			Не	elp Des	k - Tick	et Res	olution	
	Speed	to A	nswei	Call	(Calls	Answ	ered	Unde	r 60 s	econo	ls)		
	100.00%												
	90.00%		_	_	_	_		_	_	-		-	
	80.00%							-Â-	$-\hat{\mathbf{n}}$				
	70.00%				_								
	60.00%				_	_		_	_			_	_
	50.00%		_	_	_	_	_	_	_		_	_	
	40.00%		_	_	_	_	_	_	_		_	_	
	30.00%					_							
	20.00%					_		_				_	
	10.00%		_	_	_	_		_		_		_	
	0.00%	2100			0.100	2407							2 400
		Q106	Q206	Q306	Q406	Q107	Q207	Q307	Q407	Q108	Q208	Q308	Q408
R	esult	80.00%	62.00%	63.67%	80.33%	90.50%	88.20%	83.33%	82.67%	92.33%	88.00%	95.33%	94.00%
G	ireen Target	90.00%	90.00%	90.00%	90.00%	90.00%	90.00%	90.00%	90.00%	90.00%	90.00%	90.00%	90.00%
	ellow Target	87.00%	87.00%	87.00%	87.00%	87.00%	87.00%	87.00%	87.00%	87.00%	87.00%	87.00%	87.00%

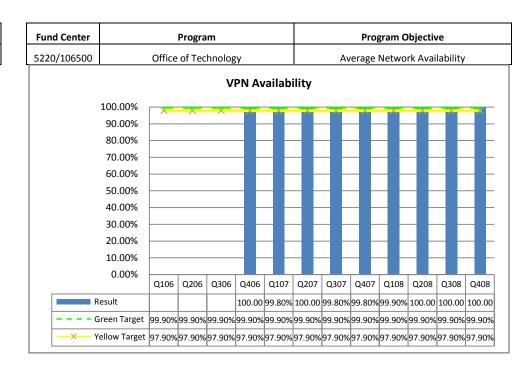


Fund Center			Progra	m					Pro	gram O	bjectiv	/e	
5220/106500		Office	of Tec	hnolog	зу			He	lp Des	k - Tick	et Res	olution	
				Level	1 Res	olutio	on Ra	te					
	100.00%					_		_					
	90.00%		X		+	4		-		_		-	
	80.00%	<u> </u>						-		-			
	70.00%							-		-			
	60.00%					-		-		-			
	50.00%					-		-		-			
	40.00%					-		-					-
	30.00%												
	20.00%												
	10.00%												
	0.00%	Q106	Q206	Q306	Q406	Q107	Q207	Q307	Q407	Q108	Q208	Q308	Q408
R	esult	62.61%	79.51%	95.07%	96.72%	97.80%	98.00%	98.00%	99.00%	98.67%	98.33%	99.00%	99.00%
G	reen Target	90.00%	90.00%	90.00%	90.00%	90.00%	90.00%	90.00%	90.00%	90.00%	90.00%	90.00%	90.00%
—×— Y	ellow Target	87.00%	87.00%	87.00%	87.00%	87.00%	87.00%	87.00%	87.00%	87.00%	87.00%	87.00%	87.00%

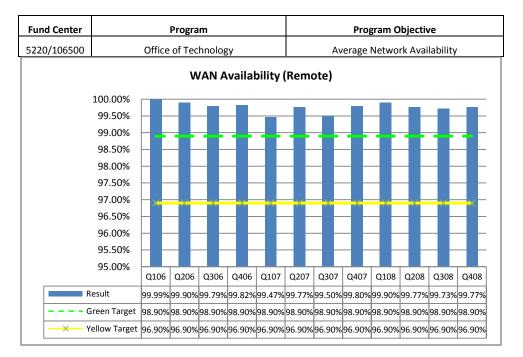


Technology (cont'd)

Fund Center			Progra	m					Pro	gram C	bjectiv	/e	
5220/106500		Office	of Tec	hnolog	зу			A۷	erage	Netwo	rk Avai	lability	
				Dia	ıl-up A	Availa	bility						
	100.00%					- Age							
	90.00%												
	80.00%				_		_				_		_
	70.00%				_		_				_		
	60.00%				_		_				_		_
	50.00%						_				_		
	40.00%				-		_				-		
	30.00%				_		_				_		
	20.00%				_		-						
	10.00%				-		-	_	_	_	_		-
	0.00%												
		Q106	Q206	Q306	Q406	Q107	Q207	Q307	Q407	Q108	Q208	Q308	Q408
R	esult				99.90%	100.00	100.00	100.00	99.90%	100.00	100.00	100.00	100.00
G	reen Target	99.90%	99.90%	99.90%	99.90%	99.90%	99.90%	99.90%	99.90%	99.90%	99.90%	99.90%	99.90%
—×— Y	ellow Target	97.90%	97.90%	97.90%	97.90%	97.90%	97.90%	97.90%	97.90%	97.90%	97.90%	97.90%	97.90%

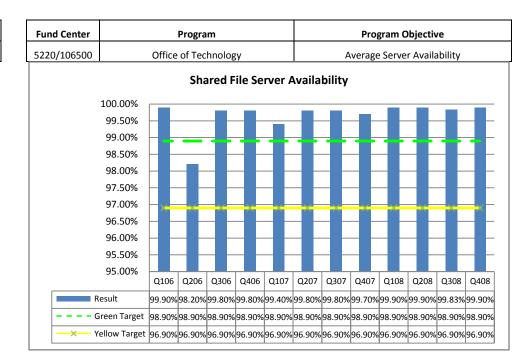


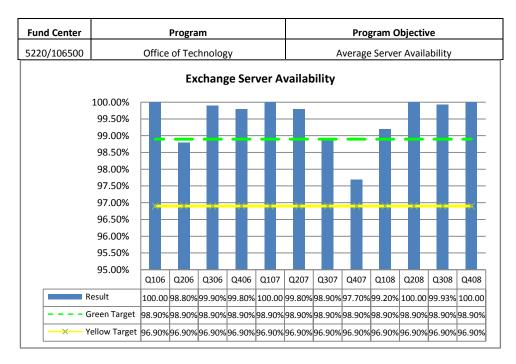
Fund Center			Progra	m					Pro	gram O	bjectiv	ve .	
5220/106500		Office	of Tec	hnolog	gy			Αv	erage	Netwo	rk Avai	lability	1
				Sw	itch A	vaila	bility						
	100.00%								- X				
	90.00%	<u> </u>			_	_	_	_		_			
	80.00%					_	-					-	_
	70.00%					_	_	_		_		-	
	60.00%				_	_	-	_		_		_	
	50.00%					_	_	_		_		_	
	40.00%					_	-	_		_		_	
	30.00%					-	-				_		_
	20.00%				_	_	-					-	_
	10.00%												
	0.00%	Q106	Q206	Q306	Q406	Q107	Q207	Q307	Q407	Q108	Q208	Q308	Q408
R	esult				99.90%	99.90%	99.60%	99.90%	99.80%	99.80%	100.00	99.90%	99.90%
G	reen Target	99.90%	99.90%	99.90%	99.90%	99.90%	99.90%	99.90%	99.90%	99.90%	99.90%	99.90%	99.90%
	ellow Target	97.90%	97.90%	97.90%	97.90%	97.90%	97.90%	97.90%	97.90%	97.90%	97.90%	97.90%	97.90%

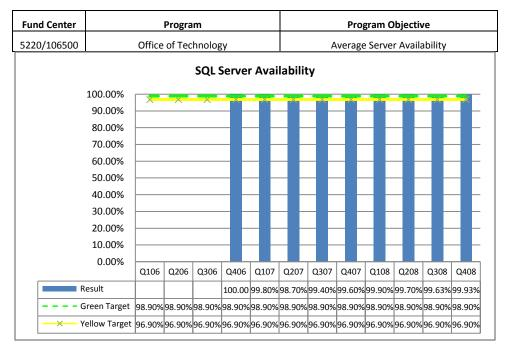


Technology (cont'd)

Fund Center			Progra	m					Pro	gram C	bjectiv	⁄e	
5220/106500		Office	of Tec	hnolog	зу			А	verage	e Serve	r Availa	ability	
				Citrix	Serve	er Ava	ilabili	ity					
	100.00%												
	99.50%				_	_						_	_
	99.00%												
	98.50%					_						_	_
	98.00%					_						_	
	97.50%					_		_		_	_	_	_
	97.00%	_ ×_	<u></u>	<u> </u>		<u> </u>		_ <u>_</u>	<u> </u>		<u></u>	_ <u>_</u>	
	96.50%	_	_	_		_	-		_	_	_		_ -
	96.00%		_				_	_		_	_		
	95.50%		_				_					_	
	95.00%												
		Q106	Q206	Q306	Q406	Q107	Q207	Q307	Q407	Q108	Q208	Q308	Q408
R	esult	99.90%	99.90%	99.90%	100.00	100.00	99.80%	99.70%	99.90%	99.90%	99.80%	100.00	100.00
G	ireen Target	98.90%	98.90%	98.90%	98.90%	98.90%	98.90%	98.90%	98.90%	98.90%	98.90%	98.90%	98.90%
	ellow Target	96.90%	96.90%	96.90%	96.90%	96.90%	96.90%	96.90%	96.90%	96.90%	96.90%	96.90%	96.90%



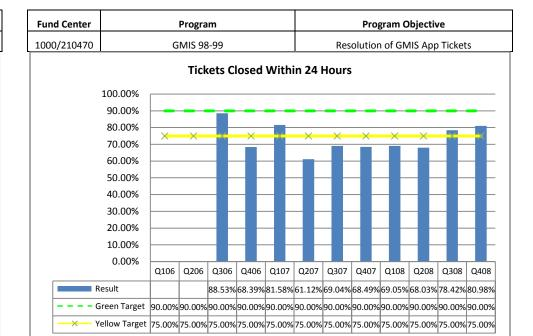




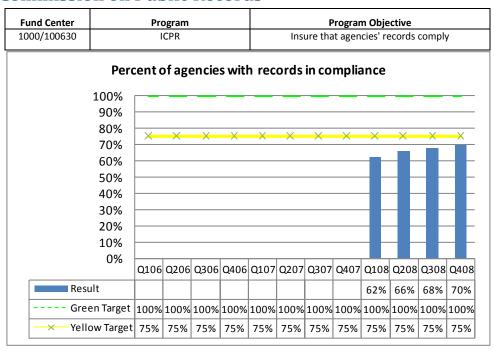
Technology (cont'd)

Fund Center	8) (33		Progra	m					Pro	gram O	bjectiv	ve .	
5220/106500		Office	of Tec	hnolog	зу			Д	verage	Serve	r Availa	ability	
				Web	Serve	r Avai	ilabili	ty					
	100.00%												
	99.50%												
	99.00%	H			-								
	98.50%	_	_		_	-	_	_		_		_	
	98.00%					-						_	_
	97.50%					-						-	_
	97.00%	${\times}$	- ×-	- ×-	- ×-	_ ×	- ×-	<u> </u>	_ ×-				
	96.50%												
	96.00%												
	95.50%		-					-		-			
	95.00%	0106	0206	0206	0.400	0107	0207	0207	0407	0100	0200	0200	0400
		Q106	Q206	Q306	Q406	Q107	Q207	Q307	Q407	Q108	Q208	Q308	Q408
R	esult	99.90%	99.60%	99.60%	99.60%	99.70%	100.00	99.90%	100.00	99.90%	99.90%	99.93%	99.97%
G	reen Target	98.90%	98.90%	98.90%	98.90%	98.90%	98.90%	98.90%	98.90%	98.90%	98.90%	98.90%	98.90%
	ellow Target	96.90%	96.90%	96.90%	96.90%	96.90%	96.90%	96.90%	96.90%	96.90%	96.90%	96.90%	96.90%

Fund Center			Pro	gram					Progra	m Objec	tive	
1000/210470)		GMI	S 98-99				Reso	olution of	GMIS A	pp Ticke	ets
					Tota	al Tick	ets					
6000												
5000										_		
4000						4			_	4	_	
3000						4					_	
2000						4	_			-	-	-
1000						4						
0												
Result	Q106	Q206	Q306	Q406	Q107	Q207 5,502	Q307 5,284	_	+	Q208 4,867	Q308 4,615	Q408 3,281



Commission on Public Records



Fund Center		Program			Progran	n Objective	
1000/100630		ICPR		Ins	ure that coun	ties' records	comply
Pe	rcent of			ords in sta	•	mpliance	
		(annı	ual commi	ssion mtg	held)		
1	L00% _[
	90%	×	×	×	×	×	×
	80%						
	70%						
	60%						
	50%						
	40%						
	30%						
	20%						
	10%						_
	0%		I	I	I		
		2003	2004	2005	2006	2007	2008
Resul	t						64%
Greei	n Target	100%	100%	100%	100%	100%	100%
× Yellov	w Target	90%	90%	90%	90%	90%	90%

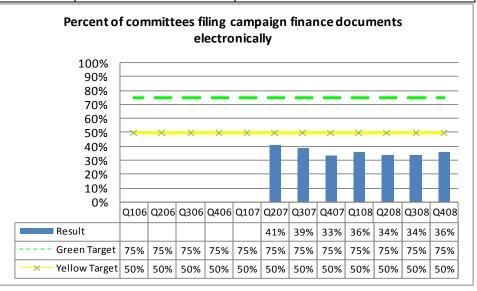
Public Access Counselor

Fund Center		Pr	ogram	1					Progra	m Obj	ective		
1000/101250	Pub	olic Acc	ess Co	unselo	or			Resp	ond to	writte	n inqui	ries	
Avera	age nu	mbe	rofd	-	apse			n wri	tten i	nqui	ry an	d	
30	0.00												
25	0.00												
20	0.00												
15	0.00												
10	0.00												
50	0.00			- >									
(0.00	<u>~</u>		<u> </u>									
		Q1	Q2	Q3	Q4	Q1	Q2	Q3	Q4	Q1	Q2	Q3	Q4
Result									296	10	11	15	11
Green	Target	14	14	14	14	14	14	14	14	14	14	14	14
-× Yellow	Target	21	21	21	21	21	21	21	21	21	21	21	21

Fund Center		Pr	ogram	1					Progra	m Obje	ective		
1000/101250	Pub	olic Aco	ess Co	unselo	r		Re	espond	to pho	one / e	-mail ir	nquirie	S
Averag	ge nun	nber		ys lap nd iss					ne/e	-mail	inqu	iry	
	4.50 _[
	4.00	×	×	×	×	×	×	×	×	×	×	×	×
	3.50												
	3.00												
	2.50												
	2.00	_										_	_
	1.50												
	1.00												
	0.50										_		
	0.00	01	03	02	04	01	02	02	04	01	03	02	04
		Q1	Q2	Q3	Q4	Q1	Q2	Q3	Q4	Q1	Q2	Q3	Q4
Result									0.80	1.50	0.30	0.35	0.28
Green	Target	2	2	2	2	2	2	2	2	2	2	2	2
-× Yellow	/ Target	4	4	4	4	4	4	4	4	4	4	4	4

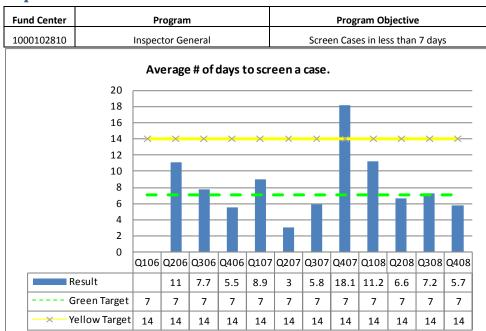
Secretary of State - Election Division

Fund Center	Program	Program Objective
1000/100640	Election Division	Govern the fair, legal and orderly conduct of
		elections

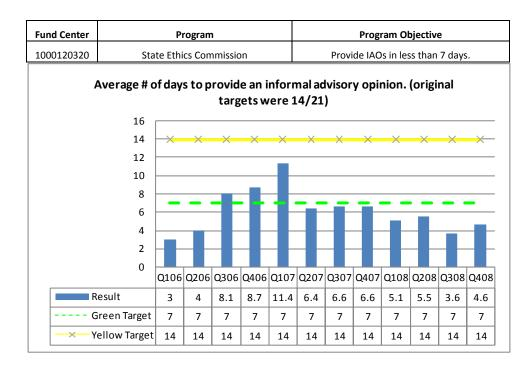


Fund Center	Program			Progra	m Objective	
1000/100640	Election Divis	sion	Govern		al and orderly ections	conduct of
Averageso	ore (scale	=	on annual onnaire	conferen	ce feedba	ck
5.00						
4.50						
4.00	×	×	×	×		
3.50						
3.00						
2.50						
2.00						
1.50						
1.00						
0.50						
-	2003	2004	2005	2006	2007	2008
Result				4.16	4.24	
Green Targe	4.50	4.50	4.50	4.50	4.50	4.50
× Yellow Targe	t 4.00	4.00	4.00	4.00	4.00 4.00	

Inspector General



und Center		Program	1		Prog	ram Objectiv	e	
1000102810	li	nspector Ge	neral	9	Savings & cap	tures exceed	expenses.	
	Savings 8	& capture:	sas a perc	entage of o	peratinge	xpenses.		
	900% _							
	800%							
	700%							
	600%							
	500%							
	400%							
	300%							
	200%					-		
	100%	×	×	×	×		~	
	0%		I	T				
		2003	2004	2005	2006	2007	2008	
Re	esult				769%	247%	188%	
G	reen Target	200%	200%	200%	% 200% 200% 200%			
	llow Target	100%	100%	100%	100%	100%	100%	

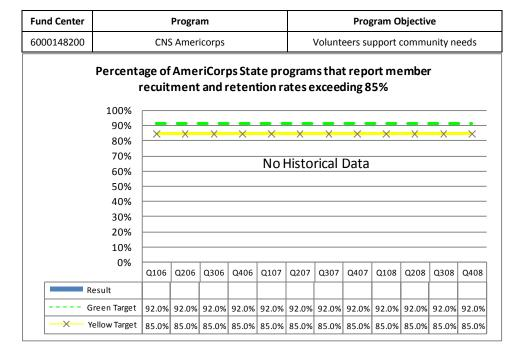


Faith Based & Community Initiatives

Fund Center			Progra	ım				 					
1000100390	Office	of Fait	h Base	d & Co	mm. In	it.		Supp	ort con	nmunit	y and	faith o	rgs
		Pe	rcent	age o	f satis	fied c	onsti	tuent	s				
	95.0%												
	90.0%		_	_		_	_	_			_	_	_
	85.0%												
	80.0%	_×	×	×	×	X	X	×	X	×	×	×	×
	75.0%												+
	70.0%												
		Q106	Q206	Q306	Q406	Q107	Q207	Q307	Q407	Q108	Q208	Q308	Q408
R	esult		87%	87%	87%	80%	80%	80%	80%	79%	79%	79%	79%
G	ireen Target	90.0%	90.0%	90.0%	90.0%	90.0%	90.0%	90.0%	90.0%	90.0%	90.0%	90.0%	90.0%
	ellow Target	00.00/	00.00/	00.00/	00.00/	00.00/	00.00/	00.00/	00.00/	00.00/	00.00/	00.00/	

Fund Center		P	rograr	n					Prog	ram O	bjectiv	e	
1000100390	Office o	f Faith	Based	& Com	ım. Init	t.		Suppo	ort con	nmunit	y and t	faith or	gs
	Nu	mber	of ne	w fed	leral d	discre	tiona	ry ap	plicat	ions			
	2.5												
	2												
	1.5				1	No Hi	stori	cal D	ata				
	1	_×	×	×	×	×	×	×	×	×	×	×	×
	0.5												
	0	Q106	Q206	Q306	Q406	Q107	Q207	Q307	Q407	Q108	Q208	Q308	Q408
Re	esult												
G	reen Target	2	2	2	2	2	2	2	2	2	2	2	2
—×— Y€	ellow Target	1	1	1	1	1	1	1	1	1	1	1	1

Fund Center		Р	rogran	n					Prog	ram O	bjectiv	e	
1000100390	Office of	f Faith	Based	& Com	ım. Ini	t.		Suppo	ort com	ımunit	y and f	faith or	gs
	N	lumb	er of	new l	ocal v	olunt	eerc	enter	s				
	2.5												
	2						_		_				_
	1.5					NoF	listor	ical [Data				
	1	_×	×	×	×	×	×	×	×	×	×	×	_ ×_
	0.5												
	0												
	_	Q106	Q206	Q306	Q406	Q107	Q207	Q307	Q407	Q108	Q208	Q308	Q408
R	esult												
G	reen Target	2	2	2	2	2	2	2	2	2	2	2	2
	ellow Target	1	1	1	1	1	1	1	1	1	1	1	1

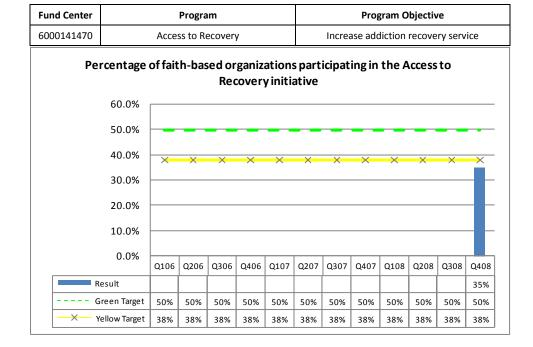


Faith Based & Community Initiatives (cont'd)

Fund Center			Progra	m					Prog	gram O	bjectiv	/e	
6000148200		CNS	S Amer	icorps			,	Volunt	eers su	pport (commı	unity n	eeds
F	Percentag		rease nteer							nal se	rvice		
	350.0%	-											
	300.0%												
	250.0%			_									
	200.0%			_									
	150.0%												
	100.0%	_	-	-	_	-	_						_
	50.0%	-×-	×	×	X	×	×	×	×	×	×	×	X
	0.0%	Q106	Q206	Q306	Q406	Q107	Q207	Q307	Q407	Q108	Q208	Q308	Q408
R	esult		100.0%	358.0%	54.0%	100.0%		113.0%	30.0%				46.0%
G	ireen Target	85.0%	85.0%	85.0%	85.0%	85.0%	85.0%	85.0%	85.0%	85.0%	85.0%	85.0%	85.0%
Y	ellow Target	50.0%	50.0%	50.0%	50.0%	50.0%	50.0%	50.0%	50.0%	50.0%	50.0%	50.0%	50.0%

Fund Center			Progra	ım					Prog	gram O	bjectiv	re	
6000148300	Profess	ional D	ev and	l Traini	ng (PD	AT)		Tı	ain An	neriCor	ps mei	mbers	
	ercentag minimum			•				•	•				
	100.0%												
	90.0%	_											
	80.0%	×	×	×	×	×	×	×	×	×	×	×	
	70.0%	<u> </u>											
	60.0%					No F	lictor	ical E)2t2				
	50.0%					IVOI	iistoi	icai L	Jata				
	40.0%												
	30.0%												
	20.0%												
	10.0%												
	0.0%												
		Q106	Q206	Q306	Q406	Q107	Q207	Q307	Q407	Q108	Q208	Q308	Q408
R	esult												
G	reen Target	90.0%	90.0%	90.0%	90.0%	90.0%	90.0%	90.0%	90.0%	90.0%	90.0%	90.0%	90.0%
—×— Y	ellow Target	75.0%	75.0%	75.0%	75.0%	75.0%	75.0%	75.0%	75.0%	75.0%	75.0%	75.0%	75.0%

Fund Center			Progra	ım					Prog	gram O	bjectiv	/e	
6000148200		CNS	S Amer	icorps			,	Volunt	eers su	pport	commi	unity n	eeds
Pe	ercentage	e of co	mpe	titive	ly fun	ded A	meri	Corps	State	prog	rams		
	50.0%												
	45.0%					_							-
	40.0%												
	35.0%	-×-	×	×	×	×	×	×	×	×	×	×	- ×-
	30.0%					No	Llicto	rical	Data				
	25.0%	<u> </u>				INO	пізіс	nicai	Data				
	20.0%	<u> </u>											
	15.0%												
	10.0%												
	5.0%												
	0.0%	Q106	Q206	Q306	Q406	Q107	Q207	Q307	Q407	Q108	Q208	Q308	Q408
R	esult												
G	reen Target	45.0%	45.0%	45.0%	45.0%	45.0%	45.0%	45.0%	45.0%	45.0%	45.0%	45.0%	45.0%
—×— Y	ellow Target	35.0%	35.0%	35.0%	35.0%	35.0%	35.0%	35.0%	35.0%	35.0%	35.0%	35.0%	35.0%



Faith Based & Community Initiatives (cont'd)

Fund Center	Program							Program Objective							
6000141470		Access to Recovery						Increase addiction recovery service							
	Number o	fcert	ified	clinica	land	recov	very s	ирро	rt pro	vide	rs				
	200														
	180		_			_			_			_	_		
	160														
	140	_×	×	×	×	×	×	×	×	×	×	×	×		
	120												-		
	100												-		
	80														
	60												-		
	40														
	20														
	0	Q106	Q206	Q306	Q406	Q107	Q207	Q307	Q407	Q108	Q208	Q308	Q408		
Re	esult												135		
G	reen Target	175	175	175	175	175	175	175	175	175	175	175	175		
	ellow Target	1/15	145	145	145	145	145	145	145	145	145	145	145		

Fund Center		Program						Program Objective							
6000148500		Disak	ility F	unds			AmeriCorp members with disabilities								
N	•	_		_				epor abilit		ast or	ne				
	14														
	12														
	10	_×	×	×	×	×	×	×	×	×	×	×	×-		
	8														
	6														
	4														
	2														
	U	Q106	Q 206	Q306	Q406	Q107	Q207	Q307	Q407	Q108	Q208	Q308	Q408		
R	esult									6	6	6	6		
G	reen Target	12	12	12	12	12	12	12	12	12	12	12	12		
-× Ye	ellow Target	10	10	10	10	10	10	10	10	10	10	10	10		

Fund Center			Progra	ım			Program Objective								
6000194100	OF	BCI Fed	eral Ad	dminist	ration			Monitor sub-grantee organizations							
Pei	rcentage r	increa eceiv						•			grant	ees			
	120.0%														
	100.0%	-											•••		
	80.0%	×	×	×	× N	× lo His	× toric	X al Da	×	×	×	×	<u>×</u>		
	60.0%				IN	IO HIS	toric	ai Da	ıld						
	40.0%														
	20.0%														
	0.0%	Q106	Q206	Q306	Q406	Q107	Q207	Q307	Q407	Q108	Q208	Q308	Q408		
R	esult	Q106	Q206	Q306	Q406	Q107	Q207	Q307	Q407	Q108	Q208	Q308	Q408		
G	reen Target	100.0%	100.0%	100.0%	100.0%	100.0%	100.0%	100.0%	100.0%	100.0%	100.0%	100.0%	100.0%		
—×— Y	ellow Target	85.0%	85.0%	85.0%	85.0%	85.0%	85.0%	85.0%	85.0%	85.0%	85.0%	85.0%	85.0%		