

2019-21 BIENNIAL BUDGET PRESENTATION

State Budget Committee President Geoffrey S. Mearns November 19, 2018

Beneficence: Proud Past and Bright Future





The Evolution of a University





Our Strategic Plan

SPREADING OUR WINGS



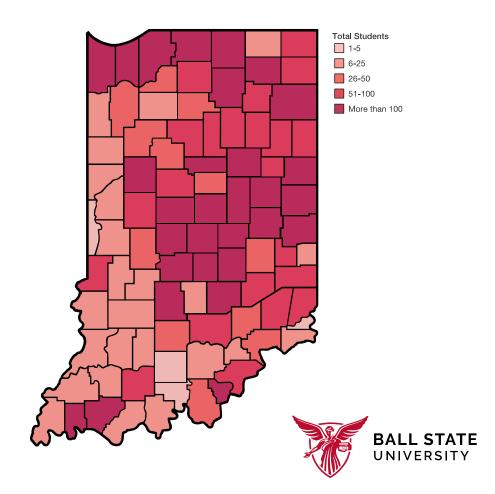




Educating Indiana's Students

- Fall 2018 Enrollment: 21,884
 - 82% on-campus are Indiana Residents
 - 54% online are Indiana Residents
- Freshman Class
 - 85% Indiana Residents
 - 3.5 Median High School GPA
 - 74% Academic Honors Diploma
 - 18% are 21st Century Scholars
 - 20% minority enrollment

Fall 2018 Enrollment–Indiana Counties



Helping Our Students to Succeed



At Ball State, our faculty and staff are **personally** committed to the success of our students.



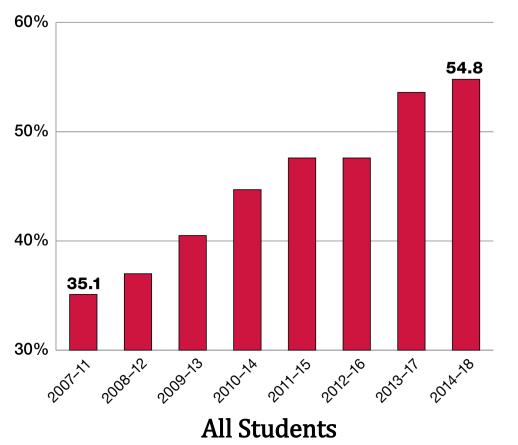
Schools Within the Context of Community



At Ball State, we are committed to **culturally responsive** teaching and learning.



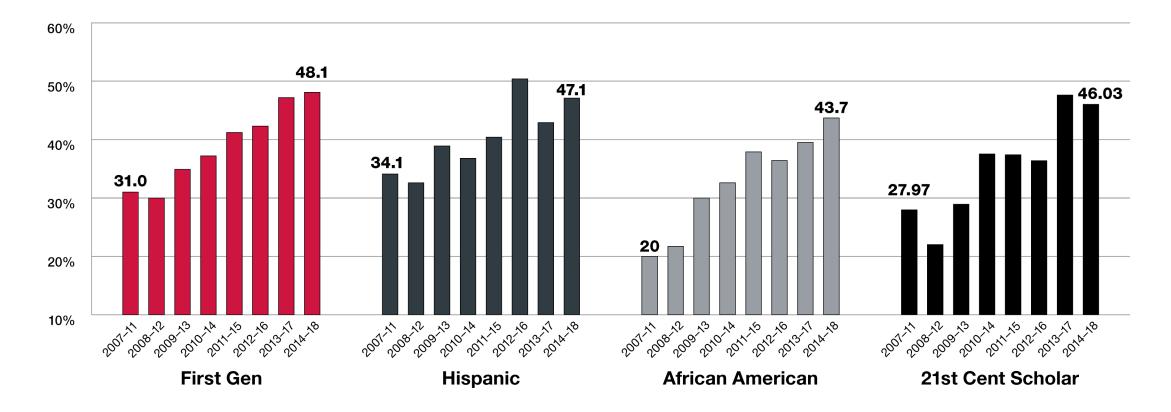
On-Time Completion



On-Time Graduation Rate

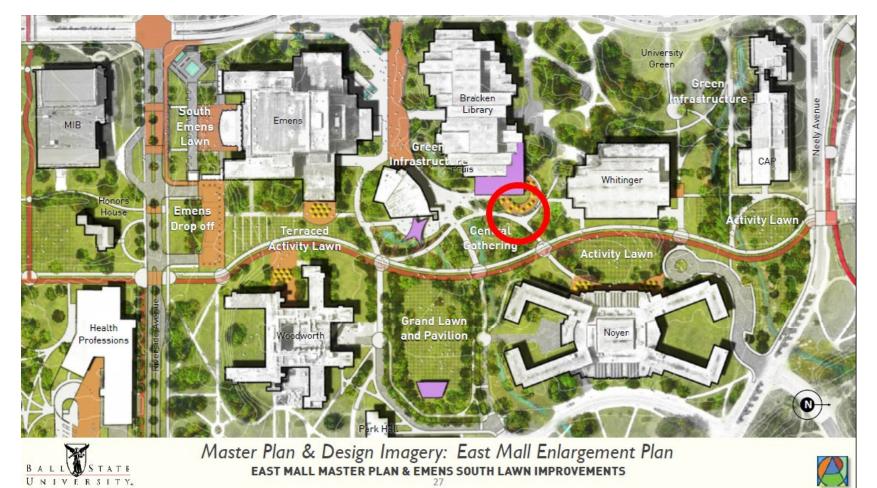


On-Time Completion





Multicultural Center



Our new Multicultural Center will be located in the heart of our campus



2019-21 Performance Funding Formula Outputs

	Average	Average	Formula
	2012-2014	2015-2017	Result
Overall Degree Completion			
- Bachelors	3,032	3,089	\uparrow
- Masters	1,096	852	\checkmark
- Doctoral	41	50	1
At-Risk Student Degree Completion	941	964	1
On-Time Graduation Rate	39.4%	48.5%	1
STEM Degree Completion			
- Bachelors	500	514	1
- Masters	135	138	1
- Doctoral	1	3	\uparrow



Affordability — Tuition

Percent Increase in Resident

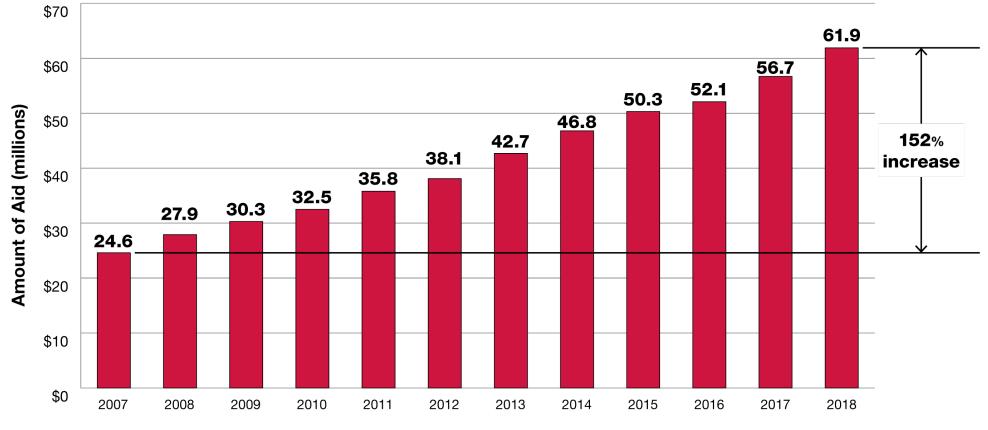
Undergraduate Tuition and Fees

6% 5.45 5% 4% 3% 2% 1.25 1% 0%

- Resident Tuition & Mandatory Fees - \$9,896
- Lowest tuition rate increase in 41 years



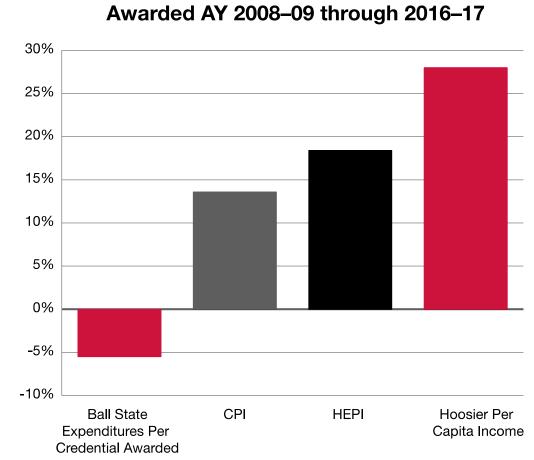
Affordability—Institutional Aid



Academic Year



Cost Effective



Expenditures Per Credential

BALL STATE UNIVERSITY

Annual Economic Impact

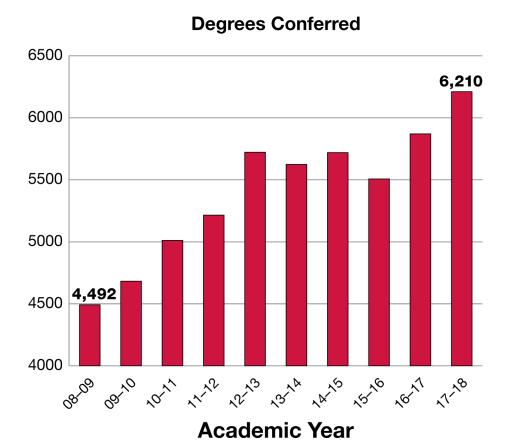
\$510,000,000

*Economic impact reflected as gross domestic product

Source: The Economic Impact of Ball State University, Center for Business and Economic Research, August 2017



Educating Indiana's Workforce



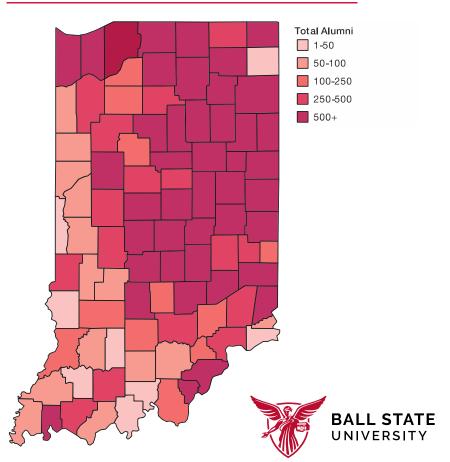


Cardinal Impact


Our degrees prepare our graduates to have a positive economic and civic impact on the state of Indiana

- Alumni Facts:
- Approximately 190,000 living alumni
- 74% of our alumni live in Indiana
- Alumni in every county

Ball State Alumni–Indiana Counties



Cardinal Impact





Grace Hollars, Ball State undergraduate student

Line Item Request: The Entrepreneurial University

Appropriation	Request		
<u>FY 2019</u>	<u>FY 2020</u>	<u>FY 2021</u>	
\$2,500,000	\$4,500,000	\$4,500,000	

- Distinctive and innovative curricula and academic experiences
- Incorporates technology
- Invests in faculty professional development
- Delivers measureable outcomes



Line Item Request: The Indiana Academy for Science, Mathematics, and Humanities

Appropriation	ICHE Recommendation		
<u>FY 2019</u>	<u>FY 2020</u>	<u>FY 2021</u>	
\$4,384,956	\$4,473,000	\$4,494,580	

- Nationally recognized
- Academic statistics:
 - 4.0: average GPA for class of 2018
 - 100% of graduating class of 2018 attending four-year college
 - \$13.1 million in scholarships offered to our graduates in 2018



Capital Project Request

Top Priority: STEM & Health Professions Facility Expansion & Renovation Phase III - \$59,900,000

PHASE I: Health Professions Bldg — Funded (2015)

PHASE II: Foundational Sciences Bldg — Funded (2017)

PHASE III: Cooper Science Bldg: Renovation/Demolition — 2019 Request



Indiana's Investment at Work: Phase I



Health Professions Building: —165,000 sq. ft. —Home of our College of Health —Opens in Fall 2019



Indiana's Investment at Work: Phase II



Foundational Sciences Building: — 206,000 sq. ft. — Expansion of STEM programs —Opens in Fall 2021



Capital Project Request: Phase III

Top Priority: STEM & Health Professions Facility Expansion & Renovation Phase III - \$59,900,000

- Phase III: Renovation and partial demolition of Cooper Science Building
 - Space to be demolished: 130,000 square feet
 - Space to be renovated: 160,000 square feet
 - Programs in renovated building:
 - 1. Physics and Astronomy
 - 2. Geography
 - 3. Geology
 - 4. Natural Resources and Environmental Management



Capital Projects: Alternative Request

Campus Infrastructure Improvements — \$19,000,000

Utility Tunnel Repairs High Voltage Electric Power Improvements Natural Gas Steam Boiler Replacement Chilled and Hot Water Distribution Loops Centrifugal Chiller Replacement \$3.0M \$2.5M \$8.0M \$3.5M \$2.0M







BALL STATE UNIVERSITY