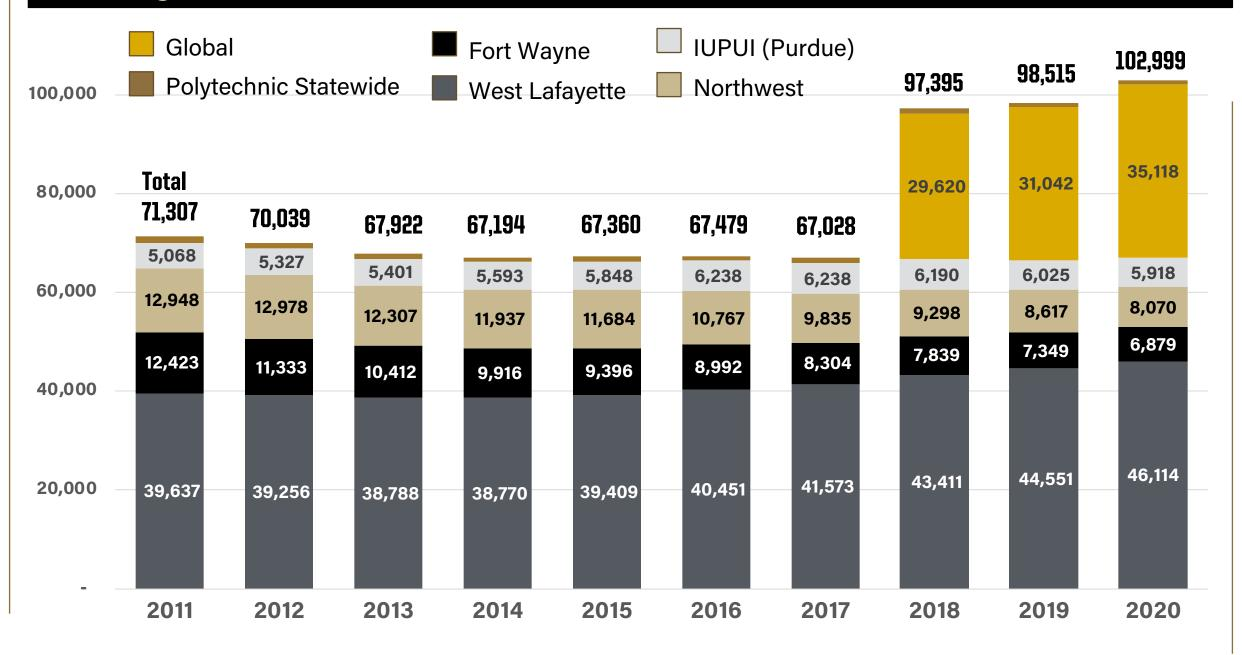
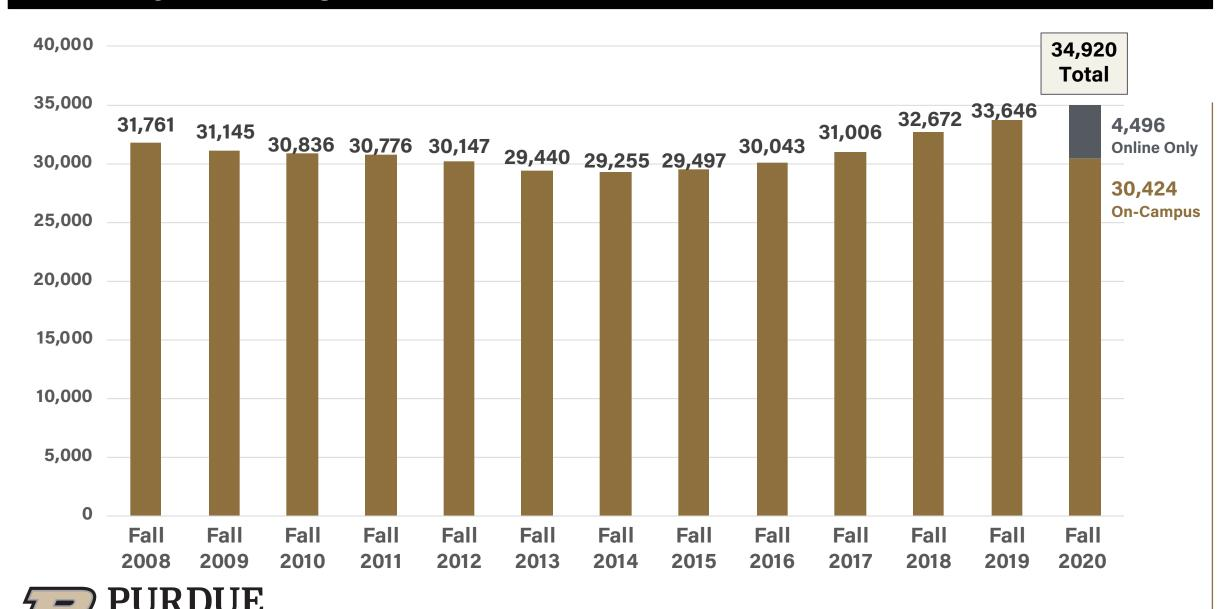


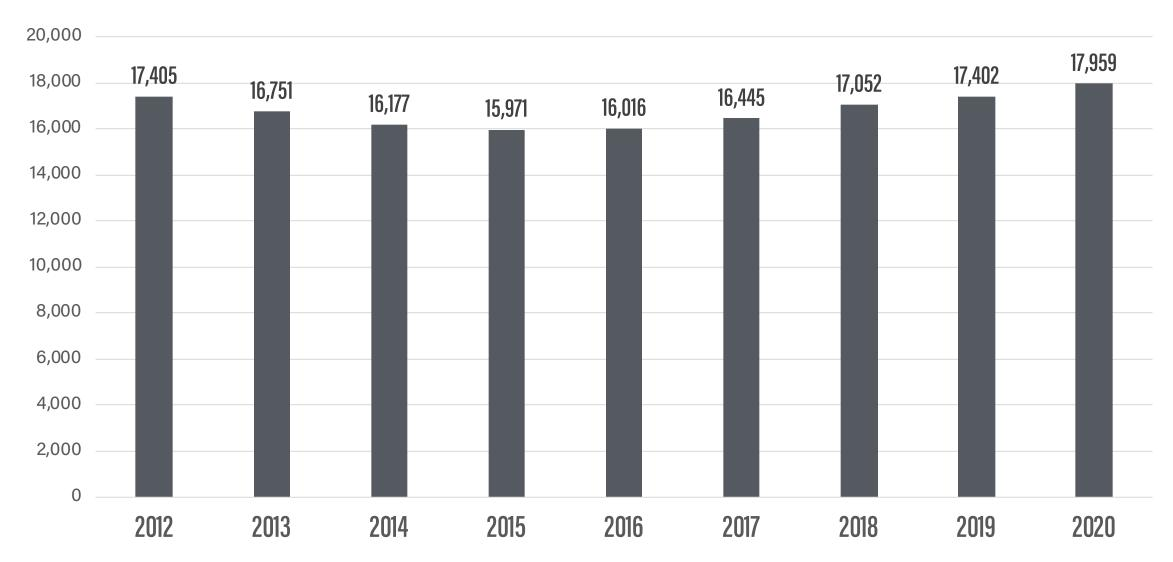
## Serving 100K+ Students (All Levels, No Dual Credit)



## West Lafayette Undergraduate Enrollment

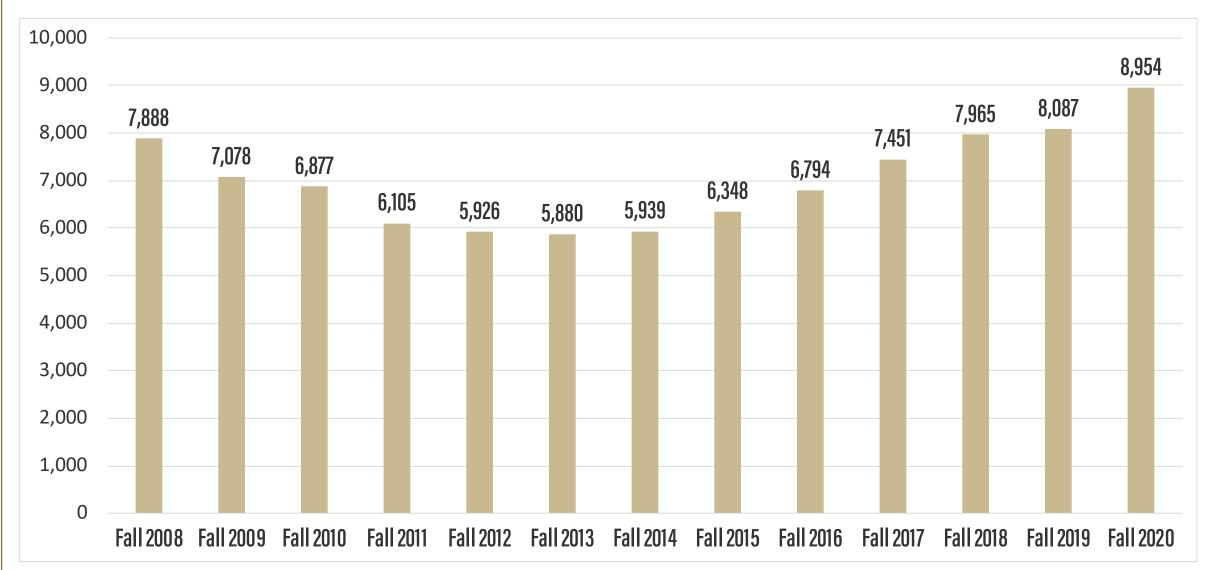


## Hoosier Undergrads at West Lafayette





## # of Hoosiers Offered Admission to West Lafayette





## West Lafayette Post-Graduation Employment

Type of Student	% of employed graduates working in Indiana 6 months after graduation	≈ # of Purdue WL graduates added to Indiana's workforce annually			
Hoosiers	60%	2,225			
Non-residents	17%	565			
International Students	26%	200			

Indiana Employer	# of new Purdue WL graduates hired 2013-2019
IU Health	137
CVS Pharmacy	133
Eli Lilly & Company	118
Cummins Inc.	104
Butler Aerospace & Defense	69





# West Lafayette Undergraduate Minority Enrollment

	2012	2013	2014	2015	2016	2017	2018	2019	2020	Trend
# Of Underrepresented Minority Students	2,483	2,495	2,525	2,568	2,707	2,968	3,220	3,461	3,749 Record	+1,300
% Of U.S. Students Considered URM	9.9%	10.2%	10.5%	10.6%	10.9%	11.4%	11.5%	11.9%	12.2% Record	+2.3% Points
# Of URM Freshmen	543	562	561	596	697	809	917	844	988 Record	+82%
# Of U.S. Minority Students (Includes Asian American)	4,140	4,210	4,430	4,746	5,187	5,777	6,699	7,263	8,222 Record	+99%
% Of U.S. Students Considered Minority Students	16%	17%	18%	20%	21%	22%	24%	25% Record	24%	1 in 4, +7% Points



# Supplier Diversity

Diversity	Spend	% of Total Spend	Spend	% of Total Spend	
State Certified		FY19	FY	20	
Women-owned	\$12,817,981	4%	\$9,314,197	3%	
Minority-owned	\$9,307,055	3%	\$7,439,857	3%	
Veteran-owned	\$2,288,133 1%		\$2,578,953	1%	
Subtotal	\$24,413,169 8%		\$19,333,007	7%	
Not Certified by Indiana					
Certification Outside Indiana	\$22,325,784	6%	\$7,016,912	2%	
Public Private Partnerships	\$14,835,197	29%	\$23,297,911	23%	
Total	\$61,574,150	15%	\$49,647,130	12%	



## Purdue Polytechnic High School

- 3 locations open; 2 in Indianapolis and 1 in South Bend
- 700+ students enrolled in 2020-21
- 34% black, 22% Latino, 6% Multiracial
- ≈115 graduates will become the inaugural class of 2021
- Scholarship fund launched

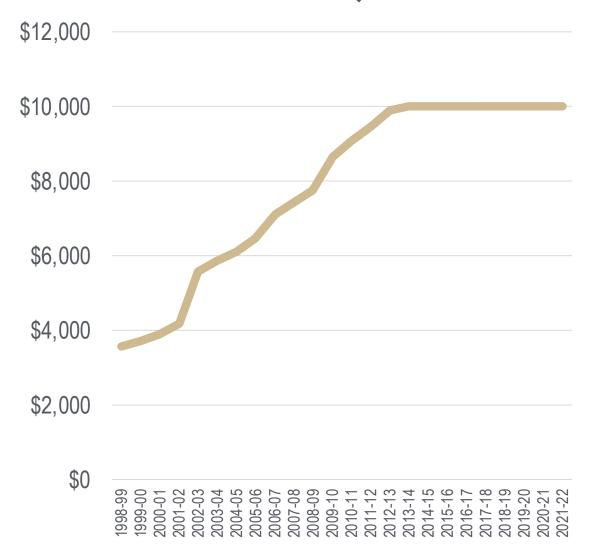




## Nine Years with no Tuition Increases at West Lafayette

- 7 graduating classes with no tuition increases.
- Today's freshmen were in elementary school when Purdue last announced a tuition hike.
- Indiana residents continue to pay less than \$10,000 per year in tuition.

#### **TUITION & REQUIRED FEES**





## Student Savings at West Lafayette

#### If Purdue WL had raised prices at the average Big Ten rate from 2013-2020:

	Actual Tuition Rates	Tuition if Raised at Big Ten Average	Annual Difference	Room and Board Rates	Room & Board at Big Ten Average Increase	Annual Difference	Savings over 4-Years
Indiana Students	\$9,992	\$11,328	\$1,336	\$10,378	\$12,821	\$2,443	9,772

# "4 years for the price of 3"

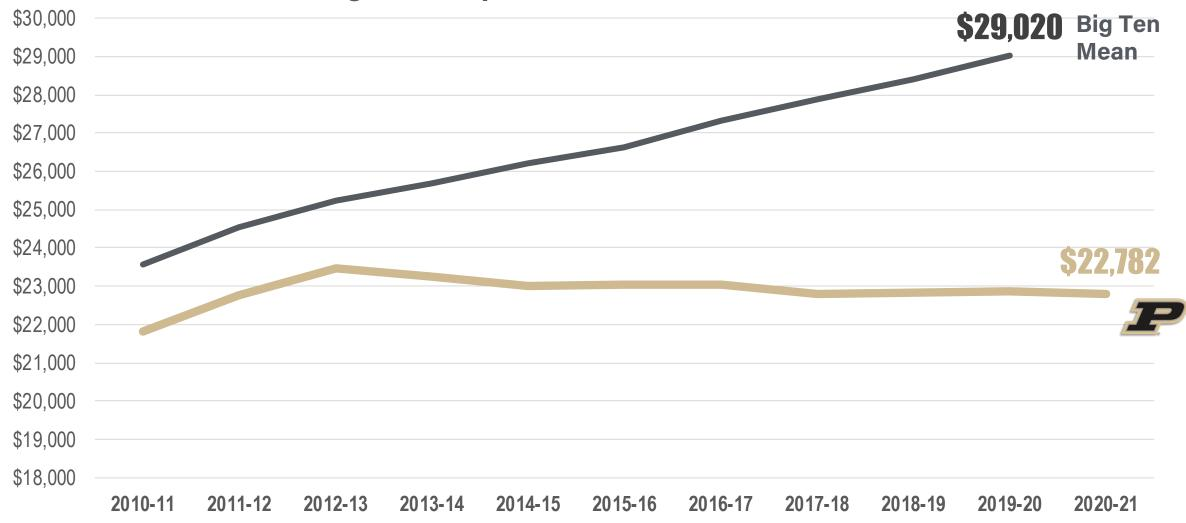


# Room & Board Trends in the Big Ten

Institution	2019-20 Predominant Rate	Change In Rate Since 2012-13
Purdue WL	\$ 10,030	\$ (348)
Illinois	\$ 11,480	\$ 1,148
Ohio St.	\$ 12,748	\$ 1,563
Rutgers	\$ 13,075	\$ 1,663
Minnesota	\$ 10,358	\$ 1,946
IU	\$ 10,830	\$ 1,977
Michigan St.	\$ 10,522	\$ 2,046
Penn St.	\$ 11,884	\$ 2,194
Iowa	\$ 11,400	\$ 2,230
Michigan	\$ 11,996	\$ 2,244
Nebraska	\$ 11,830	\$ 2,708
Maryland	\$ 13,315	\$ 3,169
Wisconsin	\$ 11,558	\$ 3,534
Northwestern	\$ 17,019	\$ 3,690

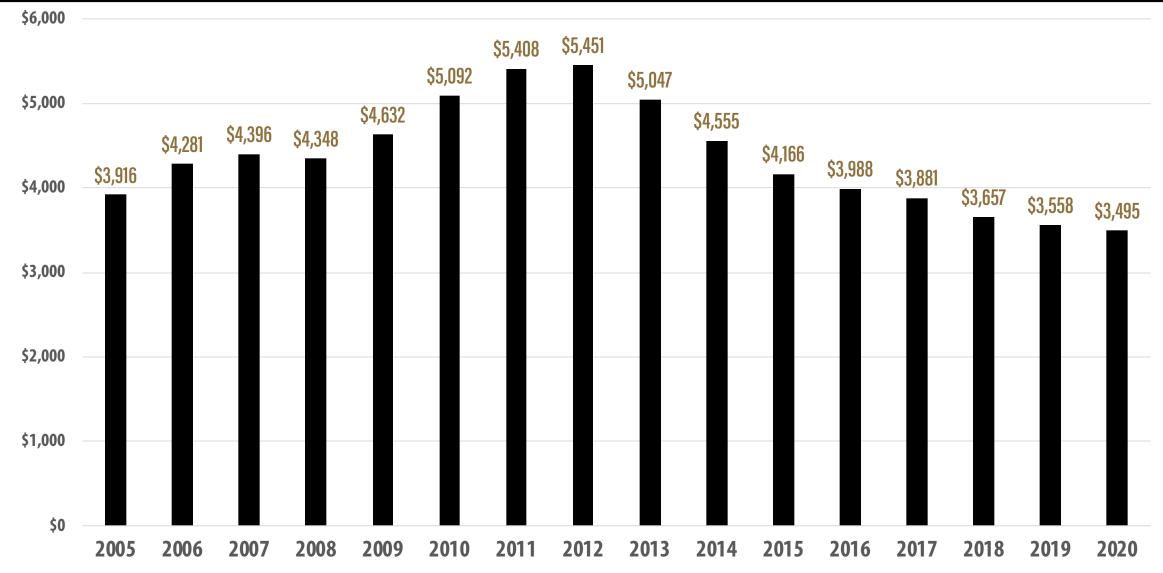
## Declining Annual Cost of Attendance at West Lafayette





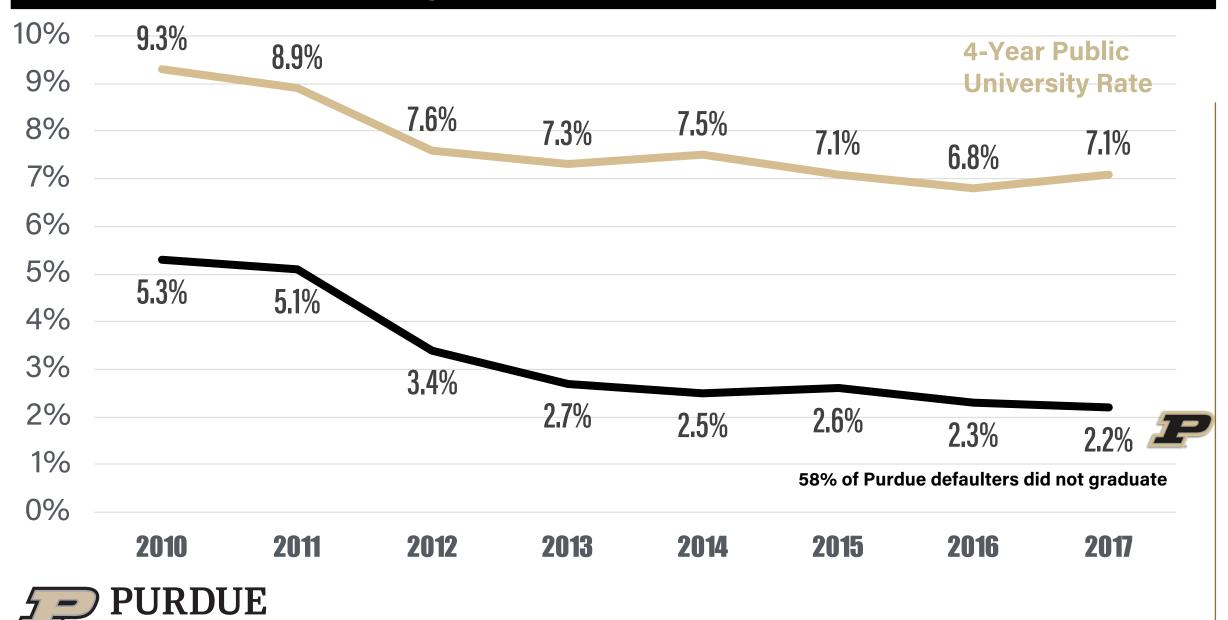


## Debt Per Undergraduate Student

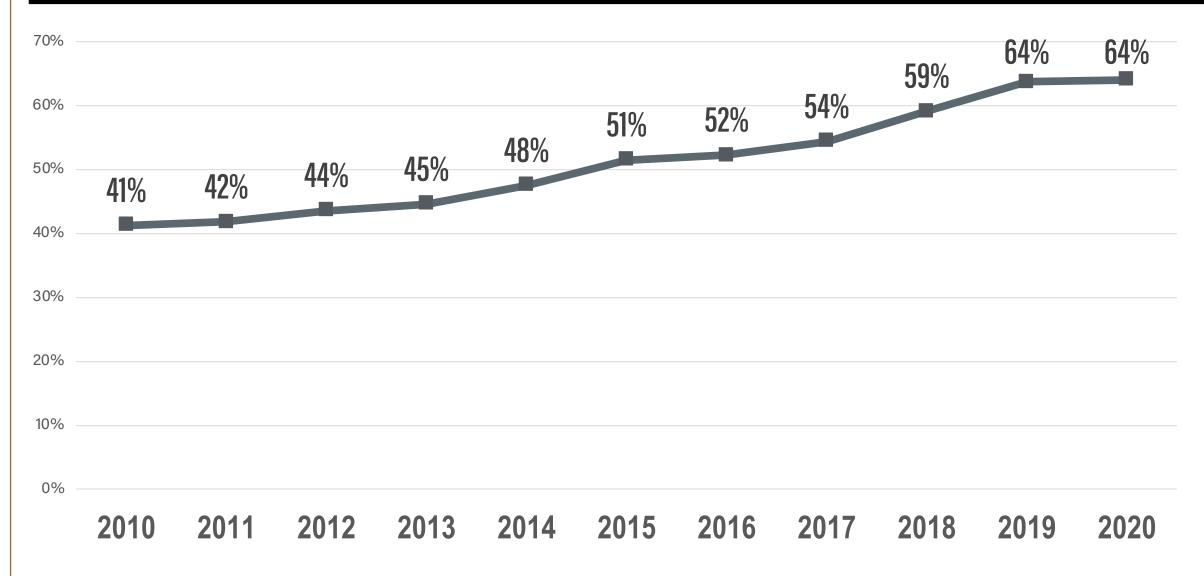




## Default Rate: 3-Years After Expected Graduation Year



## % of Undergraduate Degrees in a STEM Discipline





# Entrepreneur U

Annual Production	2012	2013	2014	2015	2016	2017	2018	2019	5050	Trend
RESEARCH AWARDS	\$351	\$319	\$389	\$401	\$403	\$418	\$454	\$521 Record	\$515	+\$164M since 2012
# of U.S. PATENTS	54	66	100	122	118	123	128	141	180	+233% since 2012
or old, i Albitio			100	122	110	120	120	171	Record	No. 13 in world
# of NEW LICENSES	77	87	120	131	147	135	126	136	148 Record	+92% since 2012
# of STARTUPS	5	8	24	25	27	21	25	17	22	+340% since 2012
From Purdue Research					Record					
TOTAL STARTUPS	Not Tracked	Not Tracked	45	40	38	31	45	48	55 Record	Purdue Foundry opened in 2013



## Research Parks Generate New Corporate Investment in the State



#### **Off Campus**



#### **Research Park**

- 7 locations statewide
- Nearly 400 affiliated companies









## Recent West Lafayette Rankings



- Improved to #5 most innovative (based on peer surveys). Passed Stanford.
  - Only Indiana school in top 50
- Best University: Improved to 17th among public institutions,
   53rd overall.

#### THE WALL STREET JOURNAL.

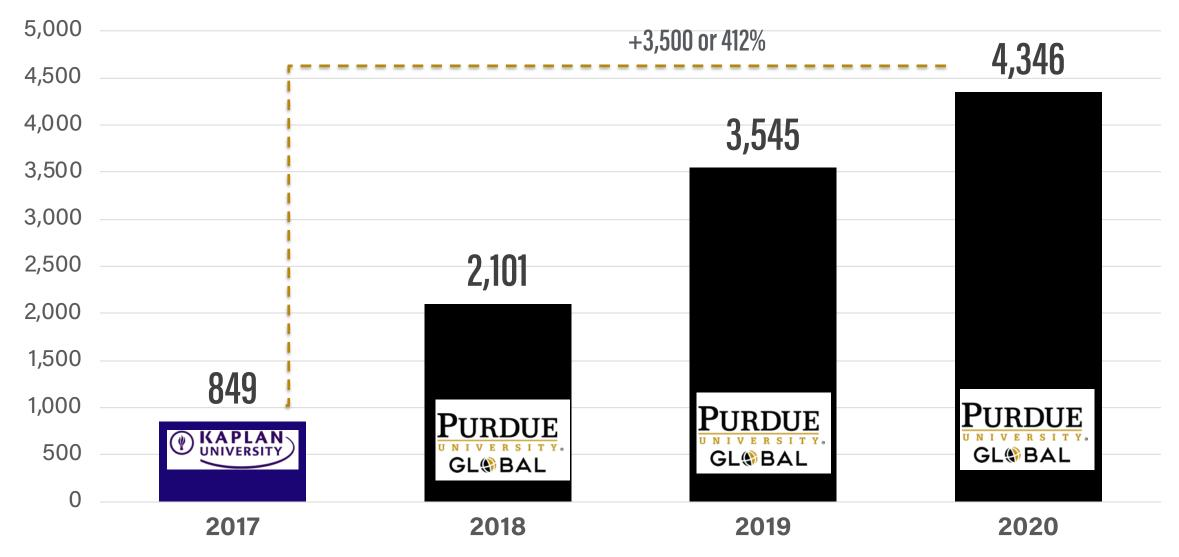
- #7 Best Value
- #8 Public University Overall



#4 Public university that "Pays off the Most"

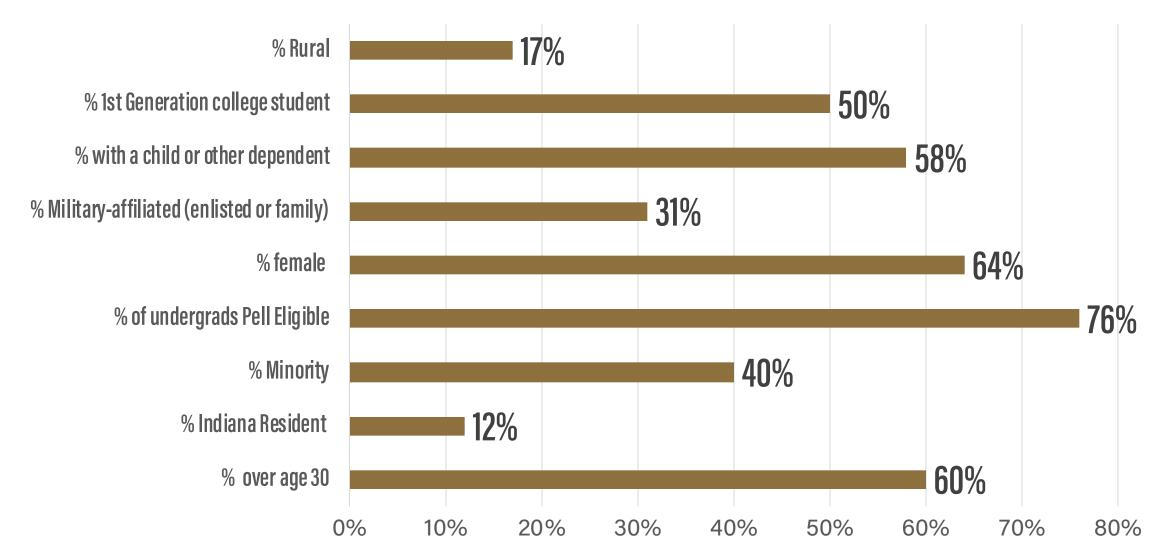


### Purdue Global Hoosier Enrollment





## Purdue Global 2020 Demographics





#### Purdue Northwest



Nils K. Nelson Bioscience Innovation Building addressing a shortfall of health professionals



Retraining transitioning military veterans and first responders in cybersecurity.



1 in 3 students is an underrepresented minority



Addressing talent shortage in banking through state's 1st degree program in banking.

## Purdue Fort Wayne





Corporate Partnerships aid curriculum, internships & applied learning experiences. 86% of employed recent graduates work in northeast Indiana.





Partnership with Sweetwater to create new music technology programs and learning center



Employers aiding new academic programs (e.g. B.S. in Actuarial Science, certificate in Agricultural Leadership)



Improved retention rates and a growing graduate student enrollment



New M.S. in Speech-Language Pathology meets a critical statewide need. Program fully enrolled in under two weeks.

# Line Item Requests

Line Item Requests		FY 2021 oprop. Base		FY 2022 cremental C Request	FY 2023 Incremental REC Request	
Purdue West Lafayette						
Ag Research and Extension-Crossroads	\$	8,492,325	\$	236,185	\$	245,027
County Agricultural Extension Educators		7,487,816		250,191		259,450
Animal Disease Diagnostic Laboratory		3,711,561		275,267		141,087
Purdue Polytechnic Statewide		6,695,258		444,824		326,335
Center for Paralysis Research (CPR)	522,558		16,333			16,617
IN Technical Assistance and Advanced Manufacturing Competitiveness Program		4,430,212		-		-
PWL Line Item Requests	\$	31,339,730	\$	1,222,799	\$	988,516
Purdue Fort Wayne						
Academic Expansion	\$	-	\$	2,000,000	\$	
PFW Line Item Requests	\$	-	\$	2,000,000	\$	-
Purdue Total Line Item Requests	\$	31,339,730	\$	3,222,799	\$	988,516



### Capital Requests

#### 1. WL Active Clinical Learning Building

- \$98M: \$73M in state appropriations & \$25M Gifts
- Centralize College of Pharmacy and School of Nursing to better support advanced clinical skills
- Will support development of active learning pedagogy

#### 2. FW South Campus Renovations Phase II

- \$12M state appropriations
- Complete the renovations to Helmke Library and Kettler Hall (Restrooms, stairs & elevator, water, electrical and telecommunications infrastructure.)

#### 3. NW Chiller Plant Upgrade and Chilled Water Line Replacement

- \$9M in state appropriations
- Will benefit both Westville and Hammond campus
- Current infrastructure on both campuses has been in service for over 40 years and has exceeded its life expectancy



