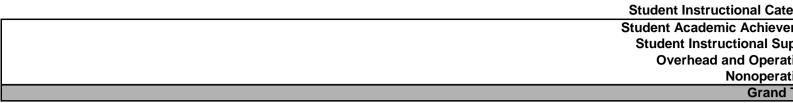
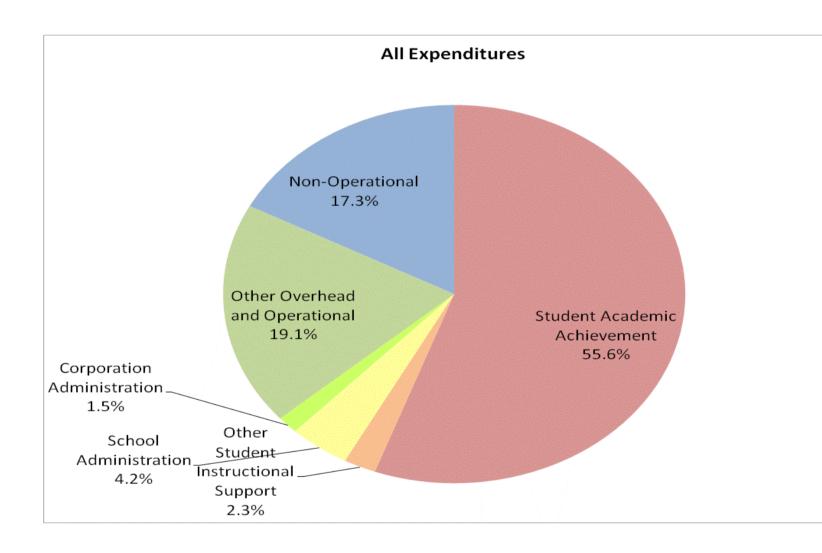
Seymour Community Schools (3675)

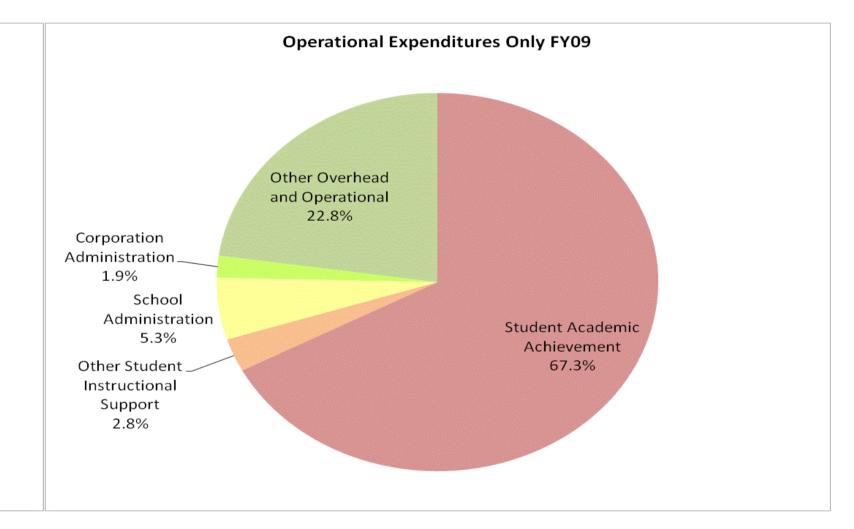


Student Instructional Expenditures (Academic Achievement plus Su



School Corporation Expenditures by Expenditure Type Biannual Financial Report Data Seymour Community Schools (3675)

		FY99 % of Total		FY06 % of Total		FY08 % of Total		FY09 % of Total
ategory	FY 1999	Exp	FY 2006	Ехр	FY 2008	Ехр	FY 2009	Exp
vement	\$13,160,766	55.1%	\$20,556,326	53.8%	\$20,880,082	56.5%	\$22,255,384	55.6%
Support	\$1,867,592	7.8%	\$3,127,418	8.2%	\$2,658,185	7.2%	\$2,601,366	6.5%
rational	\$4,468,769	18.7%	\$7,211,769	18.9%	\$7,582,218	20.5%	\$8,259,762	20.6%
rational	\$4,376,433	18.3%	\$7,342,638	19.2%	\$5,831,854	15.8%	\$6,920,514	17.3%
d Total	\$23,873,560		\$38,238,150		\$36,952,339	5%	\$40,037,027	
		FY1999		FY2006		FY2008		FY2009
upport)		62.9%		61.9%		63.7%		62.1%





Student Instructional Category	Account
Student Academic Achievement	
	11100 Regular Programs; Elementary 11200 Regular Programs; High School 11310 Regular Programs; High School 11410 Vocational Education; Gonsumer and Homemaking 11410 Vocational Education; Business Education 11810 Regular Programs; Alternative Education Programs; Hiddle/Junior High School 11811 Regular Programs; Alternative Education Programs; Hiddle/Junior High School 11812 Regular Programs; Alternative Education Programs; High School 11813 Regular Programs; Alternative Education Programs; High School 11814 Gitted And Talented; Gifted and Talented 12201 Mental Disabilities; Severe Mental Disabilities 12303 Mental Disabilities; Severe Mental Disabilities 12410 Emotional Disabilities; Emotional Disorders 12510 Culturally Different; Compensatory 12611 Culturally Different; Compensency 12711 Special Education Programs; High School 12810 Adult/Continuing Education Programs; Special Interest Programs 12811 Summer School Programs; High School 12812 Summer School Programs; High School 128130 Adult/Continuing Education Programs; High School <tr< th=""></tr<>
Student Instructional Support	
	 21120 Attendance and Social Work Services; Attendance Services 21130 Attendance and Social Work Services; Social Work Services 21210 Guidance Services; Service Area Direction 21220 Guidance Services; Counseling Services 21320 Health Services; Medical Services 21340 Health Services; Nurse Services 21390 Health Services; Other Health Services 21420 Psychological Testing 21810 Special Education Administration; Service Area Direction 24100 Office of The Principal 24900 Other Support Services, School Administration
Student Instructional Support Total	
Overhead and Operational	 23110 Board of Education; Service Area Direction 23120 Board of Education; Service Area Assistants 23150 Board of Education; Legal Services 23160 Board of Education; Promotion Expenses 23190 Board of Education; Other Governing Body Services 23210 Executive Administration; Office of The Superintendent 23220 Executive Administration; Community Relations 23230 Executive Administration; Other Executive Administrations 23290 Executive Administration; Other Executive Administration Services 25110 Fiscal Services; Office of The Business Manager 25191 Other Fiscal Services; Refund of Revenue

School Corporation Expenditures by Expenditure Type Biannual Financial Report Data Seymour Community Schools (3675)

				10 Year		
FY 1999	FY 2006	FY 2008	FY 2009		3 Year Increase	1 Year Increase
\$4,041,325	\$5,160,613	\$6,297,627	\$7,623,282	89%	48%	21%
\$1,835,644	\$2,366,562	\$2,766,116	\$3,413,366	86%	44%	23%
\$2,589,700	\$3,005,185	\$3,950,530	\$4,793,493	85%	60%	21%
\$111,089	\$92,891	\$110,635	\$148,670	34%	60%	34%
\$0	\$0	\$40,467	\$47,689			18%
\$53,708	\$155,412	\$183,850	\$244,713	356%	57%	33%
\$0	\$30,059	\$33,377	\$32,623		9%	-2%
\$0	\$0	\$13,685	\$20,079			47%
\$0	\$61,571	\$33,314	\$21,705		-65%	-35%
\$100,581	\$87,950	\$46,806	\$0	-100%	-100%	-100%
\$246,014	\$400,669	\$527,897	\$513,367	109%	28%	-3%
\$70,968	\$113,675	\$135,811	\$119,049	68%	5%	-12%
\$88,177	\$88,550	\$69,645	\$109,059	24%	23%	57%
\$0 ¢54.400	\$118,439	\$144,246	\$109,108	2400/	-8%	-24%
\$54,199 \$147.004	\$176,192 \$278,472	\$184,716 \$283,938	\$184,153 \$202,500	240% 107%	5% 9%	0% 7%
\$147,004 \$12,141	\$278,473 -\$7,757	۶203,938 \$91,024	\$303,590 \$104,414	> 500%	970	15%
\$190,783	\$384,836	\$328,263	\$309,310	> 500% 62%	-20%	-6%
\$190,785	\$304,830	\$350,912	\$420,621	02 /0	144%	20%
\$316,780	\$565,196	\$591,379	\$901,750	185%	60%	52%
\$12,471	\$16,714	\$18,145	\$32,175	158%	93%	77%
\$11,458	\$0	\$0	\$0	-100%	0070	11/0
\$0	\$135,367	\$43,303	\$64,260	10070	-53%	48%
\$0	\$1,610	\$7,237	\$787		-51%	-89%
\$63,588	\$0	\$91,652	\$108,294	70%		18%
\$36,418	\$21,477	\$173,354	\$184,964	408%	> 500%	7%
\$66,278	\$72,808	\$11,550	\$992	-99%	-99%	-91%
\$116,356	\$147,160	\$218,595	\$222,354	91%	51%	2%
\$36,869	\$84,964	\$75,550	\$117,688	219%	39%	56%
\$0	\$39,836	\$0	\$0		-100%	
\$117,080	\$135,282	\$95,180	\$110,845	-5%	-18%	16%
\$0	\$3,033	\$130,836	\$178,813		> 500%	37%
\$5,018	\$0	\$0	\$0	-100%		
\$216,671	\$340,905	\$346,901	\$373,190	72%	9%	8%
\$0 \$0	\$452	\$49,717	\$103,739		> 500%	109%
\$0 \$0	\$0 \$240.683	\$0 \$504.075	\$129,736		059/	200/
\$0 \$0	\$349,683	\$524,275	\$682,444		95%	30%
\$0 \$197,900	\$0 \$455,564	\$0 \$243,970	\$106,174 \$418,403	111%	-8%	71%
\$1,835	\$455,564	\$243,970 \$778	\$484	-74%	-0% -2%	-38%
\$440,685	\$922,041	\$505,491	\$0 \$0	-1 + 70	-2 70	-3070
\$11,180,737	\$15,978,482	\$18,720,773	\$22,255,384	99%	39%	19%
<i>Q</i> () ()() () () () (¢10,010,101	<i>Q</i> . 0,1 20,1 10	<i><i><i><i></i></i></i></i>	00,0		1070
\$16,094	\$0	\$0	\$0	-100%		
\$0	\$124,738	\$137,407	\$199,245		60%	45%
\$58,089	\$66,322	\$82,065	\$87,862	51%	32%	7%
\$421,488	\$438,892	\$417,063	\$427,487	1%	-3%	2%
\$0	\$3,906	\$6,126	\$2,273		-42%	-63%
\$68,613	\$88,150	\$101,590	\$110,410	61%	25%	9%
\$2,849	\$7,924	\$8,727	\$7,778	173%	-2%	-11%
\$28,650	\$67,936	\$75,943	\$68,517	139%	1%	-10%
\$49,881	\$68,985	\$12,017	\$0	-100%	-100%	-100%
\$916,232	\$1,445,835	\$1,456,603	\$1,652,812	80%	14%	13%
\$3,534	\$31,888	\$37,430	\$44,983	> 500%	41%	20%
\$1,565,431	\$2,344,576	\$2,334,970	\$2,601,366	66%	11%	11%
*	± -	A				
\$7,687	\$0 \$0	\$7,536	\$25,680	234%		241%
\$14,000 \$16,204	\$0 \$0	\$7,629 \$28,525	\$872 \$14 601	-94%		-89%
\$16,394 \$2,075	\$0 \$0	\$38,525	\$14,601 \$5,108	-11%		-62%
\$2,075 \$45,016	\$0 \$110,547	\$2,016 \$53 601	\$5,198 \$56,637	150% 26%	-49%	158% 6%
\$45,016 \$195,175	\$110,547 \$164,432	\$53,601 \$243,340	\$56,637 \$212,054	26% 9%	-49% 29%	-13%
\$3,951	\$164,432 \$0	۶۲43,340 \$0	\$212,054 \$30	-99%	2370	-1370
\$3,951 \$0	\$0 \$0	\$0 \$2,924	\$0 \$0	-3370		-100%
\$19,967	\$154,543	\$54,142	\$46,919	135%	-70%	-13%
\$82,128	\$83,500	\$153,323	\$233,628	184%	180%	52%
\$378	\$0	\$19,220	\$2,595	> 500%	/ •	-86%
-						



Student Instructional Category	Account25199Other Fiscal Services; Other26100Operation and Maintenance of Plant Services; Service Area Direction26200Operation and Maintenance of Plant Services; Maintenance of Buildings26300Operation and Maintenance of Plant Services; Maintenance of Grounds26400Operation and Maintenance of Plant Services; Maintenance of Equipment264952007 Account Code - Support Services, Central ; Other Staff Services ; Official Bonds26600Operation and Maintenance of Plant Services; Security Services26700Operation and Maintenance of Plant Services; Insurance26800Operation and Maintenance of Plant Services; Other Operation and Maintenance of Plant27010Student Transportation; Service Area Direction27100Student Transportation; Vehicle Operation27400Student Transportation; Purchase of School Buses27500Student Transportation; Other Student Transportation; Services27900Student Transportation; Other Student Transportation Services27910Student Transportation; Bus Driver Training31200Food Services Operations; Food Preparation and Dispensing31400Food Services Operations; Food Purchases31900Other Food Services
Overhead and Operational Total	
Nonoperational Total	 33200 Community Recreation 33400 Athletic Coaches 33500 Welfare Activities Services 33600 Nonpublic School Pupil Services 33990 Other Community Services; Other 41000 Facilities Acquisition and Construction; Land Acquisition and Development 43000 Facilities Acquisition and Construction; Professional Services 45100 Building Acquisition, Construction and Improvements 45400 Building Acquisition, Construction and Improvement; Sports Facilities 47000 Facilities Acquisition and Construction; Purchase of Mobile or Fixed Equipment 51100 Debt Services; Principal on Debt; Bonds 51600 Debt Services; Interest on Debt; Other Department of Local Government Finance Approved Debt 5200 Debt Services; Interest on Debt; Temporary Loans 52600 Debt Services; Lease Rental; Buildings; Principal 53150 Debt Services; Lease Rental; Buildings; Interest 53200 Debt Services; Lease Rental; Equipment; Principal 60700 Nonprogramed Charges; Scholarships
Prorated By Fund Prorated By Fund Total	264912007 Account Code - PERF264922007 Account Code - Social Security264932007 Account Code - Workmen's Compensation264942007 Account Code - Group Insurance264962007 Account Code - Unemployment Compensation264982007 Account Code - Severance / Early Retirement Pay

Prorated By Fund Total

School Corporation Expenditures by Expenditure Type Biannual Financial Report Data Seymour Community Schools (3675)

				10 Year		
FY 1999	FY 2006	FY 2008	FY 2009	Increase	3 Year Increase	1 Year Increase
\$2,221	\$0	\$0	\$0	-100%		
\$42,142	\$48,833	\$55,232	\$30,534	-28%	-37%	-45%
\$1,577,466	\$2,050,035	\$2,349,669	\$3,277,915	108%	60%	40%
\$1,146	\$18	\$0	\$0	-100%	-100%	
\$160,043	\$918,198	\$882,344	\$437,753	174%	-52%	-50%
\$0	\$0	\$1,668	\$0			
\$0	\$0	\$11,327	\$5,017			-56%
\$144,467	\$63,807	\$2,820	\$211,342	46%	231%	> 500%
\$0	\$0	\$0	\$492			
\$30,485	\$48,196	\$71,351	\$32,111	5%	-33%	-55%
\$514,087	\$611,566	\$834,686	\$1,084,823	111%	77%	30%
\$143,813	\$222,163	\$297,405	\$351,423	144%	58%	18%
\$119,165	\$525,722	\$430,263	\$361,854	204%	-31%	-16%
\$18,186	\$41,738	\$24,113	-\$491	-103%	-10 1%	-102%
\$1,580	\$1,509	\$4,249	\$7,495	374%	397%	76%
\$0	\$450	\$51	\$0		-100%	-100%
\$379,770	\$468,596	\$1,059,435	\$854,759	125%	82%	-19%
\$381,343	\$593,956	\$362,089	\$795,350	109%	34%	120%
\$66,718	\$72,313	\$105,343	\$211,172	217%	192%	100%
\$3,969,404	\$6,180,123	\$7,074,300	\$8,259,762	108%	34%	17%
\$ 0	* •	* ~~ (~~~	\$ 222			1000
\$0	\$0	\$264,880	\$630			-100%
\$182,735	\$142,085	\$248,553	\$265,612	45%	87%	7%
\$801	\$1,504	\$634	\$926	16%	-38%	46%
\$22,034	\$37,284	\$21,225	\$0	-100%	-100%	-100%
\$4,632	\$134,597	\$37,722	\$33,365	> 500%	-75%	-12%
\$135,284	\$371,757	\$25,562	\$54,873	-59%	-85%	115%
\$9,087	\$91,328	\$49,749	\$104,353	> 500%	14%	110%
\$613,575	\$2,010,739	\$309,618	\$1,674,162	173%	-17%	441%
\$0	\$0	\$224,951	\$173,957			-23%
\$550,740	\$249,591	\$208,054	\$282,587	-49%	13%	36%
\$0	\$317,736	\$65,000	\$70,000		-78%	8%
\$0	\$0	\$70,000	\$70,000			0%
\$0	\$0	\$90,135	\$86,241			-4%
\$0	\$12,566	\$182,713	\$123,819		> 500%	-32%
\$0	\$0	\$88,936	\$125,496			41%
\$2,775,358	\$3,817,000	\$3,838,000	\$3,107,500	12%	-19%	-19%
\$0	\$0	\$0	\$728,000			
\$0	\$4,482	\$4,442	\$740		-83%	-83%
\$41,941	\$49,500	\$61,500	\$18,250	-56%	-63%	-70%
\$4,336,186	\$7,240,170	\$5,791,671	\$6,920,514	60%	-4%	19%
\$142.257	¢015 000	\$110.000	¢O			
\$143,257 \$1,019,466	\$215,283 \$1,373,515	\$110,232 \$600,848	\$0 \$0			
\$1,019,466	\$1,373,515	\$690,848	\$0 \$0			
\$0 \$1 657 077	\$7,138	\$75,997	\$0 \$0			
\$1,657,077	\$4,470,144	\$2,026,316	\$0 \$0			
\$2,002 \$0	\$220,070	\$1,899	\$0 \$0			
\$0	\$208,651	\$125,333	\$0			
\$2,821,801	\$6,494,800	\$3,030,625	\$0			

