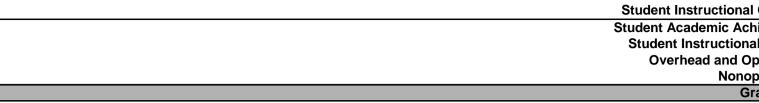
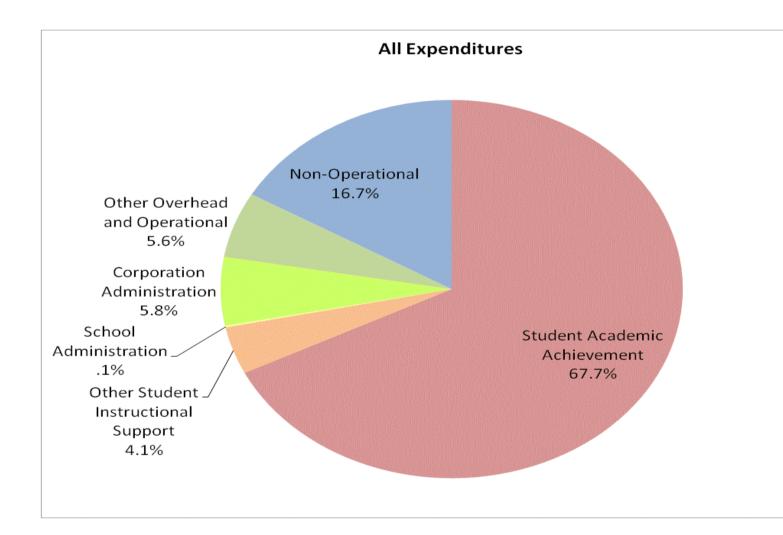
Options Charter School - Carmel (9325)

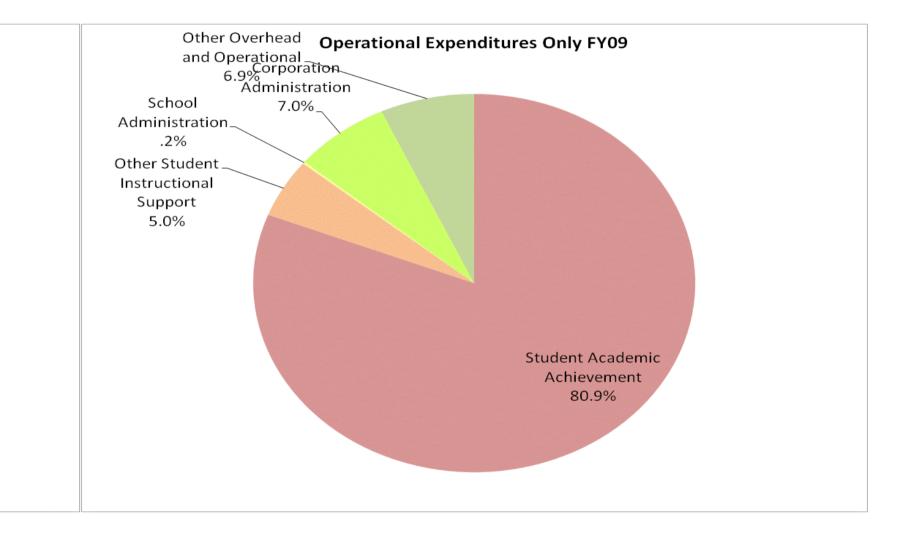


Student Instructional Expenditures (Academic Achievement plus



School Corporation Expenditures by Expenditure Type Biannual Financial Report Data **Options Charter School - Carmel (9325)**

	FY9	99 % of Total		FY06 % of Total		FY08 % of Total		FY09 % of Total
al Category	FY 1999	Ехр	FY 2006	Exp	FY 2008	Ехр	FY 2009	Ехр
chievement	\$0		\$648,767	63.4%	\$695,990	65.8%	\$741,844	67.7%
nal Support	\$0		\$49,579	4.8%	\$45,077	4.3%	\$46,050	4.2%
Operational	\$0		\$108,033	10.6%	\$147,153	13.9%	\$125,502	11.5%
operational	\$0		\$217,439	21.2%	\$168,785	16.0%	\$182,464	16.7%
Grand Total	\$0		\$1,023,818		\$1,057,005	7%	\$1,095,860	
		FY1999		FY2006		FY2008		FY2009
us Support)				68.2%		70.1%		71.9%





Student Instructional Category	Account
Student Academic Achievement	 11630 Regular Programs; Alternative Education Programs; High School 13600 Adult/Continuing Education Programs; Special Interest Programs 22110 Improvement of Instruction; Service Area Direction 22120 Improvement of Instruction; Instruction and Curriculum Development 22130 Improvement of Instruction; Instructional Staff Training 22250 Library/Media Services; Computer Assisted Instruction Services 22310 Instruction, Related Technology; Technology Service Supervision and Administration
Student Academic Achievement Total	 25520 Textbooks for Rent or Resale; Textbooks, Workbooks, and Repairs 25560 Textbooks for Rent or Resale; Textbooks and Workbooks 25570 Textbooks for Rent or Resale; Materials and Supplies 26497 2007 Account Code - Teachers Retirement Fund
Student Instructional Support	 21130 Attendance and Social Work Services; Social Work Services 21220 Guidance Services; Counseling Services 21250 Guidance Services; Records Maintenance 21310 Health Services; Service Area Direction 21320 Health Services; Medical Services 21340 Health Services; Nurse Services 21390 Health Services; Other Health Services 24100 Office of The Principal 24900 Other Support Services, School Administration
Student Instructional Support Total	
Overhead and Operational	 23150 Board of Education; Legal Services 23160 Board of Education; Promotion Expenses 23190 Board of Education; Other Governing Body Services 23210 Executive Administration; Office of The Superintendent 23220 Executive Administration; Community Relations 23230 Executive Administration; Staff Relations and Negotiations 23290 Executive Administration; Other Executive Administration Services 2510 Fiscal Services; Payroll Services 2510 Fiscal Services; Payroll Services 2510 Fiscal Services; Financial Accounting 25195 Other Fiscal Services; Bank Account Service Charge 2500 Public Information Services 25710 Personnel Services, Central 2600 Operation and Maintenance of Plant Services; Maintenance of Equipment 26499 2007 Account Code - Other 26700 Operation and Maintenance of Plant Services; Insurance 26800 Operation and Maintenance of Plant Services; Other Operation and Maintenance of Plant Services; 27100 Student Transportation; Vehicle Operation 27200 Student Transportation; Nonitoring Services 27700 Student Transportation; Contracted Transportation Services 27700 Student Transportation; Other Student Tr
Overhead and Operational Total	31400 Food Services Operations; Food Purchases
Nonoperational	 33100 Community Service Operations; Direction of Community Services 33300 Civic Services 33990 Other Community Services; Other 43000 Facilities Acquisition and Construction; Professional Services 45500 Facilities Acquisition and Construction; Rent of Buildings, Facilities, and Equipment 46000 Facilities Acquisition and Construction; Purchase of Moveable Equipment 47000 Facilities Acquisition and Construction; Purchase of Mobile or Fixed Equipment 51100 Debt Services; Principal on Debt; Bonds 51600 Debt Services; Principal on Debt; Other Department of Local Government Finance Approved Debt 52200 Debt Services; Interest on Debt; Other Department of Local Government Finance Approved Debt 53100 Debt Services; Lease Rental; Buildings ; Principal 53200 Debt Services; Lease Rental; Equipment ; Principal

School Corporation Expenditures by Expenditure Type Biannual Financial Report Data Options Charter School - Carmel (9325)

				40 Maan			
FY 1999	FY 2006	FY 2008	FY 2009	10 Year Increase 3 Year Increase	1 Year Increase		
\$0	\$487,806	\$626,800	\$740,715	52%	18%		
\$0	\$0	\$1,000	\$0		-100%		
\$0	\$2,235	\$0	\$0	-100%			
\$0	\$40	\$0	\$0	-100%			
\$0	\$600	\$188	\$0	-100%	-100%		
\$0	\$19,023	\$7,285	\$0	-100%	-100%		
\$0	\$14,106	\$0	\$0	-100%			
\$0	\$0	\$0	\$1,129				
\$0	\$2,171	\$0	\$0	-100%			
\$0	\$3,032	\$0	\$0	-100%			
\$0 \$0	\$34,450 \$563,463	\$17,229 \$652,502	\$0 \$741,844	32%	14%		
ψŪ	4 000,400	4002,002	Ψ/ + 1,0++	5270	1470		
\$0	\$33,170	\$34,423	\$36,371	10%	6%		
\$0	\$325	\$0 \$0	\$0 \$7 001	-100%	0000/		
\$0	\$0 \$45	\$2,179	\$7,261	1000/	233%		
\$0 \$0	\$45	\$0 \$450	\$0 \$595	-100%	200/		
\$0 \$0	\$75 \$0	\$450	\$585 \$125	> 500%	30%		
\$0 \$0	\$0 \$0	\$0 \$50	\$125		200%		
\$0 \$0	پ و \$6,892	\$3,166	\$1,203	-83%	-62%		
\$0 \$0	\$1,593	\$1,296	\$354	-78%			
\$0	\$42,100	\$41,563	\$46,050	9%			
	, ,		, ,,,,,,,,,,,,,,,,,,,,,,,,,,,,,,,,,,,,,				
A A	* 40.400	* ~ ~ ~ ~ ~ ~ ~ ~ ~ ~ ~ ~ ~ ~ ~ ~ ~ ~ ~	* 4.040		=00/		
\$0	\$16,123	\$6,891	\$1,916	-88%	-72%		
\$0 \$0	\$0 \$0	\$4,067	\$0		-100%		
\$0 \$0	\$0 \$2,225	\$10,000 \$44,414	\$122	4450/	-99%		
\$0 \$0	\$3,335	\$44,411	\$7,167 \$1,287	115%	-84%		
\$0 \$0	\$25 \$160	\$483 \$0	\$1,387 \$0	> 500% -100%	187%		
\$0 \$0	\$18,874	\$0 \$27,413	\$0 \$27,684	47%	1%		
\$0 \$0	\$18,748	\$1,539	\$27,004 \$21,062	12%	> 500%		
\$0 \$0	\$0	\$917	\$1,944	1270	112%		
\$0	\$1,730	\$4	\$1,707	-1%	> 500%		
\$0	\$242	\$19	\$399	65%	> 500%		
\$0	\$545	\$0	\$0	-100%			
\$0	\$0	\$0	\$650				
\$0	\$3,300	\$145	\$0	-100%	-100%		
\$0	\$15,444	\$31,765	\$43,972	185%	38%		
\$0	\$3,109	\$1,455	\$760	-76%	-48%		
\$0	\$4,360	\$3,284	\$0				
\$0	\$18,838	\$10,470	\$9,324	-51%	-11%		
\$0	\$0	\$0	\$248				
\$0	\$1,654	\$1,816	\$2,914	76%	60%		
\$0	\$0	\$223	\$197		-11%		
\$0	\$46	\$520	\$2,647	> 500%	409%		
\$0	\$1,071	\$665	\$1,403	31%	111%		
\$0	\$0	\$153	\$0	1000/	-100%		
\$0 \$0	\$152	\$898	\$0 \$0	-100%	-100%		
\$0 \$0	\$30 \$216	\$15 \$0	\$0 \$0	-100% -100%	-100%		
\$0 \$0	\$108,001	\$147,153	\$125,502	16%	-15%		
ψu	<i><i><i>q</i></i> 100,001</i>		<i>Q</i> 120,002	10,0	10,0		
\$0	\$0	\$1,125	\$0	40004	-100%		
\$0	\$145	\$0	\$0	-100%			
\$0	\$2,174	\$0 \$0	\$0	-100%			
\$0 \$0	\$500 \$472.454	\$0 \$28.806	\$981 \$24,204	96%	000/		
\$0 \$0	\$173,151	\$28,806	\$21,204	-88%	-26%		
\$0 \$0	\$4,407	\$0 \$0	\$0 \$0	-100%			
\$0 \$0	\$10,638 \$0	\$0 \$0	\$0 \$20,172	-100%			
\$0 \$0	\$0 \$0	ەر \$20,000	\$20,172 \$0		-100%		
\$0 \$0	پو \$2,769	\$2,455	\$332	-88%	-100%		
\$0 \$0	\$2,709 \$0	\$2,435 \$0	\$352 \$0	-100%	-00 /0		
\$0 \$0	\$0 \$17,709	\$0 \$112,582	\$139,776	> 500%	24%		
\$0 \$0	\$4,947	\$3,817	\$0	-100%	-100%		
\$	÷ - 1 • • •	+-1011	÷				



Student Instructional Category	Account	FY 1999	FY 2006	FY 2008	FY 2009	10 Year Increase 3 Year Increase 1 Year	^r Increase
	60700 Nonprogramed Charges; Scholarships	\$0	\$1,000	\$0	\$0	-100%	
Nonoperational Total		\$0	\$217,439	\$168,785	\$182,464	-16%	8%
Prorated By Fund							
	26491 2007 Account Code - PERF	\$0	\$11,403	\$11,134	\$0		
	26492 2007 Account Code - Social Security	\$0	\$33,250	\$17,917	\$0		
	26493 2007 Account Code - Workmen's Compensation	\$0	\$313	\$0	\$0		
	26494 2007 Account Code - Group Insurance	\$0	\$46,027	\$17,809	\$0		
	26496 2007 Account Code - Unemployment Compensation	\$0	\$1,822	\$142	\$0		
Prorated By Fund Total		\$0	\$92,814	\$47,002	\$0		
-			•	•			

School Corporation Expenditures by Expenditure Type Biannual Financial Report Data Options Charter School - Carmel (9325)

