Optimizing the Grid

Hosting Capacity Analyses for DERs

Sara Baldwin Auck

Director, Regulatory Program Interstate Renewable Energy Council (IREC)

Sky Stanfield

Partner, Shute, Mihaly & Weinberger, LLP Attorneys for IREC



April 24, 2018 Indiana Utility Regulatory Commission 2018 IRP Contemporary Issues Technical Conference









Independent, national non-profit | Est. 1982







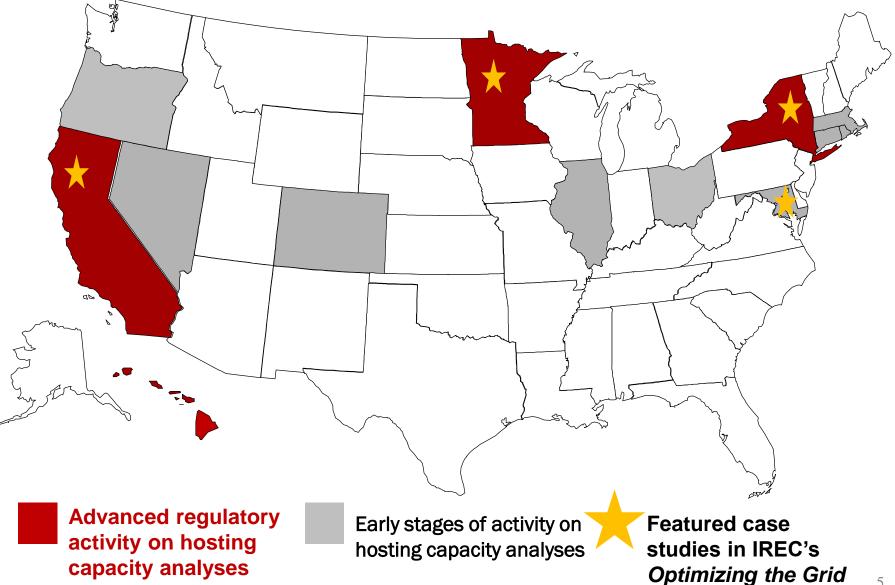
OPTIMIZING THE GRID

A REGULATOR'S GUIDE TO -

Hosting Capacity Analyses for Distributed Energy Resources



State Hosting Capacity Analysis Activity



Today's discussion

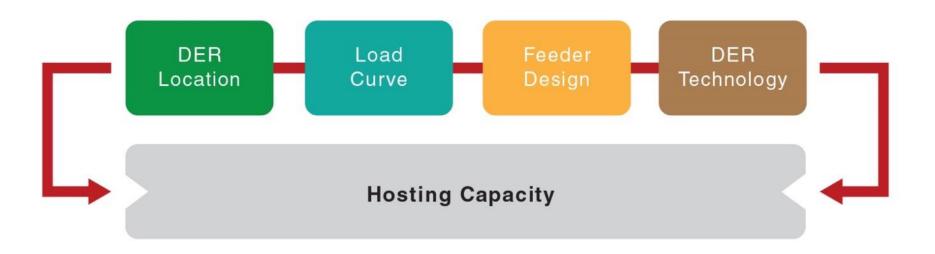
- What is 'Hosting Capacity'?
- Why does it matter?
- What are the key process steps to develop a hosting capacity analysis?
- Q&A and discussion



What is Hosting Capacity?

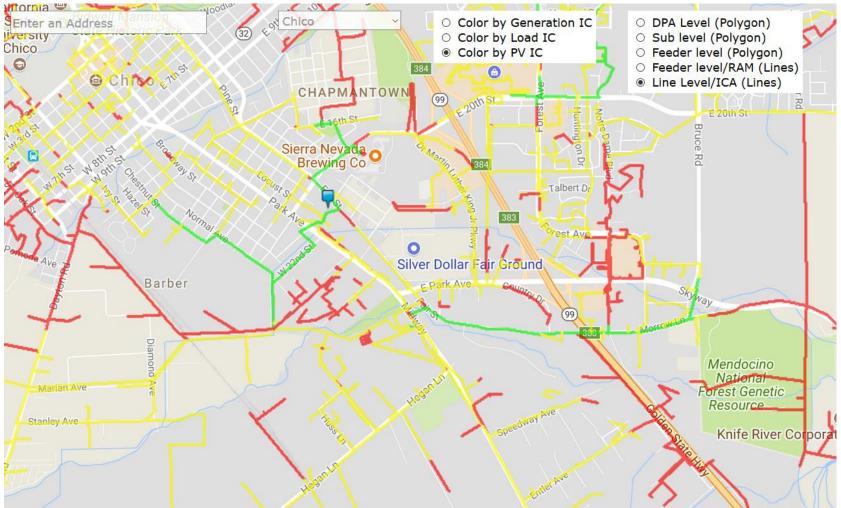
The amount of distributed energy resources that can be accommodated on the distribution system under existing grid conditions and operations without adversely impacting operational criteria or requiring significant infrastructure upgrades.

Hosting Capacity Components





Hosting Capacity Maps





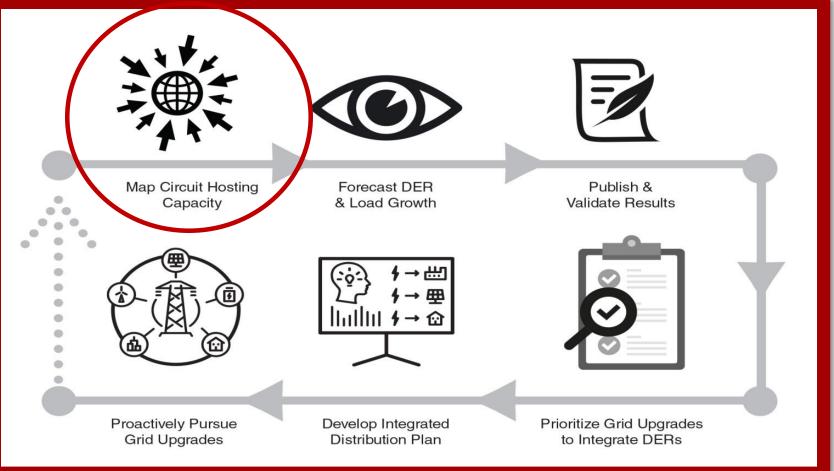
Hosting Capacity Maps (Cont.)

D1 of 1 DER Capacity				
Asset Info DER Capacity				
Feeder name: SUBSTATION H	11105 Zone	Id:22101105.02	5	
Zone DER Capacities (kW) Substation DER Capacities (kW)				
DER	Minimal	Possible	Feeder	Substation Bank
	Impacts	Impacts	Limit	Limit
Uniform Generation (Inverter)	1,463	-	3,337	13,687
Uniform Concration (Machine)	670	1,036	2,408	10,029
Uniform Generation (Machine)	010			
	535	-	535	3,550
Uniform Load		2,562		
Uniform Load PV	535	-	535	3,550
Uniform Load PV PV with Storage	535 2,263	2,562	535 4,219	3,550 17,338
Uniform Load PV PV with Storage PV with Tracker	535 2,263 2,263	2,562	535 4,219 4,290	3,550 17,338 17,625
Uniform Generation (Machine) Uniform Load PV PV with Storage PV with Tracker Storage - Peak Shaving EV - Residential (EV Rate)	535 2,263 2,263 2,033	2,562	535 4,219 4,290 3,347	3,550 17,338 17,625 13,687
Uniform Load PV PV with Storage PV with Tracker Storage - Peak Shaving	535 2,263 2,263 2,033 977	2,562 2,605 -	535 4,219 4,290 3,347 977	3,550 17,338 17,625 13,687 5,325

From PG&E Demonstration A ICA Map, available at:

https://www.pge.com/b2b/energysupply/wholesaleelectric suppliers olicitation/PVRFO/DemoAMap/DemoA.html

Integrated Distribution Planning





Key HCA Process Steps

- Establish a stakeholder process
- Select and define use cases
- Identify criteria to guide HCA implementation
- Develop HCA methodology
- Validate results
- Share HCA data
- Track, Learn & Evolve

Download Optimizing the Grid report at: <u>https://irecusa.org/publications/</u>

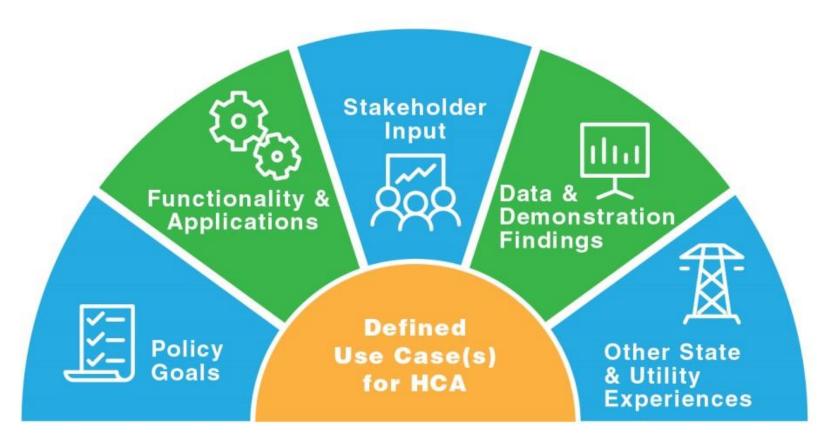
Stakeholder Engagement Strategies



Regulatory Stakeholder Engagement Strategies



Select Use Cases



Key Elements to Defining Use Case(s) for HCA



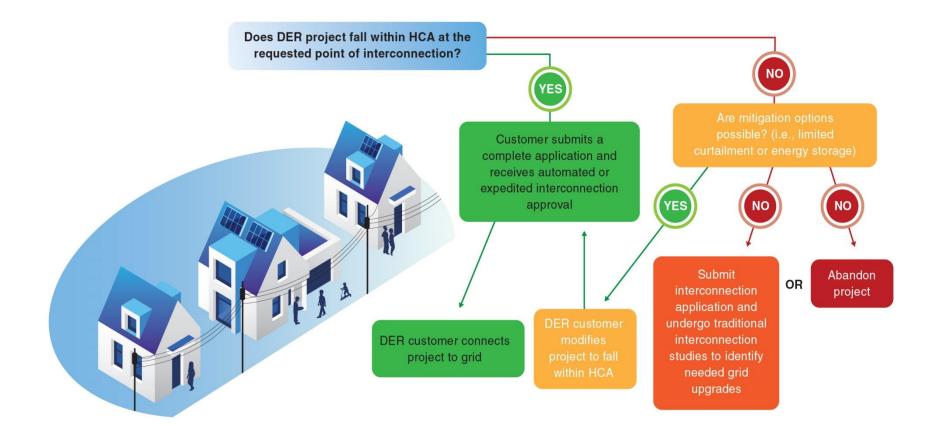
HCA Use Cases



Hosting Capacity Use Cases

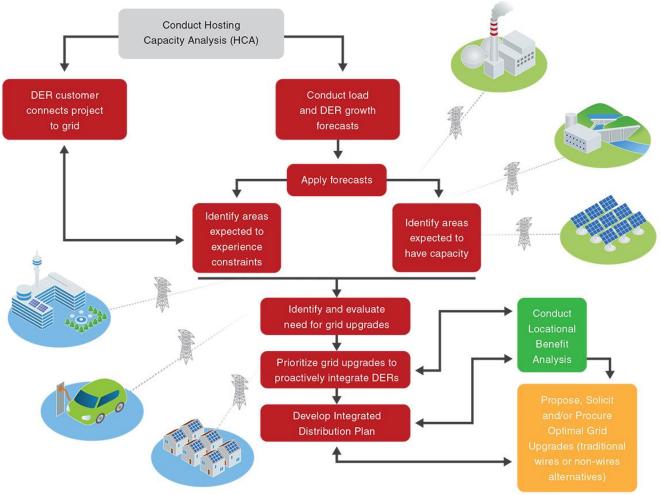


Interconnection Use Case



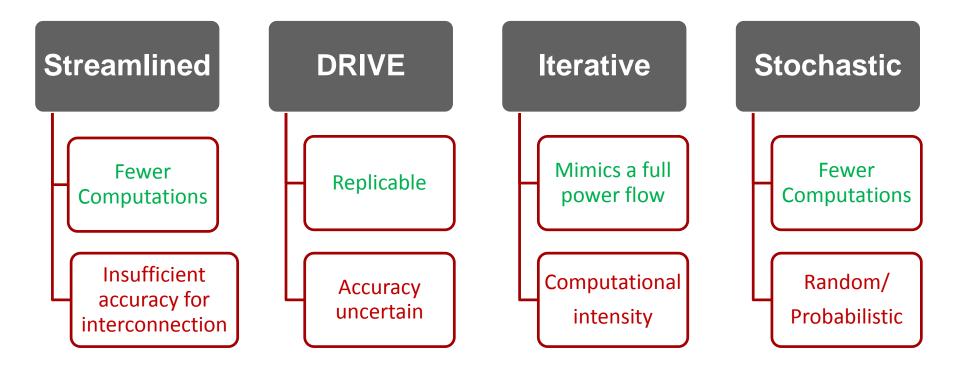


Planning Use Case



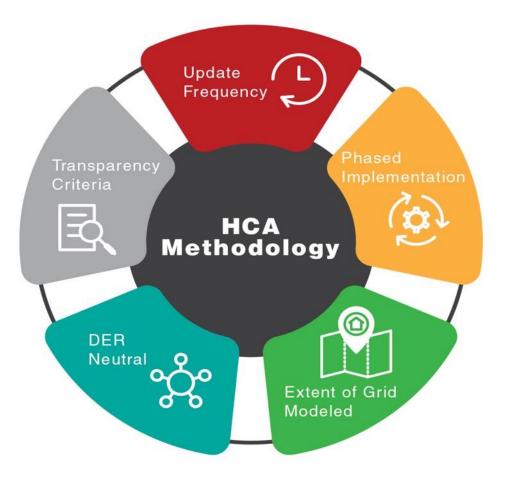


Select & Refine Methodology



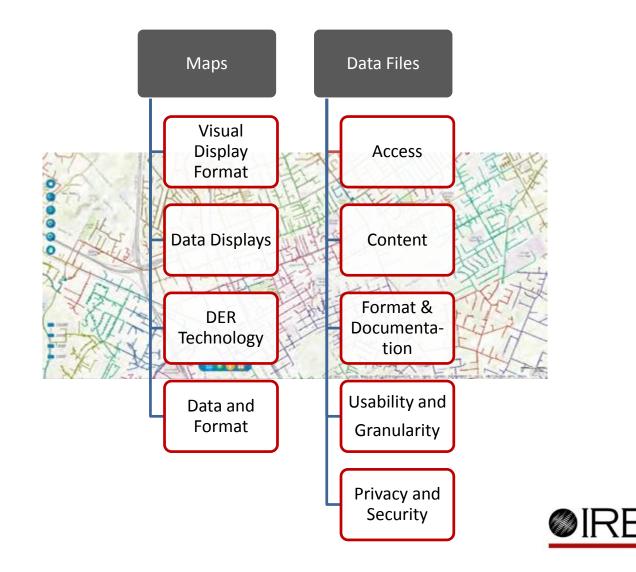


Criteria to Guide Methodology

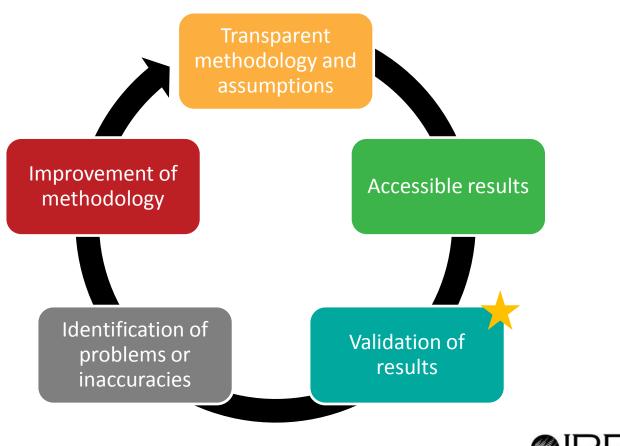




Share Hosting Capacity Data



Validate Results





Deploy and Evolve





Thank you! Questions?

Sara Baldwin Auck Regulatory Director, IREC <u>sarab@irecusa.org</u> (801) 651-7177

Sky Stanfield, Partner Shute Mihaly & Weinberger, LLP Attorneys for IREC <u>stanfield@smwlaw.com</u>



Connect with IREC

www.irecusa.org

@IRECUSA

Fi y in

@Interstate Renewable Energy Council

Text your email to 22828 to get IREC News & Reports