## 2023 Housing Inventory Count and Point In Time Count Results Webinar

Presented by: Grant Peters, HMIS Manager Daniella Jordán Gonzales, HMIS Data Analyst



#### **AGENDA**

- BIG WINS!
- HIC and PIT Results at First Glance
- Housing Inventory Count Results
  - What does the availability of resources in our homeless system look like?
- Point In Time Count Results
  - How many people were counted on 1/25/23 and what does that mean?
- Looking Ahead/Reporting Out



## WHAT IS THE HOUSING INVENTORY COUNT?



Inventory of organizations, projects, and beds in 91/92 counties in the Indiana BoS available for unhoused persons.



It lists all agencies serving people experiencing homelessness and shows the utilization rate of each project.



Provides insights about the current homeless system in Indiana. It sparks conversations on how to make it more efficient.



#### WHAT IS THE POINT-IN-TIME COUNT?



A count of unhoused people in a single night of January. This year, the count was on Wednesday, January 25<sup>th</sup>.



The count is divided in sheltered and unsheltered counts. Sheltered count includes people in ES, SH, and TH.



It informs of the number and characteristics of people experiencing homelessness.



#### **BIG WINS IN 2023!**



71% county participation in this year's counts!



Outreach efforts were a gamechanger!



More efficient housing using available beds:

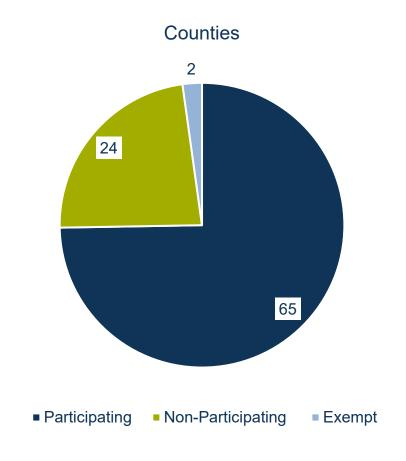
5 percentage
 point increase of
 the utilization rate
 from 2022 and
 decrease in avg
 days homeless in
 LSA data

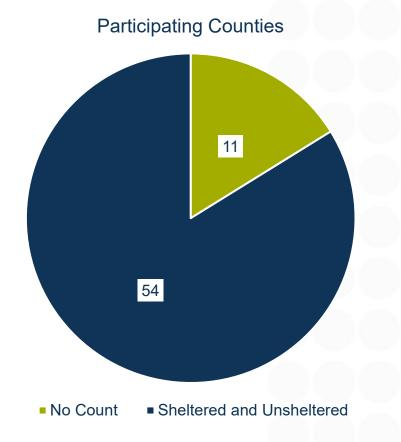


Improved data quality and preliminary results review resulted in reflective counts.



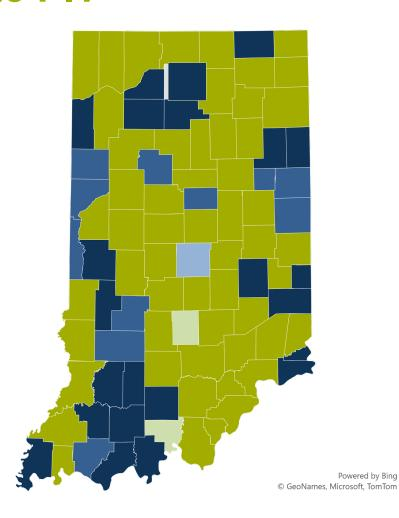
## COUNTY PARTICIPATION IN THE 2023 PIT COUNT







## MAP OF COUNTIES THAT PARTICIPATED IN THE 2023 PIT

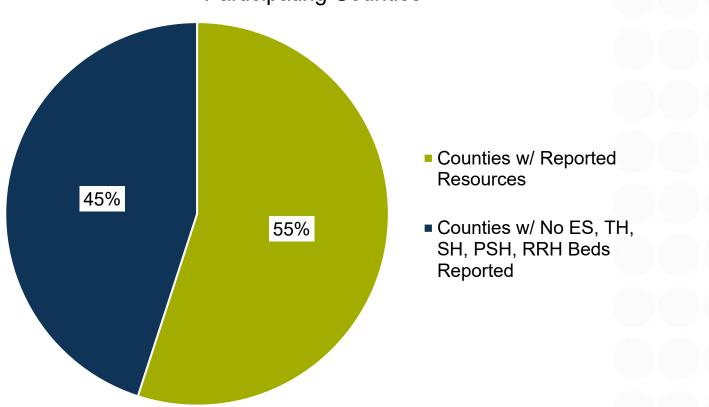


- Marion
- Unsheltered and Sheltered
- No Count
- Non-participating
- Exempt



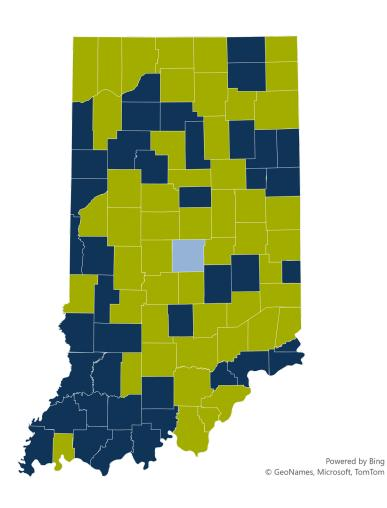
#### **COUNTY PARTICIPATION IN THE 2023 HIC**







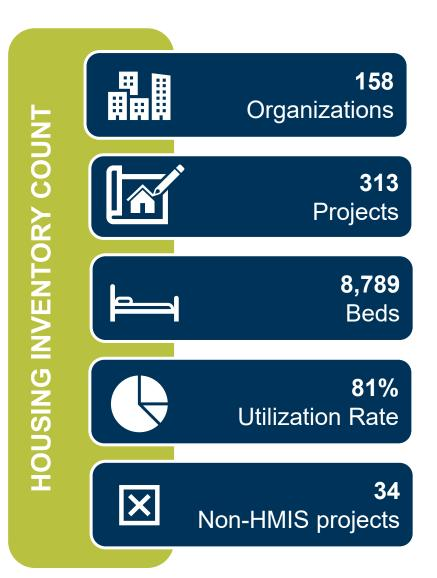
#### **COUNTIES PARTICIPATING IN THE 2023 HIC**

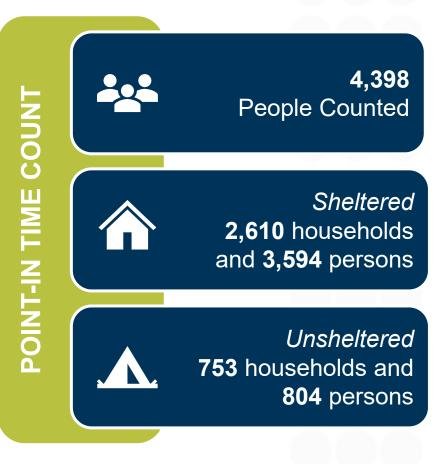


- Participating
- Non-participating
- IN-503



#### **2023 RESULTS AT FIRST GLANCE**





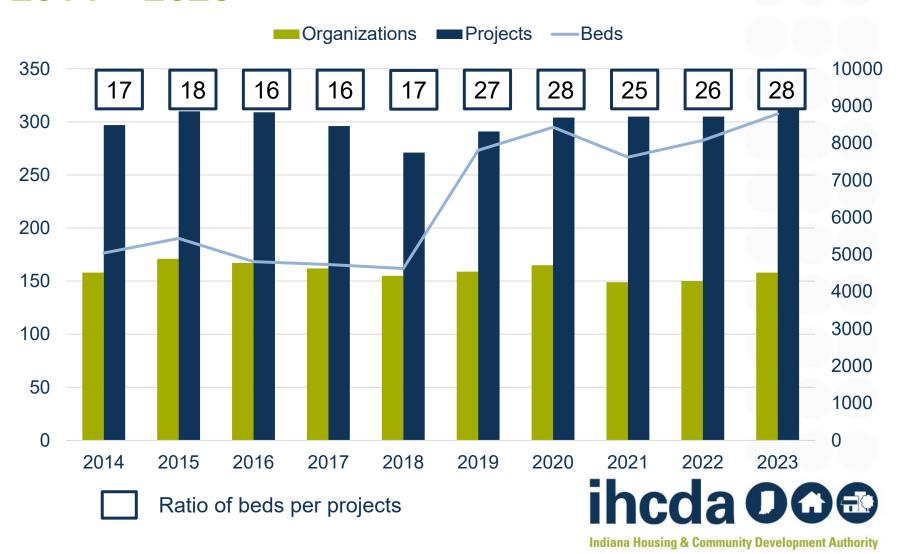


What does the availability of resources in our homeless system look like?

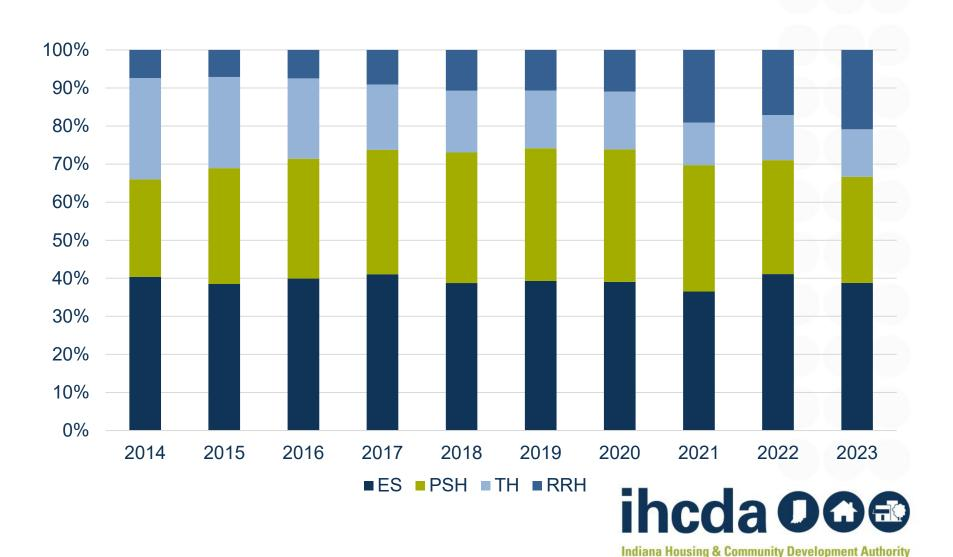
#### **HOUSING INVENTORY COUNT**



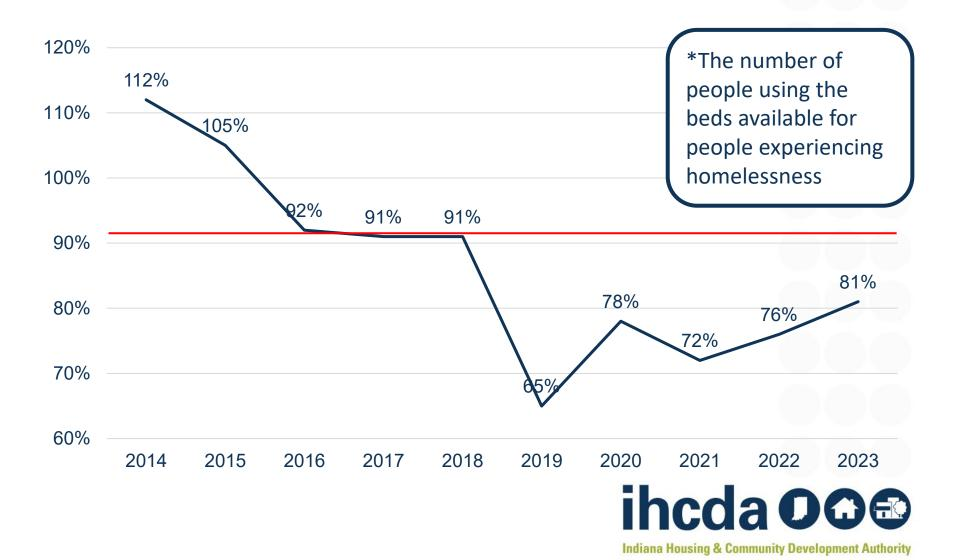
#### **HOUSING INVENTORY TREND** 2014 – 2023



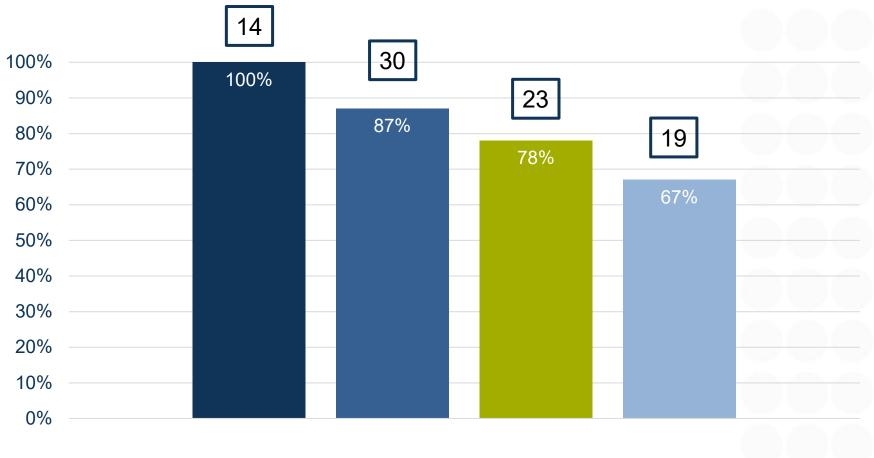
#### SHARE PER PROJECT TYPE 2014 - 2023



#### **BED UTILIZATION RATE\* FROM 2014 – 2023**



#### **UTILIZATION RATE PER PROJECT TYPE**







#### **HIC HIGHLIGHTS**



28 beds on average per project



9% increase in the total number of beds from 2022

RRH X2
projects
almost doubled
since 2014 due to
ESG-CV



Transitional projects halved since 2014



PSH projects serve on average 30 people using 28 beds. reported beds to serve the homeless population



**Indiana Housing & Community Development Authority** 

How many people were counted on 1/25/23 and what does that mean?

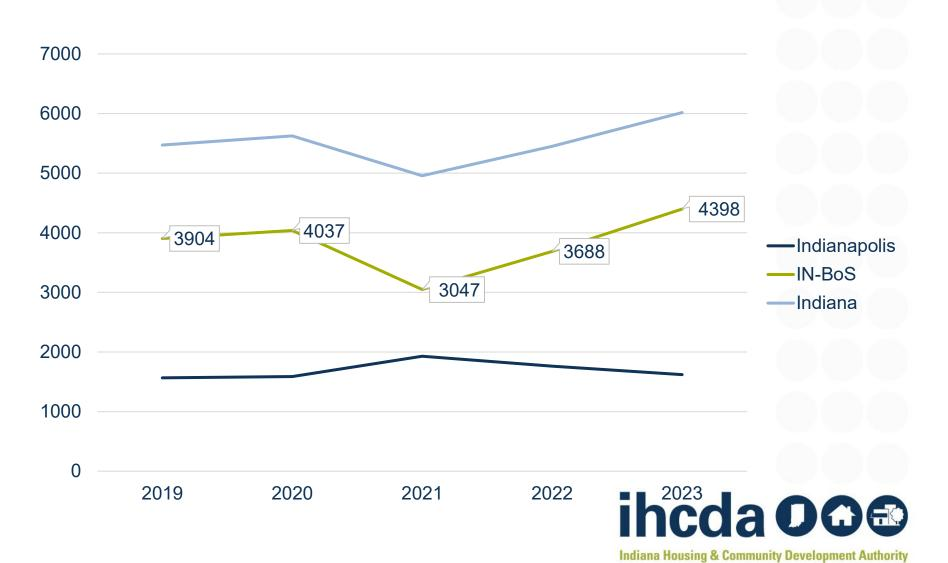
#### **POINT-IN-TIME COUNT**



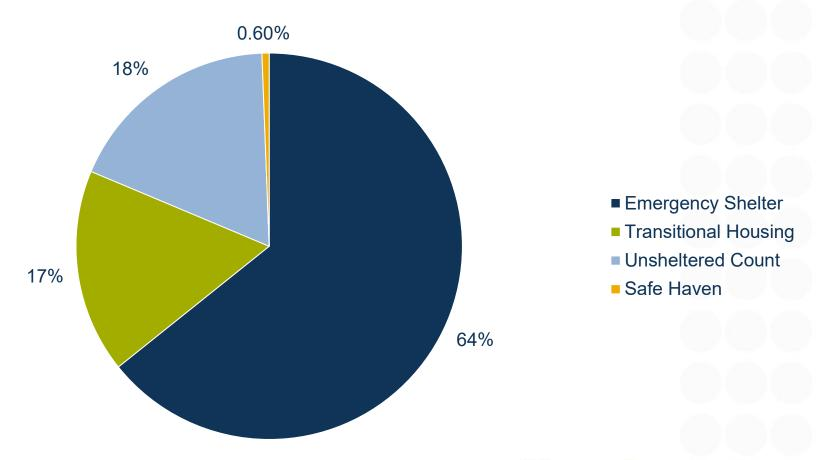
## SHELTERED AND UNSHELTERED COUNT FROM 2019-2023



#### POINT IN TIME TRENDS FOR IN 2019 - 2023

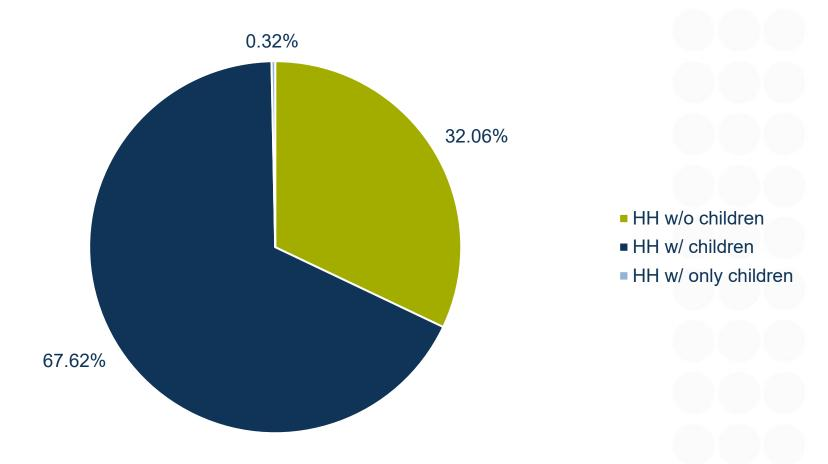


## SHARE OF PEOPLE COUNTED PER PROJECT TYPE



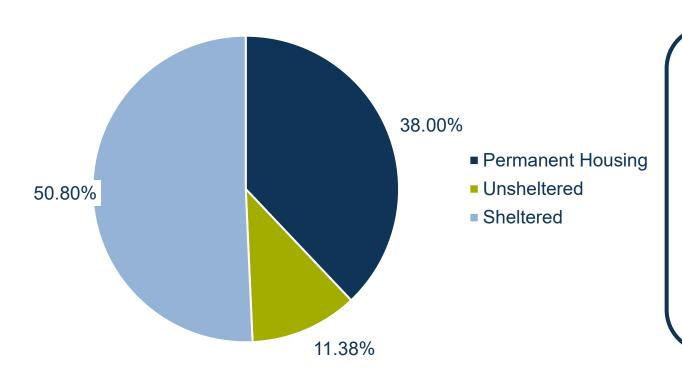


#### SHARE OF PEOPLE PER HOUSEHOLD





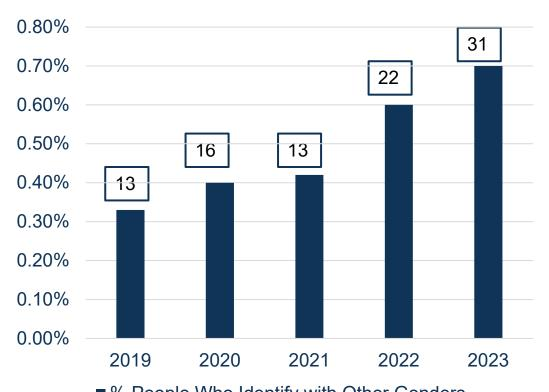
#### **ANOTHER PERSPECTIVE ON THE PIT**

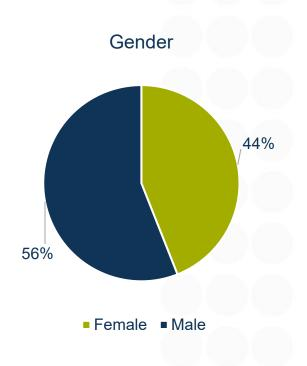


"Permanent
Housing" refers to
people who are in
PSH or OPH.
"Sheltered" refers
to people in ES,
TH, and SH.



#### **GENDER BREAKDOWN**



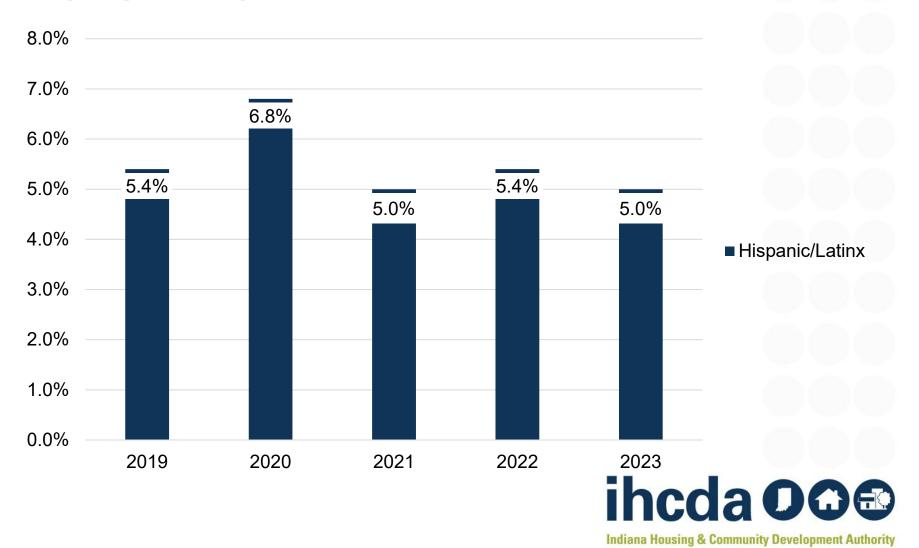


■ % People Who Identify with Other Genders

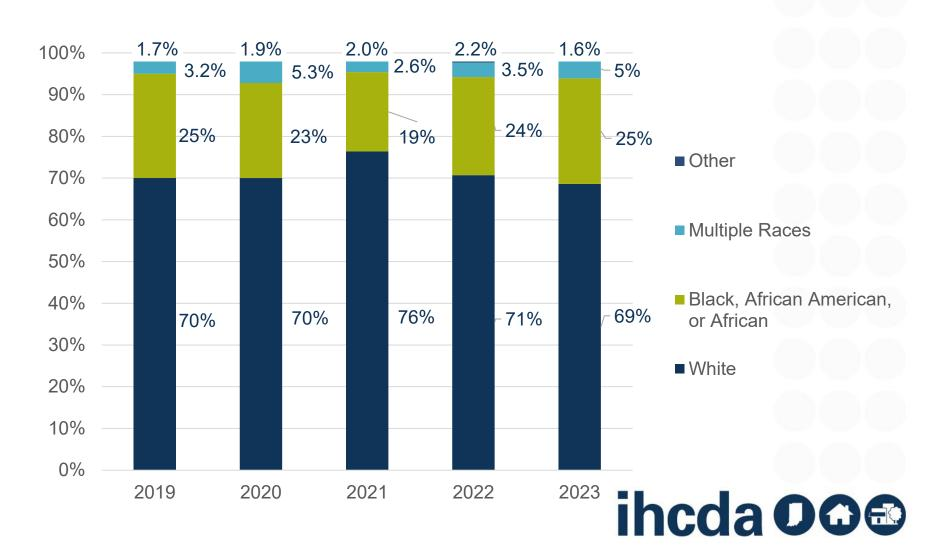
□ Number of People Who Identify with Other Genders



## REPORTED ETHNICITY FOR THE TOTAL PIT POPULATION



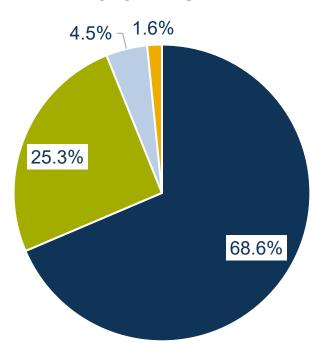
#### **RACE REPRESENTATION 2019 – 2023**



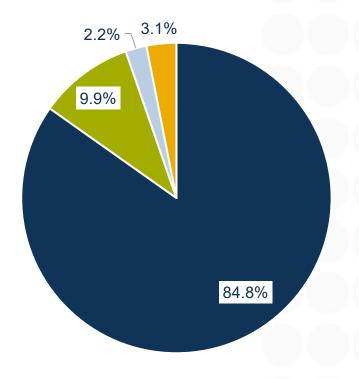
**Indiana Housing & Community Development Authority** 

## 2023 INDIANA CENSUS AND BOS RACE COMPARISON





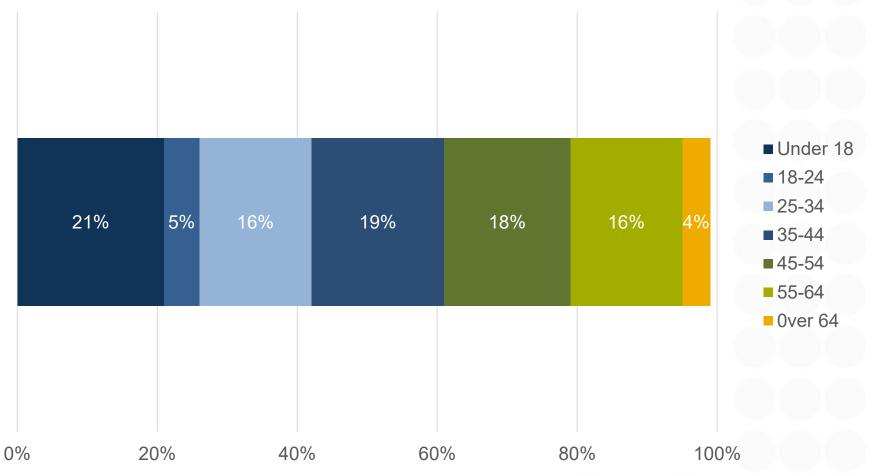
#### 2020 Indiana Census



- White
- Black, African American, or African
- Multiple Races
- Other



#### **AGE BREAKDOWN**

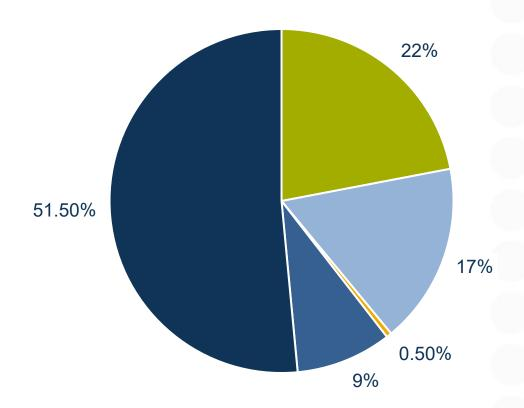




## SELF-REPORTED BARRIERS FROM THE 2023 COUNT



- Substance Abuse
- HIV/AIDS
- DV
- No Barrier





#### **VETERAN TOTALS**



328 people were in veteran households



306 out of the 328 people were veterans themselves



Out of the 306 veterans, 35 were chronically homeless



#### **PIT TAKEAWAYS**



There was a 19% increase in the number of people counted from 2022



88.8% of people counted were in sheltered situations



There were
17 less chronically
homeless veterans
compared to last year.



1 in 5 people who experience homelessness are minors



African-Americans,
Blacks, or
Africans are
overrepresented
when compared with state
census data



#### **FOOD FOR THOUGHT**

1,702
Unused ES and TH beds

Interest 

Solution 

Unsheltered 

Interest 

Interest

- Could the resources in my region accommodate the number of unsheltered people that were counted in my region?
- If so, what needs to happen to make this a reality?



#### **FOOD FOR THOUGHT (CONT.)**



 Could we have served these 5 youth with the available resources in our region?





#### REPORTING OUT

#### **IHCDA Media Inquiries**

For media inquiries, refer to *IHCDA Marketing and Communications Director*, lan Hauer, at <a href="mailto:inhcda.in.gov">inhcda.in.gov</a>, and *HMIS Manager*, Grant Peters, at <a href="mailto:gpeters@ihcda.IN.gov">gpeters@ihcda.IN.gov</a>

#### **Regional Media Inquiries**

Regional Chairs should manage and share local data far and wide with stakeholders, local leaders, and those involved directly and indirectly with the CoC.

IHCDA is happy to work alongside local PIT coordinators/Regional Chairs to communicate local and BOS wide results.



#### **DIVING DEEPER**

To obtain HIC and PIT data from 2011-2023, please visit the HMIS Data Portal <a href="https://doi.org/10.2016/journal.org/">here</a>.

For any additional questions, please reach out to the help desks. For HMIS requests- <a href="mailto:HMIShelpdesk@ihcda.IN.gov">HMIShelpdesk@ihcda.IN.gov</a> and for DV requests- <a href="mailto:DVhelpdesk@ihcda.IN.gov">DVhelpdesk@ihcda.IN.gov</a>

Watch out for future PIT and HIC dates coming out in December.



# THANK YOU FOR JOINING US TODAY!



#### **ACRONYMS USED IN THIS PRESENTATION**

- VASH: Veteran Administration Supportive Housing
- BoS: Balance of State (91 out of 92 counties in Indiana)
- CoC: Continuum of Care
- ES: Emergency Shelter
- HIC: Housing Inventory Count
- HUD: Housing and Urban Development
- OPH: Other Permanent Housing
- PIT: Point In Time [Count]
- PH: Permanent Housing
- PSH: Permanent Supportive Housing
- RRH: Rapid Re-housing
- SH: Safe Haven
- TH: Transitional Housing

