

Indiana Gaming
Commission

Charity Gaming Division

Director Mark Mason








The Charity Gaming Division regulates and enforces nonprofit gaming statutes and rules in the State of Indiana.

Only qualified organizations may conduct charitable gaming activities in Indiana. Today there are just over 3,700 qualified organizations conducting charitable gaming activities.

We serve many organizations in our Hoosier communities including fraternal, veteran, civic, religious and school booster and athletic organizations.









Division Personnel

Administrative Assistant (1)

- Monitors and evaluates all submission from the 20 licensed Manufactures and 29 licensed Distributors in Indiana (ATC)
- Supports leadership
- Supports the Investigative Team

Program Coordinators (7)

- Average of 10 years experience in Charity Gaming issues
- They have worked to reduce backlogs to virtually zero (1st time in memory)
- Routinely complimented on their kindness and thorough assistance.

Investigators (5)

- Average of 46 years of law enforcement and/or investigative experience.
- Years of prior experience with the Indiana Gaming Commission in other divisions.
- Individual areas of responsibility range from 6,200 square miles to over 7,400 square miles.
- Could have from 631 to 1,182 organizations in their individual area of responsibility.
- Very reactive but strive to be proactive.
- 374 Investigations conducted 2023
- 23 disciplinary actions were filed with 22 being settled resulting in \$134,750 in fines and 5 individuals being suspended.

Types of Licenses

- Annual Activity
- Single Activity
- Festival Activity
- Convention Raffle
- Candidate Committee Raffle

• Three-Year Veterans Annual

Activity

- Two-Year Casino Game Night
- Annual Affiliate License
- Exempt Event Notification*

*Not a License

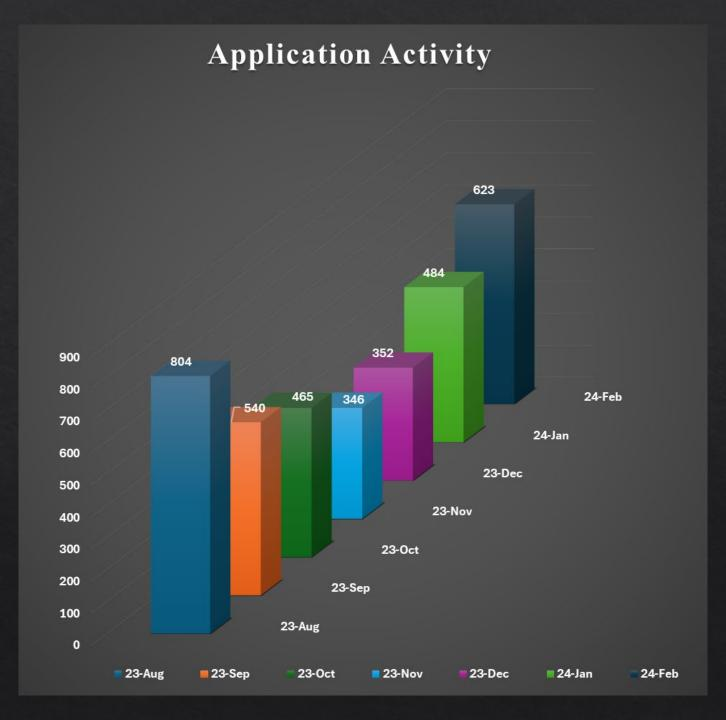
2023 Approved Activities and license types

| License Type | Total |
|----------------------------------|-------|
| Annual Activity License | 1111 |
| Annual Veteran Activity License | 127 |
| Festival License | 199 |
| Single Activity License | 613 |
| Special Permission Bingo | 77 |
| Distributor License | 31 |
| Manufacturer License | 23 |
| Convention Raffle License | 4 |
| License Amendments | 304 |
| Qualified Organizations | 192 |
| Financial Reports | 552 |
| Exempt Event Notification | 1476 |

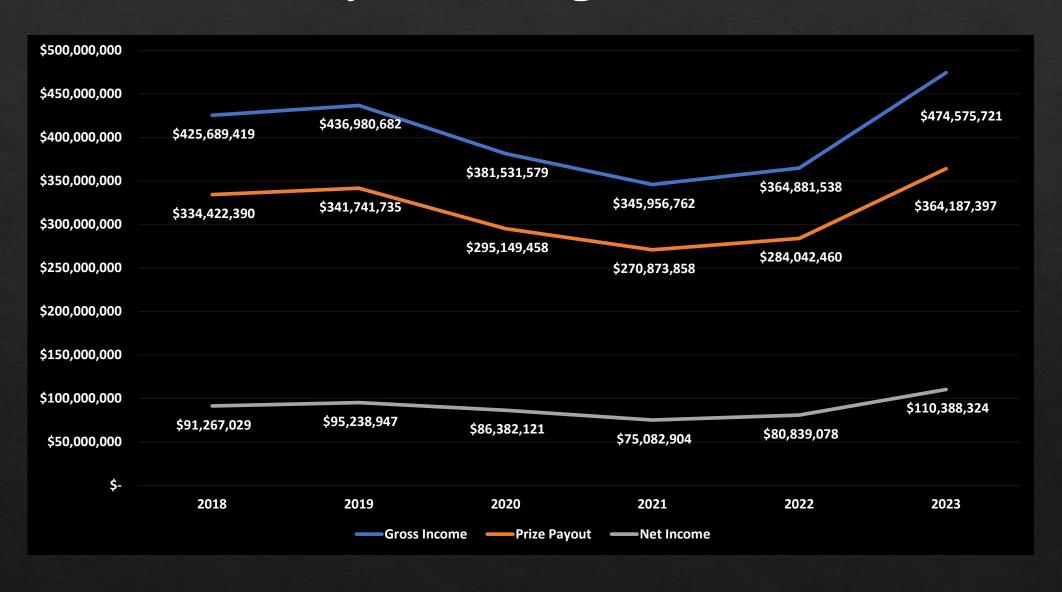
In 2023, approximately 4,709 applications, exempt notifications and financial reports were processed by our program coordinators.

With better tracking and processing in place we look for this number to increase in 2024.

This graph shows the application activity over the last seven months. In January and February of 2024, we have already processed 23% of the applications that were reported in 2023.



Charity Gaming Revenues



Top 10 in Revenue

Ft. Wayne = 2

Muncie = 1

East Chicago = 1

Butler = 1

Orland = 1

```
$50,793,757 in Gaming Revenue
$44,955,017 in Gaming Expenses
$5,838,740 Net
```

```
wing Revenue

Ming Expenses

Knights of Columbus = 3

Loyal Order of Moose = 1

B.P.O.E. = 1

Indianapolis Area = 4

Abate = 1
```

