Indiana Department of Correction

Division of Research & Technology





Offender Population Statistical Report
- May 2016 -

Bruce Lemmon, Commissioner

Indiana Department of Correction Indiana Government Center South, Room E334 302 W. Washington Street Indianapolis, IN 46204

Prepared by:
Josh Spear, Research Analyst
(317) 234-4417
jspear2@idoc.in.gov

This report and previous reports may be found at:

http://www.in.gov/idoc/2376.htm



Definitions

For the purpose of this report, the following definitions apply:

<u>Admission</u> – The means by which an offender enters the custody or jurisdiction of the Indiana Department of Correction. For this report, with the exception of the return of an escapee, this does not include a return from a temporary absence.

<u>Average Daily Population</u> – The sum of the daily beginning counts for a month, divided by that month's number of daily beginning counts.

<u>Beginning Count</u> – The number of offenders physically present at the beginning of the day (ie, 0000:01 hours). <u>Class A Felony</u> – An offense whereby a person convicted of this felony shall be imprisoned for a fixed term of thirty years, with not more than twenty years added for aggravating circumstances, or not more than ten years subtracted for mitigating circumstances.

<u>Class B Felony</u> – An offense whereby a person convicted of this felony shall be imprisoned for a fixed term of ten years, with not more than ten years added for aggravating circumstances, or not more than four years subtracted for mitigating circumstances.

<u>Class C Felony</u> – An offense whereby a person convicted of this felony shall be imprisoned for a fixed term of four years, with not more than four years added for aggravating circumstances, or not more than two years subtracted for mitigating circumstances.

<u>Class D Felony</u> – An offense whereby a person convicted of this felony shall be imprisoned for a fixed term of one and one-half years, with not more than one and one-half years added for aggravating circumstances, or not more than one year subtracted for mitigating circumstances.

<u>Class 1 Felony</u> – An offense whereby a person convicted of this felony shall be imprisoned with a sentence range of 20-40 years, with not more than twenty years added as a habitual offender enhancement.

<u>Class 2 Felony</u> – An offense whereby a person convicted of this felony shall be imprisoned with a sentence range of 10-30 years, with not more than twenty years added as a habitual offender enhancement.

<u>Class 3 Felony</u> – An offense whereby a person convicted of this felony shall be imprisoned with a sentence range of 3-16 years, with not more than twenty years added as a habitual offender enhancement.

<u>Class 4 Felony</u> – An offense whereby a person convicted of this felony shall be imprisoned with a sentence range of 2-12 years, with not more than twenty years added as a habitual offender enhancement.

<u>Class 5 Felony</u> – An offense whereby a person convicted of this felony shall be imprisoned with a sentence range of 1-6 years, with not more than six years added as a habitual offender enhancement.

<u>Class 6 Felony</u> – An offense whereby a person convicted of this felony shall be imprisoned with a sentence range of 0.5-2.5 years, with not more than six years added as a habitual offender enhancement.

<u>Contracted Beds</u> - Those offenders who have been committed to the Indiana Department of Correction, but are housed in a local work release facility under contract of a 3rd party provider.

<u>County Jail "Back-ups" (Jail Bed Count)</u> – Those offenders who have been committed to the Indiana Department of Correction, but are housed in a county jail until they can be transferred to a Department of Correction intake facility. The county receives \$35.00 per day, per offender, to house these offenders.

Ending Count – The number of offenders physically present at the end of the day (ie, 2400:00 hours).

Felon – A person convicted in any jurisdiction who might have been imprisoned for more than one year.

<u>Murder</u> - An offense whereby a person convicted of this felony shall be imprisoned for a fixed term of fifty-five years, with not more than ten years added for aggravating circumstances, or not more than ten years subtracted for mitigating circumstances.

Definitions Continued

<u>Operational Capacity</u> – The total bed capacity of the facility. The capacity of a facility is the number of beds authorized for safe and efficient operation of the facility.

<u>Pre-Dispositional</u> – An individual ordered by the Court to the Indiana Department of Correction for evaluation prior to sentencing.

<u>Release</u> – The means by which an offender leaves the custody or jurisdiction of the Indiana Department of Correction. For this report, with the exception of an escape, this does not include a temporary absence.

<u>Safekeeper</u> – An individual whom the Court has determined to be in imminent danger of serious bodily injury or death, or who represents a substantial threat to the safety of others, and whom the Court has ordered to the Indiana Department of Correction for custody and security control.

<u>Maximum Level Facilities</u> – Maximum security facilities have very restrictive security measures and housing is celled space.

<u>Medium Level Facilities</u> – Medium security facilities have moderate degree of security measures and housing consists of dormitories and celled space.

<u>Minimum Level Facilities</u> – Minimum Security Facilities have the least restrictive security measures and housing is dormitory style. Also included as minimum security are work release program offenders who leave the facility for outside employment but return nightly.

<u>Intake Facilities</u> – Intake facilities are designated to receive newly committed adult offenders. During the intake process each offender is evaluated through interviews, reports and diagnostic tests. This evaluation forms the basis of the offenders' facility and program assignment.

<u>Secure Housing Units</u> – Denotes maximum control with the most restrictive security measures in place. **Vacancy** – The number of beds available for assignment.

<u>Juvenile Diagnostic/Walkthrough</u> – A Juvenile court can order a youth to the Department of Correction to be temporarily committed for not more than 14 days (excluding Saturdays, Sundays and Legal holidays) for the purpose of an evaluation. The youth must be adjudicated delinquent and the order has to be prior to disposition. The department will send a report to the court of the written findings.

Indiana Department of Correction Population Summary

- There were 23,897 adult male offenders (including 285 county jail "back-ups" and 90 in contracted beds) on June 1, 2016.

 This population is 6% below operational bed capacity for general population.
- ➤ There were 2,336 adult female offenders (including 40 county jail "back-ups" and 51 in contracted beds) on June 1, 2016.

 This population is 13% below the operational bed capacity.
- ➤ There were 379 juvenile male offenders in the Department's facilities on June 1, 2016. This population is 48% below the operational bed capacity.
- ➤ There were 43 juvenile female offenders in the Department's facilities on June 1, 2016. This population is 73% below the operational bed capacity.
- ➤ There were 8,061 adult males on parole in Indiana (7,524 Indiana parolees and 537 other jurisdiction parolees) on June 1, 2016.
- ➤ There were 963 adult females on parole in Indiana (899 Indiana parolees and 64 other jurisdiction parolees) on June 1, 2016.
- ➤ There were 1,027 adults admitted to IDOC (884 male and 143 female) and 1,300 adults released from IDOC (1,111 male and 189 female) in May 2016.
- ➤ There were 56 juveniles admitted to IDOC (50 male and 6 female) and 79 juveniles released from IDOC (70 male and 9 female) in May 2016.

Indiana Department of Correction Human Resource Report

May 31, 2016

ADULT FACILITIES

	Total	Custody	Non- Vacanies		Hires -	Retired -	Inter-A	Agency	Contract/Vendor		
Facility	Staff*	Staff	Custody	vacames	Rehires	Terminated	In	Out	Aramark	Health	Education
Branchville Correctional Facility	255	184	72	17	6	4	0	0	8	30	6
Chain O'Lakes Correctional Facility	28	22	6	4	2	2	0	0	4	2	0
Correctional Industrial Facility	301	240	61	67	9	9	0	0	16	25	9
Edinburgh Correctional Facility	63	48	15	4	0	1	0	0	4	4	0
Henryville Correctional Facility	36	31	5	5	0	0	0	0	4	3	0
Indiana State Prison/Lakeside	476	375	101	96	19	13	1	0	28	48	4
Indiana Women's Prison	174	123	51	18	19	5	2	1	5	26	3
Indianapolis Re-Entry Educational Fac.	103	66	37	23	8	3	0	0	5	7	4
Madison Correctional Facility	139	98	41	17	1	5	0	0	8	28	5
Miami Correctional Facility	475	370	105	83	15	10	0	0	30	69	15
New Castle Correctional Facility**	469	337	132	78	0	0	0	0	34	64	0
Pendleton Correctional Facility	468	359	109	57	24	6	1	0	22	47	3
Plainfield Correctional Facility	350	270	80	41	20	13	0	0	14	37	11
Putnamville Correctional Facility	487	368	119	40	21	11	1	0	23	37	11
Reception-Diagnostic Center	209	159	50	32	2	3	0	0	7	28	0
Rockville Correctional Facility	235	167	68	33	4	10	0	0	14	33	7
South Bend Comm. Re-Entry Center	35	26	9	4	13	7	4	3	4	2	0
Heritage Trail DOC Staff	17	0	0	2	0	0	0	0	0	0	0
Heirtage Trail GEO Staff**	148	96	52	22	0	0	0	0	5	9	0
Wabash Valley Correctional Facility	601	482	119	48	17	8	1	0	42	56	9
Westville Correctional Facility	668	504	164	105	25	22	3	1	39	74	13
Total	5,737	4,325	1,396	796	205	132	13	5	316	629	100

JUVENILE FACILITIES

		Total	Custody	Non-	Vacanies	Hires -	Retired -	Inter-A	Agency	Co	ontract/Ven	dor
Facility		Staff*	Staff	Custody	vacames	Rehires	Terminated	In	Out	Aramark	Health	Education
Camp Summit		49	0	49	12	2	0	0	0	4	2	3
Logansport Intake/North Centra	ıl	163	111	52	20	2	4	0	0	7	4	0
Madison Juvenile Correctional		73	57	16	24	2	3	0	0	0	0	12
Pendleton Juvenile Correctional	l	250	178	72	46	14	19	1	1	5	15	4
	Total	535	346	189	102	20	26	1	1	16	21	19
Central Office***	Total	451	169	314	36	0	0	0	0	0	0	2
STATE EMPLOYEE TOT	ΓAL	6,106	4,407	1,715	834	225	158	14	6	0	0	0
CONTRACT EMPLOYEE T	OTAL	1,720	433	1,287	100	0	0	0	0	332	650	121
GRAND TOTAL		7,826	4,840	3,002	934	225	158	14	6	332	650	121

st Total Active Staff does not include those on disability, suspension, or leave with pay.

 $Note: Total\ staff,\ custody\ staff,\ non-custody\ staff,\ and\ vacancy\ data\ are\ as\ of\ the\ end\ of\ the\ month.$

Hires and re-hires, retirements and terminations, intra-agency transfer in and transfer out are the total number of actions for the month.

Source: DOC Human Resource

^{**} New Castle Correctional Facility and Heritage Trail are privately contracted institutions. Their hire/rehire and termination/reitre data is not provided to DOC.

^{***} Includes Technology Services Division, PEN Products, Staff Development and Training, and the Parole Division (counted as Custody Staff)



Offender Statistics



Indiana Department of Correction Table 1 Offender Population & Vacancy Numbers, by Facility Security Level June 1, 2016

	Minimu	m Security .	- Adult MAI	Æ			
		May Ending Count	General Population Vacancies	Programs & Treatment Vacancies	Segregation & Infirmary Vacancies	Down Beds	Held Beds
Chain O'Lakes		124	7	0	0	0	2
Edinburgh		280	40	0	0	0	0
Henryville		143	25	0	0	0	0
Miami - MCA		174	30	0	0	0	0
New Castle - NCA		195	8	0	0	0	1
Pendleton - IRO		179	41	0	0	0	0
Westville - WCA		371	5	0	0	2	1
Wabash Valley - WVA		130	65	0	0	1	2
Indianapolis Re-Entry		296	94	26	0	4	0
	Total	1,892	315	26	0	7	6
	Re-Entry &	Work Rele	ase - Adult I	MALE			
Bartholomew Co. Re-Entry		9	16	0	0	0	0
Chain O'Lakes Re-Entry		3	0	0	0	0	0
Clark Co. Re-Entry		5	20	0	0	0	0
Duvall Center Re-Entry		25	25	0	0	0	0
Elkhart Co. Re-Entry		3	17	0	0	0	0
Lake Co. Re-Entry		2	18	0	0	0	0
South Bend Re-Entry		153	16	2	0	0	1
Tippecanoe County Re-Entry		1	19	0	0	0	0
VOA/Hope Hall Re-Entry		19	11	0	0	0	0
Starke Co. PI - TC		26	N/A	22	0	0	0
	Total	246	142	24	0	0	1

Adult Female

	Mediun	n Security -	Adult MAL	E			
		Mov	General	Duoguoma &	Segregation &		
		May			0 0	ъ.	
		Ending	Population	Treatment	Infirmary	Down	Held
		Count	Vacancies	Vacancies	Vacancies	Beds	Beds
Branchville		1166	209	98	11	0	1
Correctional Industrial		1383	48	6	0	1	11
Indiana State Prison ISO		230	150	0	0	3	2
Plainfield		1642	49	0	4	0	1
Putnamville		2164	198	1	1	140	0
Heritage Trail		756	108	0	0	0	4
Westville		2463	102	78	66	208	24
New Castle		2401	2	7	7	0	14
	Total	12,205	866	190	89	352	57
	Maximu	m Security	- Adult MAl	LE			
	THE STATE OF THE S	-					
		May	General	Programs &	Segregation &		
		Ending	Population	Treatment	Infirmary	Down	Helo
		Count	Vacancies	Vacancies	Vacancies	Beds	Bed
Miami		2865	90	8	7	2	12
Indiana State Prison		1946	11	19	66	12	13
Pendleton		1283	5	1	41	13	10
Pendleton Treatment Unit		182	N/A	98	0	15	3
ISR Secure Housing Unit		47	N/A	0	22	0	0
Reception Diag. Center		491	145	0	0	59	0
New Castle Annex		447	7	9	19	4	0
New Castle Mental Health		118	N/A	8	0	0	2
WCU Secure Housing Unit		100	N/A	0	2	8	0
Wabash Valley		1651	46	62	4	4	17
WVS Secure Housing Unit		139	N/A	0	49	28	0
,, to seeme from g cine	Total	9,269	304	205	210	145	57
	Minumum Secu	rity & Re-E	ntry - Adult	FEMALE			
		May	General	Programs &	Segregation &		
		Ending	Population	Treatment	Infirmary	Down	Helo
		Count	Vacancies	Vacancies	Vacancies	Beds	Bed
Madison		555	107	0	0	0	0
Brandon Hall Re-Entry		21	6	0	0	0	0
Crane House		20	5	0	0	0	0
Elkhart Co. Re-Entry		0	0	0	0	0	0
lefferson Co. Re-Entry		35	23	0	0	0	0
Theodora House		4	4	0	0	0	0
VOA/Evansville/Female		6	14	0	0	0	0
TOTAL DAMISTING FERMICE	Total	641	159	0	0	0	0
	Medium	Security - A	dult FEMA	LE			
Rockville		918	51	5	7	0	0
	Total	918	51	5	7	0	0
	Maximum	Security -	Adult FEMA	ALE			
Women's Prison		595	22	8	3	0	3
Rockville Intake		142	146	0	0	0	0
	Total	737	168	8	3	0	3
	J	AIL BED C	COUNT				
Adult Male		285	N/A	N/A	N/A	N/A	N/A

40

325

Total

N/A

N/A

N/A

N/A

N/A

JUVENILE OFFENDERS

Juvenile Male						
	May	General	Programs &	Segregation &		
	Ending	Population	Treatment	Infirmary	Down	Held
	Count	Vacancies	Vacancies	Vacancies	Beds	Beds
Camp Summit	65	29	0	1	0	0
Logansport Juvenile Intake/Diagnostic Facility	16	68	0	8	0	0
North Central Juvenile Correctional Facility	120	54	0	0	0	0
Pendleton Juvenile Correctional Facility	178	194	0	15	0	4
Total	379	345	0	24	0	4
Juvenile Female						
Madison Juvenile Correctional Facility	43	115	0	14	0	0

TOTALS

	May Ending Count	General Population Vacancies	Programs & Treatment Vacancies	Segregation & Infirmary Vacancies	Down Beds	Held Beds
GRAND TOTAL FOR ALL ADULT MALES (Includes Jail Bed Count and Contracted Beds)	23,897	1,627	445	299	504	121
TOTAL FOR ADULT MALES IDOC FACILITIES ONLY	23,366	1,485	421	299	504	120
GRAND TOTAL FOR ALL ADULT FEMALES (Includes Jail Bed Count and Contracted Beds)	2,336	378	13	10	0	3
TOTAL FOR ADULT FEMALES IDOC FACILITIES ONLY	2,245	326	13	10	0	3
TOTAL FOR JUVENILE MALES	379	345	0	24	0	4
TOTAL FOR JUVENILE FEMALES	43	115	0	14	0	0
GRAND TOTAL FOR THE DEPARTMENT (Includes Jail Bed Count and Contracted Beds)	26,655	2,465	458	347	504	128
GRAND TOTAL FOR THE DEPARTMENT (Excludes Jail Bed Count and Contracted Beds)	26,033	2,271	434	347	504	127

Sources: Planning Division Facility Body Count Report

Planning Division Juvenile Daily Count Report

OIS - Jail Bed Count

Operational Support Services - Vacancy Report

Indiana Department of Correction Table 2 Operational Capacity Compared to Population, by Facility June 1, 2016

	Minimum	Security - Adul	t MALE			
		April Operational	May Operational	May Adjusted Operational	May Ending	Percent +/
		Capacity	Capacity	Capacity*	Count	Capacity
Chain O'Lakes		133	133	131	124	-5%
Edinburgh		320	320	320	280	-13%
Henryville		168	168	168	143	-15%
Miami - MCA		204	204	204	174	-15%
New Castle - NCA		204	204	203	195	-4%
Pendleton - IRO		220	220	220	179	-19%
Westville - WCA		379	379	376	371	-1%
Wabash Valley - WVA		198	198	195	130	-33%
Indianapolis Re-Entry		<u>420</u>	<u>420</u>	<u>390</u>	296	-24%
	Total	2,246	2,246	2,207	1,892	-14%
	Re-Entry & V	Vork Release - A	Adult MALI	E		
Bartholomew Co. Re-Entry		25	25	25	9	-64%

	Re-Entry & Work Release - Adult MALE									
Bartholomew Co. Re-Entry		25	25	25	9	-64%				
Chain O'Lakes Re-Entry		3	3	3	3	0%				
Clark Co. Re-Entry		25	25	25	5	-80%				
Duvall Center Re-Entry		50	50	50	25	-50%				
Elkhart Co. Re-Entry		20	20	20	3	-85%				
Lake Co. Re-Entry		20	20	20	2	-90%				
South Bend Re-Entry		172	172	169	153	-9%				
Tippecanoe County Re-Entry		20	20	20	1	-95%				
VOA/Hope Hall Re-Entry		30	30	30	19	-37%				
Starke Co. PI - TC		<u>48</u>	<u>48</u>	<u>26</u>	<u>26</u>	0%				
	Total	413	413	388	246	-37%				

Tab	le 2	(Co	mf

Adult Female

Table 2 (Cont.)	Medium	Security - Adul	t MALE			
		April Operational Capacity	May Operational Capacity	May Adjusted Operational Capacity*	May Ending Count	Percent +/ Capacity
Branchville		1,485	1,485	1,375	1166	-15%
Correctional Industrial		1,449	1,449	1,431	1383	-3%
Indiana State Prison ISO		385	385	380	230	-39%
Plainfield		1,696	1,696	1,691	1642	-3%
Putnamville		2,504	2,504	2,362	2164	-8%
Heritage Trail		868	868	864	756	-13%
Westville		2,941	2,941	2,565	2463	-4%
Westville New Castle		2,431	2,431	2,303 2,403	2403 2401	0%
New Castle	Total	$\frac{2,431}{13,759}$	13,759	13,071	12,205	-7%
	Maximum	Security - Adu	lt MALE			
	1914AIIIIUIII	Security - Mad	10 101/11/21/2	May		
		April	May	Adjusted	May	
		Operational	•	Operational	•	Donoont
		-	-	•	Ending	Percent +
er ·		Capacity	Capacity	Capacity*	Count	Capacity
Miami		2,984	2,984	2,955	2865	-3%
Indiana State Prison		2,067	2,067	1,957	1946	-1%
Pendleton		1,353	1,353	1,288	1283	0%
Pendleton Treatment Unit		298	298	182	182	0%
ISR Secure Housing Unit		69	69	47	47	0%
Reception Diag. Center		695	695	636	491	-23%
New Castle Annex		486	486	454	447	-2%
New Castle Mental Health		128	128	118	118	0%
WCU Secure Housing Unit		110	110	100	100	0%
Wabash Valley		1,784	1,784	1,697	1651	-3%
WVS Secure Housing Unit		216	216	139	139	0%
3	Total	10,190	10,190	9,573	9,269	-3%
	Minumum Securit	y & Re-Entry -	Adult FEM			
				May		
		April	May	Adjusted	May	
		Operational	Operational	Operational	Ending	Percent +
		Capacity	Capacity	Capacity*	Count	Capacity
Madison		662	662	662	555	-16%
Brandon Hall Re-Entry		27	27	27	21	-22%
Crane House		25	25	25	20	-20%
Elkhart Co. Re-Entry		0	0	0	0	0%
lefferson Co. Re-Entry		58	58	58	35	-40%
Theodora House		8	8	8	4	-50%
VOA/Evansville/Female		20	20	20	<u>6</u>	<u>-70%</u>
V 0217 EVIIIIOVIIIO, I CIMILO	Total	800	800	800	$6\overline{41}$	-20%
	Medium Se	ecurity - Adult	FEMALE			
Rockville		981	<u>981</u>	<u>969</u>	918	-5%
ROCKVIIIC	Total	981	981	969	918	-5%
	Maximum S	Security - Adult	FEMALE			
Women's Prison		631	631	617	595	-4%
Rockville Intake		<u>288</u>	<u>288</u>	<u>288</u>	142	0%
	Total	919	919	905	737	-19%
	JAI	L BED COUNT	* *			
Adult Male		279	285	285	285	0%
Adult Female		33	40	40	40	0%

Total

<u>33</u>

312

<u>40</u>

325

<u>40</u>

325

<u>40</u>

325

0%

0%

JUVENILE OFFENDERS

Juvenile Male

		May								
	April	May	Adjusted	May						
	Operational	Operational	Operational	Ending	Percent +/-					
	Capacity	Capacity	Capacity*	Count	Capacity					
Camp Summit	95	95	94	65	-31%					
Logansport Juvenile Intake/Diagnostic Facility	92	92	84	16	-81%					
North Central Juvenile Correctional Facility	174	174	174	120	-31%					
Pendleton Juvenile Correctional Facility	<u>391</u>	<u>391</u>	<u>372</u>	<u>178</u>	<u>-52%</u>					
Total	752	752	724	379	-48%					
Juvenile Female										
Madison Juvenile Correctional Facility	172	172	158	43	-73%					

	TOTALS				
	April Operational Capacity	May Operational Capacity	May Adjusted Operational Capacity*	May Ending Count	Percent +/- Capacity
GRAND TOTAL FOR ALL ADULT MALES (Includes Jail Bed Count and Contracted Beds)	26,887	26,893	25,524	23,897	-6%
TOTAL FOR ADULT MALES IDOC FACILITIES ONLY	26,195	26,195	24,851	23,366	-6%
GRAND TOTAL FOR ALL ADULT FEMALES (Includes Jail Bed Count and Contracted Beds)	2,733	2,740	2,714	2,336	-14%
TOTAL FOR ADULT FEMALES IDOC FACILITIES ONLY	2,620	2,620	2,594	2,245	-13%
TOTAL FOR JUVENILE MALES	752	752	724	379	-48%
TOTAL FOR JUVENILE FEMALES	172	172	158	43	-73%
GRAND TOTAL FOR THE DEPARTMENT (Includes Jail Bed Count** and Contracted Beds)	30,544	30,557	29,120	26,655	-8%
GRAND TOTAL FOR THE DEPARTMENT (Excludes Jail Bed Count and Contracted Beds)	29,739	29,739	28,327	26,033	-8%

^{*}Adjusted Operational Capacity includes Intake Beds and excludes Down, Held, and Segregation/Infirmary, and Program/Treatment Hold Beds

Planning Division Facility Body Count Report Sources:

Planning Division Juvenile Daily Count Report OIS - Jail Bed Count

Operational Support Services - Vacancy Report

^{**}Jail Bed Counts - IDOC offender Jail Bed holding is demand-based, therefore Jail Bed Percent Capacity is always 0%. Jail Bed Operational Capacity is determined by each county's availability and fluctuates from month to month.

Indiana Department of Correction

Table 3

Facility Population on the First Day of Each Month
(Excludes County Jail "Back-ups" & Contracted Beds)

	Adult	Adult	Juvenile	Juvenile	
<u>2015</u>	Male	Female	Male	Female	Total
January	24,666	2,502	393	46	27,607
February	24,744	2,481	397	44	27,666
March	24,870	2,495	380	42	27,787
April	24,863	2,489	365	35	27,752
May	24,759	2,473	371	42	27,645
June	24,633	2,440	379	55	27,507
July	24,550	2,422	375	56	27,403
August	24,507	2,429	374	44	27,354
September	24,376	2,369	384	51	27,180
October	24,325	2,362	402	61	27,150
November	24,330	2,339	432	51	27,152
December	24,170	2,329	419	52	26,970
	Adult	Adult	Juvenile	Juvenile	
<u>2016</u>	Male	Female	Male	Female	Total
January	24,222	2,364	399	57	27,042
February	23,855	2,375	403	50	26,683
March	23,650	2,364	389	48	26,451
April	23,594	2,435	408	44	26,481
May	23,552	2,299	399	46	26,296
June	23,366	2,245	379	43	26,033

Indiana Department of Correction Table 4 Parole Caseload on June 1, 2016

		Indiana Parolees	(Other Jurisdiction]
	Adult	Adult	Adult	Adult	
Parole District	Male	Female	Male	<u>Female</u>	<u>Total</u>
Interstate Compact (PD0)*	537	75	537	64	1,213
			District S	upervision Breakdown as follows:	
Re-Entry Parole (PD1)	471	82	31	4	588
Fort Wayne (PD2)	847	92	54	6	999
Indianapolis (PD3)	1909	164	103	8	2,184
Evansville (P4A)	524	51	33	6	614
Terre Haute (P4B)	538	73	24	3	638
Bloomington (PD5)	431	59	28	3	521
Gary (PD6)	670	56	80	2	808
New Castle (PD7)	801	143	54	6	1,004
South Bend (PD8)	932	107	78	9	1,126
Madison (PD9)	401	72	52	17	542
Total	8,061	974	537	64	9,636

Total Parole Population on the First Day of Each Month

		Indiana Parolees		(Other Jurisdiction	
	Adult	Adult		dult	Adult	
Calendar Year 2016	Male	Female	<u> </u>	<u>Male</u>	Female	Total
January	8,400	1,046		549	71	10,066
February	8,380	1,020		559	72	10,031
March	8,323	990		539	72	9,924
April	8,144	978		522	70	9,714
May	8,140	974		529	66	9,709
June	8,061	974		537	64	9,636

Sources: Juvenile Services

Parole Division

^{*} Includes Indiana parolees who are serving their parole in another state, as well as offenders from other States being supervised in Indiana (Interstate Compact)



Adult Offender Statistics



Indiana Department of Correction Table 5

Monthly Admissions and Releases - Adult Offenders

(Includes County Jail "Back-ups" & Contracted Beds)

May 2016

ADMISSIONS	Male	Female
New Commitments	389	63
Parole Violators - New Commits	35	1
Parole Violators - Technical	166	14
Unsentenced (Safekeepers)	2	0
Return from Escape - Secure Facility	0	0
Return from Escape - Non-Secure Facility	0	0
Return from Escape - CTP Absconds	0	0
Court Supervision Violators - New Commits	95	14
Court Supervision Violators - Technical	180	51
Return from CTP - New Commits	0	0
Return from CTP - Technical	17	0
Unknown (Missing Data)	0	0
TOTAL ADMISSIONS	884	143
RELEASES		
Parole	542	79
Probation	305	62
Escape - Secure Facility	0	0
Walk-Away - Non-Secure Facility	3	1
Discharged	109	29
Unsentenced Discharged	0	0
Other (i.e. Death)	4	0
Community Transition Program (CTP)	142	16
CTP Absconds	6	2
Unknown (Missing Data)	0	0
TOTAL RELEASES	1,111	189

Of the 389 new commitments of male felons, 198 (50.9%) had a prior commitment. Of the 63 new commitments of female felons, 23(36.5%) had a prior commitment.

Effective July 1, 1999, misdemeanants are to be committed to DOC only under special circumstances (IC 11-12-6)

${\bf Indiana\ Department\ of\ Correction}$ ${\bf Table\ 6}$ New Admissions by County of Commitment - Adult Offenders

May 2016

						Fel	lony L	evel												Felor	ıy Leve	el					
County	Murder	FA	FB	FC	FD	F1	F2	F3	F4	F5	F6	Other*	Total	County	Murder	FA	FB	FC	FD	F1	F2	F3	F4	F5	F6	Other*	Total
Adams	0	0	1	1	0	0	0	1	0	1	0	0	4	Madison	1	0	8	7	4	1	0	2	4	4	3	0	34
Allen	0	0	7	5	8	0	0	10	4	19	2	0	55	Marion	2	5	35	21	8	2	6	19	21	47	2	0	168
Bartholomew	0	0	1	0	1	0	0	0	1	1	0	0	4	Marshall	0	0	0	1	1	1	0	0	1	5	0	0	9
Benton	0	0	0	0	0	0	0	0	0	0	0	0	0	Martin	0	1	0	1	0	0	1	0	0	1	1	0	5
Blackford	0	0	0	0	1	0	0	1	0	1	1	0	4	Miami	0	0	2	1	1	0	0	0	0	0	0	0	4
Boone	0	0	0	0	1	0	1	0	1	1	0	0	4	Monroe	0	0	2	0	1	0	0	1	1	0	1	0	6
Brown	0	0	0	0	0	0	0	0	0	0	0	0	0	Montgomery	0	1	0	0	3	0	0	0	1	0	1	0	6
Carroll	0	0	0	0	1	0	1	0	0	0	2	0	4	Morgan	0	0	1	0	0	0	0	0	1	1	0	0	3
Cass	0	1	0	0	0	0	0	0	0	3	0	0	4	Newton	0	0	0	0	0	0	0	0	0	0	2	0	2
Clark	0	2	3	0	1	0	0	1	0	5	0	0	12	Noble	0	0	1	0	0	0	0	0	0	1	0	0	2
Clay	0	0	1	0	0	0	0	0	0	0	1	0	2	Ohio	0	0	0	0	0	0	0	0	0	0	0	0	0
Clinton	0	0	3	0	0	0	0	0	2	4	1	0	10	Orange	0	0	0	0	0	0	0	0	0	0	0	0	0
Crawford	0	0	0	0	0	0	0	0	0	0	0	0	0	Owen	0	0	0	0	0	0	0	0	0	1	0	0	1
Daviess	0	0	2	0	0	0	1	1	0	0	0	0	4	Parke	0	0	1	0	0	0	0	0	0	0	0	0	1
Dearborn	0	0	4	3	0	0	0	1	0	4	1	0	13	Perry	0	0	1	0	0	0	0	0	0	0	1	0	2
Decatur	0	1	1	0	0	0	0	0	1	4	0	0	7	Pike	0	0	0	0	0	0	0	1	2	0	0	0	3
DeKalb	0	0	0	0	0	0	0	0	0	1	1	0	2	Porter	0	0	1	0	2	0	0	0	1	0	0	0	4
Delaware	0	1	1	2	1	0	0	0	0	1	0	0	6	Posey	0	0	0	0	0	0	0	0	1	1	0	0	2
Dubois	0	0	1	0	0	0	0	1	0	0	0	0	2	Pulaski	0	0	2	0	0	0	1	0	0	0	0	0	3
Elkhart	0	2	7	1	4	1	1	5	4	4	2	0	31	Putnam	0	0	1	1	1	0	0	0	0	0	1	0	4
Fayette	0	0	0	2	0	0	0	0	1	3	0	0	6	Randolph	0	0	0	0	0	0	0	0	1	0	0	0	1
Floyd	0	0	2	1	0	0	0	1	0	1	0	0	5	Ripley	0	0	2	2	1	0	0	0	0	1	0	0	6
Fountain	0	0	1	1	0	0	0	0	1	1	0	0	4	Rush	0	0	0	0	0	0	0	0	1	0	0	0	1
Franklin	0	0	0	0	5	0	0	1	1	1	0	0	8	St. Joseph	2	1	2	5	1	0	0	5	1	3	4	0	24
Fulton	0	0	1	0	3	0	0	0	0	0	0	0	4	Scott	0	0	1	0	0	0	1	0	2	1	0	0	5
Gibson	0	0	0	0	0	0	0	1	0	1	0	0	2	Shelby	0	0	1	1	2	0	0	0	0	7	1	0	12
Grant	1	0	1	0	1	1	1	0	0	4	0	0	9	Spencer	0	0	0	0	0	0	0	0	0	2	0	0	2
Greene	0	0	1	0	0	0	0	0	1	1	0	0	3	Starke	0	0	1	0	0	0	0	0	0	3	0	0	4
Hamilton	0	1	3	0	4	0	1	1	1	4	1	0	16	Steuben	0	0	1	0	0	0	0	0	0	0	0	0	1
Hancock	0	0	0	0	1	0	0	0	2	3	0	0	6	Sullivan	0	0	0	0	0	0	0	1	0	0	1	0	2
Harrison	0	0	0	0	0	0	0	0	0	0	0	0	0	Switzerland	0	0	1	2	0	0	0	0	0	0	0	0	3
Hendricks	0	0	0	1	0			0	•	1	0	0	5	Tippecanoe	0		2	3	2	0	0	0	3	2	1	0	17
Henry Howard	0	0	1	0	0 2	0	0	0	2	2	0 2	0	5 9	Tipton	0	0	0	0	0	0	0	0	0	0	0		0 2
	0	1	2	0	3	0		0		2	0	0	8	Union	0	0	0	0 2	3		2	0 5	4		3	0	
Huntington Jackson	0	0	2	0	0	0	0	0	2	2	0	0		Vanderburgh Vermillion	0	0	0	1	3	0	0	0	0	16 0	0	0	35 3
	0	0	1	0	0	0	0	0	0	2	0	0	6 4		0	0	3	3	4	0	0	1	1	2	1	0	15
Jasper	0	0	3	0	0	0	0	0	1	5	1	0	10	Vigo Wabash	0	0	5	2	3	0	0	1	2	1	0	0	14
Jay Jefferson	0	0	0	0	2	0	0	0	3	0	0	0	5	Warren	0	0	0	0	0	0	0	0	0	0	0	0	0
Jennings	0	0	1	1	2	0	0	0	0	0	0	0	4	Warrick	0	0	1	0	0	0	0	1	0	0	0	0	2
Johnson	0	2	0	3	8	0	1	0	2	2	2	0	20	Washington	0	0	0	0	0	0	0	0	0	1	0	0	1
Knox	0	0	1	1	0	0	0	1	0	0	0	0	3	Wayne	0	0	0	1	0	0	1	1	1	5	0	0	9
Kosciusko	0	0	0	2	0	1	1	0	3	4	1	0	12	Wells	0	0	0	1	2	0	0	0	1	1	0	0	5
LaGrange	0	0	0	0	0	0	0	0	3 1	0	0	0	12	White	0	1	0	0	0	0	0	0	0	1	1	0	3
LaGrange	0	3	4	2	0	1	0	2	1	6	3	0	22	Whitley	0	0	1	0	0	0	0	0	0	2	0	0	3
LaPorte	0	1	2	0	1	1	0	1	0	4	0	0	10	Unknown	0	0	0	0	0	0	0	0	0	0	0	2	2
Larone	0	0	1	0	1	0	0	1	0	3	0	0	6	Totals	6	28	135	82	92	11	21	70	88	212	45	2	792
Lawrence	U	U	1	U	1	U	U	1	U	ر	U	U	U	Totals	U	40	133	04	74	11	41	70	00	414	43	4	174

Data based on Most Serious Offense and includes only New- and Recommitments.

Parole violators are not included.

^{*&}quot;Other" may include missing, habitual offense, contempt of court, or misdemeanor.

^{**&}quot;Unknown" represents offenders who were sentenced to DOC, but County of Commitment data was unavailable.

Source: Prsadm7.pgm

Indiana Department of Correction Table 7

Release Type by County of Commitment - Adult Offenders

May 2016

No.			Release	е Туре			•		Releas	е Туре		
Adams 6 2 0 2 10 Madison 15 16 4 13 84 Allon 44 32 7 20 103 Maron 137 67 56 17 225 Barthone 0 1 0 0 1 Maron 2 3 2 2 3 10 Bonone 3 4 2 0 9 Montropmer 10 1 4 0 15 Bonone 3 4 2 0 0 0 Morrogener 9 4 1 3 17 2 Cass 2 1 0 0 4 Morrogener 9 4 1 0 0 0 Class 2 1 0 0 12 Nobel 3 5 1 1 0 0 2 Clay 1 2 1 2<	County	Parole			CTP	Total	County	Parole			CTP	Total
Bathonew 12	•	6	2	_	2	10	•	15	16	4	13	48
Belackford 2	Allen	44	32	7	20	103	Marion	137	67	36	17	257
Blackford 2	Bartholomew	12	5	1	2	20	Marshall	2	3	2	3	10
Brown 0	Benton	0	1	0	0	1	Martin	2	1	0	0	3
Brown O	Blackford	2	0	0	1	3	Miami	3	2	2	0	7
Carall 1 3 0 0 4 Morgan 2 1 0 0 3 Cass 2 1 0 4 7 Newton 2 0 0 0 2 Clay 1 1 2 1 5 Ohio 0 <td>Boone</td> <td>3</td> <td>4</td> <td>2</td> <td>0</td> <td>9</td> <td>Monroe</td> <td>10</td> <td>1</td> <td>4</td> <td>0</td> <td>15</td>	Boone	3	4	2	0	9	Monroe	10	1	4	0	15
Clark 2 1 0 4 7 Newton 2 0 0 2 Clark 5 7 0 0 12 Noble 3 5 1 1 1 0	Brown	0	0	0	0	0	Montgomery	9	4	1	3	17
Clark	Carroll	1	3	0	0	4	Morgan	2	1	0	0	3
Clinton	Cass	2	1	0	4	7	Newton	2	0	0	0	2
Clinton 5 4 4 0 5 14 Orange 1 1 1 0 0 0 2 Crawford 0 0 0 0 0 0 0 0 Owen 1 1 1 0 0 0 2 Daviess 3 3 3 0 0 0 6 Parke 5 0 0 0 0 5 Deathorn 11 13 6 0 30 Perry 7 1 1 1 0 0 9 Decatur 3 3 3 0 0 1 7 Pike 0 3 0 0 0 3 DeKalb 2 2 1 1 1 6 Porter 6 1 0 0 0 7 Delawre 5 4 0 1 1 10 Posey 1 2 1 0 0 4 Dubois 0 0 0 1 1 0 1 Palaski 0 1 0 0 0 1 Elkhart 30 14 5 10 59 Putnam 4 3 3 3 0 0 10 Fayette 6 3 0 2 11 Randolph 0 0 0 1 1 Elkhart 30 14 5 10 59 Putnam 4 3 3 3 0 0 10 Fayette 6 3 0 2 11 Randolph 0 0 0 1 1 0 Fayette 6 3 0 2 11 Randolph 0 0 0 1 1 0 8 Fountain 0 1 1 1 0 2 2 Rush 2 0 1 1 0 8 Fountain 0 1 1 1 1 4 Scott 8 5 1 1 0 8 Fountain 1 1 1 1 1 1 1 1 1 1 1 1 1 1 1 1 1 1 1	Clark	5	7	0	0	12	Noble	3	5	1	1	10
Crawford 0	Clay	1	1	2	1	5	Ohio	0	0	0	0	0
Daviess 3	Clinton	5	4	0	5	14	Orange	1	1	0	0	2
Dearborn 11	Crawford	0	0	0	0	0	Owen	1	1	0	0	2
Decatur	Daviess	3	3	0	0	6	Parke	5	0	0	0	5
DeKalb 2	Dearborn	11	13	6	0	30	Perry	7	1	1	0	9
Delaware	Decatur	3	3	0	1	7	Pike	0	3	0	0	3
Dubois 0 0 1 0 1 Pulaski 0 1 0 0 1	DeKalb	2	2	1	1	6	Porter	6	1	0	0	7
Elkhart 30 14 5 10 59 Putnam 4 3 3 0 10 Fayette 6 3 0 2 11 Randolph 0 0 0 1 1 0 8 Fountain 0 1 1 0 2 Rush 2 0 1 0 3 Franklin 0 3 0 0 3 St. Joseph 21 7 1 4 33 Fulton 1 1 1 4 Scott 8 5 4 0 17 Gibson 3 1 0 1 5 Shelby 5 7 3 1 16 Grant 10 7 1 1 19 Spencer 1 1 0 0 2 2 Greene 2 5 0 1 8 Sturke 0 4 </td <td>Delaware</td> <td>5</td> <td>4</td> <td>0</td> <td>1</td> <td>10</td> <td>Posey</td> <td>1</td> <td>2</td> <td>1</td> <td>0</td> <td>4</td>	Delaware	5	4	0	1	10	Posey	1	2	1	0	4
Fayette	Dubois	0	0	1	0	1	Pulaski	0	1	0	0	1
Floyd 4 1 0 2 7 Ripley 5 2 1 0 8 Fountain 0 1 1 0 2 Rush 2 0 1 0 3 Franklin 0 3 0 0 3 St. Joseph 21 7 1 4 33 Fulton 1 1 1 1 4 Scott 8 5 4 0 17 Gibson 3 1 0 1 5 Shelby 5 7 3 1 16 Grant 10 7 1 1 19 Spencer 1 1 0 0 2 2 Greene 2 5 0 1 8 Starke 0 4 1 2 7 Hamilton 19 6 11 0 36 Steuben 1 0 0	Elkhart	30	14	5	10	59	Putnam	4	3	3	0	10
Fountain 0	Fayette	6	3	0	2	11	Randolph	0	0	0	1	1
Fountain O	Floyd	4	1	0	2	7	Ripley	5	2	1	0	8
Fulton 1 1 1 1 4 Scott 8 5 4 0 17 Gibson 3 1 0 1 5 Shelby 5 7 3 1 16 Grant 10 7 1 1 19 Spencer 1 1 0 0 2 2 7 Hamilton 19 6 11 0 36 Steuben 1 0 0 2 3 Hancock 4 2 1 2 9 Sullivan 1 0 0 0 1 1 Hanrison 2 4 3 1 10 Switzerland 2 2 0 0 0 1 4 29 1 1 1 0 0 0 0 1 4 29 1 1 1 1 0 0 0 0 1 1 1 </td <td>Fountain</td> <td>0</td> <td>1</td> <td>1</td> <td>0</td> <td>2</td> <td></td> <td>2</td> <td>0</td> <td>1</td> <td>0</td> <td>3</td>	Fountain	0	1	1	0	2		2	0	1	0	3
Fulton 1 1 1 1 4 Scott 8 5 4 0 17 Gibson 3 1 0 1 5 Shelby 5 7 3 1 16 Grant 10 7 1 1 19 Spencer 1 1 0 0 2 2 7 Hamilton 19 6 11 0 36 Steuben 1 0 0 2 3 Hancock 4 2 1 2 9 Sullivan 1 0 0 0 1 1 Hanrison 2 4 3 1 10 Switzerland 2 2 0 0 0 1 4 29 1 1 1 0 0 0 0 1 4 29 1 1 1 1 0 0 0 0 1 1 1 </td <td>Franklin</td> <td>0</td> <td>3</td> <td>0</td> <td>0</td> <td>3</td> <td>St. Joseph</td> <td>21</td> <td>7</td> <td>1</td> <td>4</td> <td>33</td>	Franklin	0	3	0	0	3	St. Joseph	21	7	1	4	33
Gibson 3 1 0 1 5 Shelby 5 7 3 1 16 Grant 10 7 1 1 19 Spencer 1 1 0 0 2 Greene 2 5 0 1 8 Starke 0 4 1 2 7 Hamilton 19 6 11 0 36 Steuben 1 0 0 0 2 3 Harrison 2 4 3 1 10 Switzerland 2 2 0 0 1 Hendricks 5 1 0 1 7 Tippecance 6 19 0 4 29 Hendricks 5 1 0 1 7 Tippecance 6 19 0 4 29 Henry 8 2 1 1 12 Tiption 0 0			1	1	1			8	5	4	0	
Grant 10 7 1 1 19 Spencer 1 1 0 0 2 Greene 2 5 0 1 8 Starke 0 4 1 2 7 Hamilton 19 6 11 0 36 Steuben 1 0 0 2 3 Hancock 4 2 1 2 9 Sullivan 1 0 0 0 1 Harrison 2 4 3 1 10 Switzerland 2 2 0 0 4 Hendricks 5 1 0 1 7 Tippecanoe 6 19 0 4 29 Henry 8 2 1 1 12 Tipton 0 0 1 0 1 Howard 10 7 1 7 25 Union 0 0 0	Gibson	3	1	0	1	5		5	7	3	1	16
Greene 2 5 0 1 8 Starke 0 4 1 2 7 Hamilton 19 6 11 0 36 Steuben 1 0 0 2 3 Hancock 4 2 1 2 9 Sullivan 1 0 0 0 1 Harrison 2 4 3 1 10 Switzerland 2 2 0 0 4 4 Hendricks 5 1 0 1 7 Tippecanoe 6 19 0 4 29 Henry 8 2 1 1 12 Tipton 0 0 1 0 1 0 1 0 1 0 1 0 1 0 1 0 1 0 0 0 0 0 0 0 0 0 0 0 0 <th< td=""><td>Grant</td><td>10</td><td>7</td><td>1</td><td>1</td><td></td><td>•</td><td>1</td><td>1</td><td>0</td><td>0</td><td>2</td></th<>	Grant	10	7	1	1		•	1	1	0	0	2
Hamilton 19 6 11 0 36 Steuben 1 0 0 2 3 Hancock 4 2 1 2 9 Sullivan 1 0 0 0 1 Harrison 2 4 3 1 10 Switzerland 2 2 0 0 4 Hendricks 5 1 0 1 7 Tippocanoe 6 19 0 4 29 Henry 8 2 1 1 12 Tipton 0 0 1 0 1 Howard 10 7 1 7 25 Union 0 <t< td=""><td>Greene</td><td>2</td><td>5</td><td>0</td><td>1</td><td>8</td><td>-</td><td>0</td><td>4</td><td>1</td><td>2</td><td>7</td></t<>	Greene	2	5	0	1	8	-	0	4	1	2	7
Hancock 4 2 1 2 9 Sullivan 1 0 0 0 1 Harrison 2 4 3 1 10 Switzerland 2 2 0 0 4 Hendricks 5 1 0 1 7 Tippecanoe 6 19 0 4 29 Henry 8 2 1 1 12 Tipton 0 0 1 0 1 Howard 10 7 1 7 25 Union 0 0 0 0 0 Huntington 12 4 0 0 16 Vanderburgh 24 5 8 7 44 Jackson 6 2 2 0 10 Vermillion 2 1 0 0 0 3 Jasper 2 0 0 7 Wabash 3 1 0 </td <td>Hamilton</td> <td>19</td> <td>6</td> <td>11</td> <td>0</td> <td></td> <td>Steuben</td> <td>1</td> <td>0</td> <td>0</td> <td>2</td> <td>3</td>	Hamilton	19	6	11	0		Steuben	1	0	0	2	3
Hendricks 5 1 0 1 7 Tippecanoe 6 19 0 4 29 Henry 8 2 1 1 12 Tipton 0 0 1 0 1 Howard 10 7 1 7 25 Union 0 0 0 0 0 0 Huntington 12 4 0 0 16 Vanderburgh 24 5 8 7 44 Jackson 6 2 2 0 10 Vermillion 2 1 0 0 3 Jasper 2 0 0 0 2 Vigo 7 5 0 4 16 Jay 2 5 0 0 7 Wabash 3 1 0 0 1 2 Jefferson 3 0 4 0 10 Warrick 1	Hancock			1		9	Sullivan	1	0	0	0	
Henry 8 2 1 1 1 12 Tipton 0 0 0 1 0 0 0 0 0 0 0 0 0 0 0 0 0 0 0	Harrison	2	4	3	1	10	Switzerland	2	2	0	0	4
Henry 8 2 1 1 1 12 Tipton 0 0 0 1 0 0 0 0 0 0 0 0 0 0 0 0 0 0 0	Hendricks	5	1		1			6	19			
Huntington 12 4 0 0 16 Vanderburgh 24 5 8 7 44 Jackson 6 2 2 0 10 Vermillion 2 1 0 0 3 Jasper 2 0 0 0 2 Vigo 7 5 0 4 16 Jay 2 5 0 0 7 Wabash 3 1 0 2 6 Jefferson 3 0 0 1 4 Warren 1 0 0 0 1 Jennings 6 0 4 0 10 Warrick 1 0 0 0 1 2 Johnson 14 6 7 2 29 Washington 5 3 1 0 9 Knox 1 3 0 1 5 Wayne 19 5 <			2	1	1		**				0	
Jackson 6 2 2 0 10 Vermillion 2 1 0 0 3 Jasper 2 0 0 0 2 Vigo 7 5 0 4 16 Jay 2 5 0 0 7 Wabash 3 1 0 2 6 Jefferson 3 0 0 1 4 Warren 1 0 0 0 1 Jennings 6 0 4 0 10 Warrick 1 0 0 0 1 2 Johnson 14 6 7 2 29 Washington 5 3 1 0 9 Knox 1 3 0 1 5 Wayne 19 5 2 1 27 Kosciusko 2 4 0 2 8 Wells 2 2 0	Howard	10	7	1	7	25	Union	0	0	0	0	0
Jasper 2 0 0 0 2 Vigo 7 5 0 4 16 Jay 2 5 0 0 7 Wabash 3 1 0 2 6 Jefferson 3 0 0 1 4 Warren 1 0 0 0 1 Jennings 6 0 4 0 10 Warrick 1 0 0 0 1 2 Johnson 14 6 7 2 29 Washington 5 3 1 0 9 Knox 1 3 0 1 5 Wayne 19 5 2 1 27 Kosciusko 2 4 0 2 8 Wells 2 2 0 0 4 LaGrange 1 1 0 0 2 White 1 0 0	Huntington	12	4	0	0	16	Vanderburgh	24	5	8	7	44
Jay 2 5 0 0 7 Wabash 3 1 0 2 6 Jefferson 3 0 0 1 4 Warren 1 0 0 0 1 Jennings 6 0 4 0 10 Warrick 1 0 0 1 2 Johnson 14 6 7 2 29 Washington 5 3 1 0 9 Knox 1 3 0 1 5 Wayne 19 5 2 1 27 Kosciusko 2 4 0 2 8 Wells 2 2 0 0 4 LaGrange 1 1 0 0 2 White 1 0 0 0 1 Lake 21 6 2 15 44 Whitley 2 2 0 0	Jackson	6	2	2	0	10	Vermillion	2	1	0	0	3
Jefferson 3 0 0 1 4 Warren 1 0 0 0 1 2 Jennings 6 0 4 0 10 Warrick 1 0 0 1 2 Johnson 14 6 7 2 29 Washington 5 3 1 0 9 Knox 1 3 0 1 5 Wayne 19 5 2 1 27 Kosciusko 2 4 0 2 8 Wells 2 2 0 0 4 LaGrange 1 1 0 0 2 White 1 0 0 0 1 Lake 21 6 2 15 44 Whitley 2 2 2 0 0 0 LaPorte 7 6 0 1 14 Unknown 0 0 </td <td>Jasper</td> <td>2</td> <td>0</td> <td>0</td> <td>0</td> <td>2</td> <td>Vigo</td> <td>7</td> <td>5</td> <td>0</td> <td>4</td> <td>16</td>	Jasper	2	0	0	0	2	Vigo	7	5	0	4	16
Jennings 6 0 4 0 10 Warrick 1 0 0 1 2 Johnson 14 6 7 2 29 Washington 5 3 1 0 9 Knox 1 3 0 1 5 Wayne 19 5 2 1 27 Kosciusko 2 4 0 2 8 Wells 2 2 0 0 4 LaGrange 1 1 0 0 2 White 1 0 0 0 1 Lake 21 6 2 15 44 Whitley 2 2 0 0 4 LaPorte 7 6 0 1 14 Unknown 0 0 0 0 0	Jay	2	5	0	0	7	Wabash	3	1	0	2	6
Johnson 14 6 7 2 29 Washington 5 3 1 0 9 Knox 1 3 0 1 5 Wayne 19 5 2 1 27 Kosciusko 2 4 0 2 8 Wells 2 2 0 0 4 LaGrange 1 1 0 0 2 White 1 0 0 0 1 Lake 21 6 2 15 44 Whitley 2 2 0 0 4 LaPorte 7 6 0 1 14 Unknown 0 0 0 0 0	Jefferson	3	0	0	1	4	Warren	1	0	0	0	1
Johnson 14 6 7 2 29 Washington 5 3 1 0 9 Knox 1 3 0 1 5 Wayne 19 5 2 1 27 Kosciusko 2 4 0 2 8 Wells 2 2 0 0 4 LaGrange 1 1 0 0 2 White 1 0 0 0 1 Lake 21 6 2 15 44 Whitley 2 2 0 0 4 LaPorte 7 6 0 1 14 Unknown 0 0 0 0 0	Jennings	6	0	4	0	10	Warrick	1	0	0	1	2
Knox 1 3 0 1 5 Wayne 19 5 2 1 27 Kosciusko 2 4 0 2 8 Wells 2 2 0 0 4 LaGrange 1 1 0 0 2 White 1 0 0 0 1 Lake 21 6 2 15 44 Whitley 2 2 0 0 4 LaPorte 7 6 0 1 14 Unknown 0 0 0 0 0		14	6	7	2	29	Washington	5	3	1	0	9
Kosciusko 2 4 0 2 8 Wells 2 2 0 0 4 LaGrange 1 1 0 0 2 White 1 0 0 0 1 Lake 21 6 2 15 44 Whitley 2 2 0 0 4 LaPorte 7 6 0 1 14 Unknown 0 0 0 0 0		1		0			=				1	
LaGrange 1 1 0 0 2 White 1 0 0 0 1 Lake 21 6 2 15 44 Whitley 2 2 0 0 4 LaPorte 7 6 0 1 14 Unknown 0 0 0 0 0												
Lake 21 6 2 15 44 Whitley 2 2 0 0 4 LaPorte 7 6 0 1 14 Unknown 0 0 0 0 0			1									
LaPorte 7 6 0 1 14 Unknown 0 0 0 0 0	-											
							•					
	Lawrence	6	3	0	2	11	Totals	621	367	138	158	1284

This data excludes Temporary Moves, Safekeepers, Predispositions, Escapes, Deaths, releases from CTP and releases from Out of State Parole.

Source: prisrel7.pgm

^{*}"Unknown" represents offenders who were sentenced to DOC, but County of Commitment data was unavailable.

Indiana Department of Correction Table 8

The Number of Department of Correction Offenders Held in County Jails*

May 30, 2016

	Adult	Adult		Adult	Adult		Adult	Adult
County	<u>Male</u>	Female	County	<u>Male</u>	Female	County	<u>Male</u>	<u>Female</u>
Adams	0	0	Hendricks	5	1	Pike	0	0
Allen	26	4	Henry**	8	0	Porter	1	0
Bartholomew	1	0	Howard	18	4	Posey	0	0
Benton	3	1	Huntington	5	2	Pulaski**	6	0
Blackford**	4	0	Jackson	4	0	Putnam**	16	2
Boone	3	1	Jasper	0	0	Randolph	0	0
Brown	0	0	Jay	2	2	Ripley	0	0
Carroll	6	2	Jefferson	3	0	Rush	0	0
Cass	1	0	Jennings	8	1	St. Joseph	13	7
Clark	5	0	Johnson	1	1	Scott	1	0
Clay	10	2	Knox**	0	0	Shelby	3	1
Clinton	3	1	Kosciusko	12	0	Spencer**	2	0
Crawford**	0	0	LaGrange	4	0	Starke	2	0
Daviess	5	0	Lake	14	1	Steuben	0	0
Dearborn	3	1	LaPorte	9	0	Sullivan	2	0
Decatur	0	0	Lawrence	2	0	Switzerland	1	0
DeKalb	0	0	Madison	9	1	Tippecanoe	7	2
Delaware	3	1	Marion	12	3	Tipton	0	0
Dubois	1	0	Marshall	1	0	Union	1	1
Elkhart	23	1	Martin	1	0	Vanderburgh	20	4
Fayette	4	2	Miami	5	0	Vermillion	5	2
Floyd	2	0	Monroe	2	0	Vigo	1	0
Fountain	0	0	Montgomery	2	1	Wabash	5	0
Franklin	3	0	Morgan	0	0	Warren	11	2
Fulton	2	0	Newton	1	0	Warrick	0	0
Gibson	0	1	Noble	3	0	Washington	3	0
Grant	4	1	Ohio	0	0	Wayne	11	0
Greene	3	0	Orange**	1	0	Wells**	4	0
Hamilton	6	1	Owen	0	0	White	6	0
Hancock	1	0	Parke	2	0	<u>Whitley</u>	1	0
Harrison**	5	0	Perry	2	1	Total	385	58

Source: Offender Movement

^{*} Data is based on known frequencies reported by the counties, some county data may be missing

^{**} County Jail Substance Abuse Programs

Indiana Department of Correction
Table 9
Community Transition Program
Average Daily Populations

Month January	2012 483	2013 493	2014 521	2015 457	2016 518
February	474	475	511	442	480
March	483	511	492	468	492
April	586	510	470	529	518
May	514	509	496	549	499
June	506	522	504	539	
July	520	533	494	539	
August	511	495	475	559	
September	502	513	479	538	
October	501	527	484	564	
November	498	558	482	528	
December	<u>492</u>	<u>544</u>	<u>475</u>	<u>522</u>	
YEARLY AVERAGE	506	516	490	519	501

Source: CTP Database and OIS Warmbody

Indiana Department Of Correction Table 10

Community Transition Program May 2016 Release Information (Felony Level A-D)

	mber of offenders eligible to b	e released during April 2016 =	518
	Felony A and B total =	292	
	Felony C total =	168	
	Felony D total =	53	
	Murder =	5	
Total nu	mber of offenders transitioned	l to counties for CTP =	144
	By default (lack of response fr	om judge)	
	Felony A or $B =$	1	
	Felony $C =$	15	
	Felony D =	10	
	By approval by court order fro	m judge	
	Felony A or $B =$	82	
	Felony $C =$	29	
	Felony D =	5	
	Murder =	2	
Total n		ed to counties then returned to DOC due to nial upon receipt of offender) =	0
70. 4 1	mber of court ordered denials		
Total nu	mber of court ordered demais	=	256
Total nu	Felony A or B =	122	256
Total nu			256
Total nu	Felony A or B $=$	122	256
1 otal nu	Felony A or B = Felony C =	122 101	256
	Felony A or B = Felony C = Felony D = Murder =	122 101 32	256
Tota	Felony A or B = Felony C = Felony D = Murder = Il number of Felony A or B, or from judge) = mber of offenders who became to CTP commencement date Release Date, change in warr	122 101 32 1	66
Tota	Felony A or B = Felony C = Felony D = Murder = Il number of Felony A or B, or from judge) = mber of offenders who became to CTP commencement date Release Date, change in warn other miscellaneous) =	122 101 32 1 Murder denials by default (no response e ineligible after eligibility determined but prior (reasons include change in Earliest Possible cant status, released to probation or to parole,	
Tota	Felony A or B = Felony C = Felony D = Murder = Il number of Felony A or B, or from judge) = mber of offenders who became to CTP commencement date Release Date, change in warn other miscellaneous) = Felony A or B =	122 101 32 1 Murder denials by default (no response e ineligible after eligibility determined but prior (reasons include change in Earliest Possible rant status, released to probation or to parole, 21	66
Tota	Felony A or B = Felony C = Felony D = Murder = Il number of Felony A or B, or from judge) = mber of offenders who became to CTP commencement date Release Date, change in warn other miscellaneous) = Felony A or B = Felony C =	122 101 32 1 Murder denials by default (no response e ineligible after eligibility determined but prior (reasons include change in Earliest Possible rant status, released to probation or to parole, 21 23	66
Tota	Felony A or B = Felony C = Felony D = Murder = Il number of Felony A or B, or from judge) = mber of offenders who became to CTP commencement date Release Date, change in warr other miscellaneous) = Felony A or B = Felony C = Felony D =	122 101 32 1 Murder denials by default (no response e ineligible after eligibility determined but prior (reasons include change in Earliest Possible rant status, released to probation or to parole, 21 23 6	66
Tota	Felony A or B = Felony C = Felony D = Murder = Il number of Felony A or B, or from judge) = mber of offenders who became to CTP commencement date Release Date, change in warn other miscellaneous) = Felony A or B = Felony C =	122 101 32 1 Murder denials by default (no response e ineligible after eligibility determined but prior (reasons include change in Earliest Possible rant status, released to probation or to parole, 21 23	66

Source: SAS - CTP2 Adms

Indiana Department Of Correction Table 10

Community Transition Program May 2016 Release Information (Felony Level 1-6)

Total number of offenders eligible to be relea Felony 1 and 2 total =		70
Felony 3 and 4 total =	1 8	
Felony 5 and 6 total =	61	
1 clony 5 and 6 total =	O1	
Total number of offenders transitioned to cou	inties for CTP =	19
By default (lack of response from jud	ge)	
Felony 1 and 2 total	0	
Felony 3 and 4 total	0	
Felony 5 and 6 total	7	
By approval by court order from judg	e	
Felony 1 and 2 total	1	
Felony 3 and 4 total	1	
Felony 5 and 6 total	10	
Total number of offenders transitioned to co	ounties then returned to DOC due to	
refusal (court ordered denial up Total number of court ordered denials =		39
Total number of court ordered denials = Felony 1 and 2 total =	0	
Total number of court ordered denials = Felony 1 and 2 total = Felony 3 and 4 total =	0 7	
Total number of court ordered denials = Felony 1 and 2 total = Felony 3 and 4 total = Felony 5 and 6 total = Total number of Felony 1 or 2, or Murde	0 7 32	39
Total number of court ordered denials = Felony 1 and 2 total = Felony 3 and 4 total = Felony 5 and 6 total =	0 7 32	
Total number of court ordered denials = Felony 1 and 2 total = Felony 3 and 4 total = Felony 5 and 6 total = Total number of Felony 1 or 2, or Murde from judge) = Total number of offenders who became ineliged to CTP commencement date (reason)	0 7 32 er denials by default (no response tible after eligibility determined but prior ns include change in Earliest Possible	39
Total number of court ordered denials = Felony 1 and 2 total = Felony 3 and 4 total = Felony 5 and 6 total = Total number of Felony 1 or 2, or Murde from judge) = Total number of offenders who became ineliged to CTP commencement date (reason Release Date, change in warrant states)	0 7 32 er denials by default (no response	39
Total number of court ordered denials = Felony 1 and 2 total = Felony 3 and 4 total = Felony 5 and 6 total = Total number of Felony 1 or 2, or Murde from judge) = Total number of offenders who became ineliged to CTP commencement date (reason Release Date, change in warrant state other miscellaneous) =	0 7 32 er denials by default (no response fible after eligibility determined but prior in sinclude change in Earliest Possible atus, released to probation or to parole,	39
Total number of court ordered denials = Felony 1 and 2 total = Felony 3 and 4 total = Felony 5 and 6 total = Total number of Felony 1 or 2, or Murde from judge) = Total number of offenders who became ineliged to CTP commencement date (reason Release Date, change in warrant state other miscellaneous) = Felony 1 and 2 total =	0 7 32 er denials by default (no response tible after eligibility determined but prior as include change in Earliest Possible atus, released to probation or to parole,	39
Total number of court ordered denials = Felony 1 and 2 total = Felony 3 and 4 total = Felony 5 and 6 total = Total number of Felony 1 or 2, or Murde from judge) = Total number of offenders who became ineliged to CTP commencement date (reason Release Date, change in warrant state other miscellaneous) =	0 7 32 er denials by default (no response fible after eligibility determined but prior in sinclude change in Earliest Possible atus, released to probation or to parole,	39

Indiana Department of Correction

Table 11

Total Number of Felony Offenses

Committed to the Indiana Department of Correction

May 2016

					a.	
Folony I ovol	Duiters and Officers	C Off				
Felony Level Murder	Primary Offense Murder (35-42-1-1)	Secondary Offense				M 48
Murder Total	With ter (33-42-1-1)					48
viuruci Totai			1	,	3	-
			Ma	y-16	This Cale	ndar \
			CI	EV	C.	EV
Felony Level	Primary Offense	Secondary Offense				LA N
A Felony	Arson (35-43-1-1)	Secondary Official	-	-		4
	Burglary (35-43-2-1)		_	_	_	1
	Child Molesting (35-42-4-3)		6	20	6	6
	Criminal Gang Enhancement (35-50-2-15)		_		_	1
	Dealing Cocaine or Narcotic Drug (35-48-4-1)		1		9	4
	Dealing Methamphetamine (35-48-4-1.1)		-			1
	Dealing Sched I, II, or III Cntrld Sub (35-48-4-2)					2
	_		-			1
	Neglect of a Dependent/Death (35-46-1-4)		-			
	Possession of Cocaine or Narcotic Drug (35-48-4-6)		-	-	1	1
	Rape (35-42-4-1)		-	-	-	2
	Robbery (35-42-5-1)		-	-	-	5
	Voluntary Manslaughter (35-42-1-3)				-	2
Felony Total			7	36	20	13
			Ma	y-16	This Cale	ndar `
			Compare	EX		
Felony Level	Primary Offense	Secondary Offense	F	M	F	N
B Felony	Aggravated Battery (35-42-2-1.5)		-	5	1	1
	Arson (35-43-1-1)		-	1	2	6
	Battery (35-42-2-1)		1	-	1	2
	Battery by Bodily Waste (35-42-2-6)		_	_	-	1
	Burglary (35-43-2-1)		4	35	21	20
		Theft, Receiving Stolen Property (35-43-4-2)	-	-	-	1
	Carjacking (35-42-5-2)	1	_	_	-	3
	Child Molesting (35-42-4-3)		_	7	4	3
	Criminal Confinement (35-42-3-3)		_			1
	Criminal Deviate Conduct (35-42-4-2)		_		_	4
	Dealing Cocaine or Narcotic Drug (35-48-4-1)		4		24	9
	Dealing Methamphetamine (35-48-4-1.1)					7
						6
	Dealing Sched I, II, or III Cntrld Sub (35-48-4-2)					2
	Dealing Sched IV Cntrld Sub (35-48-4-3)		1			1
	Escape/Failure to Return (35-44-3-5)		-			
	Fail to Stop Accident w/Injury (9-26-1-1)		-			3
	Felon in Possession of a Firearm (35-47-4-5)		-			2
	Incest (35-46-1-3)		-			2
	Neglect of a Dependent (35-46-1-4)		-			4
	Operating Vehicle Intoxicated/Death (9-30-5-5)		1	-	-	6
	Possession Methamphetamine (35-48-4-6.1)		-	-		5
	Possession Sched IV Contrld Sub w/in 1,000 ft (35-48-4-7)		-	-		
	Possession of Cocaine or Narcotic Drug (35-48-4-6)		1		2	1
	Rape (35-42-4-1)		-	1	-	1
	Robbery (35-42-5-1)		2	20	6	9
	Security Fraud (23-19-5-1)		-	-	SI F	1
	Sexual Misconduct with a Minor (35-42-4-9)		-	2		2
	**					2
	Vicarious Sexual Gratification (35-42-4-5)		-	-	-	_

May-16 This Calendar Year

			S	EX	SI	EX
Felony Level	Primary Offense	Secondary Offense	F	M	F	M
C Felony	Aiding, Inducing or Causing an Offense (35-41-2-4)	Child Molesting (35-42-4-3)	-	1	-	1
	Assisting Suicide (35-42-1-2.5)		-	-	-	1
	Assisting a Criminal (35-44-3-2)		2	-	2	2
	Attempt to Commit a Felony (35-41-5-1)	Burglary (35-43-2-1)	-	-	-	1
	Auto Theft, Receiving Stolen Parts (35-43-4-2.5)		-	-	-	3
	Battery (35-42-2-1)		-	6	7	36
	Bribery (35-44-1-1)		-	-	-	1
	Burglary (35-43-2-1)		1	18	8	100
	Carrying Handgun w/o License (35-47-2-23)		-	5	-	10
	Check Fraud (35-43-5-12)		-	-	1	-
	Child Exploitation (35-42-4-4)		-	-	-	4
	Child Molesting (35-42-4-3)		-	12	1	64
	Child Seduction (35-42-4-7)		_	_	_	2
	Child Solicitation (35-42-4-6)		_	-	-	3
	Corrupt Business Influence (35-45-6-2)		1	2	4	10
	Criminal Confinement (35-42-3-3)		_	3	_	8
	Criminal Recklessness (35-42-2-2)		1	-	1	1
	Dealing Cocaine or Narcotic Drug (35-48-4-1)					1
	Dealing Marijuana, Hash Oil, or Hashish (35-48-4-10)			1	1	13
	Dealing Sched IV Controlled Substance (35-48-4-3)		1	1	4	7
	Dealing/Poss. Look-Alike Subs (35-48-4-4.6)		1		7	2
	Driving Suspended/Death (9-24-19-4)		_	_	_	1
	Escape/Failure to Return (35-44-3-5)		-	-	1	1
	Failure to Register as a Sex Offender (11-8-8-17)		-	5	1	18
			-	1	-	3
	Felon in Possession of a Firearm (35-47-4-5)		-	4	1	12
	Firearm w/in One Mile of School (35-47-2-1)		-	9	37	
	Forgery (35-43-5-2)		5 1	1	10	68 3
	Fraud on Financial Institution (35-43-5-8)		1	1	10	3
	Handgun Violation (35-47-2-7)		-	-	-	
	Incest (35-46-1-3)		-	-	-	1
	Insurance Fraud (35-43-5-4.5)		-	-	1	-
	Intimidation (35-45-2-1)		-	2	-	13
	Neglect of a Dependent (35-46-1-4)		1	2	3	3
	Non-Support of Dependent Child (35-46-1-5)		-	4	1	36
	Obliterating Handgun I.D. (35-47-2-18)		-	-	-	3
	Operating Vehicle Intoxicated/Death (9-30-5-5)		-	-	-	1
	Operating Vehicle w/Lifetime Suspension (9-30-10-17)		2	9	4	54
	Operating Vehicle-Habitual Violation (9-30-10-16)		-	-	-	1
	Possession - Syringe/Needle (16-42-19-18)		-	-	-	1
	Possession Methamphetamine (35-48-4-6.1)		-	-	2	9
	Possession of Cocaine or Narcotic Drug (35-48-4-6)		2	3	3	27
	Possession of Controlled Substance (35-48-4-7)		-	1	2	10
	Possession of Precursors (35-48-4-14.5)		-	1	1	6
	Prisoner Poss. Dang Device/Material (35-44-3-9.5)		-	-	-	1
	Reckless Homicide (35-42-1-5)		-	-	-	2
	Robbery (35-42-5-1)		2	5	3	31
	Security Sale Fraud (23-2-6-3)		-	-	-	1
	Sexual Misconduct (35-44-1-5)		-	3	-	3
	Sexual Misconduct with a Minor (35-42-4-9)		-	-	-	16
	Stalking (35-45-10-5)		-	-	-	3
	Trafficking with an Inmate (35-44-3-9)		3	1	5	1
	Welfare Fraud (35-43-5-7)				4	

M 16 Thi- C-1 V			
	May-16	This Calendar Vea	

			May-1		This Calend	ndar Ye
			SE	X	SEX	ζ.
Felony Level		econdary Offense	F	M 1	F	M
D Felony	Arson (35-43-1-1) Assisting a Criminal (35-44-3-2)		-	1	2	1 1
		auto Theft, Receiving Stolen Parts (35-43-4-2.5)	_	-	_	1
	Auto Theft, Receiving Stolen Parts (35-43-4-2.5)	Auto Thert, Receiving Stolen 1 at ts (33-43-4-2.3)		2	5	9
	Battery (35-42-2-1)			4	2	14
	Battery by Bodily Waste (35-42-2-6)			-	1	1.
	Check Deception (35-43-5-5)			_	1	_
	Check Fraud (35-43-5-12)		2	_	2	3
	Child Exploitation (35-42-4-4)		_	-	_	8
	Child Solicitation (35-42-4-6)		-	2	_	4
	Controlled Substance Registration (35-48-4-14)		3	-	6	1
	Criminal Confinement (35-42-3-3)		-	1	-	4
	Criminal Mischief (35-43-1-2)		-	-	-	_
			-		-	
	Criminal Recklessness (35-42-2-2)		- 1	1	-	1-
	Dealing Marijuana, Hash Oil, or Hashish (35-48-4-10)		1	6	1	1
	Dealing Subs. Represent as Cntrld Subs. (35-48-4-4.5)		-	-	-	2
	Dissemination of Matter Harmful to Minor (35-49-3-3)		-	1	1	1
	Domestic Battery (35-42-2-1.3)		-	5	1	2
	Driving While Intoxicated (9-11-2-3)		-	-	-]
	Driving While Suspended/Oper Veh HTV (9-30-10-16)		1	9	2	3
	Dump Controlled Substance Waste (38-48-4-4.1)		-	-	-	1
	Fail to Stop Accident w/Injury (9-26-1-1)		-	-	2	-
	Failure to Appear (35-44-3-6)		1	-	1	
	Failure to Register as a Sex Offender (11-8-8-17)		-	4	1	1
	Failure to Return to Lawful Detention (35-44-3-5)		-	1	3	1
	Forgery, Counterfeit (35-43-5-2)		-	1	1	5
	Fraud (35-43-5-4)		1	6	6	1
	Habitual Offender Substance Abuse (35-50-2-10)		-	-	-	1
	Home Improvement Fraud (35-43-6-12)		-	-	-	4
	Identity Deception (35-43-5-3.5)		-	-	1	3
	Intimidation (35-45-2-1)		-	6	-	2
	Invasion of Privacy (35-46-1-15.1)		-	1	-	2
	Maintaining a Common Nuisance (35-48-4-13)		2	1	6	1
	Neglect of a Dependent (35-46-1-4)		2	-	13	1
	Non-Support of a Child (35-46-1-5)		-	12	5	3
	Obstruction of Justice (35-44-3-4)		-	-	-	4
	Operating Vehicle Intox-Prior (9-30-5-3)		1	13	15	6
	Operating Vehicle Intoxicated-Contrlld Sub (9-30-5-1)		-	-	1	2
	Operating Vehicle Intoxicated-Endanger (9-30-5-2)		-	-	1	1
	Operating Vehicle Intoxicated-Serious Injury (9-30-5-4)		1	-	2	6
	Perjury (35-44-2-1)		-	-	1	
	Pointing a Firearm (35-47-4-3)		-	1	-	3
	Poss. of Marijuana, Hash Oil, or Hashish (35-48-4-11)		1	6	3	3
	Possession - Syringe/Needle (16-42-19-18)		1	1	7	1
	Possession of Cocaine or Narcotic Drug (35-48-4-6)		_	3	11	1
	Possession of Controlled Substance (35-48-4-7)		8	13	30	5
	Possession of Methamphetamine (35-48-4-6.1)		2	5	14	3
	Possession of Paraphernalia (35-48-4-8.3)		-	-	1	2
	Possession of Precursors (35-48-4-14.5)		1	1	9	1
	Possession/Use of Legend Drug (16-42-19-13)		1	-	3	3
	Prescription Fraud (35-43-5-1)		1	_	1	•
	Prostitution (35-45-4-2)				1	
	Residential Entry (35-43-2-1.5)		-	5	2	2
	Resisting Law Enforcement (35-44-3-3)		-	4	3	3
			-	4	1	3
	Sale of Legend Drug (16-42-19-11)		-	-		
	Sex Offender without Identification (11-8-8-15)		-	-	-	1
	Sexual Battery (35-42-4-8)		-	1	-	1
	Sexual Misconduct with a Minor (35-42-4-9)		-	-	2	2
	Stalking (35-45-10-5)		-	-	-	2
	Strangulation (35-42-2-9)		-	-	-	6
	Theft, Receiving Stolen Property (35-43-4-2)		8	41	81	25
	Uttering Forged Prescription (16-42-19-26)		-	-	-]
	Vicarious Sexual Gratification (35-42-4-5)		-	-	-	1
	Violation-1935 Firearms (35-47-5-4.1)		-	-	-	3
	Voyeurism (35-45-4-5)				-	3
Felony Total			37	158	252	88

				EX		EX
Felony Level	Primary Offense	Secondary Offense	F	M	F	l
Level 1 Felony	Aggravated Battery (35-42-2-1.5)		-	-	-	
	Attempt to Commit a Felony (35-41-5-1)	Murder (35-42-1-1)	-	2	-	
	Burglary (35-43-2-1)		-	1	-	
	Child Molesting (35-42-4-3)		1	10	1	2
	Conspiracy (35-41-5-2)	Murder (35-42-1-1)	-	1	-	
	Neglect of a Dependent/Death (35-46-1-4)		-	-	1	
	Rape (35-42-4-1)		-	-	-	
el 1 Felony Tota	1		1	14	2	

			Ma	y-16	This Cale	ndar Year
			S	EX	SI	EX
Felony Level	Primary Offense	Secondary Offense	F	M	F	M
Level 2 Felony	Aiding, Inducing or Causing an Offense (35-41-2-4)	Burglary (35-43-2-1)	-	-	-	2
		Dealing Methamphetamine (35-48-4-1.1)	-	-	-	1
	Attempt to Commit a Felony (35-41-5-1)	Burglary (35-43-2-1)	-	1	-	1
		Robbery (35-42-5-1)	-	-	-	2
	Battery (35-42-2-1)		-	1	-	2
	Burglary (35-43-2-1)		-	3	1	13
	Conspiracy (35-41-5-2)	Burglary (35-43-2-1)	-	1	-	2
		Dealing Methamphetamine (35-48-4-1.1)	-	2	-	2
	Criminal Confinement (35-42-3-3)		-	-	-	1
	Dealing Cocaine or Narcotic Drug (35-48-4-1)		3	2	4	22
	Dealing Methamphetamine (35-48-4-1.1)		1	6	4	26
	Dealing Sched I, II, or III Cntrld Sub (35-48-4-2)		-	-	-	2
	Kidnapping (35-42-3-2)		-	-	-	1
	Robbery (35-42-5-1)		1	2	1	8
	Voluntary Manslaughter (35-42-1-3)		-	3	-	11
evel 2 Felony Total			5	21	10	96

			Ma	y-16	This Cale	ndar Y
			SI	EX	SI	EX
Felony Level	Primary Offense	Secondary Offense	F	M	F	M
Level 3 Felony	Accident/Failure to Stop-Serious Inj/Death (9-26-1-1.1)		1	-	1	3
	Aggravated Battery (35-42-2-1.5)		-	5	2	25
	Aiding, Inducing or Causing an Offense (35-41-2-4)	Dealing Methamphetamine (35-48-4-1.1)	-	1	-	2
		Robbery (35-42-5-1)	-	2	-	5
	Arson (35-43-1-1)		1	-	2	-
	Attempt to Commit a Felony (35-41-5-1)	Aggravated Battery (35-42-2-1.5)	-	-	-	4
		Child Molesting (35-42-4-3)	-	1	-	1
		Kidnapping (35-42-3-2)	-	-	-	1
		Rape (35-42-4-1)	-	1	-	1
		Robbery (35-42-5-1)	-	-	-	2
	Battery (35-42-2-1)		-	-	1	4
	Burglary (35-43-2-1)		-	-	-	3
	Child Molesting (35-42-4-3)		-	3	-	2
	Conspiracy (35-41-5-2)	Criminal Confinement (35-42-3-3)	-	-	-	1
		Dealing Cocaine or Narcotic Drug (35-48-4-1)	-	-	2	-
		Dealing Methamphetamine (35-48-4-1.1)	4	1	4	3
		Robbery (35-42-5-1)	1	1	1	1
	Criminal Confinement (35-42-3-3)		-	3	1	14
	Dealing Cocaine or Narcotic Drug (35-48-4-1)		-	10	7	2
	Dealing Methamphetamine (35-48-4-1.1)		3	7	7	2
	Dealing Sched I, II, or III Cntrld Sub (35-48-4-2)		-	1	-	2
	Dealing Sched IV Cntrld Sub (35-48-4-3)		-	-	-	1
	Human Sexual Trafficking (35-42-3.5-1)		-	-	-	1
	Kidnapping (35-42-3-2)		-	-	1	-
	Neglect of a Dependent/Death (35-46-1-4)		-	6	8	1
	Possession of Cocaine or Narcotic Drug (35-48-4-6)		-	-	2	ϵ
	Possession of Methamphetamine (35-48-4-6.1)		1	2	3	6
	Rape (35-42-4-1)		-	3	-	1
	Resisting Law Enforcement (35-44.1-3-1)		-	-	-	3
	Robbery (35-42-5-1)		3	32	18	10

May-16	This Calendar Year
SEX	SEX

			51	Ł X	31	ŁX
Felony Level	Primary Offense	Secondary Offense	F	M	F	M
Level 4 Felony	Aiding, Inducing or Causing an Offense (35-41-2-4)	BURGLARY (35-43-2-1)	-	-	-	4
		Child Molesting (35-42-4-3)	-	1	-	1
		Dealing Cocaine or Narcotic Drug (35-48-4-1)	-	-	1	1
		Dealing Methamphetamine (35-48-4-1.1)	-	-	-	2
		Felon in Possession of a Firearm (35-47-4-5)	-	-	-	1
	Arson (35-43-1-1)		-	1	1	8
	Attempt to Commit a Felony (35-41-5-1)	BURGLARY (35-43-2-1)	-	-	-	1
		Sexual Misconduct with a Minor (35-42-4-9)	-	1	-	1
	BURGLARY (35-43-2-1)		13	46	23	16
	Child Molesting (35-42-4-3)		-	13	1	31
	Child Solicitation (35-42-4-6)		-	1	-	4
	Conspiracy (35-41-5-2)	BURGLARY (35-43-2-1)	-	-	-	3
		Dealing Cocaine or Narcotic Drug (35-48-4-1)	-	-	1	1
		Dealing Methamphetamine (35-48-4-1.1)	-	1	-	2
	Dealing Cocaine or Narcotic Drug (35-48-4-1)		3	11	14	4
	Dealing Methamphetamine (35-48-4-1.1)		1	9	8	5
	Dealing Sched I, II, or III Cntrld Sub (35-48-4-2)		-	1	1	2
	Felon in Possession of a Firearm (35-47-4-5)		-	11	-	5
	Incest (35-46-1-3)		-	-	-	1
	Operating Vehicle Intoxicated/Death (9-30-5-5)		2	1	2	2
	POSSESSION OF DANGEROUS DEVICE (35-44.1-3-7)		-	1	-	3
	Possession of Cocaine or Narcotic Drug (35-48-4-6)		-	-	1	7
	Possession of Methamphetamine (35-48-4-6.1)		-	4	-	1
	Sexual Battery (35-42-4-8)		-	1	-	1
	Sexual Misconduct with a Minor (35-42-4-9)		-	2	-	13
	Stalking (35-45-10-5)		-	1	-	1
vel 4 Felony Tota			19	106	53	43

			•	, 10		
			SI	EX	Sl	EX
Felony Level	Primary Offense	Secondary Offense	F	M	F	M
Level 5 Felony	ASSISTING A CRIMINAL (35-44.1-2-5)		-	-	-	1
	Accident/Failure to Stop-Serious Inj/Death (9-26-1-8)		-	1	-	4
	Aiding, Inducing or Causing an Offense (35-41-2-4)	BURGLARY (35-43-2-1)	-	1	-	2
		DEALING IN METHAMPHETAMINE (35-48-4-1	-	1	3	4
		Dealing Cocaine or Narcotic Drug (35-48-4-1)	-	-	-	1
		Robbery (35-42-5-1)	-	-	-	1
	Attempt to Commit a Felony (35-41-5-1)	BATTERY (35-42-2-1)	-	-	-	3
		BURGLARY (35-43-2-1)	-	-	-	2
		Child Exploitation (35-42-4-4)	-	-	-	1
		F508	-	1	-	1
		Fraud on Financial Institution (35-43-5-8)	-	1	-	2
		Robbery (35-42-5-1)	1	-	1	4
		TRAFFICKING WITH AN INMATE (35-44.1-3-5)	-	-	-	3
	BATTERY (35-42-2-1)		4	46	20	12
	BURGLARY (35-43-2-1)		3	27	9	1
	Bribery (35-44.1-1-2)		-	-	-	
	CRIMINAL CONFINEMENT (35-42-3-3)		-	3	1	2
	Child Exploitation (35-42-4-4)		-	-	-	4
	Child Solicitation (35-42-4-6)		_	-	-	9
	Conspiracy (35-41-5-2)	BATTERY (35-42-2-1)	-	1	-	2
		BURGLARY (35-43-2-1)	-	1	1	
		DEALING IN METHAMPHETAMINE (35-48-4-1	-	1	-	
		Dealing Cocaine or Narcotic Drug (35-48-4-1)	-	-	-	
		Dealing Sched I, II, or III Cntrld Sub (35-48-4-2)	_	-	-	
		Fraud on Financial Institution (35-43-5-8)	_	3	-	4
		Intimidation (35-45-2-1)	1	-	1	
		Robbery (35-42-5-1)	_	1	-	1
		TRAFFICKING WITH AN INMATE (35-44.1-3-5	-	-	1	
	Conversion (35-43-4-3)		_	2	-	1
	Corrupt Business Influence (35-45-6-2)		_	3	3	1
	Criminal Recklessness (35-42-2-2)		-	1	-	1
	DEALING IN METHAMPHETAMINE (35-48-4-1.1)		2	13	20	7
	Dangerous Control of a Handgun (35-47-10-6)		_	-	1	
	Dealing Cocaine or Narcotic Drug (35-48-4-1)		6	21	43	7
		(15-5)		-	-	

			SEX		SEX		
Felony Level	Primary Offense	Secondary Offense	F	M	F	M	
Level 5 Felony	Dealing Marijuana, Hash Oil, or Hashish (35-48-4-10)		-	6	-	7	
Cont.	Dealing Methamphetamine (35-48-4-1.1)		2	3	6	25	
	Dealing Sched I, II, or III Cntrld Sub (35-48-4-2)		1	3	5	5	
	Dealing Sched IV Cntrld Sub (35-48-4-3)		-	-	-	2	
	Dealing/Poss. Look-Alike Subs (35-48-4-4.6)		-	2	-	6	
	ESCAPE (35-44.1-3-4)		-	10	2	20	
	Failure to Register as a Sex Offender (11-8-8-17)		-	13	-	44	
	Firearm w/in One Mile of School (35-47-2-1)		-	14	1	84	
	Fraud on Financial Institution (35-43-5-8)		-	4	3	26	
	Human Sexual Trafficking (35-42-3.5-1)		-	-	-	1	
	Incest (35-46-1-3)		-	1	-	1	
	Intimidation (35-45-2-1)		4	6	5	42	
	Kidnapping (35-42-3-2)		-	-	-	1	
	Neglect of a Dependent/Death (35-46-1-4)		3	4	5	8	
	Non-Support of Dependent Child (35-46-1-5)		-	1	1	1	
	OP VEH AFT LIFE SUSP (9-30-10-17)		3	18	5	88	
	Obliterating Handgun I.D. (35-47-2-18)		-	-	-	4	
	Operating Vehicle Intox-Prior (9-30-5-3)		-	-	1	-	
	Operating Vehicle Intoxicated/Death (9-30-5-5)		-	2	-	9	
	Operating Vehicle Intoxicated/Injury (9-30-5-4)		-	-	-	2	
	POSSESSION OF SYRINGES OR NEEDLES 16-42-19-18		1	1	3	5	
	Possession OF Dangerous Device (35-44.1-3-7)		-	-	1	1	
	Possession of Cocaine or Narcotic Drug 35-48-4-6		1	8	1	34	
	Possession of Precursors (35-48-4-14.5)		1	1	2	4	
	Promoting Prostitution (35-45-4-4)		-	-	-	1	
	Reckless Homicide (35-42-1-5)		-	1	1	4	
	Resisting Law Enforcement (35-44.1-3-1)		-	1	-	2	
	Robbery (35-42-5-1)		3	15	9	52	
	Sexual Misconduct with a Minor (35-42-4-9)		-	1	-	20	
	Stalking (35-45-10-5)		-	2	-	10	
	TRAFFICKING WITH AN INMATE (35-44.1-3-5)		-	4	3	7	
	Theft, Receiving Stolen Property (35-43-4-2)		-	-	-	2	
	Unlawful Transfer of Handgun Ownership (35-47-2-7(B))		-	-	-	1	
el 5 Felony Tota	1		36	249	158	101	

May-16 This Calendar Year SEX SEX Secondary Offense Felony Level Primary Offense М F M Level 6 Felony AIDING IN MANUFACTURE OF SCH II CONT SUB (35-48-4-2) Criminal Confinement (35-42-3-3) Aiding, Inducing or Causing an Offense (35-41-2-4) 1 Theft, Receiving Stolen Property (35-43-4-2) Arson (35-43-1-1) 1 Attempt to Commit a Felony (35-41-5-1) BATTERY (35-42-2-1) RESIDENTIAL ENTRY (35-43-2-1.5) 1 4 Auto Theft, Receiving Stolen Parts (35-43-4-2.5) 39 BATTERY 35-42-2-1 5 3 20 **CRIMINAL CONFINEMENT (35-42-3-3)** 23 CRIMINAL RECKLESSNES (35-42-2-2) 13 2 2 CRIMINAL TRESPASS (35-43-2-2) Check Fraud (35-43-5-12) 1 Criminal Confinement (35-42-3-3) Criminal Gang Activity (35-45-9-3) 1 Criminal Mischief (35-43-1-2) DUMPING CONTROLLED SUBSTANCE WASTE (35-48-4-4.1) 1 1 Dealing Marijuana, Hash Oil, or Hashish (35-48-4-10) Dealing Sched V Cntrld Sub (35-48-4-4) Dealing Subs. Represent as Cntrld Subs. (35-48-4-4.5) 2 Dealing/Poss. Look-Alike Subs (35-48-4-11.5) Dissemination of Matter Harmful to Minor (35-49-3-3) ESCAPE 35-44.1-3-4 21 FAIL TO REGR SEX OFF (11-8-8-17) FAILURE TO APPEAR (35-44.1-2-9) 2 FORGERY, COUNTERFEITING, APPLICATION FRAUD (35-43-5-2) 22 1 Failure to Return to Acc Result Serious Inj (9-26-1-1(2)) 1 **INTIMIDATION (35-45-2-1)** 15 INVASION OF PRIVACY (35-46-1-15.1) 18 Identity Deception (35-43-5-3.5) Impersonation of a Public Servant (35-44-2-3) 3 Insurance Fraud (35-43-5-4.5) 9 Maintaining Common Nuisance (35-48-4-13) 22 1 1 2 Neglect of a Dependent/Death (35-46-1-4) 2 2 12 Non-Support of Dependent Child (35-46-1-5) 2

May-16 This Calendar

192 1043

920

4938

			SEX		S	EX
Felony Level	Primary Offense	Secondary Offense	F	M	F	M
Level 6 Felony	OPER VEHICLE - INTOX - PREV CONVICTION (9-30-5-3)		-	2	3	10
Cont.		Habitual Offender Controlled Substance (35-50-2-10)	-	1	-	3
	Obstruction of Justice (35-44.1-2-2)		-	-	2	5
	Operating Vehicle Intoxicated-Contrlld Sub (9-30-5-1)		-	-	-	2
	Operating Vehicle Intoxicated-Endanger (9-30-5-2)		-	1	-	11
	Operating Vehicle Intoxicated/Injury (9-30-5-4)		1	-	1	2
	Operating Vehicle-Habitual Violation (9-30-10-16)		-	1	3	13
		Habitual Offender Controlled Substance (35-50-2-10)	-	1	-	1
	POSS PARAPHERNALIA (35-48-4-8.3)		-	-	1	-
	POSSESS PRECURSORS (35-48-4-14.5)		2	6	4	13
	POSSESSION OF CHILD PORNOGRAPHY (35-42-4-4(C))		-	6	-	13
	POSSESSION OF SYRINGES OR NEEDLES (16-42-19-18)		2	8	8	22
	POSSESSION OR USE OF LEGEND DRUG (16-42-19-13)		1	3	3	5
	PROSTITUTION (35-45-4-2)		-	-	1	-
	Pointing a Firearm (35-47-4-3)		-	-	-	5
	Possession Sched IV Contrld Sub w/in 1,000 ft (35-48-4-7)		1	1	1	1
	Possession of Cocaine or Narcotic Drug (35-48-4-6)		-	6	8	36
	Possession of Marijuana (35-48-4-11)		-	-	-	4
	Possession of Methamphetamine (35-48-4-6.1)		5	5	10	38
	RESIDENTIAL ENTRY (35-43-2-1.5)		-	6	1	17
	RESISTING LAW ENFORC (35-44.1-3-1)		2	10	7	48
	Sex Offender Residency Restrictions (35-42-4-11)		-	-	-	1
	Sex Offender without Identification (11-8-8-15)		-	-	-	1
	Sexual Battery (35-42-4-8)		-	-	-	1
	Stalking (35-45-10-5)		-	-	-	1
	Strangulation (35-42-2-9)		-	1	1	8
	Theft, Receiving Stolen Property (35-43-4-2)		7	15	30	130
	Voyeurism (35-45-4-5)		-	1	-	1
Level 6 Felony Total			28	125	139	649
			Ma	y-16	This Cale	ndar Yea
			Sl	EX	S	EX
Felony Level	Primary Offense	Secondary Offense	F	M	F	M
	FIREARM ENHANCEMENT (35-50-2-13)		-	-	-	1
	Habitual Offender (35-50-2-8)		-	1	-	6
	Habitual Offender Controlled Substance (35-50-2-10)		-	4	-	7
Habitual Off Total			-	5	-	14
			Ap	r-16	This Cale	ndar Yea
			Sl	EX	S	EX
			F	M	F	M

Note: Offense data may not be available for all offenders at the time this table was prepared.

Only new commitments and probation violations are reported on this table.

Parole and Community Transition Program violators are excluded on this table.

Source: SAS - all.citations_mso.pgm

(15-6)

Grand Total

Indiana Department of Correction Table 12 Number of New Admissions by Most Serious Offense Committed to the Indiana Department of Correction

May 2016

			Mag	y-16	This Cale	ndar Year
			SI	EΧ	SI	EX
Felony Level	Primary Offense	Secondary Offense	F	M	F	M
A Felony	Burglary (35-43-2-1)		-	-	-	1
	Child Molesting (35-42-4-3)		3	9	3	41
	Dealing Cocaine or Narcotic Drug (35-48-4-1)		1	9	8	35
	Dealing Methamphetamine (35-48-4-1.1)		-	1	2	9
	Dealing Sched I, II, or III Cntrld Sub (35-48-4-2)		-	1	1	2
	Neglect of a Dependent/Death (35-46-1-4)		-	1	-	1
	Possession of Cocaine or Narcotic Drug (35-48-4-6)		-	-	1	1
	Rape (35-42-4-1)		-	-	-	2
	Robbery (35-42-5-1)		-	-	-	3
	Voluntary Manslaughter (35-42-1-3)		-	1	-	2
A Felony Total			4	22	15	97

May-16	This Calenda	r Year
--------	--------------	--------

SEX	EX	SEX	9			
F N	M		F	Secondary Offense	Primary Offense	Felony Level
1 1	5		-	.5)	Aggravated Battery (35-42-2-1.5)	B Felony
2	1		-		Arson (35-43-1-1)	
-	-		-		Battery (35-42-2-1)	
-	-		-	2-2-6)	Battery by Bodily Waste (35-42-2-6)	
19 1	25		4		Burglary (35-43-2-1)	
-	-		-		Carjacking (35-42-5-2)	
2 2	6		-		Child Molesting (35-42-4-3)	
	2		-	3-3)	Criminal Confinement (35-42-3-3)	
- :	1		-	42-4-2)	Criminal Deviate Conduct (35-42-4-2)	
20 9	16		4	rug (35-48-4-1)	Dealing Cocaine or Narcotic Drug (35-48-4-1)	
14	17		2	-48-4-1.1)	Dealing Methamphetamine (35-48-4-1.1)	
25 5	12		6	ld Sub (35-48-4-2)	Dealing Sched I, II, or III Cntrld Sub (35-48-4-2	
2	1		1	35-48-4-3)	Dealing Sched IV Cntrld Sub (35-48-4-3)	
-	-		-	4-3-5)	Escape/Failure to Return (35-44-3-5)	
-	1		-	(9-26-1-1)	Fail to Stop Accident w/Injury (9-26-1-1)	
- 1	4		-	m (35-47-4-5)	Felon in Possession of a Firearm (35-47-4-5)	
-	1		-		Incest (35-46-1-3)	
	1		-	1-4)	Neglect of a Dependent (35-46-1-4)	
1	-		1	Death (9-30-5-5)	Operating Vehicle Intoxicated/Death (9-30-5-5)	
1	-		-	(35-48-4-6.1)	Possession Methamphetamine (35-48-4-6.1)	
1	-		-	ub w/in 1,000 ft (35-48-4-7)	Possession Sched IV Contrld Sub w/in 1,000 ft (
2	1		1	otic Drug (35-48-4-6)	Possession of Cocaine or Narcotic Drug (35-48-	
-	1		-		Rape (35-42-4-1)	
6	16		2		Robbery (35-42-5-1)	
-	-		-		Security Fraud (23-19-5-1)	
- 1	2		-	or (35-42-4-9)	Sexual Misconduct with a Minor (35-42-4-9)	
-	-		-	(35-42-4-5)	Vicarious Sexual Gratification (35-42-4-5)	
1	1		-	2-1-3)	Voluntary Manslaughter (35-42-1-3)	
_	114		21	**		Felony Total

May-16	This Calendar Year

			S	EX	Sl	EX
Felony Level	Primary Offense	Secondary Offense	F	M	F	M
C Felony	Assisting Suicide (35-42-1-2.5)		-	-	-	1
	Assisting a Criminal (35-44-3-2)		1	-	1	1
	Auto Theft, Receiving Stolen Parts (35-43-4-2.5)		-	-	-	3
	Battery (35-42-2-1)		-	4	5	29
	Bribery (35-44-1-1)		-	-	-	1
	Burglary (35-43-2-1)		-	14	6	73
	Carrying Handgun w/o License (35-47-2-23)		-	4	-	7
	Check Fraud (35-43-5-12)		-	-	1	-
	Child Molesting (35-42-4-3)		-	5	1	32
	Child Seduction (35-42-4-7)		-	-	-	1
	Child Solicitation (35-42-4-6)		-	-	-	3
	Corrupt Business Influence (35-45-6-2)		1	1	3	6
	Criminal Confinement (35-42-3-3)		-	2	_	7
	Criminal Recklessness (35-42-2-2)		_	_	_	1
	Dealing Cocaine or Narcotic Drug (35-48-4-1)		_	_	_	1
	Dealing Marijuana, Hash Oil, or Hashish (35-48-4-10)		_	1	_	5
	Dealing Sched IV Controlled Substance (35-48-4-3)		1	1	4	4
	Dealing/Poss. Look-Alike Subs (35-48-4-4.6)		-	-	-	2
	Driving Suspended/Death (9-24-19-4)		_	_		1
	Escape/Failure to Return (35-44-3-5)				1	-
	Failure to Register as a Sex Offender (11-8-8-17)		_	3	1	11
	Felon in Possession of a Firearm (35-47-4-5)		-	-	-	2
	Firearm w/in One Mile of School (35-47-2-1)		-	2	1	9
			4	6	25	49
	Forgery (35-43-5-2)				5	2
	Fraud on Financial Institution (35-43-5-8)		1	1		
	Handgun Violation (35-47-2-7)		-	-	-	2
	Insurance Fraud (35-43-5-4.5)		-	-	1	-
	Intimidation (35-45-2-1)		-	2	-	9
	Neglect of a Dependent (35-46-1-4)		1	1	2	1
	Non-Support of Dependent Child (35-46-1-5)		-	4	1	33
	Obliterating Handgun I.D. (35-47-2-18)		-	-	-	2
	Operating Vehicle Intoxicated/Death (9-30-5-5)		-	-	-	1
	Operating Vehicle w/Lifetime Suspension (9-30-10-17)		2	8	3	44
	Possession Methamphetamine (35-48-4-6.1)		-	-	2	5
	Possession of Cocaine or Narcotic Drug (35-48-4-6)		1	3	2	20
	Possession of Controlled Substance (35-48-4-7)		-	1	1	7
	Possession of Precursors (35-48-4-14.5)		-	-	1	3
	Prisoner Poss. Dang Device/Material (35-44-3-9.5)		-	-	-	1
	Reckless Homicide (35-42-1-5)		-	-	-	2
	Robbery (35-42-5-1)		2	2	3	23
	Security Sale Fraud (23-2-6-3)		-	-	-	1
	Sexual Misconduct (35-44-1-5)		-	1	-	1
	Sexual Misconduct with a Minor (35-42-4-9)		-	-	-	8
	Stalking (35-45-10-5)		-	-	-	2
	Trafficking with an Inmate (35-44-3-9)		2	-	4	-
	Welfare Fraud (35-43-5-7)		-	-	3	-
C Felony Total			16	66	77	416

May-16	This	Calendar	Vear

					Sl	EX
Felony Level	Primary Offense	Secondary Offense	F	M	F	M
D Felony	Arson (35-43-1-1)		-	1	-	1
	Assisting a Criminal (35-44-3-2)		-	-	2	1
	Auto Theft, Receiving Stolen Parts (35-43-4-2.5)		-	-	5	3
	Battery (35-42-2-1)		-	1	2	9
	Battery by Bodily Waste (35-42-2-6)		-	-	1	-
	Check Deception (35-43-5-5)		-	-	1	-
	Check Fraud (35-43-5-12)		1	-	1	2
	Child Exploitation (35-42-4-4)		-	-	-	1
	Child Solicitation (35-42-4-6)		-	1	-	2
	Controlled Substance Registration (35-48-4-14)		2	-	2	1
	Criminal Confinement (35-42-3-3)		-	-	-	1
	Criminal Mischief (35-43-1-2)		-	-	-	2
	Criminal Recklessness (35-42-2-2)		-	-	-	10
	Dealing Marijuana, Hash Oil, or Hashish (35-48-4-10)		1	3	1	4
	Dealing Subs. Represent as Cntrld Subs. (35-48-4-4.5)		-	-	-	2
	Domestic Battery (35-42-2-1.3)		_	4	1	22
	Driving While Intoxicated (9-11-2-3)		-	-	-	1
	Driving While Suspended/Oper Veh HTV (9-30-10-16)		_	2	1	19
	Fail to Stop Accident w/Injury (9-26-1-1)		_	_	2	_
	Failure to Appear (35-44-3-6)		1	_	1	_
	Failure to Register as a Sex Offender (11-8-8-17)			_	1	9
	Failure to Return to Lawful Detention (35-44-3-5)		_	_	1	5
	Forgery, Counterfeit (35-43-5-2)		_	1	1	4
	Fraud (35-43-5-4)		_	2	3	7
	Home Improvement Fraud (35-43-6-12)		_	-	-	3
	Identity Deception (35-43-5-3.5)		_	_	1	2
	Intimidation (35-45-2-1)			3	-	10
	Invasion of Privacy (35-46-1-15.1)		_	1	_	2
	Maintaining a Common Nuisance (35-48-4-13)		_	•	2	8
	Neglect of a Dependent (35-46-1-4)			_	6	3
	Non-Support of a Child (35-46-1-5)		_	7	-	26
	Obstruction of Justice (35-44-3-4)		-	-	-	1
	Operating Vehicle Intox-Prior (9-30-5-3)		1	10	12	47
	Operating Vehicle Intoxicated-Contrild Sub (9-30-5-1)		1	-	-	2
	Operating Vehicle Intoxicated-Contribu Sub (2-30-3-1)		-	-	-	10
	Operating Vehicle Intoxicated-Endanger (9-30-3-2)		-	-	-	10
	• • •		1	3	2	23
	Poss. of Marijuana, Hash Oil, or Hashish (35-48-4-11)		1	-	5	
	Possession - Syringe/Needle (16-42-19-18)		-	2	7	11 10
	Possession of Cocaine or Narcotic Drug (35-48-4-6)		4	6	16	31
	Possession of Controlled Substance (35-48-4-7)					
	Possession of Methamphetamine (35-48-4-6.1)		1	1	11 1	19 2
	Possession of Paraphernalia (35-48-4-8.3)		-	-	4	
	Possession of Precursors (35-48-4-14.5)		1	-		8
	Possession/Use of Legend Drug (16-42-19-13)		-	-	1	2
	Prescription Fraud (35-43-5-1)		-	-	1	-
	Prostitution (35-45-4-2)		-	-	1	-
	Residential Entry (35-43-2-1.5)		-	1	-	10
	Resisting Law Enforcement (35-44-3-3)		-	2	2	13
	Sale of Legend Drug (16-42-19-11)		-	-	1	-
	Sex Offender without Identification (11-8-8-15)		-	-	-	1
	Sexual Battery (35-42-4-8)		-	-	-	4
	Sexual Misconduct with a Minor (35-42-4-9)		-	-	1	1
	Stalking (35-45-10-5)		-	-	-	1
	Strangulation (35-42-2-9)		-	-	-	5
	Theft, Receiving Stolen Property (35-43-4-2)		6	21	54	143
	Uttering Forged Prescription (16-42-19-26)		-	-	-	1
	Violation-1935 Firearms (35-47-5-4.1)		-	-	-	2
	Voyeurism (35-45-4-5)		-	-	-	2
D Felony Total			20	72	154	510

Felony Level	Primary Offense	Secondary Offense	F	M	F	1
		Secondary Offense	r	IVI	r	
Level 1 Felony	Aggravated Battery (35-42-2-1.5)		-	-	-	
	Attempt to Commit a Felony (35-41-5-1)	Murder (35-42-1-1)	-	2	-	
	Burglary (35-43-2-1)		-	1	-	
	Child Molesting (35-42-4-3)		1	6	1	
	Conspiracy (35-41-5-2)	Murder (35-42-1-1)	-	1	-	
	Neglect of a Dependent/Death (35-46-1-4)		-	-	1	
	Rape (35-42-4-1)		_	-	-	

			Ma	y-16	This Cale	endar Year
			SEX		S	EX
Felony Level	Primary Offense	Secondary Offense	F	M	F	M
Level 2 Felony	Aiding, Inducing or Causing an Offense (35-41-2-4)	Burglary (35-43-2-1)	-	-	-	2
		Dealing Methamphetamine (35-48-4-1.1)	-	-	-	1
	Attempt to Commit a Felony (35-41-5-1)	Burglary (35-43-2-1)	-	1	-	1
		Robbery (35-42-5-1)	-	-	-	1
	Battery (35-42-2-1)		-	-	-	1
	Burglary (35-43-2-1)		-	2	1	11
	Conspiracy (35-41-5-2)	Burglary (35-43-2-1)	-	-	-	1
		Dealing Methamphetamine (35-48-4-1.1)	_	1	-	1
	Criminal Confinement (35-42-3-3)		-	-	-	1
	Dealing Cocaine or Narcotic Drug (35-48-4-1)		3	1	4	18
	Dealing Methamphetamine (35-48-4-1.1)		1	6	3	25
	Dealing Sched I, II, or III Cntrld Sub (35-48-4-2)		-	-	-	2
	Kidnapping (35-42-3-2)		-	-	-	1
	Robbery (35-42-5-1)		1	2	1	8
	Voluntary Manslaughter (35-42-1-3)		-	3	-	11
Level 2 Felony Total	• • •		5	16	9	85

			May-16 SEX		This Cale	ndar Ye
					SEX	
Felony Level	Primary Offense	Secondary Offense	F	M	F	M
Level 3 Felony	Accident/Failure to Stop-Serious Inj/Death (9-26-1-1.1)		1	-	1	3
	Aggravated Battery (35-42-2-1.5)		-	4	2	25
	Aiding, Inducing or Causing an Offense (35-41-2-4)	Dealing Methamphetamine (35-48-4-1.1)	-	1	-	2
		Robbery (35-42-5-1)	-	2	-	5
	Arson (35-43-1-1)		1	-	2	-
	Attempt to Commit a Felony (35-41-5-1)	Aggravated Battery (35-42-2-1.5)	-	-	-	2
		Child Molesting (35-42-4-3)	-	1	-	1
		Kidnapping (35-42-3-2)	-	-	-	1
		Rape (35-42-4-1)	-	1	-	1
		Robbery (35-42-5-1)	-	-	-	1
	Battery (35-42-2-1)		-	-	1	4
	Burglary (35-43-2-1)		-	-	-	2
	Child Molesting (35-42-4-3)		-	3	-	16
	Conspiracy (35-41-5-2)	Dealing Cocaine or Narcotic Drug (35-48-4-1)	-	-	1	-
		Dealing Methamphetamine (35-48-4-1.1)	1	1	1	3
		Robbery (35-42-5-1)	1	-	1	-
	Criminal Confinement (35-42-3-3)		-	2	1	11
	Dealing Cocaine or Narcotic Drug (35-48-4-1)		-	7	5	19
	Dealing Methamphetamine (35-48-4-1.1)		2	6	6	16
	Dealing Sched I, II, or III Cntrld Sub (35-48-4-2)		-	1	-	2
	Dealing Sched IV Cntrld Sub (35-48-4-3)		-	-	-	1
	Human Sexual Trafficking (35-42-3.5-1)		-	-	-	1
	Kidnapping (35-42-3-2)		-	-	1	-
	Neglect of a Dependent/Death (35-46-1-4)		-	3	3	7
	Possession of Cocaine or Narcotic Drug (35-48-4-6)		-	-	1	5
	Possession of Methamphetamine (35-48-4-6.1)		-	2	2	6
	Rape (35-42-4-1)		-	3	-	7
	Resisting Law Enforcement (35-44.1-3-1)		-	-	-	2
	Robbery (35-42-5-1)		3	24	9	77
el 3 Felony Tota			9	61	37	220

			SI	EX	SI	EX
Felony Level	Primary Offense	Secondary Offense	F	M	F	M
Level 4 Felony	Aiding, Inducing or Causing an Offense (35-41-2-4)	BURGLARY (35-43-2-1)	-	-	-	4
		Dealing Cocaine or Narcotic Drug (35-48-4-1)	-	-	-	1
		Dealing Methamphetamine (35-48-4-1.1)	-	-	-	2
		Felon in Possession of a Firearm (35-47-4-5)	-	-	-	1
	Arson (35-43-1-1)		-	1	1	6
	Attempt to Commit a Felony (35-41-5-1)	Sexual Misconduct with a Minor (35-42-4-9)	-	1	-	1
	BURGLARY (35-43-2-1)		10	31	20	12
	Child Molesting (35-42-4-3)		-	6	1	2
	Child Solicitation (35-42-4-6)		-	1	-	3
	Conspiracy (35-41-5-2)	BURGLARY (35-43-2-1)	-	-	-	2
		Dealing Cocaine or Narcotic Drug (35-48-4-1)	-	-	-	1
		Dealing Methamphetamine (35-48-4-1.1)	-	1	-	1
	Dealing Cocaine or Narcotic Drug (35-48-4-1)		3	7	10	3
	Dealing Methamphetamine (35-48-4-1.1)		1	9	6	4
	Dealing Sched I, II, or III Cntrld Sub (35-48-4-2)		-	1	1	1
	Felon in Possession of a Firearm (35-47-4-5)		-	6	-	31
	Operating Vehicle Intoxicated/Death (9-30-5-5)		2	1	2	2
	POSSESSION OF DANGEROUS DEVICE (35-44.1-3-7)		-	1	-	3
	Possession of Cocaine or Narcotic Drug (35-48-4-6)		-	-	1	4
	Possession of Methamphetamine (35-48-4-6.1)		-	3	-	10
	Sexual Misconduct with a Minor (35-42-4-9)		-	2	-	13
	Stalking (35-45-10-5)		-	1	-	1
vel 4 Felony Tota	l		16	72	42	32

			May-16		This Cale	ndar Yea
				EX	SEX	
Felony Level	Primary Offense	Secondary Offense	F	M	F	M
Level 5 Felony	Accident/Failure to Stop-Serious Inj/Death (9-26-1-8)		-	1	-	2
	Aiding, Inducing or Causing an Offense (35-41-2-4)	BURGLARY (35-43-2-1)	-	1	-	2
		DEALING IN METHAMPHETAMINE (35-48-4-1	-	1	2	4
		Dealing Cocaine or Narcotic Drug (35-48-4-1)	-	-	-	1
		Robbery (35-42-5-1)	-	-	-	1
	Attempt to Commit a Felony (35-41-5-1)	BATTERY (35-42-2-1)	-	-	-	2
		BURGLARY (35-43-2-1)	-	-	-	1
		Child Exploitation (35-42-4-4)	-	-	-	1
		F508	-	1	-	1
		Fraud on Financial Institution (35-43-5-8)	-	-	-	1
		Robbery (35-42-5-1)	1	-	1	4
		TRAFFICKING WITH AN INMATE (35-44.1-3-5)	-	-	-	1
	BATTERY (35-42-2-1)		3	38	18	96
	BURGLARY (35-43-2-1)		2	22	6	93
	Bribery (35-44.1-1-2)		-	_	-	1
	CRIMINAL CONFINEMENT (35-42-3-3)		-	3	1	15
	Child Exploitation (35-42-4-4)		-	_	-	3
	Child Solicitation (35-42-4-6)		_	_	-	8
	Conspiracy (35-41-5-2)	BATTERY (35-42-2-1)	_	1	-	1
	* * * * * * * * * * * * * * * * * * * *	BURGLARY (35-43-2-1)	_	1	1	2
		DEALING IN METHAMPHETAMINE (35-48-4-1	_	1	_	4
		Dealing Sched I, II, or III Cntrld Sub (35-48-4-2)	_	_	-	1
		Fraud on Financial Institution (35-43-5-8)	_	1	_	1
		Robbery (35-42-5-1)	_	1	_	2
		TRAFFICKING WITH AN INMATE (35-44.1-3-5)	_	_	1	_
	Conversion (35-43-4-3)		_	2	_	2
	Corrupt Business Influence (35-45-6-2)		_	3	1	9
	Criminal Recklessness (35-42-2-2)		_	1	_	13
	DEALING IN METHAMPHETAMINE (35-48-4-1.1)		2	9	18	63
	Dangerous Control of a Handgun (35-47-10-6)		_	_	1	1
	Dealing Cocaine or Narcotic Drug (35-48-4-1)		4	14	31	51
	Dealing Marijuana, Hash Oil, or Hashish (35-48-4-10)		_	-	-	1
	Dealing Methamphetamine (35-48-4-1.1)		2	2	5	18
	Dealing Sched I, II, or III Cntrld Sub (35-48-4-2)		1	2	2	4
	Dealing Sched IV Cntrld Sub (35-48-4-3)		-	-	-	1
			_			5
	_		_			12
			_			35
	Dealing/Poss. Look-Alike Subs (35-48-4-4.6) ESCAPE (35-44.1-3-4) Failure to Register as a Sex Offender (11-8-8-17)		-	2 6 9	2	

Felony Level		Secondary Offense	SEX		SEX	
	Primary Offense		F	M	F	M
Level 5 Felony	Firearm w/in One Mile of School (35-47-2-1)		-	11	1	68
Cont.	Fraud on Financial Institution (35-43-5-8)		-	4	3	16
	Incest (35-46-1-3)		-	1	-	1
	Intimidation (35-45-2-1)		3	5	4	28
	Kidnapping (35-42-3-2)		-	-	-	1
	Neglect of a Dependent/Death (35-46-1-4)		-	1	-	3
	Non-Support of Dependent Child (35-46-1-5)		-	1	1	1
	OP VEH AFT LIFE SUSP (9-30-10-17)		2	16	4	82
	Obliterating Handgun I.D. (35-47-2-18)		-	-	-	3
	Operating Vehicle Intox-Prior (9-30-5-3)		-	-	1	-
	Operating Vehicle Intoxicated/Death (9-30-5-5)		-	2	-	7
	POSSESSION OF SYRINGES OR NEEDLES 16-42-19-18		1	1	2	3
	Possession OF Dangerous Device (35-44.1-3-7)		-	-	1	-
	Possession of Cocaine or Narcotic Drug 35-48-4-6		-	3	-	21
	Possession of Precursors (35-48-4-14.5)		1	1	1	4
	Promoting Prostitution (35-45-4-4)		-	-	-	1
	Reckless Homicide (35-42-1-5)		-	1	1	4
	Resisting Law Enforcement (35-44.1-3-1)		-	1	-	2
	Robbery (35-42-5-1)		3	12	7	38
	Sexual Misconduct with a Minor (35-42-4-9)		-	1	-	15
	Stalking (35-45-10-5)		-	2	-	9
	TRAFFICKING WITH AN INMATE (35-44.1-3-5)		-	2	3	5
	Theft, Receiving Stolen Property (35-43-4-2)		-	-	-	2
	Unlawful Transfer of Handgun Ownership (35-47-2-7(B))		-	-	-	1
vel 5 Felony Tota	<u> </u>		25	187	119	77

May-16 This Calendar Year SEX SEX Felony Level Primary Offense Secondary Offense Level 6 Felony AIDING IN MANUFACTURE OF SCH II CONT SUB (35-48-4-2) Criminal Confinement (35-42-3-3) Aiding, Inducing or Causing an Offense (35-41-2-4) Arson (35-43-1-1) Attempt to Commit a Felony (35-41-5-1) RESIDENTIAL ENTRY (35-43-2-1.5) 2 Auto Theft, Receiving Stolen Parts (35-43-4-2.5) 4 15 BATTERY 35-42-2-1 2 7 1 CRIMINAL CONFINEMENT (35-42-3-3) 2 2 CRIMINAL RECKLESSNES (35-42-2-2) 2 CRIMINAL TRESPASS (35-43-2-2) Dealing Marijuana, Hash Oil, or Hashish (35-48-4-10) 1 Dealing Subs. Represent as Cntrld Subs. (35-48-4-4.5) 2 Dealing/Poss. Look-Alike Subs (35-48-4-11.5) ESCAPE 35-44.1-3-4 FAIL TO REGR SEX OFF (11-8-8-17) 1 FORGERY, COUNTERFEITING, APPLICATION FRAUD (35-43-5-2) INTIMIDATION (35-45-2-1) INVASION OF PRIVACY (35-46-1-15.1) Identity Deception (35-43-5-3.5) Insurance Fraud (35-43-5-4.5) 2 Maintaining Common Nuisance (35-48-4-13) Neglect of a Dependent/Death (35-46-1-4) Non-Support of Dependent Child (35-46-1-5) OPER VEHICLE - INTOX - PREV CONVICTION (9-30-5-3) Habitual Offender Controlled Substance (35-50-2-1 3 Obstruction of Justice (35-44.1-2-2) Operating Vehicle Intoxicated-Endanger (9-30-5-2) 3 Operating Vehicle-Habitual Violation (9-30-10-16) Habitual Offender Controlled Substance (35-50-2-1 POSSESS PRECURSORS (35-48-4-14.5) POSSESSION OF CHILD PORNOGRAPHY (35-42-4-4(C)) 3 POSSESSION OF SYRINGES OR NEEDLES (16-42-19-18) 2 5 PROSTITUTION (35-45-4-2) Possession Sched IV Contrld Sub w/in 1,000 ft (35-48-4-7) Possession of Cocaine or Narcotic Drug (35-48-4-6) 3 14 2 Possession of Methamphetamine (35-48-4-6.1) 12 RESIDENTIAL ENTRY (35-43-2-1.5) 5 RESISTING LAW ENFORC (35-44.1-3-1) 6 Theft, Receiving Stolen Property (35-43-4-2) 38 13 Level 6 Felony Total 168

			May-16		
			SEX		
Felony Level	Primary Offense	Secondary Offense	F M	F	M
Habitual Off	Habitual Offender (35-50-2-8)			-	2
Habitual Off Total				-	2
			May-16	This Cale	ndar Year
			SEX	SI	EX
Felony Level	Primary Offense	Secondary Offense	F M	F	M
Murder (35-42-1-1)	Murder (35-42-1-1)	·	1 7	3	42
Murder Total			1 7	3	42
			May-16	This Cale	ndar Year
			SEX	SI	EX
			F M	F	M
Grand Total	<u> </u>		128 662	605	3260

Note: Offense data may not be available for all offenders at the time this table was prepared.

Only new commitments and probation violations are reported on this table.

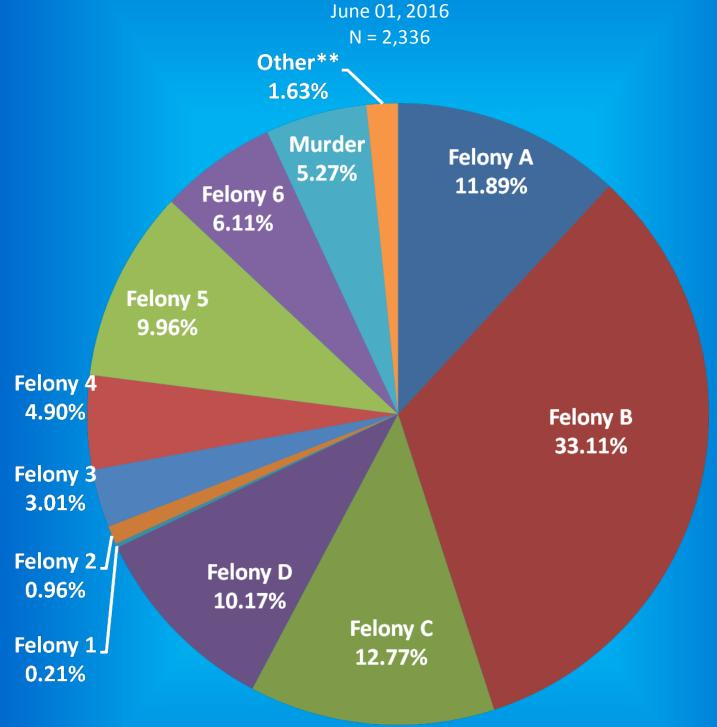
Parole and Community Transition Program violators are excluded on this table.

Source: SAS - all.citations_mso.pgm

(16-7)

Graph A

Female Population by Most Serious Offense Felony Level*

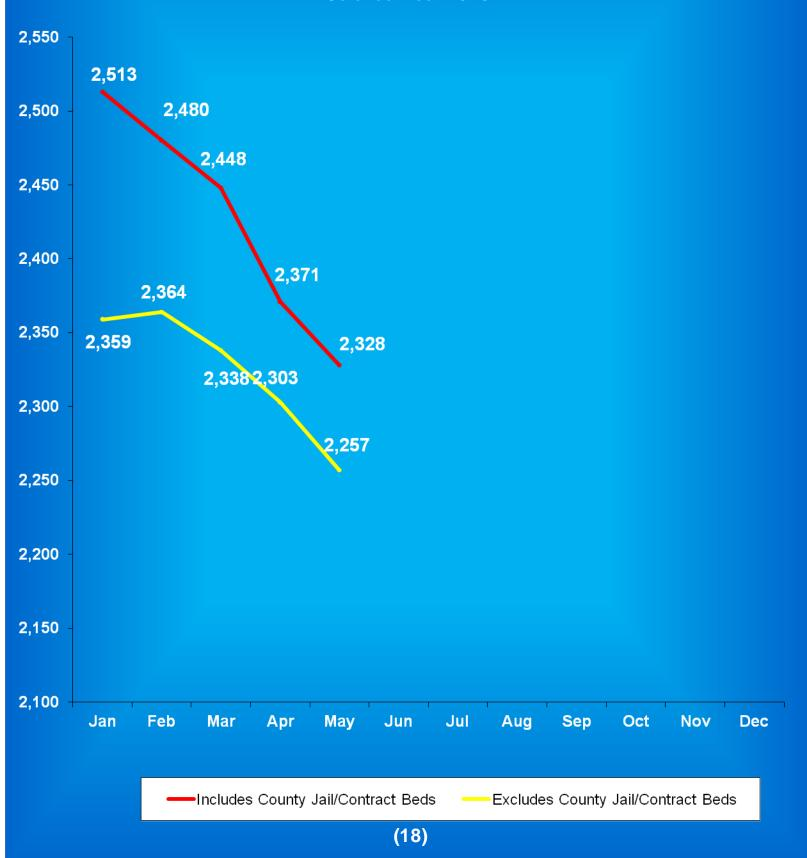


[•] Includes Offenders Held in County Jails and Contracted Beds

^{**} Other includes Safekeepers, Predispositions, Habitual Offenders, Misdemeanants, and Unknowns

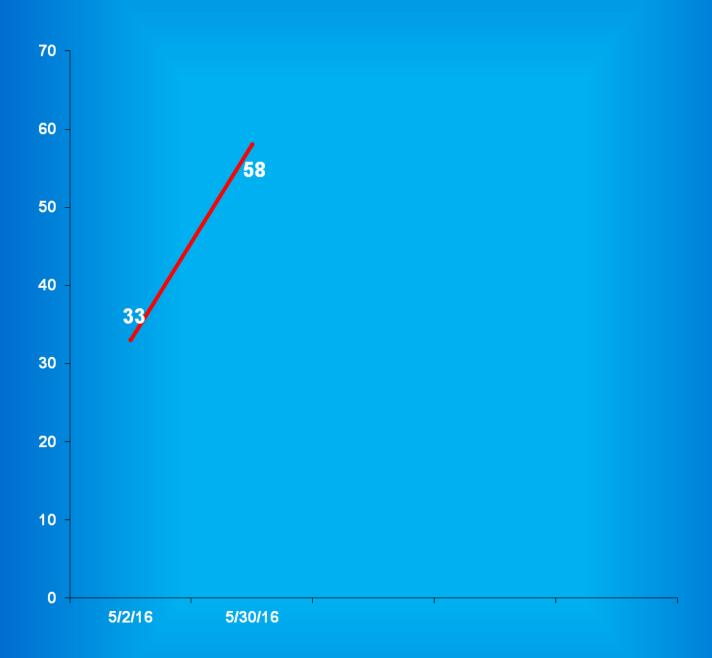
Graph B

Average Daily Adult Female Offender Populations
Calendar Year 2016



Graph C

Adult Females Held in County Jails May 2016

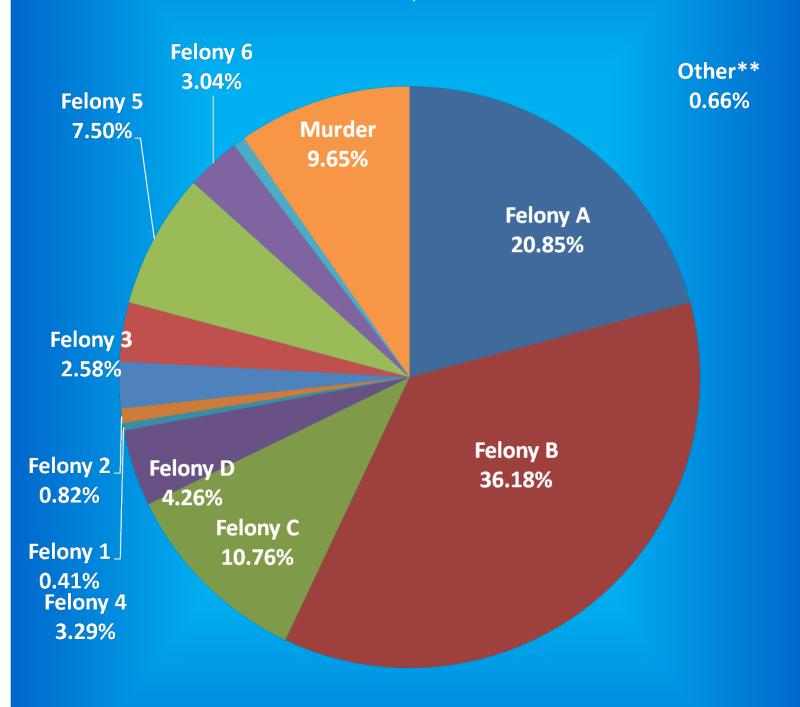


- Offenders held in county jails are newly sentenced offenders with completed court documents who are awaiting transfer to a DOC facility.
- Jail counts are a dynamic number that are affected by a variety of factors, including; sentencing trends, available DOC beds, and intake process completion.

Graph D

Male Population by Most Serious Offense Felony Level*

June 01, 2016 N = 23,897

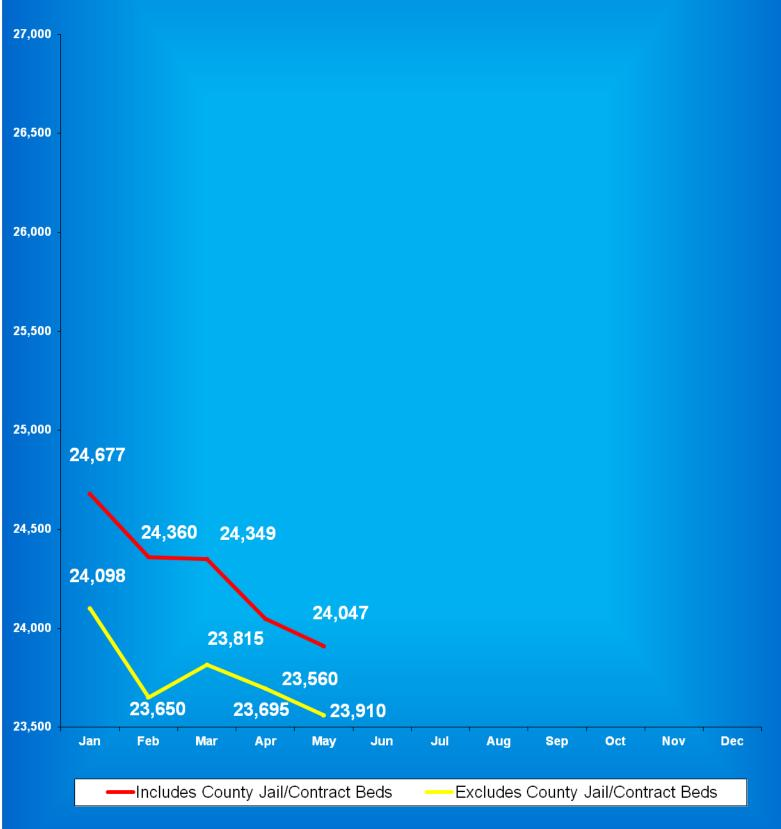


[•] Includes Offenders Held in County Jails and Contracted Beds

^{**} Other includes Safekeepers, Predispositions, Habitual Offenders, Misdemeanants, and Unknowns

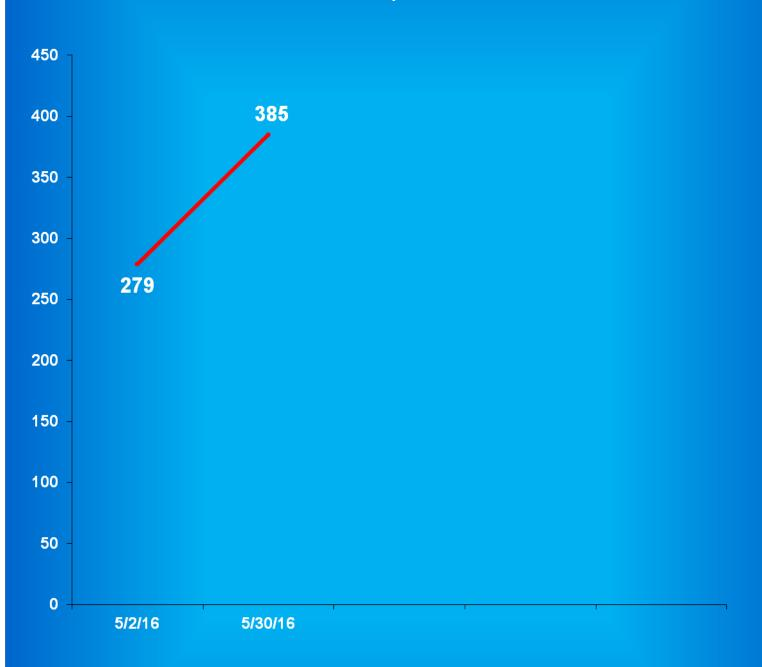
Graph E

Average Daily Adult Male Offender Populations
Calendar Year 2016



Graph F

Adult Males Held in County Jails
May 2016



- Offenders held in county jails are newly sentenced offenders with completed court documents who are awaiting transfer to a DOC facility.
- Jail counts are a dynamic number that are affected by a variety of factors, including; sentencing trends, available DOC beds, and intake process completion.



Juvenile Offender Statistics



Indiana Department Of Correction Table 13 Monthly Facility Admissions and Releases

Juvenile Offenders May 2016

	Admis	Admissions of All Juvenile Males			
New Commitment 33	Re- Commitment	Parolee Return	Return From Escape 0	Diagnostics/ Walk-Thrus	
	Relea	ases of All Juveni	le Males	D : (1) (
Discharge 58	Parol 4	e	Escape 0	Diagnostics/ Walk-Thrus 8	
	Admiss	ions of All Juveni	le Females		
New Commitment	Re- Commitment	Parolee Return	Return From Escape	Diagnostics/ Walk-Thrus	

New	Re-	Parolee Return	Return From	Diagnostics/
Commitment	Commitment		Escape	Walk-Thrus
3	1	0	0	2

	Releases of All .	Juvenile Females	
•			Diagnostics/
Discharge	Parole	Escape	Walk-Thrus
8	0	0	1

Sources:

SAS - mnthadm4_pgm_tbl13.pgm SAS - mnthext4_pgm_tbl13.pgm

Table 14

New Admissions by County of Commitment - Juveniles

May 2016

	Admiss	sion Type			Admiss	sion Type	
County	New Commits	Re Commits	Total	County	New Commits	Re Commits	Total
Adams	0	0	0	Madison	0	0	0
Allen	1	0	1	Marion	7	1	8
Bartholomew	2	0	2	Marshall	0	0	0
Benton	0	0	0	Martin	0	0	0
Blackford	0	0	0	Miami	0	0	0
Boone	0	0	0	Monroe	0	0	0
Brown	0	0	0	Montgomery	1	0	1
Carroll	0	0	0	Morgan	0	0	0
Cass	1	0	1	Newton	0	0	0
Clark	0	0	0	Noble	0	0	0
Clay	0	0	0	Ohio	0	0	0
Clinton	1	1	2	Orange	0	0	0
Crawford	1	0	1	Owen	0	0	0
Daviess	0	0	0	Parke	0	0	0
Dearborn	0	0	0	Perry	0	0	0
Decatur	0	0	0	Pike	0	0	0
DeKalb	0	0	0	Porter	0	0	0
Delaware	0	0	0	Posey	0	0	0
Dubois	0	0	0	Pulaski	0	0	0
Elkhart	2	0	2	Putnam	0	0	0
Fayette	0	0	0	Randolph	0	0	0
Floyd	0	0	0	Ripley	1	0	1
Fountain	0	0	0	Rush	0	0	0
Franklin	0	0	0	St. Joseph	1	0	1
Fulton	0	0	0	Scott	0	0	0
Gibson	0	0	0	Shelby	1	0	1
Grant	1	0	1	Spencer	0	0	0
Greene	0	0	0	Starke	0	0	0
Hamilton	0	0	0	Steuben	0	1	1
Hancock	0	0	0	Sullivan	0	0	0
Harrison	0	0	0	Switzerland	0	0	0
Hendricks	2	0	2	Tippecanoe	0	0	0
Henry	0	0	0	Tipton	0	0	0
Howard	2	0	2	Union	0	0	0
Huntington	1	0	1	Vanderburgh	2	2	4
Jackson	0	0	0	Vermillion	0	0	0
Jasper	0	0	0	Vigo	0	0	0
Jay	0	0	0	Wabash	0	0	0
Jefferson	0	0	0	Warren	0	0	0
Jennings	0	0	0	Warrick	0	0	0
Johnson	0	0	0	Washington	1	0	1
Knox	0	0	0	Wayne	1	1	2
Kosciusko	2	0	2	Wells	0	0	0
LaGrange	0	0	0	White	0	0	0
Lake	3	1	4	Whitley	0	0	0
LaPorte	1	0	1	Unknown	0	0	0
Lawrence	1	0	1	Totals	36	7	43

This data is based on most serious offense and excludes parole violations.

 $Source: Mnthadm4_pgm_tbl14.pgm$

Table 15

Monthly Releases by County of Commitment - Juveniles

May 2016

Relaese Type			•	Relaese Type			
County	Discharge	Parole	Total	County	Discharge	Parole	Total
Adams	0	0	0	Madison	0	0	0
Allen	2	0	2	Marion	11	0	11
Bartholomew	1	0	1	Marshall	0	0	0
Benton	0	0	0	Martin	0	0	0
Blackford	0	0	0	Miami	1	0	1
Boone	0	0	0	Monroe	0	0	0
Brown	0	0	0	Montgomery	1	0	1
Carroll	2	0	2	Morgan	0	0	0
Cass	1	0	1	Newton	0	0	0
Clark	0	0	0	Noble	0	0	0
Clay	0	0	0	Ohio	0	0	0
Clinton	0	0	0	Orange	0	0	0
Crawford	0	0	0	Owen	0	0	0
Daviess	0	0	0	Parke	0	0	0
Dearborn	0	0	0	Perry	0	0	0
Decatur	0	0	0	Pike	0	0	0
DeKalb	0	0	0	Porter	1	0	1
Delaware	4	0	4	Posey	0	0	0
Dubois	0	0	0	Pulaski	0	0	0
Elkhart	1	1	2	Putnam	0	0	0
Fayette	0	0	0	Randolph	0	0	0
Floyd	0	0	0	Ripley	1	0	1
Fountain	0	0	0	Rush	2	0	2
Franklin	1	0	1	St. Joseph	6	0	6
Fulton	0	0	0	Scott	0	0	0
Gibson	0	0	0	Shelby	2	0	2
Grant	0	0	0	Spencer	0	1	1
Greene	1	0	1	Starke	0	0	0
Hamilton	0	0	0	Steuben	0	0	0
Hancock	0	0	0	Sullivan	0	0	0
Harrison	0	0	0	Switzerland	1	0	1
Hendricks	2	0	2	Tippecanoe	0	0	0
Henry	0	0	0	Tipton	0	0	0
Howard	2	1	3	Union	0	0	0
Huntington	3	0	3	Vanderburgh	2	0	2
Jackson	1	0	1	Vermillion	0	0	0
Jasper	0	0	0	Vigo	2	1	3
Jay	0	0	0	Wabash	1	0	1
Jefferson	0	0	0	Warren	0	0	0
Jennings	0	0	0	Warrick	0	0	0
Johnson	1	0	1	Washington	0	0	0
Knox	0	0	0	Wayne	0	0	0
Kosciusko	1	0	1	Wells	0	0	0
LaGrange	0	0	0	White	1	0	1
Lake	9	0	9	Whitley	1	0	1
LaPorte	1	0	1	Unknown	0	0	0
Lawrence	0	0	0	Totals	66	4	70

Some discharges may be releases to County Probation - data is unable to be separated.

Diagnostics and Escapes are excluded.

Source: Mnthext4_pgm_tbl15.pgm

Total Number of Committing Offenses for Juveniles Committed to the Indiana Department of Correction

May 2016

OFFENSE (Citation Code) THE NUMBER OF OFFENSES This Month This Calendar Year **Female** LEVEL I Male **Female** Male Aggravated Battery (35-42-2-1.5) Arson (35-43-1-1) Battery (35-42-2-1) Battery by Bodily Waste (35-42-2-6) Burglary (35-43-2-1) Carjacking (35-42-5-2) Carrying Handgun w/o License (35-47-2-1) Changing, Altering, Removing, Obliterating ID of Handgun (35-47-2-18) Child Exploitation (35-42-4-4) Child in Possession of Handgun (35-47-10-5) Child Molesting (35-42-4-3) Child Seduction (35-42-4-7) Child Selling (35-46-1-4) Child Solicitation (35-42-4-6) Consumer Product Tampering (35-45-8-3) Criminal Confinement (35-42-3-3) Criminal Gang Intimidation (35-45-9-4) Criminal Gang Recruitment Criminal Deviate Conduct (35-42-4-2) Criminal Recklessness (35-42-2-2) Danger Possesion Firearm Dealing in a Sawed-Off Shotgun (35-47-5-4.1) Distribution of a Destructive Device (IC 35-47.5-5-5) Domestic Battery (35-42-2-1.3) Driving While Intoxicated Resulting in Death (9-30-5-5) False, Altering Handgun License (35-47-2-22) False Application for Handgun (35-47-2-8) Feticide (35-42-1-6) Handgun, False ID (35-47-2-17) Incest (35-46-1-3) Interference with Custody (35-42-3-4) Intimidation (35-45-2-1) Involuntary Manslaughter (35-42-1-4) Kidnapping (35-42-3-2) Murder (35-42-1-1) Neglect of a Dependent (35-46-1-4) Operation of a Machine Gun/Hurling a Bomb (35-47-5-9) Overpass Mischief (35-42-2-5) Pointing a Firearm (35-47-4-3) Possession of Firearm on School Property (35-47-9-2) Possession of a Machine Gun or Bomb (35-47-5-9) Rape (35-42-4-1) Reckless Homicide (35-42-1-5) Resisting Law Enforcement (35-44-3-3) Robbery (35-42-5-1)

LEVEL I (Cont.)

THE NUMBER OF OFFENSES

LEVEL I (Cont.)	THE NUMBER OF OFFENSES			
	This M	onth	This Calend	lar Year
	Female	Male	Female	Male
Sell, Manufacture, Possess, Purchase Explosive (35-47-5-1)	0	0	0	0
Sell, Transfer, HIV Blood (35-42-1-7)	0	0	0	0
Selling, Transferring, Giving Handgun to Under 18 (35-47-2-7)	0	0	0	0
Sexual Battery (35-42-4-8)	0	1	0	2
Sexual Misconduct (35-44-1-5)	0	0	0	0
Sexual Misconduct with a Minor (35-42-4-9)	0	0	0	0
Stalking (35-45-10-5)	0	0	0	0
Strangulation (35-42-2-9)	0	0	0	0
Unlawful Delivery of Confiscated Firearm (35-47-3-4)	0	0	0	0
Unlawful Use of Body Armor (35-47-5-13)	0	0	0	0
Unlawful Use of Stun Gun (35-47-8-5)	0	0	0	0
Vicarious Sexual Gratification (35-42-4-5)	0	0	0	0
Voluntary Manslaughter (35-42-1-3)	0	0	0	0
Sub-Total	2	19	6	126
540 IVIII	_		v	120
LEVEL II				
Assisting a Criminal (35-44-3-2)	0	0	0	1
Chinese Throwing Star (35-47-5-12)	0	0	0	0
Criminal Gang Activity (35-45-9-3)	0	0	0	1
Criminal Recklessness (35-42-2-2)	0	0	0	0
Dealing Anabolic Steroid (16-42-19-27)	0	0	0	0
Dealing in a Schedule I, II, or III Controlled	0	0	0	0
Substance (35-48-4-2)	O	O	O .	O O
Dealing in a Schedule IV Controlled Substance (35-48-4-3)	0	0	0	0
Dealing in a Schedule V Controlled Substance (35-48-4-4)	0	0	0	0
Dealing in a Substance Represented to be a	0	0	0	0
Controlled Substance (35-48-4-4.5)	O	O	O .	O O
Dealing in Cocaine or Narcotic Drug (35-48-4-1)	0	0	0	1
Dealing in Marijuana, Hash Oil, or Hashish (35-48-4-10)	0	0	0	1
Dealing Methamphetamine (35-48-4-1.1)	0	0	0	0
Delivery of Weapon to Intoxicated Person (35-47-4-1)	0	0	0	0
Escape/Failure to Return to Lawful Detention (35-44-3-5)	0	0	1	7
Interference with Custody (35-42-3-4)	0	0	0	0
Intimidation (35-45-2-1)	0	1	0	14
Knife with Automatic Blade (35-47-5-2)	0	0	0	0
Loan Sharking (35-45-7-2)	0	0	0	
	0	0	0	<u>0</u>
Maintaining a Common Nuisance (35-48-4-13)		0	0	0
Manufacture, Distribution, Possession of a Substance	0	U	U	U
Represented to be a Controlled Substance (35-48-4-4.6)	0	0	0	
Neglect of a Dependent (35-46-1-4)				0
Possession of a Controlled Substance (35-48-4-7)	0	0	0	2
Possession of a Knife on School Property (35-47-5-2.5)	0	0	0	0
Poss precursors w/intent to manufacture etc. (35-48-4-14.5)	0	0	0	0
Promoting Prostitution (35-45-4-4)	0	0	0	0
Purchase, Possession or Sale of Stun Gun (35-47-8-5)	0	0	0	0
Resisting Law Enforcement (35-44-3-3)	0	1	0	6
Rioting with a Deadly Weapon (35-45-1-2)	0	0	0	0
Sale, Possession, Use of Legend Drug (16-42-19-27)	0	0	0	0
Sexual Misconduct with a Minor (35-42-4-9)	0	0	0	0
Stalking (35-45-10-5)	0	0	0	0
Trafficking with an Inmate (35-44-3-9)	0	0	0	1
Use of Stun Gun in Commission of a Crime (35-47-8-5)	0	0	0	0
Sub-Total	0	2	1	35

THE NUMBER OF OFFENSES

	11	OF OFFENSES		
	This M	onth	This Calend	lar Year
LEVEL III	Female	Male	Female	Male
Accident/Failure to Stop (9-26-1-8)	0	0	0	0
Accident, Property Damage with Injury (9-26-1-8)	0	0	0	0
Altering or Damaging Computer (35-43-1-4)	0	0	0	0
Auto Theft, Receiving Stolen Parts (35-43-4-2.5)	0	3	1	19
Battery (35-42-2-1)	1	6	8	34
Beastiality	0	0	0	0
Bribery (35-44-1-1)	0	0	0	0
Burglary (35-43-2-1)	0	1	0	2
Check Deception (35-43-5-5)	0	0	0	0
Check Fraud (35-43-5-12)	0	0	0	0
Child Exploitation (35-42-4-4)	0	0	0	0
Controlled Substance Registration (35-48-4-14)	0	0	0	0
Conversion (35-43-4-3)	0	2	1	12
Criminal Mischief (35-43-1-2)	0	7	8	25
Criminal Recklessness (35-42-2-2)	0	0	0	1
Criminal Trespass (35-43-2-2)	0	5	0	12
Dealing in Altered Property (35-43-4-2.3)	0	0	0	0
Dealing in Marijuana, Hash Oil, or Hashish (35-48-4-10)	0	0	0	0
Dealing in Paraphernalia (35-48-4-8.5)	0	0	0	0
Dealing in a Schedule IV Controlled Substance (35-48-4-3)	0	0	0	0
Distribution of Material Harmful to Minor (35-49-3-3)	0	0	0	0
Escape/Failure to Return to Lawful Detention (35-44-3-5)	2	0	9	15
Failure to Appear (35-44-3-6)	0	0	0	0
False Reporting (35-44-2-2)	0	0	0	0
Forgery (35-43-5-2)	0	0	0	1
Fraud (35-43-5-4)	0	0	0	1
Fraud on Financial Institution (35-45-5-8)	0	0	0	0
Home Improvement Fraud (35-43-6-13)	0	0	0	0
Identity Deception (35-43-5-3.5)	0	0	0	0
Interference with Custody (35-42-3-4)	0	0	0	0
Interference with Reporting Crime (35-42-2-5)	0	0	0	0
Invasion of Privacy (35-46-1-15.1)	0	0	0	0
Kill Domestic Animal	0	1	0	1
Manufacture of Paraphernalia (35-48-4-8.1)	0	0	0	0
Nonsupport of Child (35-46-1-5)	0	0	0	0
Nonsupport of Spouse (35-46-1-6)	0	0	0	0
Obscene Performance (35-49-3-1)	0	0	0	0
Obstructing Fireman (35-44-3-8)	0	0	0	0
Obstructing Traffic (35-42-2-4)	0	0	0	0
Obstruction of Justice (35-44-3-4)	0	0	0	0
Operating Vehicle After Lifetime Forfeiture (9-30-10-17)	0	0	0	0
Operating Vehicle While Intoxicated (9-30-5-4)	0	0	0	0
Operating Vehicle While Intoxicated with Prior (9-30-5-3)	0	0	0	0
operating remote transmissional with Filor (7 50 5 5)	<u> </u>		0	

THE NUMBER OF OFFENSES

LEVEL III (Cont.)	THE NUMBER OF OFFENSES				
	This N	Ionth	This Caler	ıdar Year	
	Female	Male	Female	Male	
Patronizing a Prostitute (35-45-4-3)	0	0	0	0	
Perjury (35-44-2-1)	0	0	0	0	
Possession of Cocaine or Narcotic Drug (35-48-4-6)	0	0	0	1	
Possession of a Controlled Substance (35-48-4-7)	0	2	0	4	
Possession/Use of Legend Drug (16-42-19-13)	0	0	0	1	
Possession of Marijuana, Hash Oil, or Hashish (35-48-4-11)	0	0	0	0	
Possession of Methamphetamines (35-48-4-6.1)	0	0	0	4	
Possession of Paraphernalia (35-48-4-8.3)	0	0	0	0	
	0				
Possession of a Syringe (16-42-19-18)		0	1	2	
Professional Gambling (35-45-5-3)	0	0	0	0	
Profiting from Adoption (35-46-1-9)	0	0	0	0	
Promoting Professional Gambling (35-45-5-4)	0	0	0	0	
Promoting Prostitution (35-45-4-4)	0	0	0	0	
Prostitution (35-45-4-2)	0	0	0	0	
Public Indecency (35-45-4-1)	0	0	0	0	
Public Nudity (35-45-4-1.5)	0	0	0	0	
Railroad Mischief (35-42-2-5.5)	0	0	0	0	
Receiving Stolen Auto Parts (35-43-4-2.5)	0	0	0	0	
Receiving Stolen Property (35-43-4-2)	0	0	0	0	
Residential Entry (35-43-2-1.5)	0	2	0	4	
Resisting Law Enforcement (35-44-3-3)	0	3	3	21	
Rioting (35-45-1-2)	0	0	0	0	
Sale, Possession, Use of Legend Drug (16-42-19-27)	0	0	0	0	
Selling, Distributing, Exhibiting Obscene Material (35-49-3-1)	0	0	0	0	
Stalking (35-45-10-5)	0	0	0	0	
Theft (35-43-4-2)	1	15	6	67	
Torture or Mutilation of Animal (35-46-3-12)	0	0	0	0	
Trafficking with an Inmate (35-44-3-9)	0	0	0	0	
Unauthorized Possession of Prescription Form (35-48-4-14)	0	0	0	0	
Unauth Entry/Vehicle (35-43-4-2.7)	0	0	0	0	
Voyeurism (35-45-4-5)	0	0	0	0	
Welfare Fraud (35-43-5-7)	0	0	0	0	
Sub-Total		47	37	227	
Sub-100	aı 4	4/	31	221	
LEVEL IV					
	0	0	0	0	
Absence From Home Detention (35-38-2.5-10)	0	0	0	0	
Accident/Failure to Stop (9-26-1-8)	0	1	0	2	
Animal Cruelty (35-46-3-12)	0	0	0	0	
Assisting a Criminal (35-44-3-2)	0	0	0	0	
BEATS VERTEBR ANIMAL (35-46-3-12)	0	0	0	0	
Check Deception (35-43-5-5)	0	0	0	0	
Common Nuisance (35-48-4-13)	0	0	0	0	
Computer Trespassing (35-43-2-3)	0	0	0	0	
Counterfeiting a Driver's License (9-24-18-7)	0	0	0	0	
Counterfeiting Auto Registration (9-18-2-42)	0	0	0	0	
Curfew Violation (31-37-2-5)	0	2	0	4	
Deception (35-43-5-3)	0	0	0	0	
Deer w/ Illegal Device (14-22-6-1)	0	0	0	0	
Deer Outside Hours (14-22-6-1)	0	0	0	0	
Disorderly Conduct (35-45-1-3)	0	4	6	16	
Dissemination of Material Harmful to Minor (35-49-3-3)	0	0	0	0	
Driving While Intoxicated (9-11-2-3)	0	0	0	2	
Driving with Suspended License (9-24-19-2)	0	0	0	1	
Exploitation of Dependent/Endangered Adult (35-46-1-12)	0	0	0	0	
Failure to Appear (35-44-3-6)	0	0	0	0	
Failure to Disclose Recruitment (35-46-4-4)	0	0	0	0	
Failure to Respond to Summons (35-44-3-6.5)	0	0	0	0	
False Auto Registration (9-18-2-44)	0	0	0	0	
False Informing (35-44-2-2)	0	1	0	7	
Flag Desecration (35-45-1-4)	0	0	0	0	

(26.4)

THE NUMBER OF OFFENSES

22,221, (3,14)	This M	onth	This Calendar Year		
	Female	Male	Female	Male	
Glue Sniffing (35-46-6-2)	0	0	0	0	
Habitual Disobedience of Parent, Guardian, or	0	1	1	5	
Custodian (Incorrigible) (31-37-2-4)					
Harassment (35-45-2-2)	0	0	0	0	
Home Improvement Fraud (35-43-6-12)	0	0	0	0	
Illegal Consumption of Alcohol (7.1-5-7-7)	0	3	2	10	
Illegal Possession of Alcohol (7.1-5-7-7)	0	0	2	2	
Impairment of ID Number (35-43-7-4)	0	0	0	0	
Interference with Custody (35-42-3-4)	0	0	0	0	
Interfering with Law Enforcement Animal (35-46-3-11)	0	0	0	0	
Invasion of Privacy (35-46-1-15.1)	0	0	0	0	
Leaving Home w/o Permission of Parent, Guardian or	0	1	8	7	
Custodian (Runaway) (31-37-2-2)	Ü	•	Ü	,	
Nitrous Oxide Distribution (35-46-6-3)	0	0	0	0	
Obscene Performance (35-49-3-1)	0	0	0	0	
Obstructing Medical Emergency (35-44-3-8.5)	0	0	0	0	
Obstructing Traffic (35-42-2-4)	0	0	0	0	
Official Misconduct (35-44.1-1-1)	0	0	0	0	
Operating Vehicle While Intoxicated (9-30-5-2)	0	0	0	0	
Operating Vehicle While Intoxicated (9-30-3-2) Operating Vehicle While Intoxicated/Cntrld Sub (9-30-5-1)	0	0	0	0	
Operating Vehicle w/o License (9-24-18-1)	0	0	0	6	
Operating Vehicle w/o Proof of Financial (9-25-8-2)		0	0	0	
Operating Vehicle w/o Registration/Plates (9-18-2-43)	0	0	0	0	
Possession of Marijuana, Hash Oil, or Hashish (35-48-4-11)	0	5	2	17	
Possession of Paraphernalia (35-48-4-8.3)	0	2	3	6	
Possession of Substance Represented to be a	0	0	0	0	
Controlled Substance (35-48-4-4.6)					
Possession, Purchase, Accepting Tobacco (35-46-1-10.5)	0	0	0	0	
Probation Violation	2	13	14	150	
Public Intoxication (7.1-5-1-3)	0	0	3	4	
Receiving Unidentified Property (35-43-7-5)	0	0	0	0	
Reckless Driving (9-21-8-52)	0	0	0	1	
Refusal to Aid Officer (35-44-3-7)	0	0	0	0	
Refusal to Identify Self (34-28-5-3.5)	0	0	0	0	
Selling, Distributing, Exhibiting Obscene Material (35-49-3-1)	0	0	0	0	
Synthetic Drug	0	0	0	0	
Taking Deer/Turkey (14-22-6-1)	0	0	0	0	
Tattooing a Minor (35-42-2-7)	0	0	0	0	
Torture, Kill, Mutilate an Animal (35-46-3-12)	0	0	0	0	
Unauthorized Possession of Prescription (35-48-4-14)	0	0	0	0	
Unlawful Entry of Motor Vehicle (35-43-4-2.7)	0	1	1	3	
Unlawful Gambling (35-45-5-2)	0	0	0	0	
Unlawful Use of Railroad Right of Way (8-3-15-3)	0	0	0	0	
Vending Machine Vandalism (35-43-4-7)	0	0	0	0	
Violation of Compulsory School	0	0	0	2	
Attendence Law (Truancy) (31-37-2-3)					
Violation Home Detention	0	0	0	1	
Violation Suspended Commitment to DOC	0	0	0	4	
Voyeurism (35-45-4-5)	0	0	0	0	
Welfare Fraud (35-45-5-7)	0	0	0	0	
Sub-Total	2	34	42	250	
GRAND TOTAL NUMBER OF OFFENSES	8	102	86	638	

Source: SAS - mnthadm4_by_offense.pgm

Number of Juvenile Offenders by Most Serious Offense Committed to the Indiana Department of Correction

May 2016

MOST SERIOUS OFFENSE (Citation Code)	THE NUMBER OF JUVENILES				
	This M	onth	This Calend	lar Year	
LEVEL I	Female	Male	Female	Male	
Aggravated Battery (35-42-2-1.5)	0	0	0	1	
Arson (35-43-1-1)	0	0	0	0	
Battery (35-42-2-1)	1	1	4	7	
Battery by Bodily Waste (35-42-2-6)	0	0	0	0	
Burglary (35-43-2-1)	0	7	0	30	
Carjacking (35-42-5-2)	0	0	0	0	
Carrying Handgun w/o License (35-47-2-1)	0	0	0	4	
Changing, Altering, Removing, Obliterating ID	0	1	0	1	
of Handgun (35-47-2-18)					
Child Exploitation (35-42-4-4)	0	0	0	0	
Child in Possession of Handgun (35-47-10-5)	0	2	0	6	
Child Molesting (35-42-4-3)	0	1	0	10	
Child Seduction (35-42-4-7)	0	0	0	0	
Child Selling (35-46-1-4)	0	0	0	0	
Child Solicitation (35-42-4-6)	0	0	0	0	
Consumer Product Tampering (35-45-8-3)	0	0	0	0	
Criminal Confinement (35-42-3-3)	0	0	0	1	
Criminal Gang Intimidation (35-45-9-4)	0	0	0	0	
Criminal Gang Recruitment	0	0	0	1	
Criminal Deviate Conduct (35-42-4-2)	0	0	0	0	
Criminal Recklessness (35-42-2-2)	0	0	1	4	
Danger Possession Firearm	0	3	0	3	
Dealing in a Sawed-Off Shotgun (35-47-5-4.1)	0	0	0	0	
Distribution of a Destructive Device (IC 35-47.5-5-5)	0	0	0	0	
Domestic Battery (35-42-2-1.3)	0	0	0	0	
Driving While Intoxicated Resulting in Death (9-30-5-5)	0	0	0	0	
False, Altering Handgun License (35-47-2-22)	0	0	0	0	
False Application for Handgun (35-47-2-8)	0	0	0	0	
Feticide (35-42-1-6)	0	0	0	0	
Handgun, False Information (35-47-2-17)	0	0	0	0	
Incest (35-46-1-3)	0	0	0	0	
Interference with Custody (35-42-3-4)	0	0	0	0	
Intimidation (35-45-2-1)	0	0	0	0	
Involuntary Manslaughter (35-42-1-4)	0	0	0	0	
Kidnapping (35-42-3-2)	0	0	0	0	
Murder (35-42-1-1)	0	0	0	1	
Neglect of a Dependent (35-46-1-4)	0	0	0	0	
Operation of a Machine Gun/Hurling a Bomb (35-47-5-9)	0	0	0	0	
Overpass Mischief (35-42-2-5)	0	0	0	0	
Pointing a Firearm (35-47-4-3)	0	0	0	0	
Possession of Firearm on School Property (35-47-9-2)	0	0	0	0	
Possession of a Machine Gun or Bomb (35-47-5-9)	0	0	0	0	
Rape (35-42-4-1)	0	0	0	2	
Reckless Homicide (35-42-1-5)	0	0	0	0	
Resisting Law Enforcement (35-44-3-3)	0	0	0	0	
Robbery (35-42-5-1)	1	1	1	24	

LEVEL I (Cont.)		THE NUMBER OF JUVENILES				
EE (EE I (Cont)		This Month This Calendar Y				
	Female	Male	Female	Male		
Sell, Manufacture, Possess, Purchase Explosive (35-47-5-1)	0	0	0	0		
Sell, Transfer, HIV Blood (35-42-1-7)	0	0	0	0		
Selling, Transferring, Giving Handgun to Under 18 (35-47-2-7)	0	0	0	0		
Sexual Battery (35-42-4-8)	0	0	0	1		
	0	0	0	0		
Sexual Misconduct (35-44-1-5)						
Sexual Misconduct with a Minor (35-42-4-9)	0	0	0	0		
Stalking (35-45-10-5)	0	0	0	0		
Strangulation (35-42-2-9)	0	0	0	0		
Unlawful Delivery of Confiscated Firearm (35-47-3-4)	0	0	0	0		
Unlawful Use of Body Armor (35-47-5-13)	0	0	0	0		
Unlawful Use of Stun Gun (35-47-8-5)	0	0	0	0		
Vicarious Sexual Gratification (35-42-4-5)	0	0	0	0		
Voluntary Manslaughter (35-42-1-3)	0	0	0	0		
Sub-To	otal 2	16	6	96		
LEVEL II						
Assisting a Criminal (35-44-3-2)	0	0	0	0		
Chinese Throwing Star (35-47-5-12)	0	0	0	0		
Criminal Gang Activity (35-45-9-3)	0	0	0	0		
Criminal Recklessness (35-42-2-2)	0	0	0	0		
Dealing Anabolic Steroid (16-42-19-27)	0	0	0	0		
Dealing in a Schedule I, II, or III Controlled	0	0	0	0		
Substance (35-48-4-2)						
Dealing in a Schedule IV Controlled Substance (35-48-4-3)	0	0	0	0		
Dealing in a Schedule V Controlled Substance (35-48-4-4)	0	0	0	0		
Dealing in a Substance Represented to be a	0	0	0	0		
Controlled Substance (35-48-4-4.5)						
Dealing in Cocaine or Narcotic Drug (35-48-4-1)	0	0	0	1		
Dealing in Marijuana, Hash Oil, or Hashish (35-48-4-10)	0	0	0	0		
Dealing Methamphetamine (35-48-4-1.1)	0	0	0	0		
Delivery of Weapon to Intoxicated Person (35-47-4-1)	0	0	0	0		
Escape/Failure to Return to Lawful Detention (35-44-3-5)	0	0	1	4		
Interference with Custody (35-42-3-4)	0	0	0	0		
Intimidation (35-45-2-1)	0	0	0	11		
Knife with Automatic Blade (35-47-5-2)	0	0	0	0		
Loan Sharking (35-45-7-2)	0	0	0	0		
Maintaining a Common Nuisance (35-48-4-13)	0	0	0	1		
Manufacture, Distribution, Possession of a Substance	0	0	0	0		
Represented to be a Controlled Substance (35-48-4-4.6)		0	0			
Neglect of a Dependent (35-46-1-4)	0	0	0	0		
Possession of a Controlled Substance (35-48-4-7)	0	0	0			
				1		
Possession of a Knife on School Property (35-47-5-2.5)	0	0	0	0		
Poss precursors w/intent to manufacture etc. (35-48-4-14.5)	0	0	0	0		
Promoting Prostitution (35-45-4-4)	0	0	0	0		
Purchase, Possession or Sale of Stun Gun (35-47-8-5)	0	0	0	0		
Resisting Law Enforcement (35-44-3-3)	0	0	0	5		
Rioting with a Deadly Weapon (35-45-1-2)	0	0	0	0		
Sale, Possession, Use of Legend Drug (16-42-19-27)	0	0	0	0		
Sexual Misconduct with a Minor (35-42-4-9)	0	0	0	0		
Stalking (35-45-10-5)	0	0	0	0		
Trafficking with an Inmate (35-44-3-9)	0	0	0	1		
Use of Stun Gun in Commission of a Crime (35-47-8-5)	Λ	Ω	0	0		

(27.2)

Sub-Total

Use of Stun Gun in Commission of a Crime (35-47-8-5)

THE NUMBER OF JUVENILES

	THE NOWIDER OF JUVENIE				
	This Mo		This Calend		
LEVEL III	Female	Male	Female	Male	
Accident/Failure to Stop (9-26-1-8)	0	0	0	0	
Accident, Property Damage with Injury (9-26-1-8)	0	0	0	0	
Altering or Damaging Computer (35-43-1-4)	0	0	0	0	
Auto Theft, Receiving Stolen Parts (35-43-4-2.5)	0	3	0	11	
Battery (35-42-2-1)	1	4	7	16	
Beastiality	0	0	0	0	
Bribery (35-44-1-1)	0	0	0	0	
Burglary (35-43-2-1)	0	0	0	1	
Check Deception (35-43-5-5)	0	0	0	0	
Check Fraud (35-43-5-12)	0	0	0	0	
Child Exploitation (35-42-4-4)	0	0	0	0	
Controlled Substance Registration (35-48-4-14)	0	0	0	0	
Conversion (35-43-4-3)	0	1	1	6	
Criminal Mischief (35-43-1-2)	0	2	6	4	
Criminal Recklessness (35-42-2-2)	0	0	0	0	
Criminal Trespass (35-43-2-2)	0	0	0	6	
Dealing in Altered Property (35-43-4-2.3)	0	0	0	0	
Dealing in Marijuana, Hash Oil, or Hashish (35-48-4-10)	0	0	0	0	
Dealing in Paraphernalia (35-48-4-8.5)	0	0	0	0	
Distribution of Material Harmful to Minor (35-49-3-3)	0	0	0	0	
Escape/Failure to Return to Lawful Detention (35-44-3-5)	1	0	7	9	
Failure to Appear (35-44-3-6)	0	0	0	0	
False Reporting (35-44-2-2)	0	0	0	0	
Forgery (35-43-5-2)	0	0	0	1	
Fraud (35-43-5-4)	0	0	0	1	
Fraud on Financial Institution (35-45-5-8)	0	0	0	0	
Home Improvement Fraud (35-43-6-13)	0	0	0	0	
Identity Deception (35-43-5-3.5)	0	0	0	0	
Interference with Custody (35-42-3-4)	0	0	0	0	
Interference with Reporting Crime (35-45-2-5)	0	0	0	0	
Invasion of Privacy (35-46-1-15.1)	0	0	0	0	
Kill Domestic Animal	0	1	0	1	
Manufacture of Paraphernalia (35-48-4-8.1)	0	0	0	0	
Nonsupport of Child (35-46-1-5)	0	0	0	0	
Nonsupport of Spouse (35-46-1-6)	0	0	0	0	
Obscene Performance (35-49-3-1)	0	0	0	0	
Obstructing Fireman (35-44-3-8)	0	0	0	0	
Obstructing Traffic (35-42-2-4)	0	0	0	0	
Obstruction of Justice (35-44-3-4)	0	0	0	0	
Operating Vehicle After Lifetime Forfeiture (9-30-10-17)	0	0	0	0	
Operating Vehicle While Intoxicated (9-30-5-4)	0	0	0	0	
Operating Vehicle While Intoxicated with Prior (9-30-5-3)	0	0	0	0	
Operating vehicle with finoxicated with filor (9-30-3-3)	U	U	U	0	

THE NUMBER OF JUVENILES

	This Month		This Calendar Yea		
	Female	Male	Female	Male	
Patronizing a Prostitute (35-45-4-3)	0	0	0	0	
Perjury (35-44-2-1)	0	0	0	0	
Possession of Cocaine or Narcotic Drug (35-48-4-6)	0	0	0	1	
Possession of a Controlled Substance (35-48-4-7)	0	1	0	1	
Possession of Marijuana, Hash Oil, or Hashish (35-48-4-11)	0	0	0	0	
Possession of Methamphetamine (35-48-4-6.1)	0	0	0	2	
Possession of Paraphernalia (35-48-4-8.3)	0	0	0	0	
Possession/Use of Legend Drug (16-42-19-13)	0	0	0	0	
Possession of a Syringe (16-42-19-18)	0	0	1	0	
Professional Gambling (35-45-5-3)	0	0	0	0	
Profiting from Adoption (35-46-1-9)	0	0	0	0	
Promoting Professional Gambling (35-45-5-4)	0	0	0	0	
Promoting Prostitution (35-45-4-4)	0	0	0	0	
Prostitution (35-45-4-2)	0	0	0	0	
Public Indecency (35-45-4-1)	0	0	0	0	
Public Nudity (35-45-4-1.5)	0	0	0	0	
Railroad Mischief (35-42-2-5.5)	0	0	0	0	
Receiving Stolen Property (35-43-4-2)	0	0	0	0	
Residential Entry (35-43-2-1.5)	0	2	0	2	
Resisting Law Enforcement (35-44-3-3)	0	0	0	5	
Rioting (35-45-1-2)	0	0	0	0	
Sale, Possession, Use of Legend Drug (16-42-19-27)	0	0	0	0	
Selling, Distributing, Exhibiting Obscene Material (35-49-3-1)	0	0	0	0	
Stalking (35-45-10-5)	0	0	0	0	
Theft (35-43-4-2)	0	6	4	24	
Torture or Mutilation of Animal (35-46-3-12)	0	0	0	0	
Trafficking with an Inmate (35-44-3-9)	0	0	0	0	
Unauth Entry/Vehicle (35-43-4-2.7)	0	0	0	0	
Unauthorized Possession of Prescription Form (35-48-4-14)	0	0	0	0	
Voyeurism (35-45-4-5)	0	0	0	0	
Welfare Fraud (35-43-5-7)	0	0	0	0	
Sub-Total	2	20	26	91	
LEVEL IV					
Absence From Home Detention (35-38-2.5-10)	0	0	0	0	
Accident/Failure to Stop (9-26-1-8)	0	0	0	0	
Assisting a Criminal (35-44-3-2)	0	0	0	0	
BEATS VERTEBR ANIMAL (35-46-3-12)	0	0	0	0	
Check Deception (35-43-5-5)	0	0	0	0	
Common Nuisance (35-48-4-13)	0	0	0	0	
Computer Trespassing (35-43-2-3)	0	0	0	0	
Counterfeiting a Driver's License (9-24-18-7)	0	0	0	0	
Counterfeiting Auto Registration (9-18-2-42)	0	0	0	0	
Curfew Violation (31-37-2-5)	0	0	0	0	
Deception (35-43-5-3)	0	0	0	0	
Disorderly Conduct (35-45-1-3)	0	1	1	5	
Dissemination of Material Harmful to Minor (35-49-3-3)	0	0	0	0	
Driving with Suspended License (9-24-19-2)	0	0	0	0	
Exploitation of Dependent/Endangered Adult (35-46-1-12)	0	0	0	0	
Failure to Appear (35-44-3-6) Failure to Disclose Recruitment (35-46-4-4)	0	0	0	0	
Failure to Disclose Recruitment (35-46-4-4) Failure to Respond to Summons (35-44-3-6.5)	0	0	0	0	
False Auto Registration (9-18-2-44)	0	0	0	0	
False Informing (35-44-2-2)	0	0	0	0	
Flag Desecration (35-44-2-2)	0	0	0	0	
ing Descention (33 to 1 t)	U	U	U	0	

(27.4)

LEVEL	IV	(Cont.)	۱

THE NUMBER OF JUVENILES

,	This M	onth	This Calendar Year	
	Female	Male	Female	Male
Glue Sniffing (35-46-6-2)	0	0	0	0
Habitual Disobedience of Parent, Guardian, or	0	0	0	0
Custodian (Incorrigible) (31-37-2-4)				
Harassment (35-45-2-2)	0	0	0	0
Home Improvement Fraud (35-43-6-12)	0	0	0	0
Illegal Consumption of Alcohol (7.1-5-7-7)	0	0	0	0
Illegal Possession of Alcohol (7.1-5-7-7)	0	0	0	0
Impairment of ID Number (35-43-7-4)	0	0	0	0
Interference with Custody (35-42-3-4)	0	0	0	0
Interfering with Law Enforcement Animal (35-46-3-11)	0	0	0	0
Invasion of Privacy (35-46-1-15.1)	0	0	0	0
Leaving Home w/o Permission of Parent, Guardian or	0	0	0	0
Custodian (Runaway) (31-37-2-2)				
Nitrous Oxide Distribution (35-46-6-3)	0	0	0	0
Obscene Performance (35-49-3-1)	0	0	0	0
Obstructing Medical Emergency (35-44-3-8.5)	0	0	0	0
Obstructing Traffic (35-42-2-4)	0	0	0	0
Operating Vehicle While Intoxicated (9-30-5-2)	0	0	0	1
Operating Vehicle While Intoxicated/Cntrld Sub (9-30-5-1)	0	0	0	0
Operating Vehicle w/o License (9-24-18-1)	0	0	0	0
Operating Vehicle w/o Proof of Financial (9-25-8-2)	0	0	0	0
Operating Vehicle w/o Registration/Plates (9-18-2-43)	0	0	0	0
Possession of Marijuana, Hash Oil, or Hashish (35-48-4-11)	0	1	2	8
Possession of Paraphernalia (35-48-4-8.3)	0	0	3	0
Possession of Substance Represented to be a	0	0	0	0
Controlled Substance (35-48-4-4.6)				
Possession, Purchase, Accepting Tobacco (35-46-1-10.5)	0	0	0	0
Probation Violation	0	0	0	0
Public Intoxication (7.1-5-1-3)	0	0	0	1
Receiving Unidentified Property (35-43-7-5)	0	0	0	0
Reckless Driving (9-21-8-52)	0	0	0	1
Refusal to Aid Officer (35-44-3-7)	0	0	0	0
Refusal to Identify Self (34-28-5-3.5)	0	0	0	0
Selling, Distributing, Exhibiting Obscene Material (35-49-3-1)	0	0	0	0
Synthetic Drug	0	0	0	0
Torture, Kill, Mutilate an Animal (35-46-3-12)	0	0	0	0
Unauthorized Possession of Prescription (35-48-4-14)	0	0	0	0
Unlawful Entry of Motor Vehicle (35-43-4-2.7)	0	0	0	0
Unlawful Gambling (35-45-5-2)	0	0	0	0
Unlawful Use of Railroad Right of Way (8-3-15-3)	0	0	0	0
Vending Machine Vandalism (35-43-4-7)	0	0	0	0
Violation of Compulsory School	0	0	0	0
Attendance Law (Truancy) (31-37-2-3)	·			
Violation Home Detention	0	0	0	0
Violation Suspended Commitment to DOC	0	0	0	0
Voyeurism (35-45-4-5)	0	0	0	0
Welfare Fraud (35-45-5-7)	0	0	0	0
NO SENTENCE DATA	0	0	0	0

4

38

39

227

GRAND TOTAL NUMBER OF JUVENILES

Indiana Department of Correction
Table 18
Juvenile Female New Commitments

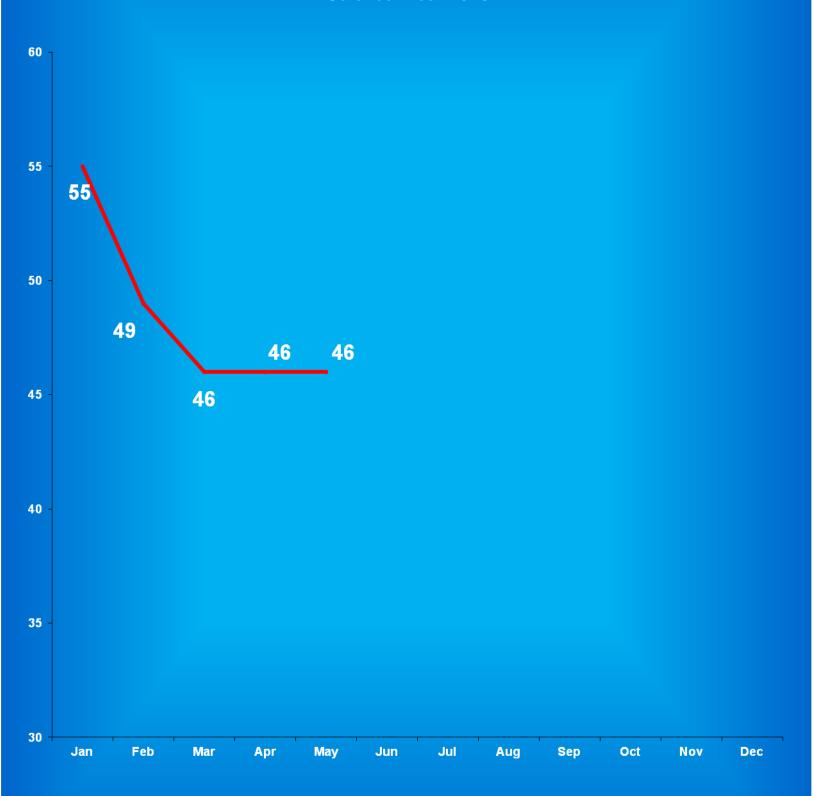
Month January	2012 10	2013 18	2014 10	2015 3	2016 6
February	13	13	9	8	10
March	15	11	7	4	11
April	12	13	15	10	9
May	14	13	11	12	4
June	9	13	8	6	
July	12	20	14	5	
August	16	23	10	10	
September	8	6	5	13	
October	18	10	8	0	
November	7	5	5	11	
December	<u>7</u>	<u>12</u>	<u>13</u>	<u>11</u>	
TOTALS	141	157	115	93	40

Source:

SAS - mnthadm4.pgm

Graph G

Average Daily Juvenile Female Offender Populations
Calendar Year 2016



Indiana Department of Correction Table 19 Juvenile Male New Commitments

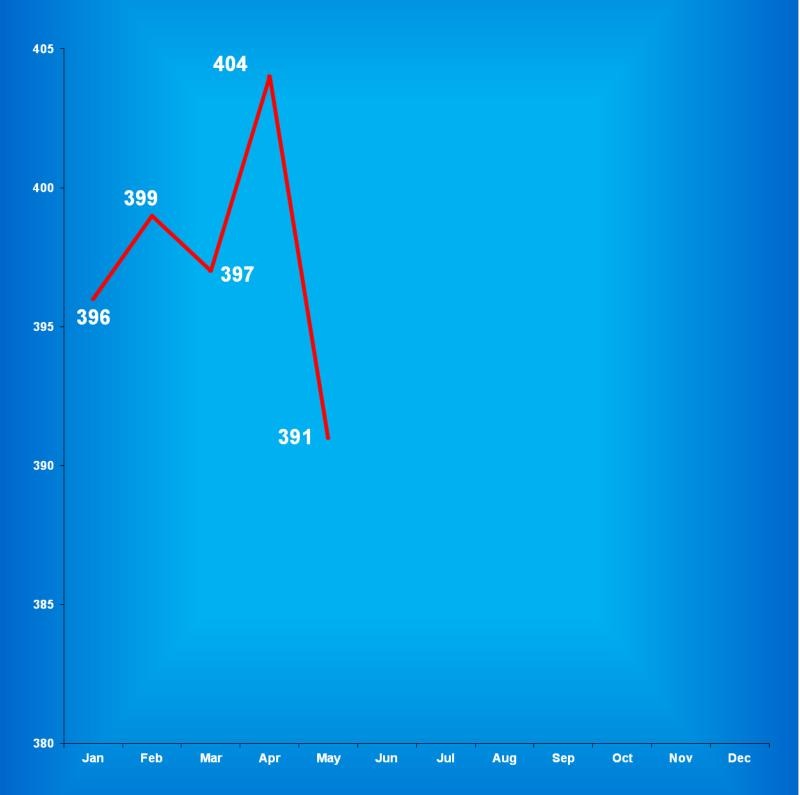
Month January	2012 63	2013 76	2014 58	2015 35	2016 39
February	71	45	46	26	40
March	75	82	30	32	69
April	56	47	53	43	33
May	69	74	47	37	44
June	77	45	55	41	39
July	48	68	46	50	
August	90	44	42	31	
September	66	31	43	42	
October	85	74	48	45	
November	47	59	40	41	
December	<u>44</u>	<u>40</u>	<u>40</u>	<u>40</u>	
TOTALS	791	685	548	463	264

Source:

SAS - mnthadm4.pgm

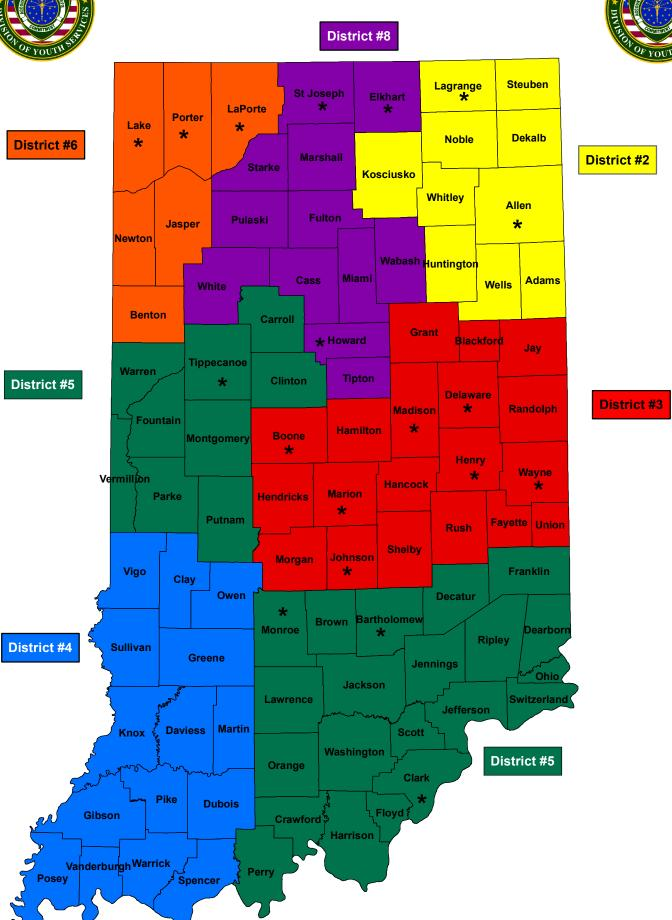
Graph H

Average Daily Juvenile Male Offender Populations
Calendar Year 2016



Juvenile Reintegration Districts





***JDAI Site**

Indiana Department of Correction Table 20 Juvenile Parole Caseload on June 01, 2016

	Indian	a Parolees	Other Ju	risdiction	
	Juvenile	Juvenile	Juvenile	Juvenile	
Juvenile Reintergration Districts	Male	Female	Male	Female	Total
Interstate Compact (RD0)*	0	0	11	1	12
				ion Breakdown as	
Juv Reintergration District 2	6	0	1	1	8
Juv Reintergration District 3	5	0	6	0	11
Juv Reintergration District 4	7	1	3	0	11
Juv Reintergration District 5	4	1	0	0	5
Juv Reintergration District 6	4	0	1	0	5
Juv Reintergration District 8	5	3	0	0	8
Total	31	5	11	1	48

Total Juvenile Parole Population on the First Day of Each Month

	Indian	diana Parolees		Parolees Other Jurisdiction		
	Juvenile	Juvenile		Juvenile	Juvenile	
Calendar Year 2016	Male	Female		Male	Female	Total
January	46	1		10	2	59
February	44	2		9	2	57
March	40	2		9	2	53
April	43	5		10	1	59
May	39	5		12	2	58
June	31	5		11	1	48

Sources: Juvenile Services

Parole Division SAS - juvparl2.pgm

^{*} Includes Indiana parolees who are serving their parole in another state, as well as offenders from other States being supervised in Indiana (Interstate Compact)

Indiana Department of Correction Indiana Government Center South, Room E334 302 W. Washington Street Indianapolis, IN 46204

Prepared by:
Josh Spear, Research Analyst
(317) 234-4417
jspear2@idoc.IN.gov

This report and previous reports may be found at:

http://www.in.gov/idoc/2376.htm





The Indiana Department of Correction advances public safety and successful re-entry through dynamic supervision, programming, and partnerships.