
Indiana Department of Correction Division of Research & Technology





Offender Population Statistical Report - April 2014 -

Bruce Lemmon, Commissioner

Indiana Department of Correction Indiana Government Center South, Room E334 302 W. Washington Street Indianapolis, IN 46204

> Prepared by: Josh Spear, Research Analyst (317) 234-4417 jspear2@idoc.in.gov

This report and previous reports may be found at:

http://www.in.gov/idoc/2376.htm



Definitions

For the purpose of this report, the following definitions apply:

<u>Admission</u> – The means by which an offender enters the custody or jurisdiction of the Indiana Department of Correction. For this report, with the exception of the return of an escapee, this does not include a return from a temporary absence.

<u>Average Daily Population</u> – The sum of the daily beginning counts for a month, divided by that month's number of daily beginning counts.

<u>Beginning Count</u> – The number of offenders physically present at the beginning of the day (ie, 0000:01 hours). <u>**Class A Felony**</u> – An offense whereby a person convicted of this felony shall be imprisoned for a fixed term of thirty years, with not more than twenty years added for aggravating circumstances, or not more than ten years subtracted for mitigating circumstances.

<u>Class B Felony</u> – An offense whereby a person convicted of this felony shall be imprisoned for a fixed term of ten years, with not more than ten years added for aggravating circumstances, or not more than four years sub-tracted for mitigating circumstances.

<u>**Class C Felony**</u> – An offense whereby a person convicted of this felony shall be imprisoned for a fixed term of four years, with not more than four years added for aggravating circumstances, or not more than two years sub-tracted for mitigating circumstances.

<u>Class D Felony</u> – An offense whereby a person convicted of this felony shall be imprisoned for a fixed term of one and one-half years, with not more than one and one-half years added for aggravating circumstances, or not more than one year subtracted for mitigating circumstances.

<u>County Jail "Back-ups" (Jail Bed Count)</u> – Those offenders who have been committed to the Indiana Department of Correction, but are housed in a county jail until they can be transferred to a Department of Correction intake facility. The county receives \$35.00 per day, per offender, to house these offenders.

Ending Count – The number of offenders physically present at the end of the day (ie, 2400:00 hours).

<u>Felon</u> – A person convicted in any jurisdiction who might have been imprisoned for more than one year. <u>Level 1 Security Classification</u> – Minimum security level. Facilities which are designated as Level 1 have the least restrictive security measures in place.

Level 2 Security Classification – Medium security level. Facilities which are designated as Level 2 have a moderate degree of security measures in place.

<u>Level 3 Security Classification</u> – Maximum security level. Facilities which are designated as Level 3 have very restrictive security measures in place.

 $\underline{\text{Misdemeanant}}$ – A person convicted in any jurisdiction who might have been imprisoned for not more than one year.

<u>Murder</u> - An offense whereby a person convicted of this felony shall be imprisoned for a fixed term of fifty-five years, with not more than ten years added for aggravating circumstances, or not more than ten years subtracted for mitigating circumstances.

<u>Operational Capacity</u> – The total bed capacity of the facility. The capacity of a facility is the number of beds authorized for safe and efficient operation of the facility.

<u>**Pre-Dispositional**</u> – An individual ordered by the Court to the Indiana Department of Correction for evaluation prior to sentencing.

<u>Recommitment</u> – When an offender returns to IDOC after having served all or some of a sentence unrelated to the current sentence.

<u>**Release**</u> – The means by which an offender leaves the custody or jurisdiction of the Indiana Department of Correction. For this report, with the exception of an escape, this does not include a temporary absence.

<u>Safekeeper</u> – An individual whom the Court has determined to be in imminent danger of serious bodily injury or death, or who represents a substantial threat to the safety of others, and whom the Court has ordered to the Indiana Department of Correction for custody and security control.

<u>Secure Confinement Units</u> – Denotes maximum control with the most restrictive security measures in place. <u>Vacancy</u> – The number of beds available for assignment.

Indiana Department of Correction Population Summary

- There were 26,778 adult male offenders (including 1,173 county jail "back-ups" and 230 in contracted beds) on May 1, 2014. This population is 2% below operational bed capacity for general population.
- There were 2,802 adult female offenders (including 166 county jail "back-ups" and 112 in contracted beds) on May 1, 2014. This population is 3% below the operational bed capacity.
- There were 370 juvenile male offenders in the Department's facilities on May 1, 2014. This population is 48% below the operational bed capacity.
- There were 44 juvenile female offenders in the Department's facilities on May 1, 2014. This population is 72% below the operational bed capacity.
- There were 8,734 adult males on parole in Indiana (8,130 Indiana parolees and 604 other jurisdiction parolees) on May 1, 2014.
- There were 1,173 adult females on parole in Indiana (1,089 Indiana parolees and 84 other jurisdiction parolees) on May 1, 2014.
- There were 1,669 adults admitted to IDOC (1,378 male and 291 female) and 1,610 adults released from IDOC (1,344 male and 266 female) in April 2014.
- There were 73 juveniles admitted to IDOC (57 male and 16 female) and 72 juveniles released from IDOC (59 male and13 female) in April 2014.

Indiana Department of Correction Human Resource Report

April 30, 2014

ADULT FACILITIES

	Total	Custody	Non-	Vacanies	Hires -	Retired -	Inter-A	Agency	C	ontract/Ven	dor
Facility	Staff*	Staff	Custody	vacanies	Rehires	Terminated	In	Out	Aramark	Health	Education
Branchville Correctional Facility	248	177	71	23	3	5	0	0	10	40	6
Chain O'Lakes Correctional Facility	27	20	7	5	1	1	0	0	4	2	0
Correctional Industrial Facility	323	257	66	46	2	5	2	2	14	31	7
Edinburgh Correctional Facility	59	44	15	9	2	1	0	0	4	3	2
Henryville Correctional Facility	39	32	7	2	2	0	0	0	4	2	0
Indiana State Prison/Lakeside	496	399	97	77	8	11	2	0	22	72	4
Indiana Women's Prison	161	109	52	31	4	2	1	0	6	24	6
Indianapolis Re-Entry Educational Fac.	108	71	37	18	3	1	0	0	4	16	7
Madison Correctional Facility	131	83	48	9	3	3	0	0	0	32	4
Miami Correctional Facility	478	373	105	79	13	8	0	0	31	43	13
New Castle Correctional Facility**	539	405	134	19	0	0	0	0	29	73	0
Pendleton Correctional Facility	463	349	114	64	2	5	2	0	24	51	4
Plainfield Correctional Facility	352	273	79	41	2	6	0	0	18	53	11
Putnamville Correctional Facility	486	370	116	40	9	8	0	0	21	47	10
Reception-Diagnostic Center	211	164	47	30	0	1	0	0	8	32	0
Rockville Correctional Facility	231	163	68	34	1	3	0	0	14	33	8
South Bend Comm. Re-Entry Center	35	25	10	4	5	1	2	2	4	2	0
STOP DOC Staff	18	0	18	1	0	0	0	0	0	0	0
STOP GEO Staff**	160	113	47	9	0	0	0	0	7	11	0
Wabash Valley Correctional Facility	587	465	122	67	0	9	2	0	36	64	10
Westville Correctional Facility	712	540	172	81	19	19	3	0	40	75	13
Total	5,864	4,432	1,432	689	79	89	14	4	300	706	105

JUVENILE FACILITIES

	Γ	Total	Custody	Non-	Vacanies	Hires -	Retired -	Inter-A	Agency	C	ontract/Ven	dor
Facility		Staff*	Staff	Custody	vacames	Rehires	Terminated	In	Out	Aramark	Health	Education
Camp Summit		50	32	18	11	0	1	0	0	4	1	3
Logansport Intake/North Central	1	161	106	55	22	1	4	1	0	8	6	3
Madison Juvenile Correctional		84	66	18	15	1	1	0	0	8	0	10
Pendleton Juvenile Correctional		260	174	86	38	4	7	0	0	11	22	4
	Total	555	378	177	86	6	13	1	0	31	29	20
						I						
Central Office***	Total	355	160	195	32	0	0	0	0	0	0	3
STATE EMPLOYEE TOT	'AL	6,075	4,452	1,623	779	85	102	15	4	0	0	0
CONTRACT EMPLOYEE TO	OTAL	1,893	518	1,375	28	0	0	0	0	331	735	128
GRAND TOTAL		7,968	4,970	2,998	807	85	102	15	4	331	735	128

* Total Active Staff does not include those on disability, suspension, or leave with pay.

** New Castle Correctional Facility and STOP are privately contracted institutions. Their hire/rehire and termination/reitre data is not provided to DOC.

*** Includes Technology Services Division, PEN Products, Staff Development and Training, and the Parole Division (counted as Custody Staff)

Note: Total staff, custody staff, non-custody staff, and vacancy data are as of the end of the month.

Hires and re-hires, retirements and terminations, intra-agency transfer in and transfer out are the total number of actions for the month.

Source: DOC Human Resource



Offender Statistics



Indiana Department of Correction Table 1 Offender Population & Vacancy Numbers, by Facility Security Level May 1, 2014

		LEVEL	1				
Adult Male			~ .				
		April	General	8	Segregation &	-	
		Ending	Population	Treatment	Infirmary	Down	Held
		Count	Vacancies	Vacancies	Vacancies	Beds	Beds
Chain O'Lakes Correctional Facility		113	21	0	0	0	2
Edinburgh Correctional Facility		293	26	0	0	0	1
Henryville Correctional Facility		167	1	0	0	0	0
Miami Correctional Facility		152	52	0	0	0	0
New Castle Level One (Contracted Beds)		203	1	0	0	0	0
Pendleton Correctional Facility		198	19	0	0	1	2
Re-Entry Educational Facility		377	34	7	0	2	0
South Bend Community Re-Entry Facility		124	17	3	0	28	0
Wabash Valley Correctional Facility		141	57	0	0	0	0
Westville Correctional Facility		<u>357</u>	<u>9</u>	<u>0</u>	<u>0</u>	<u>11</u>	<u>2</u>
	Total	2,125	237	10	0	42	7
Adult Female							
Madison Correctional Facility		614	24	0	0	0	0
Jefferson Co. Re-Entry		57	1	<u>0</u>	<u>0</u>	0	0
	Total	671	25	<u>0</u>	0	0	Ō
		LEVEL	2				
Adult Male							
Branchville Correctional Facility		1,477	0	3	4	0	1
Indiana State Prison-Outside Facility		370	11	0	0	3	1
New Castle Correctional Facility (Contracted Beds)		2,402	3	0	10	1	15
Plainfield Correctional Facility		1,683	4	0	9	0	0
Putnamville Correctional Facility		2,493	11	0	0	0	0
Short Term Offender Program (Contracted Beds)		864	0	0	0	0	4
Westville Correctional Facility		2,807	<u>8</u>	<u>10</u>	<u>18</u>	2	41
	Total	12,096	37	13	41	6	62
Adult Female							
Rockville Correctional Facility		1,230	16	6	14	0	0

(1)

Table 1 (Cont.)

LEVEL 3

		April Ending Count	General Population Vacancies	Programs & Treatment Vacancies	Segregation & Infirmary Vacancies	Down Beds	Held Beds
Correctional Industrial Facility		1,436	5	0	6	2	6
Miami Correctional Facility		2,973	8	0	2	0	1
New Castle Psychiatric Unit (Contracted Beds)		120	0	6	0	0	2
Reception-Diagnostic Center		627	<u>0</u>	<u>0</u>	<u>0</u>	28	<u>0</u>
1	Total	5,156	13	6	8	30	9
Adult Female							
Indiana Women's Prison		623	5	2	0	0	1
		LEVEL	. 4				

Adult	Mal	le
-------	-----	----

		April	General	Programs &	Segregation &		
		Ending	Population	Treatment	Infirmary	Down	Held
		Count	Vacancies	Vacancies	Vacancies	Beds	Beds
Indiana State Prison		2,001	3	27	22	4	10
New Castle Annex (Contracted Beds)		444	19	4	7	3	3
Pendleton Correctional Facility		1,533	51	15	25	93	6
Wabash Valley Correctional Facility		1,683	<u>3</u>	47	<u>34</u>	<u>6</u>	13
	Total	5,661	76	93	88	106	32

SECURE CONFINEMENT UNITS

Adult Male							
Wabash Valley Correctional Facility		181	0	0	31	3	1
Westville Control Unit		156	<u>0</u>	<u>0</u>	<u>7</u>	<u>2</u>	0
	Total	337	0	0	38	5	1

JAIL BED COUNT										
Adult Male		1,173	N/A	N/A	N/A	N/A	N/A			
Adult Female		166	N/A	N/A	N/A	N/A	N/A			
	Total	1,339								
CONTRACTED BEDS										

Adult Male							
Bartholomew Co. Re-Entry		9	16	0	0	0	0
Cass Co. Re-Entry		1	0	0	0	9	0
Clark Co. Re-Entry		5	20	0	0	0	0
Duvall Center Marion Co. Re-Entry		35	15	0	0	0	0
Elkhart Co. Re-Entry		9	4	0	0	0	0
Hendricks Co. Re-Entry		3	12	0	0	0	0
Lake Co. Re-Entry		12	8	0	0	0	0
Liberty Hall Re-Entry Facility		110	24	0	0	0	0
Tippecanoe County Re-Entry		8	12	0	0	0	0
Vanderburgh Co. Re-Entry		1	19	0	0	0	0
Vigo Co. Re-Entry		6	4	0	0	0	0
Volunteers of America - Evansville		23	7	0	0	0	0
Whitley Co. Re-Entry		8	2	<u>0</u>	<u>0</u>	<u>0</u>	0
	Total	230	143	0	0	9	0
Adult Female							
Cass Co. Re-Entry		0	0	0	0	1	0
Craine House		16	4	0	0	0	0
Elkhart Co. Re-Entry		0	7	0	0	0	0
Liberty Hall Re-Entry Facility		84	16	0	0	0	0
Volunteers of America - Evansville		12	8	0	0	0	0
Whitley Co. Re-Entry		<u>0</u>	<u>0</u>	<u>0</u>	<u>0</u>	5	0
	Total	112	35	0	0	6	0

Table 1 (Cont.)

JUVENILE OFFENDERS

Juvenile Male		April	General	Programs &	Segregation &		
		Ending Count	Population Vacancies	Treatment Vacancies	Infirmary Vacancies	Down Beds	Held Beds
Camp Summit		74	20	0	1	0	0
Logansport Juvenile Intake/Diagnostic Facility		29	0	0	7	0	0
North Central Juvenile Correctional Facility		114	59	0	0	0	1
Pendleton Juvenile Correctional Facility		<u>153</u>	<u>212</u>	<u>0</u>	<u>19</u>	<u>0</u>	7
1	Fotal	370	291	0	27	0	8
Juvenile Female							
Madison Juvenile Correctional Facility		44	113	0	15	0	0
		TOTAI	LS				
		April Ending Count	General Population Vacancies	Programs & Treatment Vacancies	Segregation & Infirmary Vacancies	Down Beds	Held Beds
GRAND TOTAL FOR ALL ADULT MALES (Includes Jail Bed Count and Contracted Beds)		26,778	506	122	175	198	111
TOTAL FOR ADULT MALES IDOC FACILITIES ONLY		25,375	363	122	175	189	111
GRAND TOTAL FOR ALL ADULT FEMALES (Includes Jail Bed Count and Contracted Beds)		2,802	81	8	14	6	1
TOTAL FOR ADULT FEMALES IDOC FACILITIES ONLY		2,524	46	8	14	0	1
TOTAL FOR JUVENILE MALES		370	291	0	27	0	8
TOTAL FOR JUVENILE FEMALES		44	113	0	15	0	0

GRAND TOTAL FOR THE DEPARTMENT (Includes Jail Bed Count and Contracted Beds)

GRAND TOTAL FOR THE DEPARTMENT (Excludes Jail Bed Count and Contracted Beds)

Sources: Planning Division Facility Body Count Report Planning Division Juvenile Daily Count Report

Operational Support Services - Vacancy Report

OIS - Jail Bed Count

(3)

29,994

28,313

991

813

130

130

231

231

204

189

120

120

Indiana Department of Correction Table 2 Operational Capacity Compared to Population, by Facility May 1, 2014

LEVEL 1

Adult Male					
	March Operational	April Operational	April Adjusted Operational	April Ending	Percent +/-
	Capacity	Capacity	Capacity*	Count	Capacity
Chain O'Lakes Correctional Facility	136	136	134	113	-16%
Edinburgh Correctional Facility	320	320	319	293	-8%
Henryville Correctional Facility	168	168	168	167	-1%
Miami Correctional Facility	204	204	204	152	-25%
New Castle Level One (Contracted Beds)	204	204	204	203	0%
Pendleton Correctional Facility	220	220	217	198	-9%
Re-Entry Educational	420	420	411	377	-8%
South Bend Community Re-Entry Facility	144	144	113	124	10%
Wabash Valley Correctional Facility	198	198	198	141	-29%
Westville Correctional Facility	379	379	366	357	-2%
Total	2,393	2,393	2,334	2,125	-9%
Adult Female					
Madison Correctional Facility	622	638	638	614	-4%
Jefferson Co. Re-Entry	46	<u>58</u>	58	57	-2%
Total	<u>40</u> 668	696	<u>696</u>	<u>671</u>	<u>-4%</u>
	LEVEL 2				
Adult Male					
Branchville Correctional Facility	1,485	1,485	1477	1,477	0%
Indiana State Prison-Outside Facility	385	385	381	370	-3%
New Castle Correctional Facility (Contracted Beds)	2,431	2,431	2405	2,402	0%
Plainfield Correctional Facility	1,696	1,696	1687	1,683	0%
Putnamville Correctional Facility	2,504	2,504	2504	2,493	0%
Short Term Offender Program (Contracted Beds)	868	868	864	864	0%
Westville Correctional Facility	2,886	2,886	2815	2,807	0%
Total	12,255	12,255	12,133	12,096	0%
Adult Female					
Rockville Correctional Facility	1,269	1,269	1249	1,230	-2%

LEVEL 3

Adult Male

	March	April	April Adjusted	April	
	Operational	Operational	Operational	Ending	Percent +/-
	Capacity	Capacity	Capacity*	Count	Capacity
Correctional Industrial Facility	1,455	1,455	1441	1,436	0%
Miami Correctional Facility	2,984	2,984	2981	2,973	0%
New Castle Psychiatric Unit (Contracted Beds)	128	128	120	120	0%
Reception-Diagnostic Center	<u>695</u>	<u>695</u>	667	627	<u>-6%</u>
Total	5,262	5,262	5,209	5,156	-1%
Adult Female					
Indiana Women's Prison	631	631	628	623	-1%
	LEVEL 4				

Adult Male

Volunteers of America - Evansville

		March Operational Capacity	April Operational Capacity	April Adjusted Operational Capacity*	April Ending Count	Percent +/- Capacity
Indiana State Prison		2,067	2,067	2012	2,001	-1%
New Castle Annex (Contracted Beds)		480	480	463	444	-4%
Pendleton Correctional Facility		1,736	1,714 👢	1584	1,533	-3%
Wabash Valley Correctional Facility		<u>1,786</u>	1,786	1686	1,683	<u>0%</u>
	Total	6,069	6,047	5,745	5,661	-1%

SECURE CONFINEMENT UNITS								
Adult Male								
Wabash Valley Correctional Facility		216	216	181	181	0%		
Westville Control Unit		165	165	156	156	0%		
	Total	381	381	337	337	0%		

JAIL BED COUNT**										
Adult Male		1,128	1,173	1,173	1,173	0%				
Adult Female		<u>177</u>	<u>166</u>	166	<u>166</u>	0%				
	Total	1,305	1,339	1,339	1,339	0%				
	CONT	FRACTED BE	EDS							
Adult Male										
Bartholomew Co. Re-Entry		25	25	25	9	-64%				
Cass Co. Re-Entry		10	10	1	1	0%				
Clark Co. Re-Entry		25	25	25	5	-80%				
Duvall Center Marion Co. Re-Entry		50	50	50	35	-30%				
Elkhart Co. Re-Entry		13	13	13	9	-31%				
Hendricks Co. Re-Entry		15	15	15	3	-80%				
Lake Co. Re-Entry		20	20	20	12	-40%				
Liberty Hall Re-Entry		135	135	134	110	-18%				
Tippecanoe County Re-Entry		20	20	20	8	-60%				
Vanderburgh Co. Re-Entry		20	20	20	1	-95%				
Vigo Co. Re-Entry		10	10	10	6	-40%				

Whitley Co. Re-Entry		<u>10</u>	<u>10</u>	<u>10</u>	8	-20%
	Total	383	383	373	230	-38%
Adult Female						
Cass Co. Re-Entry		1	1	0	0	0%
Craine House		20	20	20	16	-20%
Elkhart Co. Re-Entry		7	7	7	0	-100%
Liberty Hall Re-Entry		100	100	100	84	-16%
Volunteers of America - Evansville		20	20	20	12	-40%
Whitley Co. Re-Entry		<u>5</u>	<u>5</u>	<u>0</u>	<u>0</u>	0%
	Total	153	153	147	112	-24%

30

30

23

30

-23%

Table 2 (Cont.)

JUVENILE OFFENDERS

Juvenile Male

		April							
	March	April	Adjusted	April					
	Operational	Operational	Operational	Ending	Percent +/-				
	Capacity	Capacity	Capacity*	Count	Capacity				
Camp Summit	95	95	94	74	-21%				
Logansport Juvenile Intake/Diagnostic Facility	92	92	85	29	-66%				
North Central Juvenile Correctional Facility	174	174	173	114	-34%				
Pendleton Juvenile Correctional Facility	<u>391</u>	<u>391</u>	365	153	-58%				
Total	752	752	717	370	-48%				
Juvenile Female									
Madison Juvenile Correctional Facility	172	172	157	44	-72%				

	TOTALS				
	March Operational Capacity	April Operational Capacity	April Adjusted Operational Capacity*	April Ending Count	Percent +/- Capacity
GRAND TOTAL FOR ALL ADULT MALES (Includes Jail Bed Count and Contracted Beds)	27,871	27,894	27,304	26,778	-2%
TOTAL FOR ADULT MALES IDOC FACILITIES ONLY	26,360	26,338	25,758	25,375	-1%
GRAND TOTAL FOR ALL ADULT FEMALES (Includes Jail Bed Count and Contracted Beds)	2,898	2,915	2,886	2,802	-3%
TOTAL FOR ADULT FEMALES IDOC FACILITIES ONLY	2,568	2,596	2,573	2,524	-2%
TOTAL FOR JUVENILE MALES	752	752	717	370	-48%
TOTAL FOR JUVENILE FEMALES	172	172	157	44	-72%
GRAND TOTAL FOR THE DEPARTMENT (Includes Jail Bed Count** and Contracted Beds)	31,693	31,733	31,064	29,994	-3%
GRAND TOTAL FOR THE DEPARTMENT (Excludes Jail Bed Count and Contracted Beds)	29,852	29,858	29,205	28,313	-3%

*Adjusted Operational Capacity includes Intake Beds and excludes Down, Held, and Segregation/Infirmary Hold Beds.

**Jail Bed Counts - IDOC offender Jail Bed holding is demand-based, therefore Jail Bed Percent Capacity is always 0%. Jail Bed Operational Capacity is determined by each county's availability and fluctuates from month to month.

Sources: Planning Division Facility Body Count Report Planning Division Juvenile Daily Count Report OIS - Jail Bed Count Operational Support Services - Vacancy Report

Indiana Department of Correction Table 3

Facility Population on the First Day of Each Month (Excludes County Jail ''Back-ups'' & Contracted Beds)

	Adult	Adult	Juvenile	Juvenile	
<u>2013</u>	<u>Male</u>	Female	<u>Male</u>	Female	<u>Total</u>
January	24,828	2,299	449	48	27,624
February	24,923	2,329	462	55	27,769
March	24,969	2,344	450	59	27,822
April	25,108	2,425	471	62	28,066
May	25,165	2,417	434	54	28,070
June	25,307	2,404	453	58	28,222
July	25,270	2,426	443	56	28,195
August	25,257	2,405	442	53	28,157
September	25,406	2,435	429	58	28,328
October	25,312	2,408	387	58	28,165
November	25,233	2,395	402	53	28,083
December	25,223	2,453	402	43	28,121
	Adult	Adult	Juvenile	Juvenile	
2014	Mala	Famala	Mala	Famala	Tatal

	Auun	Auun	Juvenne	Juvenne	
<u>2014</u>	Male	Female	Male	Female	<u>Total</u>
January	25,303	2,455	377	36	28,171
February	25,208	2,418	396	41	28,063
March	25,249	2,460	415	45	28,169
April	25,138	2,461	371	40	28,010
May	25,375	2,524	370	44	28,313

Planning Division Juvenile Daily Count Report

(7)

Indiana Department of Correction Table 4 Parole Caseload on May 1, 2014

		Indiana Parolees			Other Jurisdiction				
	Adult	Adult	Juvenile	Juvenile	Adult	Adult	Juvenile	Juvenile	
Parole District	Male	Female	<u>Male</u>	Female	<u>Male</u>	Female	Male	Female	<u>Total</u>
Interstate Compact (PD0)*	549	66	5	0	604	84	11	2	1,321
					District S	upervision l	Breakdown	as follows:	
Re-Entry Parole (PD1)	586	107	3	0	39	5	2	1	743
Fort Wayne (PD2)	883	106	19	0	56	12	1	0	1,077
Indianapolis (PD3)	2,137	241	0	0	111	9	0	0	2,498
Evansville (P4A)	612	65	9	0	47	5	1	0	739
Terre Haute (P4B)	473	98	3	0	39	4	0	0	617
Bloomington (PD5)	486	67	2	1	22	4	2	0	584
Gary (PD6)	724	62	2	0	94	11	3	1	897
New Castle (PD7)	872	159	11	1	44	5	0	0	1,092
South Bend (PD8)	1,022	122	5	6	91	16	2	0	1,264
Madison (PD9)	335	62	0	0	61	13	0	0	471
Total	8,679	1,155	59	8	604	84	11	2	10,602

Total Parole Population on the First Day of Each Month

		Indiana Parolees				Other Jurisdiction			
	Adult	Adult	Juvenile	Juvenile	Adult	Adult	Juvenile	Juvenile	
<u>Calendar Year 2014</u>	Male	Female	Male	Female	Male	<u>Female</u>	Male	Female	
January	9,056	1,240	99	11	465	54	10	2	
February	9,056	1,240	64	8	607	78	10	2	
March	8,814	1,210	60	8	612	78	11	2	
April	8,810	1,195	66	8	604	83	11	2	
Лау	8,679	1,155	59	8	604	84	11	2	
une									
uly									
August									

September October

November December

December

* Includes Indiana parolees who are serving their parole in another state, as well as offenders from other States being supervised in Indiana (Interstate Compact)

Sources:

Juvenile Services Parole Division SAS - juvparl2.pgm



Adult Offender Statistics



Indiana Department of Correction Table 5 Monthly Admissions and Releases - Adult Offenders

(Includes County Jail "Back-ups" & Contracted Beds)

April 2014

ADMISSIONS	Male	Female
New Commitments	714	141
Parole Violators - New Commits	63	5
Parole Violators - Technical	150	24
Unsentenced (Safekeepers)	0	1
Return from Escape - Secure Facility	0	0
Return from Escape - Non-Secure Facility	4	2
Return from Escape - CTP Absconds	0	0
Court Supervision Violators - New Commits	132	25
Court Supervision Violators - Technical	301	92
Return from CTP - New Commits	0	0
Return from CTP - Technical	13	1
Unknown (Missing Data)	1	0
TOTAL ADMISSIONS	1,378	291
RELEASES		
Parole	679	80
Probation	380	93
Escape - Secure Facility	0	0
Walk-Away - Non-Secure Facility	10	0
Discharged	156	63
Unsentenced Discharged	0	0
Other (i.e. Death)	4	0
Community Transition Program (CTP)	115	29
CTP Absconds	0	1
Unknown (Missing Data)	0	0
TOTAL RELEASES	1,344	266

Of the 714 new commitments of male felons, 371 (52.0%) had a prior commitment. Of the 141 new commitments of female felons, 37 (26.2%) had a prior commitment.

Effective July 1, 1999, misdemeanants are to be committed to DOC only under special circumstances (IC 11-12-6)

Indiana Department of Correction Table 6 New Admissions by County of Commitment - Adult Offenders

April 2014

			F	elony I	Level						I	Felony L	evel		
County	Murder	FA	FB	FC	FD	Other*	Total	County	Murder	FA	FB	FC	FD	Other*	Total
Adams	0	0	2	0	3	0	5	Madison	0	1	16	19	27	0	63
Allen	0	3	13	18	45	0	79	Marion	7	16	66	56	124	0	269
Bartholomew	0	0	2	0	8	0	10	Marshall	0	1	3	1	4	0	9
Benton	0	0	0	0	1	0	1	Martin	0	0	0	0	0	0	0
Blackford	0	0	1	2	1	0	4	Miami	0	0	1	1	1	0	3
Boone	0	1	3	1	3	0	8	Monroe	0	0	6	6	17	0	29
Brown	0	0	2	2	0	0	4	Montgomery	0	0	3	0	6	0	9
Carroll	0	0	0	2	2	0	4	Morgan	0	3	3	9	5	0	20
Cass	1	0	3	1	1	0	6	Newton	0	0	2	0	1	0	3
Clark	0	2	6	4	5	0	17	Noble	0	0	0	4	9	0	13
Clay	0	0	1	0	3	0	4	Ohio	0	0	0	0	0	0	0
Clinton	0	1	5	4	9	0	19	Orange	0	0	1	1	1	0	3
Crawford	0	1	0	1	1	0	3	Owen	0	0	2	1	2	0	5
Daviess	1	0	3	1	1	0	6	Parke	0	0	1	1	2	0	4
Dearborn	0	1	10	6	39	0	56	Perry	0	0	2	1	6	0	9
Decatur	0	0	1	2	6	0	9	Pike	0	0	0	0	0	0	0
DeKalb	0	1	3	0	0	0	4	Porter	0	1	4	2	8	0	15
Delaware	0	2	4	2	6	0	14	Posey	0	0	1	0	1	0	2
Dubois	0	0	3	0	0	0	3	Pulaski	0	0	1	1	0	0	2
Elkhart	1	6	7	7	16	0	37	Putnam	0	0	1	1	6	0	8
Fayette	0	1	2	4	6	0	13	Randolph	0	0	0	2	0	0	2
Floyd	0	0	6	6	4	0	16	Ripley	0	1	1	0	8	0	10
Fountain	0	0	1	1	0	0	2	Rush	0	0	0	3	1	0	4
Franklin	0	0	3	0	6	0	9	St. Joseph	0	1	8	4	18	0	31
Fulton	0	0	2	1	5	0	8	Scott	0	0	2	3	16	0	21
Gibson	0	0	3	1	1	0	5	Shelby	0	3	2	2	10	0	17
Grant	0	0	5	3	13	0	21	Spencer	0	0	0	0	1	0	1
Greene	0	0	2	4	7	0	13	Starke	0	0	3	0	2	0	5
Hamilton	0	1	6	1	39	0	47	Steuben	0	0	1	4	4	0	9
Hancock	0	0	5	2	7	0	14	Sullivan	0	0	1	0	3	0	4
Harrison	0	1	2	2	2	0	7	Switzerland	0	0	1	0	0	0	1
Hendricks	0	2	6	1	17	0	26	Tippecanoe	0	3	9	11	14	0	37
Henry	0	0	9	1	5	0	15	Tipton	0	0	0	0	0	0	0
Howard	0	0	5	3	11	0	19	Union	0	0	0	0	1	0	1
Huntington	0	1	1	4	9	0	15	Vanderburgh	0	1	7	8	18	0	34
Jackson	0	0	0	1	1	0	2	Vermillion	0	0	0	0	1	0	1
Jasper	0	0	2	0	2	0	4	Vigo	0	0	2	4	3	0	9
Jay	0	0	1	0	0	0	1	Wabash	0	1	2	1	4	0	8
Jefferson	0	1	15	7	5	0	28	Warren	0	0	2	0	0	0	2
Jennings	0	0	1	0	6	0	7	Warrick	0	0	0	1	1	0	2
Johnson	0	1	7	4	20	0	32	Washington	0	0	5	3	10	0	18
Knox	0	0	0	0	4	0	4	Wayne	0	1	4	4	18	0	27
Kosciusko	0	0	3	2	6	0	11	Wells	0	0	2	1	5	0	8
LaGrange	0	0	1	1	3	0	5	White	0	0	2	0	2	0	4
Lake	1	0	11	12	8	0	32	Whitley	0	1	2	1	1	0	5
LaPorte	1	0	5	0	1	0	7	Unknown**	0	0	0	0	0	5	5
Lawrence	0	0	2	2	13	0	17	Total	12	60	344	272	712	5	1,405

Data based on Most Serious Offense and includes only New- and Recommitments.

Parole violators are not included.

*"Other" may include missing, habitual offense, contempt of court, or misdemeanor.

**"Unknown" represents offenders who were sentenced to DOC, but County of Commitment data was unavailable.

Source: Prsadm7.pgm

Indiana Department of Correction Table 7

Release Type by County of Commitment - Adult Offenders

April 2014

		Release	е Туре					Release	е Туре		
County	Parole	Probation	Discharged	СТР	Total	County	Parole	Probation	Discharged	СТР	Total
Adams	4	1	0	1	6	Madison	29	14	6	9	58
Allen	48	24	7	6	85	Marion	159	81	65	24	329
Bartholomew	10	1	3	4	18	Marshall	6	1	1	0	8
Benton	0	1	0	0	1	Martin	1	0	0	0	1
Blackford	2	5	1	1	9	Miami	4	1	1	1	7
Boone	7	1	1	0	9	Monroe	16	3	1	0	20
Brown	0	0	0	0	0	Montgomery	5	4	0	0	9
Carroll	2	2	1	0	5	Morgan	6	1	2	0	9
Cass	3	2	0	3	8	Newton	3	0	0	0	3
Clark	6	5	2	0	13	Noble	4	3	3	0	10
Clay	1	3	1	1	6	Ohio	0	4	0	0	4
Clinton	4	9	3	1	17	Orange	1	1	0	0	2
Crawford	0	1	0	1	2	Owen	3	1	0	0	4
Daviess	1	2	0	1	4	Parke	4	2	0	1	7
Dearborn	13	27	7	0	47	Perry	6	1	0	0	7
Decatur	3	3	1	2	9	Pike	1	1	1	0	3
DeKalb	4	0	1	0	5	Porter	6	4	3	1	14
Delaware	5	6	0	1	12	Posey	0	0	0	2	2
Dubois	1	1	0	0	2	Pulaski	0	0	0	0	0
Elkhart	17	22	2	9	50	Putnam	5	4	5	3	17
Fayette	8	4	0	4	16	Randolph	0	1	0	1	2
Floyd	6	10	1	0	17	Ripley	4	9	1	0	14
Fountain	0	0	0	0	0	Rush	4	1	1	0	6
Franklin	3	7	0	0	10	St. Joseph	31	17	5	10	63
Fulton	2	2	0	0	4	Scott	4	3	3	0	10
Gibson	5	-	1	0	7	Shelby	5	5	7	2	19
Grant	9	8	2	0	, 19	Spencer	2	2	0	0	4
Greene	2	2	0	0	4	Starke	3	2	0	0	5
Hamilton	21	21	14	0	56	Steuben	3	1	1	1	6
Hancock	21	3	2	5	12	Sullivan	1	2	0	0	3
Harrison	1	7	1	0	9	Switzerland	0	1	0	0	1
Hendricks	14	8	6	0	28	Tippecanoe	9	24	3	6	42
Henry	3	4	2	1	10	Tipton	2	1	0	0	3
Howard	7	9	5	6	27	Union	2	1	0	0	3
Huntington	10	8	0	0	18	Vanderburgh	33	4	11	1	49
Jackson	8	3	4	0	15	Vermillion	3	2	0	0	5
Jasper	4	2	0	0	6	Vigo	8	4	0	4	16
Jay	6	3	0	1	10	Wabash	6	4	6	2	18
Jefferson	4	3	0	1	8	Warren	0	0	0	0	0
Jennings	5	5	5	0	15	Warrick	1	2	1	3	7
Johnson	26	3	4	0	33	Washington	3	1	2	0	6
Knox	8	1	4 2	0	11	-	29	8	6	2	45
Kosciusko	9	3	2	0	13	Wayne Wells	5	8 1	0	0	43 6
		3	1	0	5	White		0	0	0	0
LaGrange Lake	1 22	6	1 2	17	5 47	Whitley	0 1	1	0	0	2
			2	2				-	0		
LaPorte Lawrence	12 7	5 3	1 0	2	20 12	<u>Unknown*</u> Total	5 7 59	0 473	0 219	1 144	6 1,595
Lawrence	/	3	0	Z	12	10181	139	4/3	219	144	1,395

This data excludes Temporary Moves, Safekeepers, Predispositions, Escapes, Deaths, releases from CTP and releases from Out of State Parole.

*"Unknown" represents offenders who were sentenced to DOC, but County of Commitment data was unavailable.

Source: prisrel7.pgm

Indiana Department of Correction Table 8 The Number of Department of Correction Offenders Held in County Jails*

May 2, 2014

	Adult	Adult		Adult	Adult	
<u>County</u>	<u>Male</u>	<u>Female</u>	<u>County</u>	<u>Male</u>	<u>Female</u>	<u>County</u>
Adams	1	3	Hendricks	19	6	Pike
Allen	50	12	Henry**	2	0	Porter
Bartholomew	7	1	Howard	15	2	Posey
Benton	3	0	Huntington	3	2	Pulaski**
Blackford**	5	0	Jackson	8	0	Putnam**
Boone	4	0	Jasper	1	1	Randolph
Brown	3	0	Jay	4	1	Ripley
Carroll	7	0	Jefferson	0	0	Rush
Cass	11	0	Jennings	7	0	St. Joseph
Clark	20	1	Johnson	16	4	Scott
Clay	7	1	Knox**	16	1	Shelby
Clinton	42	4	Kosciusko	13	1	Spencer**
Crawford**	24	1	LaGrange	19	3	Starke
Daviess	12	1	Lake	23	1	Steuben
Dearborn	36	18	LaPorte	24	4	Sullivan
Decatur	0	1	Lawrence	3	1	Switzerland
DeKalb	2	0	Madison	2	0	Tippecanoe
Delaware	19	1	Marion	80	10	Tipton
Dubois	3	0	Marshall	9	1	Union
Elkhart	68	4	Martin	0	1	Vanderburgh
Fayette	8	3	Miami	12	0	Vermillion
Floyd	15	1	Monroe	3	3	Vigo
Fountain	1	0	Montgomery	7	4	Wabash
Franklin	7	0	Morgan	19	4	Warren
Fulton	13	2	Newton	3	0	Warrick
Gibson	7	0	Noble	29	3	Washington
Grant	15	1	Ohio	0	0	Wayne
Greene	12	2	Orange**	4	0	Wells**
Hamilton	22	3	Owen	2	1	White
Hancock	9	1	Parke	7	0	Whitley
Harrison**	7	1	Perry	1	1	Total

Adult	Adult
<u>Male</u>	<u>Female</u>
8	0
11	1
12	0
0	0
15	0
1	0
14	2
3	2
65	5
4	0
14	6
1	0
0	2
4	0
1	1
0	0
56	6
0	0
3	0
25	3
1	2
24	3
6	0
0	0
16	1
12	1
50	10
13	2
20	2
3	0
1 172	166

1,173 166

* Data is based on known frequencies reported by the counties, some county data may be missing

** County Jail Substance Abuse Programs

Source: Offender Movement

Indiana Department of Correction Table 9 Community Transition Program Average Daily Populations

<u>Month</u> January	<u>2010</u> 450	<u>2011</u> 544	<u>2012</u> 483	<u>2013</u> 493	<u>2014</u> 521
February	422	530	474	475	511
March	445	495	483	511	492
April	475	506	586	510	470
May	501	520	514	509	
June	536	523	506	522	
July	577	534	520	533	
August	614	509	511	495	
September	568	497	502	513	
October	572	454	501	527	
November	578	468	498	558	
December	<u>560</u>	<u>479</u>	<u>492</u>	<u>544</u>	
YEARLY AVERAGE	525	505	506	516	498

Source: CTP Database and OIS Warmbody

Indiana Department Of Correction Table 10 Community Transition Program April 2014 Release Information

Total number of offer	nders eligible to be ro	eleased during April 2014 =	637
Felony A an	d B total =	276	
Felony C tot	tal =	227	
Felony D tot	tal =	131	
Murder =		3	
Total number of offer	nders transitioned to	counties for CTP =	156
By default (l	lack of response from	judge)	
Fe	elony A or B $=$	0	
Fe	elony C =	38	
Fe	elony D =	27	
By approval	by court order from j	udge	
Fe	elony A or B $=$	50	
Fe	elony C =	29	
Fe	elony D =	11	
Μ	lurder =	1	
		o counties then returned to DOC due to upon receipt of offender) =	0
(v
Total number of cour			327
Total number of cour	t ordered denials =	132	
	t ordered denials =		
Total number of cour Felony A or	t ordered denials =	132	
Total number of cour Felony A or Felony C =	t ordered denials =	132 131	
Total number of cour Felony A or Felony C = Felony D = Murder =	t ordered denials = B =	132 131 62 2	
Total number of cour Felony A or Felony C = Felony D = Murder = Total number of H	rt ordered denials = B = Felony A or B, or Mu	132 131 62	327
Total number of cour Felony A or Felony C = Felony D = Murder =	rt ordered denials = B = Felony A or B, or Mu	132 131 62 2	
Total number of cour Felony A or Felony C = Felony D = Murder = Total number of H from judge Total number of offer to CTP com Release Dat	T ordered denials = B = Felony A or B, or Mu e) = nders who became in nmencement date (re te, change in warran	132 131 62 2	327 67 prior le ole,
Total number of cour Felony A or Felony C = Felony D = Murder = Total number of H from judge Total number of offer to CTP com Release Dat other misce	t ordered denials = B = Felony A or B, or Mu e) = nders who became in mencement date (re te, change in warran llaneous) =	132 131 62 2 urder denials by default (no response eligible after eligibility determined but asons include change in Earliest Possibi t status, released to probation or to par	327 67 prior le
Total number of cour Felony A or Felony C = Felony D = Murder = Total number of H from judge Total number of offer to CTP com Release Dat other misce Felony A or	T ordered denials = B = Felony A or B, or Mu e) = nders who became in mencement date (re te, change in warran llaneous) = B =	132 131 62 2 wrder denials by default (no response eligible after eligibility determined but asons include change in Earliest Possibilit status, released to probation or to par 27	327 67 prior le ole,
Total number of cour Felony A or Felony C = Felony D = Murder = Total number of H from judge Total number of offer to CTP com Release Dat other misce Felony A or Felony C =	T ordered denials = B = Felony A or B, or Mu e) = nders who became in mencement date (re te, change in warrant llaneous) = B =	132 131 62 2 urder denials by default (no response eligible after eligibility determined but asons include change in Earliest Possibl t status, released to probation or to par 27 29	327 67 prior le ole,
Total number of cour Felony A or Felony C = Felony D = Murder = Total number of H from judge Total number of offer to CTP com Release Dat other misce Felony A or Felony C = Felony D =	T ordered denials = B = Felony A or B, or Mu e) = nders who became in mencement date (re te, change in warrant llaneous) = B =	132 131 62 2 urder denials by default (no response eligible after eligibility determined but asons include change in Earliest Possible t status, released to probation or to par 27 29 31	327 67 prior le ole,
Total number of cour Felony A or Felony C = Felony D = Murder = Total number of H from judge Total number of offer to CTP com Release Dat other misce Felony A or Felony C =	T ordered denials = B = Felony A or B, or Mu e) = nders who became in mencement date (re te, change in warrant llaneous) = B =	132 131 62 2 urder denials by default (no response eligible after eligibility determined but asons include change in Earliest Possibl t status, released to probation or to par 27 29	327 67 prior le ole,

Indiana Department of Correction Table 11 Total Number of Felony Offenses

Committed to the Indiana Department of Correction

April 2014

			-	r-14 EX	Cale	his enda EX
Felony Level	Primary Offense	Secondary Offense	F	M	F	LA I
Murder	Murder (35-42-1-1)	Secondary Onense	2	11	3	
Murder Total			2	11	3	
			-	r-14	Cale	
				ΞX	SI	EX
Felony Level	Primary Offense	Secondary Offense	F	М	F	
A Felony	Aiding, Inducing or Causing an Offense (35-41-2-4)	Child Molesting (35-42-4-3)	-	-	2	
		Dealing Sched I, II, or III Cntrld Sub (35-48-4-2)	1	-	1	
		Murder (35-42-1-1)	-	-	-	
		Voluntary Manslaughter (35-42-1-3)	-	-	-	
	Arson (35-43-1-1)		-	1	-	
	Attempt to Commit a Felony (35-41-5-1)	Child Molesting (35-42-4-3)	-	1	-	
		Kidnapping (35-42-3-2)	-	-	-	
		Murder (35-42-1-1)	-	-	-	
		Robbery (35-42-5-1)	-	1	-	
	Burglary (35-43-2-1)		-	4	-	
	Child Molesting (35-42-4-3)		-	32	-	
	Conspiracy (35-41-5-2)	Child Molesting (35-42-4-3)	-	-	1	
		Dealing Cocaine or Narcotic Drug (35-48-4-1)	-	-	-	
		Dealing Methamphetamine (35-48-4-1.1)	-	-	1	
		Murder (35-42-1-1)	-	-	-	
		Rape (35-42-4-1)	-	-	-	
		Robbery (35-42-5-1)	-	-	-	
	Criminal Deviate Conduct (35-42-4-2)		-	3	-	
	Dealing Cocaine or Narcotic Drug (35-48-4-1)		1	24	7	
	Dealing Methamphetamine (35-48-4-1.1)		1	3	1	
	Dealing Sched I, II, or III Cntrld Sub (35-48-4-2)		1	-	9	
	Kidnapping (35-42-3-2)		-	1	-	
	Neglect of a Dependent/Death (35-46-1-4)		-	1	1	
	Possession of Methamphetamine (35-48-4-6.1)		1	-	1	
	Rape (35-42-4-1)		-	2	-	
	Robbery (35-42-5-1)		-	3	2	
	Voluntary Manslaughter (35-42-1-3)		-	2	-	
A Felony Total			5	78	26	
			-	r-14 EX	Cale	his end EX
Felony Level	Primary Offense	Secondary Offense	F	M	F	
R Felony	Aggravated Battery (35-42-2-1 5)	Secondary Offense	r	0	2	-

Felony Level Primary Offense	Secondary Offense	F	М	F	Μ
B Felony Aggravated Battery (35-42-2-1.5)		-	9	2	16
Aiding, Inducing or Causing an Offense (35-41-2-4)	Burglary (35-43-2-1)	-	3	1	6
	Dealing Cocaine or Narcotic Drug (35-48-4-1)	-	-	-	1
	Dealing Methamphetamine (35-48-4-1.1)	-	-	1	2
	Dealing Sched I, II, or III Cntrld Sub (35-48-4-2)	-	2	-	3
	Possession Methamphetamine (35-48-4-6.1)	-	-	-	1
	Robbery (35-42-5-1)	2	-	2	2
Arson (35-43-1-1)		-	3	-	9
Attempt to Commit a Felony (35-41-5-1)	Aggravated Battery (35-42-2-1.5)	-	2	-	3
	Burglary (35-43-2-1)	-	-	-	2
	Carjacking (35-42-5-2)	-	-	-	2
	Dealing Cocaine or Narcotic Drug (35-48-4-1)	-	-	-	1
	Dealing Methamphetamine (35-48-4-1.1)	-	1	-	1
	Dealing Sched I, II, or III Cntrld Sub (35-48-4-2)	-	-	-	1
	Robbery (35-42-5-1)	-	1	-	9
Battery (35-42-2-1)		1	1	1	6
Burglary (35-43-2-1)		7	93	33	284
Carjacking (35-42-5-2)		-	1	-	7
Child Molesting (35-42-4-3)		-	13	1	43
Conspiracy (35-41-5-2)	Aggravated Battery (35-42-2-1.5)	-	-	-	1
	Arson (35-43-1-1)	-	-	-	1
	Burglary (35-43-2-1)	-	2	-	4
	Criminal Confinement (35-42-3-3)	-	1	-	2
	Dealing Cocaine or Narcotic Drug (35-48-4-1)	-	-	1	5
	Dealing Methamphetamine (35-48-4-1.1)	-	-	1	6
	Dealing Sched I, II, or III Cntrld Sub (35-48-4-2)	1	-	1	1
	Possession Methamphetamine (35-48-4-6.1)	-	-	-	1
	Rape (35-42-4-1)	-	-	-	1
	Robbery (35-42-5-1)	1	-	1	4

	Criminal Confinement (35-42-3-3)	-	10	1	44
	Criminal Deviate Conduct (35-42-4-2)	-	6	-	14
	Dealing Cocaine or Narcotic Drug (35-48-4-1)	6	40	29	180
	Dealing Methamphetamine (35-48-4-1.1)	13	48	45	198
	Dealing Sched I, II, or III Cntrld Sub (35-48-4-2)	13	34	43	103
	Dealing Sched IV Cntrld Sub (35-48-4-3)	-	4	-	8
	Dealing Sched V Cntrld Sub (35-48-4-4)	-	-	1	-
	Escape/Failure to Return (35-44-3-5)	-	1	-	4
	Felon in Possession of a Firearm (35-47-4-5)	-	16	2	67
	Incest (35-46-1-3)	-	1	-	4
	Neglect of a Dependent (35-46-1-4)	1	-	3	1
	Operating Vehicle Intoxicated/Death (9-30-5-5)	-	2	1	8
	Possession Methamphetamine (35-48-4-6.1)	1	5	8	17
	Possession of Cocaine or Narcotic Drug (35-48-4-6)	3	10	8	17
	Rape (35-42-4-1)	-	5	-	13
	Robbery (35-42-5-1)	2	43	12	174
	Security Fraud (23-19-5-1)	-	1	-	2
	Sexual Misconduct with a Minor (35-42-4-9)	-	15	3	36
	Voluntary Manslaughter (35-42-1-3)	-	-	-	2
B Felony Total		51	373	201	1317

			-	r-14	Cale	'his enda
elony Level	Primary Offense	Secondary Offense	SI F	EX M	SI F	EX N
C Felony	Aiding, Inducing or Causing an Offense (35-41-2-4)	Auto Theft, Receiving Stolen Parts (35-43-4-2.5)	F	-	г -	r
C I clony	Munic, inducing of Causing an Offense (55-41-2-4)	Battery (35-42-2-1)				
		Burglary (35-43-2-1)	-	1	1	
		Criminal Recklessness (35-42-2-2)	-	1	1	
			-	1	-	
		Dealing Marijuana, Hash Oil, or Hashish (35-48-4-10)	-	1	-	
		Escape/Failure to Return (35-44-3-5)	-	-	1	
		Fraud on Financial Institution (35-43-5-8)	-	-	-	
	Arson (35-43-1-1)		-	-	-	
	Assisting a Criminal (35-44-3-2)		1	2	2	
	Attempt to Commit a Felony (35-41-5-1)	Battery (35-42-2-1)	-	1	-	
		Burglary (35-43-2-1)	-	1	-	
		Criminal Recklessness (35-42-2-2)	-	-	-	
		Dealing Sched IV Controlled Substance (35-48-4-3)	-	-	-	
		Escape/Failure to Return (35-44-3-5)	-	-	1	
		Fraud on Financial Institution (35-43-5-8)	-	-	_	
		Possession of Controlled Substance (35-48-4-7)	_	_	_	
		Robbery (35-42-5-1)		1		
	Auto Theft, Receiving Stolen Parts (35-43-4-2.5)	Robbery (35-42-5-1)	-	4	-	
Battery (35 Battery by	· · · · · · · · · · · · · · · · · · ·		4	30	10	
			4		13	1
	Battery by Bodily Waste (35-42-2-6)		-	-	1	
	Bribery (35-44-1-1)		-	-	-	
	Burglary (35-43-2-1)		3	48	15	2
	Carrying Handgun w/o License (35-47-2-23)		1	9	1	
	Check Fraud (35-43-5-12)		-	-	-	
	Child Exploitation (35-42-4-4)		-	4	1	
	Child Molesting (35-42-4-3)		3	20	3	
	Child Solicitation (35-42-4-6)		-	-	-	
	Conspiracy (35-41-5-2)	Burglary (35-43-2-1)	-	-	-	
		Child Molesting (35-42-4-3)	-	_	1	
		Dealing Marijuana, Hash Oil, or Hashish (35-48-4-10)	_	_		
		Forgery (35-43-5-2)			1	
			-	-	1	
		Possession Methamphetamine (35-48-4-6.1)	-	-	-	
		Robbery (35-42-5-1)	-	1	-	
		Trafficking with an Inmate (35-44-3-9)	-	-	-	
	Controlled Substance Registration (35-48-4-14)		-	-	1	
	Corrupt Business Influence (35-45-6-2)		-	5	4	
	Criminal Confinement (35-42-3-3)		-	5	1	
	Criminal Recklessness (35-42-2-2)		-	3	1	
	Dangerous Possession of a Handgun (35-47-10-5)		-	-	-	
	Dealing Marijuana, Hash Oil, or Hashish (35-48-4-10)		-	-	-	
	Dealing Sched IV Controlled Substance (35-48-4-3)		1	6	3	
	Dealing/Poss. Look-Alike Subs (35-48-4-4.6)		-	1	3	
	Disarm/Attempt to Disarm an Officer (35-44.1-3-2)		-	-	_	
	Escape/Failure to Return (35-44-3-5)		-	5	6	
	FCA6		1	5	1	
	FCB6		1		1	
			-		-	
	Failure to Register as a Sex Offender (11-8-8-17)		-	7		
	Failure to Stop Accident/Death (9-26-1-8)		1	-	1	
	Firearm w/in One Mile of School (35-47-2-1)		-	6	-	
	Forgery (35-43-5-2)		13	40	61	1
	Fraud on Financial Institution (35-43-5-8)		-	2	4	
	Handgun Violation (35-47-2-7)		-	-	1	
	Incest (35-46-1-3)		-	-	1	
	Intimidation (35-45-2-1)		1	10	3	
	Neglect of a Dependent (35-46-1-4)		7	6	22	
	Non-Support of Dependent Child (35-46-1-5)			10	_	

Sexual Battery (35-42-4-8)	-	-	-	2
Security Sale Fraud (23-2-6-3)	-	-	-	2
Robbery (35-42-5-1)	2	13	9	53
Resisting Law Enforcement (35-44.1-3-1)	-	-	-	2
Reckless Homicide (35-42-1-5)	1	4	2	12
Promoting Prostitution (35-45-4-4)	-	-	-	1
Possession of Precursors (35-48-4-14.5)	3	3	7	20
Possession of Controlled Substance (35-48-4-7)	4	11	8	27
Possession of Cocaine or Narcotic Drug (35-48-4-6)	1	14	5	51
Possession Methamphetamine (35-48-4-6.1)	-	10	4	25
Possession - Syringe/Needle (16-42-19-18)	<u> </u>	-	-	1
Possession - Machine Gun or Bomb (35-47-5-8)	_	-	_	1
Possession - Destruct Device (35-47.5-5-2)	-	1	-	102
Operating Vehicle w/Lifetime Suspension (9-30-10-17)	-	28	3	102
Operating Vehicle Intoxicated/Injury (9-30-5-5)	-	6	1	4 9
Operating Vehicle Intox-Prior/Minor Passenger (9-30-5-3) Operating Vehicle Intoxicated/Death (9-30-5-5)	-	-	1	4
Obliterating Handgun I.D. (35-47-2-18)				

				r-14 EX	Cale	his enda EX
Felony Level	Primary Offense	Secondary Offense	F	М	F	Ν
D Felony	Accident/Failure to Stop-Serious Inj/Death (9-26-1-8)		-	1	-	
	Aiding, Inducing or Causing an Offense (35-41-2-4)	Check Fraud (35-43-5-12)	1	-	1	
		Domestic Battery (35-42-2-1.3)	-	1	-	
		Failure to Register as a Sex Offender (11-8-8-17)	-	-	-	
		Obstruction of Justice (35-44-3-4)	-	1	-	
		Operating Vehicle Intoxicated-Endanger (9-30-5-2)	-	-	-	
		Possession of Controlled Substance (35-48-4-7)	-	1	-	
		Residential Entry (35-43-2-1.5)	-	-	1	
		Theft, Receiving Stolen Property (35-43-4-2)	-	3	2	
	Arson (35-43-1-1)		-	1	-	
	Assisting a Criminal (35-44-3-2)		1	3	2	
	Attempt to Commit a Felony (35-41-5-1)	Auto Theft, Receiving Stolen Parts (35-43-4-2.5)	-	-		
	······································	Controlled Substance Registration (35-48-4-14)	1		1	
		Residential Entry (35-43-2-1.5)	1			
		Sexual Misconduct with a Minor (35-42-4-9)	-	-		
		Theft, Receiving Stolen Property (35-43-4-2)	-	2	1	
	Auto Theft, Receiving Stolen Parts (35-43-4-2.5)	There, Receiving Stolen Property (55-45-4-2)	2	25	7	
			2 5	23	20	
	Battery (35-42-2-1)					
	Battery by Bodily Waste (35-42-2-6)		1	3	1	
	Battery on Law Enforcement (35-42-2-1)		-	1	-	
	Burglary (35-43-2-1)		-	-	-	
	Check Deception (35-43-5-5)		-	-	-	
	Check Fraud (35-43-5-12)		1	3	4	
	Child Exploitation (35-42-4-4)		-	-	-	
	Child Pornography (35-42-4-4)		-	-	-	
	Child Seduction (35-42-4-7)		-	-	-	
	Child Solicitation (35-42-4-6)		-	1	-	
	Computer Tampering (35-43-1-4)		-	-	-	
	Conspiracy (35-41-5-2)	Auto Theft, Receiving Stolen Parts (35-43-4-2.5)	-	2	-	
		Computer Tampering (35-43-1-4)	-	-	-	
		Dealing Marijuana, Hash Oil, or Hashish (35-48-4-10)	-	-	-	
		Possession of Cocaine or Narcotic Drug (35-48-4-6)	1	-	1	
		Possession of Methamphetamine (35-48-4-6.1)	-	-	-	
		Possession of Precursors (35-48-4-14.5)	-	1	1	
		Theft, Receiving Stolen Property (35-43-4-2)	1	3	1	
	Controlled Substance Registration (35-48-4-14)		2	2	8	
	Criminal Confinement (35-42-3-3)		1	8	1	
	Criminal Gang Activity (35-45-9-3)		-	3	1	
	Criminal Mischief (35-43-1-2)		-	1	-	
	Criminal Recklessness (35-42-2-2)		2	12	7	
	Criminal Trespass (35-43-2-2)			2	2	
	Cruelty to Animals (35-46-3-12)			-	-	
	Cultivation of Marijuana (35-48-4-1)			_		
	Dealing - Sawed-Off Shotgun (35-47-5-4.1)		-	1		
			-	-	2	
	Dealing Counterfeit Substance (35-48-4-5) Dealing Marijuana, Hach Oil, or Hachich (35-48-4-10)		-			
	Dealing Marijuana, Hash Oil, or Hashish (35-48-4-10)		-	6	1	
	Dealing Sched V Controlled Substance (35-48-4-4)		-	-	-	
	Dealing Subs. Represent as Cntrld Subs. (35-48-4-4.5)		-	1	1	
	Dissemination of Matter Harmful to Minor (35-49-3-3)		-	2	1	
	Domestic Battery (35-42-2-1.3)		-	35	5	1
	Driving While Intoxicated (9-11-2-3)					

Driving While Suspended/Oper Veh HTV (9-30-10-16) Driving While Suspended/Oper Veh HTV (9-30-19-16)	5	27	21	
Driving While Suspended/Restricted (9-12-3-1)	-	-	1	
Fail to Stop Accident w/Injury (9-26-1-1)	<u> </u>	-	1	
Failure to Appear (35-44-3-6)	<u> </u>	2	2	
Failure to Register as a Sex Offender (11-8-8-17)	-	9	-	
Failure to Return to Lawful Detention (35-44-3-5)	9	29	27	
False Reporting (35-44-2-2)	-	-	1	
Forgery, Counterfeit (35-43-5-2)	1	3	3	
Fraud (35-43-5-4)	7	8	12	
Habitual Offender Substance Abuse (35-50-2-10)	-	-	1	
Home Improvement Fraud (35-43-6-12)	-	1	-	
Identity Deception (35-43-5-3.5)	1	3	14	
Illegal Possession of VIN Plate (9-18-8-15)	-	-	-	
Impersonation of a Public Servant (35-44-2-3)	-	-	-	
Income Tax Evasion (6-3-6-11)	-	1	-	
Intimidation (35-45-2-1)	-	14	2	
Invasion of Privacy (35-46-1-15.1)	2	3	5	
Legend Drug Deception (35-43-10-3)	-	-	-	
Maintaining a Common Nuisance (35-48-4-13)	14	21	32	
Manufacture Paraphernalia (35-48-4-8.1)	-	-	-	
Medicaid Fraud (35-43-5-7.1)	<u> </u>	_	1	
Money Laundering (35-45-15-5)	<u> </u>	_	-	
Moving Body from Scene of Death (36-2-14-17)	<u> </u>	_	-	
Neglect of a Dependent (35-46-1-4)	9	11	27	
Non-Support of a Child (35-46-1-5)		14	1	
Obstruction of Justice (35-44-3-4)	1	-	6	
Operating Vehicle Intox-Prior (9-30-5-3)	16	58	49	
Operating Vehicle Intoxicated-Contrild Sub (9-30-5-1)	1	5	4	
Operating Vehicle Intoxicated-Endanger (9-30-5-2)	3	16	14	
Operating Vehicle Intoxicated-Serious Injury (9-30-5-4)	2	1	6	
Perjury (35-44-2-1)		-	1	
Pointing a Firearm (35-47-4-3)	2	3	2	
Poss. of Marijuana, Hash Oil, or Hashish (35-48-4-11)	- 1	39	6	
Possession - Firearm-School Property (35-47-9-2)	-	1	-	
Possession - Syringe/Needle (16-42-19-18)	6	12	25	
Possession of Cocaine or Narcotic Drug (35-48-4-6)	10	26	36	
Possession of Controlled Substance (35-48-4-7)	20	56	83	
Possession of Controlled Substance (co 10 77)	-	-	-	
Possession of Methamp Substance Tax (6-7-3-11-B)	_	_	1	
Possession of Methamphetamine (35-48-4-6.1)	17	39	53	
Possession of Paraphernalia (35-48-4-8.3)	4	8	6	
Possession of Precursors (35-48-4-14.5)	7	20	20	
Possession of Presc/Aleg Drug (35-48-3-9)	7	- 20	- 20	
Possession/Use of Legend Drug (16-42-19-13)	- 1	4	6	
Prescription Fraud (35-43-5-1)	2	-	3	
Prostitution (35-45-4-2)	2 5	1	15	
Prostitution (35-45-4-2) Public Indecency (35-45-4-1)	5	-	2	
Residential Entry (35-43-2-1.5)	2	18	2	
Resisting Law Enforcement (35-44-3-3)	2	34	11	
Sale of Legend Drug (16-42-19-11)	2	1	11	
Sale of Legend Drug (16-42-19-11) Sexual Battery (35-42-4-8)	-	2	-	
• • • • • • • • • • • • • • • • • • • •	-	-	1	
Sexual Misconduct (35-44-1-5) Sexual Misconduct with a Minor (35-42-4-9)	-		-	
	1	1	1	
Strangulation (35-42-2-9) Synthetic ID Deception (35-43-5-3.8)	=	15	2	
Synthetic ID Deception (35-43-5-3.8) Theft, Receiving Stolen Property (35-43-4-2)	-	1	1	
	74	255	281	
Vicarious Sexual Gratification (35-42-4-5)	-	4	-	
Violation-1935 Firearms (35-47-5-4.1)	-	-	-	
Voyeurism (35-45-4-5)	-	1	-	
Welfare Fraud (35-43-5-7)	-	-	1	

D Felony Total

(15.4)

			Apr-14 Ca		Cale	'his endar EX
Felony Level	Primary Offense	Secondary Offense	F	Μ	F	Μ
Habitual Off	Habitual Offender (35-50-2-8)		-	-	-	7
	Habitual Offender Controlled Substance (35-50-2-10)		-	5	1	19
Habitual Off Total			-	5	1	26
			-	Apr-14 Cale		
			S	SEX		EX
Felony Level	Primary Offense	Secondary Offense	F	Μ	F	Μ
Grand Total			358	1709	1303	6076

Note: Offense data may not be available for all offenders at the time this table was prepared.

Only new commitments and probation violations are reported on this table.

Parole and Community Transition Program violators are excluded on this table. Source: SAS - all.citations_mso.pgm

(15.4)

Indiana Department of Correction

Table 12

Number of New Admissions by Most Serious Offense Committed to the Indiana Department of Correction

April 2014

	Primary Offense			r-14 EX	This Calendar SEX	
Felony Level		Secondary Offense	F	м	F	м
A Felony	Aiding, Inducing or Causing an Offense (35-41-2-4)	Child Molesting (35-42-4-3)	-	-	2	-
		Dealing Sched I, II, or III Cntrld Sub (35-48-4-2)	1	-	1	-
		Murder (35-42-1-1)	-	-	-	2
		Voluntary Manslaughter (35-42-1-3)	-	-	-	1
	Attempt to Commit a Felony (35-41-5-1)	Child Molesting (35-42-4-3)	-	1	-	2
		Kidnapping (35-42-3-2)	-	-	-	1
		Murder (35-42-1-1)	-	-	-	2
		Robbery (35-42-5-1)	-	1	-	1
	Burglary (35-43-2-1)		-	3	-	20
	Child Molesting (35-42-4-3)		-	20	-	45
	Conspiracy (35-41-5-2)	Child Molesting (35-42-4-3)	-	-	1	-
		Dealing Cocaine or Narcotic Drug (35-48-4-1)	-	-	-	1
		Dealing Methamphetamine (35-48-4-1.1)	-	-	1	-
		Murder (35-42-1-1)	-	-	-	1
		Robbery (35-42-5-1)	-	-	-	1
	Criminal Deviate Conduct (35-42-4-2)		-	1	-	3
	Dealing Cocaine or Narcotic Drug (35-48-4-1)		1	18	6	47
	Dealing Methamphetamine (35-48-4-1.1)		1	3	1	18
	Dealing Sched I, II, or III Cntrld Sub (35-48-4-2)		1	-	7	6
	Neglect of a Dependent/Death (35-46-1-4)		-	1	1	2
	Possession of Methamphetamine (35-48-4-6.1)		1	-	1	1
	Rape (35-42-4-1)		-	2	-	5
	Robbery (35-42-5-1)		-	3	2	9
	Voluntary Manslaughter (35-42-1-3)		-	2	-	7
A Felony Total			5	55	23	175

This Apr-14 Calendar SEX SEX Felony Level Secondary Offense Primary Offense F м F м Aggravated Battery (35-42-2-1.5) B Felony 8 2 15 Aiding, Inducing or Causing an Offense (35-41-2-4) Burglary (35-43-2-1) 3 1 5 Dealing Cocaine or Narcotic Drug (35-48-4-1) 1 Dealing Methamphetamine (35-48-4-1.1) 2 Dealing Sched I, II, or III Cntrld Sub (35-48-4-2) 2 3 Robbery (35-42-5-1) 1 1 1 Arson (35-43-1-1) 2 7 Attempt to Commit a Felony (35-41-5-1) Aggravated Battery (35-42-2-1.5) 2 3 -Burglary (35-43-2-1) --2 Carjacking (35-42-5-2) --1 Dealing Methamphetamine (35-48-4-1.1) 1 -1 Dealing Sched I, II, or III Cntrld Sub (35-48-4-2) 1 Robbery (35-42-5-1) 1 5 Battery (35-42-2-1) 1 1 1 5 Burglary (35-43-2-1) 7 75 27 224 Carjacking (35-42-5-2) 7 1 Child Molesting (35-42-4-3) 8 1 32 Conspiracy (35-41-5-2) Arson (35-43-1-1) 1 Burglary (35-43-2-1) 1 _ 2 Criminal Confinement (35-42-3-3) 1 Dealing Cocaine or Narcotic Drug (35-48-4-1) 1 3 Dealing Methamphetamine (35-48-4-1.1) 1 5 Dealing Sched I, II, or III Cntrld Sub (35-48-4-2) 1 Robbery (35-42-5-1) 1 1 3 -Criminal Confinement (35-42-3-3) 5 -14 Criminal Deviate Conduct (35-42-4-2) 4 9 Dealing Cocaine or Narcotic Drug (35-48-4-1) 5 38 27 146 Dealing Methamphetamine (35-48-4-1.1) 13 43 43 183 Dealing Sched I, II, or III Cntrld Sub (35-48-4-2) 11 27 33 86 Dealing Sched IV Cntrld Sub (35-48-4-3) 3 6 Dealing Sched V Cntrld Sub (35-48-4-4) 1 Escape/Failure to Return (35-44-3-5) 3 Felon in Possession of a Firearm (35-47-4-5) 13 1 54 Neglect of a Dependent (35-46-1-4) 1 2 1 Operating Vehicle Intoxicated/Death (9-30-5-5) 2 1 8 Possession Methamphetamine (35-48-4-6.1) 1 5 7 17 Possession of Cocaine or Narcotic Drug (35-48-4-6) 2 7 12 7 Rape (35-42-4-1) 4 11 -Robbery (35-42-5-1) 2 8 34 120

1

Security Fraud (23-19-5-1)

B Felony Total	Voluntary Manslaughter (35-42-1-3)		- 45	- 299	- 168	2
b reiony rotai			43 Apı SE	-14		iis ndar
Felony Level	Primary Offense	Secondary Offense	F	М	F	М
C Felony	Aiding, Inducing or Causing an Offense (35-41-2-4)	Auto Theft, Receiving Stolen Parts (35-43-4-2.5)	-	-	-	1
		Burglary (35-43-2-1)	-	1	1	3
		Criminal Recklessness (35-42-2-2)	-	-	-	1
		Escape/Failure to Return (35-44-3-5) Fraud on Financial Institution (35-43-5-8)	-	-	1	1
	Arson (35-43-1-1)	Frade on Financial Institution (35-45-5-6)	-	-	-	2
	Assisting a Criminal (35-44-3-2)		1	2	2	5
	Attempt to Commit a Felony (35-41-5-1)	Burglary (35-43-2-1)	-	-	-	2
		Criminal Recklessness (35-42-2-2) Dealing Sched IV Controlled Substance (35-48-4-3)	-	-	-	1 1
		Possession of Controlled Substance (35-48-4-7)	-	-	-	1
		Robbery (35-42-5-1)	-	1	-	4
	Auto Theft, Receiving Stolen Parts (35-43-4-2.5)		-	2	-	10
	Battery (35-42-2-1)		3	21	11	91
	Battery by Bodily Waste (35-42-2-6)		-	-	1	-
	Bribery (35-44-1-1)		-	-	-	1
	Burglary (35-43-2-1)		2	40	11	161
	Carrying Handgun w/o License (35-47-2-23) Check Froud (35-43-5-12)		1	8	1	29
	Check Fraud (35-43-5-12) Child Exploitation (35-42-4-4)		-	-	-	1
	Child Exploitation (35-42-4-4) Child Molesting (35-42-4-3)		- 3	1 14	1 3	2 46
	Child Solicitation (35-42-4-6)		-		-	40
	Conspiracy (35-41-5-2)	Burglary (35-43-2-1)	-	-	-	3
		Dealing Marijuana, Hash Oil, or Hashish (35-48-4-10)	-	-	-	1
		Forgery (35-43-5-2)	-	-	1	1
		Possession Methamphetamine (35-48-4-6.1)	-	-	-	1
		Robbery (35-42-5-1)	-	-	-	1
	Controlled Substance Registration (35-48-4-14)		-	-	1	1
	Corrupt Business Influence (35-45-6-2)		-	4	3	10
	Criminal Confinement (35-42-3-3)		-	3	1	15
	Criminal Recklessness (35-42-2-2)		-	1	-	14
	Dangerous Possession of a Handgun (35-47-10-5)		-	-	-	1
	Dealing Marijuana, Hash Oil, or Hashish (35-48-4-10)		-	-	-	4
	Dealing Sched IV Controlled Substance (35-48-4-3)		1	4	3 2	12 4
	Dealing/Poss. Look-Alike Subs (35-48-4-4.6) Disarm/Attempt to Disarm an Officer (35-44.1-3-2)		-	-	-	4
	Escape/Failure to Return (35-44-3-5)		-	3	5	16
	FCA6		1	-	1	-
	Failure to Register as a Sex Offender (11-8-8-17)		-	4	-	16
	Failure to Stop Accident/Death (9-26-1-8)		1	-	1	1
	Firearm w/in One Mile of School (35-47-2-1)		-	4	-	16
	Forgery (35-43-5-2)		8	23	32	90
	Fraud on Financial Institution (35-43-5-8)		-	2	3	10
	Handgun Violation (35-47-2-7)		-	-	1	4
	Incest (35-46-1-3)		-	-	1	1
	Intimidation (35-45-2-1)		1	7	1	21
	Neglect of a Dependent (35-46-1-4)		4	3	11	8
	Non-Support of Dependent Child (35-46-1-5)		-	10	-	28
	Obliterating Handgun I.D. (35-47-2-18) Operating Vehicle Intex-Prior/Minor Passenger (9-30-5-3)		-	1	1	6
	Operating Vehicle Intox-Prior/Minor Passenger (9-30-5-3) Operating Vehicle Intoxicated/Death (9-30-5-5)		-	1	-	3
	Operating Vehicle Intoxicated/Injury (9-30-5-4)		_	3	1	6
	Operating Vehicle w/Lifetime Suspension (9-30-10-17)		1	24	3	91
	Possession - Destruct Device (35-47.5-5-2)		-	1	-	1
	Possession - Machine Gun or Bomb (35-47-5-8)		-	-	-	1
	Possession - Syringe/Needle (16-42-19-18)		-	-	-	1
	Possession Methamphetamine (35-48-4-6.1)		-	7	4	20
	Possession of Cocaine or Narcotic Drug (35-48-4-6)		1	11	2	37
	Possession of Controlled Substance (35-48-4-7)		1	6	3	18
	Possession of Precursors (35-48-4-14.5)		3	2	7	7
	Promoting Prostitution (35-45-4-4)		-	-	-	1
	Reckless Homicide (35-42-1-5) Resisting Law Enforcement (25-44-1-3-1)		1	2	2	7
	Resisting Law Enforcement (35-44.1-3-1) Bobbowy (35-42-5-1)		-	-	-	1
	Robbery (35-42-5-1) Sevuel Bottery (35-42-4-8)		1	10	6	40
	Sexual Battery (35-42-4-8) Sexual Misconduct with a Minor (35-42-4-9)		-	-	-	2
	Sexual Misconduct with a Minor (35-42-4-9) Stalking (35-45-10-5)		-	5	-	20 3
	Stalking (35-45-10-5) Theft Receiving Stolen Property (35-43-4-2)		-	-	-	3 2
	Theft, Receiving Stolen Property (35-43-4-2) Trafficking with an Inmate (35-44-3-9)		4	-	1 6	2 5
						-
	Welfare Fraud (35-43-5-7)		1	-	4	

			•	r-14 EX	Cal S
Felony Level	Primary Offense	Secondary Offense	F	М	F
D Felony	Accident/Failure to Stop-Serious Inj/Death (9-26-1-8) Aiding, Inducing or Causing an Offense (35-41-2-4)	Check Fraud (35-43-5-12)	-	1	- 1
	mang, matching of Outshing an Offense (op 11 2 1)	Failure to Register as a Sex Offender (11-8-8-17)	-	-	-
		Operating Vehicle Intoxicated-Endanger (9-30-5-2)	-	-	-
		Residential Entry (35-43-2-1.5)	-	-	-
		Theft, Receiving Stolen Property (35-43-4-2)	-	3	2
	Arson (35-43-1-1)		-	1	-
	Assisting a Criminal (35-44-3-2)	Anto Theft Dessiring Stelen Dante (25.42.4.2.5)	1	1	2
	Attempt to Commit a Felony (35-41-5-1)	Auto Theft, Receiving Stolen Parts (35-43-4-2.5) Controlled Substance Registration (35-48-4-14)	1	-	1
		Residential Entry (35-43-2-1.5)	1	-	
		Sexual Misconduct with a Minor (35-42-4-9)	-	_	_
		Theft, Receiving Stolen Property (35-43-4-2)	-	2	-
	Auto Theft, Receiving Stolen Parts (35-43-4-2.5)		1	20	6
	Battery (35-42-2-1)		5	14	16
	Battery by Bodily Waste (35-42-2-6)		1	3	1
	Battery on Law Enforcement (35-42-2-1)		-	1	-
	Burglary (35-43-2-1)		-	-	-
	Check Fraud (35-43-5-12)		1	-	3
	Child Exploitation (35-42-4-4)		-	-	-
	Child Solicitation (35-42-4-6)		-	1	-
	Computer Tampering (35-43-1-4) Conspiracy (35-41-5-2)	Auto Theft, Receiving Stolen Parts (35-43-4-2.5)	-	1	-
	Conspiracy (55-41-5-2)	Dealing Marijuana, Hash Oil, or Hashish (35-48-4-10)	_	-	-
		Possession of Precursors (35-48-4-14.5)	-	1	-
		Theft, Receiving Stolen Property (35-43-4-2)	1	3	1
	Controlled Substance Registration (35-48-4-14)		1	1	5
	Criminal Confinement (35-42-3-3)		1	3	1
	Criminal Gang Activity (35-45-9-3)		-	-	1
	Criminal Mischief (35-43-1-2)		-	1	-
	Criminal Recklessness (35-42-2-2)		2	6	6
	Criminal Trespass (35-43-2-2)		-	1	2
	Cultivation of Marijuana (35-48-4-1) Dealing - Sawed-Off Shotgun (35-47-5-4.1)		-	1	-
	Dealing Counterfeit Substance (35-48-4-5)		-	-	2
	Dealing Marijuana, Hash Oil, or Hashish (35-48-4-10)		-	3	1
	Dealing Subs. Represent as Cntrld Subs. (35-48-4-4.5)		-	1	1
	Dissemination of Matter Harmful to Minor (35-49-3-3)		-	2	-
	Domestic Battery (35-42-2-1.3)		-	23	5
	Driving While Intoxicated (9-11-2-3)		-	-	-
	Driving While Suspended/Oper Veh HTV (9-30-10-16)		3	17	15
	Driving While Suspended/Oper Veh HTV (9-30-19-16)		-	-	-
	Failure to Register as a Sex Offender (11-8-8-17) Failure to Return to Lawful Detention (35-44-3-5)		- 5	6 12	- 15
	False Reporting (35-44-2-2)		3	-	15
	Forgery, Counterfeit (35-43-5-2)		1	3	2
	Fraud (35-43-5-4)		3	5	4
	Habitual Offender Substance Abuse (35-50-2-10)		-	-	1
	Home Improvement Fraud (35-43-6-12)		-	1	-
	Identity Deception (35-43-5-3.5)		1	2	8
	Impersonation of a Public Servant (35-44-2-3)		-	-	-
	Income Tax Evasion (6-3-6-11)		-	1	-
	Intimidation (35-45-2-1)		-	8	2
	Invasion of Privacy (35-46-1-15.1)		2	2	4
	Legend Drug Deception (35-43-10-3) Maintaining a Common Nuisance (35-48-4-13)		7	10	15
	Neglect of a Dependent (35-46-1-4)		3	3	8
	Non-Support of a Child (35-46-1-5)		-	11	1
	Obstruction of Justice (35-44-3-4)		1	-	4
	Operating Vehicle Intox-Prior (9-30-5-3)		13	44	40
	Operating Vehicle Intoxicated-Contrlld Sub (9-30-5-1)		1	3	4
	Operating Vehicle Intoxicated-Endanger (9-30-5-2)		2	11	12
	Operating Vehicle Intoxicated-Serious Injury (9-30-5-4)		1	-	5
	Perjury (35-44-2-1)		-	-	1
	Pointing a Firearm (35-47-4-3) Page of Marijuana Hach Oil or Hachich (35-48-4-11)		1	2	1
	Poss. of Marijuana, Hash Oil, or Hashish (35-48-4-11) Possession - Firearm-School Property (35-47-9-2)		-	28 1	5
	Possession - Syringe/Needle (16-42-19-18)		3	6	10
	Possession of Cocaine or Narcotic Drug (35-48-4-6)		9	13	24
	Possession of Controlled Substance (35-48-4-7)		14	26	51
	Possession of Methamp Subst Tax (6-7-3-11-B)		-	-	1
	Possession of Methamphetamine (35-48-4-6.1)		13	25	40
					_
	Possession of Paraphernalia (35-48-4-8.3)		3	5	5
	Possession of Paraphernalia (35-48-4-8.3) Possession of Precursors (35-48-4-14.5) Possession of Presc/Aleg Drug (35-48-3-9)		3 5	5 10	5 12

	Prescription Fraud (35-43-5-1)		2 -	3 -
	Prostitution (35-45-4-2)		3 1	9 1
	Public Indecency (35-45-4-1)		1 -	2 1
	Residential Entry (35-43-2-1.5)		1 11	5 32
	Resisting Law Enforcement (35-44-3-3)		- 18	3 65
	Sale of Legend Drug (16-42-19-11)		- 1	- 1
	Sexual Battery (35-42-4-8)		- 1	1 9
	Sexual Misconduct (35-44-1-5)			- 1
	Sexual Misconduct with a Minor (35-42-4-9)		1 -	1 2
	Strangulation (35-42-2-9)		- 8	2 38
	Synthetic ID Deception (35-43-5-3.8)			1 2
	Theft, Receiving Stolen Property (35-43-4-2)		50 153	190 524
	Vicarious Sexual Gratification (35-42-4-5)		- 1	- 2
	Violation-1935 Firearms (35-47-5-4.1)			- 1
	Voyeurism (35-45-4-5)		- 1	- 4
D Felony Total			165 547	569 192
			Apr-14	This Calendar
			SEX	SEX
Felony Level	Primary Offense	Secondary Offense	F M	F M
Habitual Off	Habitual Offender (35-50-2-8)			- 1
Habitual Off Total				- 1
			Apr-14	This Calendar
			SEX	SEX
Felony Level	Primary Offense	Secondary Offense	F M	F M
Murder (35-42-1-1)	Murder (35-42-1-1)		2 10	3 34
Murder Total			2 10	3 34
			Mar-14	This Calendar
			SEX	SEX
Felony Level Grand Total	Primary Offense	Secondary Offense	SEX F M 257 1143	SEX F M 902 408

Note: Offense data may not be available for all offenders at the time this table was prepared. Only new commitments and probation violations are reported on this table.

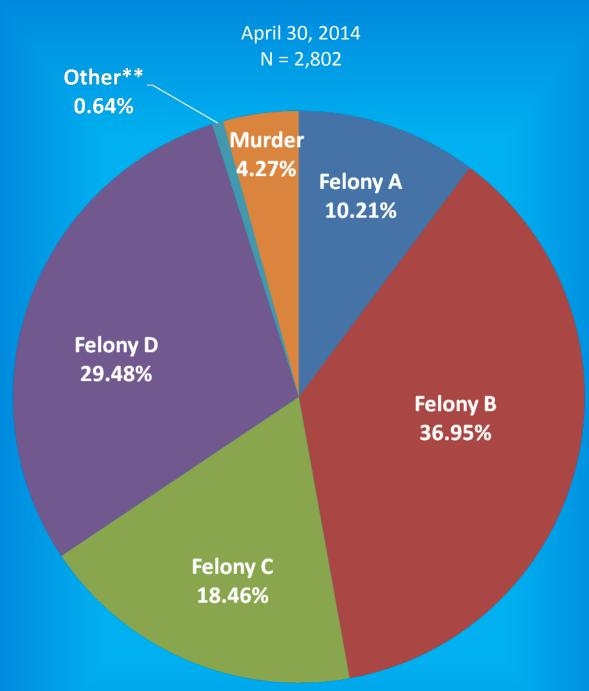
Parole and Community Transition Program violators are excluded on this table.

Source: SAS - all.citations_mso.pgm

(16.4)

Indiana Department of Correction

Graph A Female Population by Most Serious Offense Felony Level*

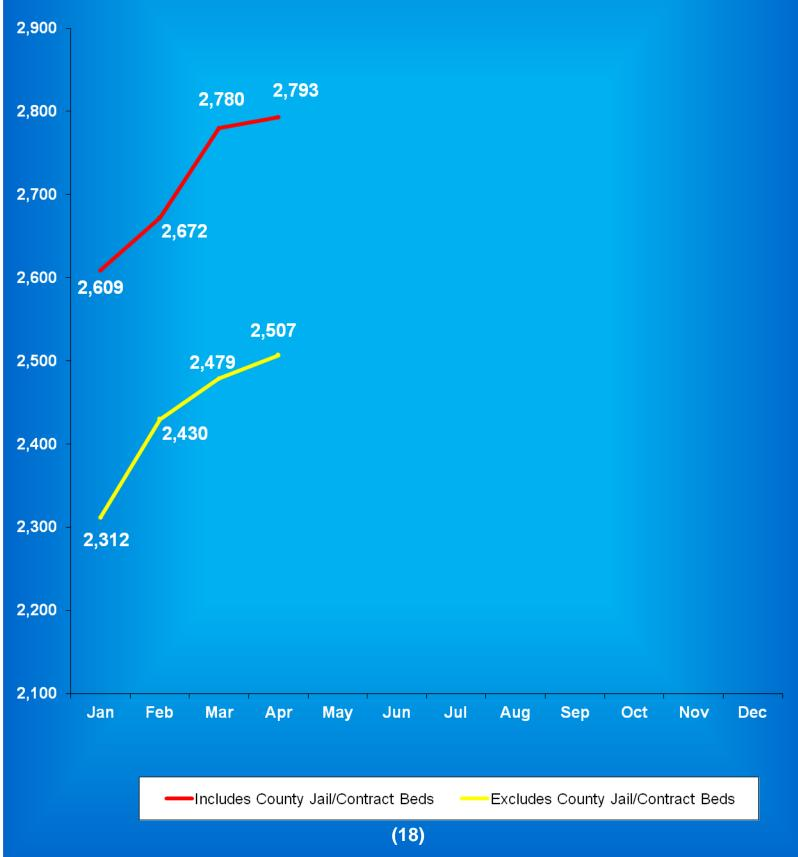


Includes Offenders Held in County Jails and Contracted Beds

** Other includes Safekeepers, Predispositions, Habitual Offenders, Misdemeanants, and Unknowns

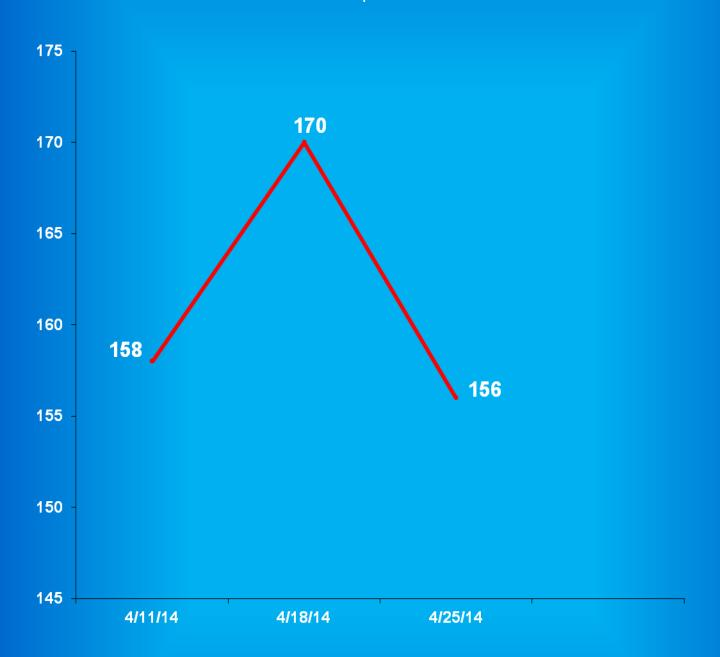
Indiana Department of Correction Graph B

Average Daily Adult Female Offender Populations Calendar Year 2014



Indiana Department of Correction Graph C

Adult Females Held in County Jails April 2014



- Offenders held in county jails are newly sentenced offenders with completed court documents who are awaiting transfer to a DOC facility.

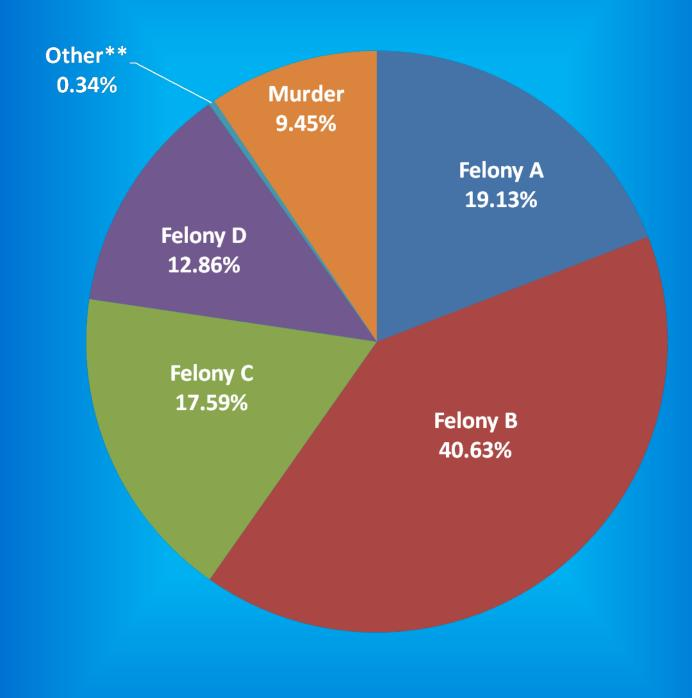
- Jail counts are a dynamic number that are affected by a variety of factors, including; sentencing trends, available DOC beds, and intake process completion.

(19)

Indiana Department of Correction

Graph D Male Population by Most Serious Offense Felony Level*

> April 30, 2014 N = 26,778



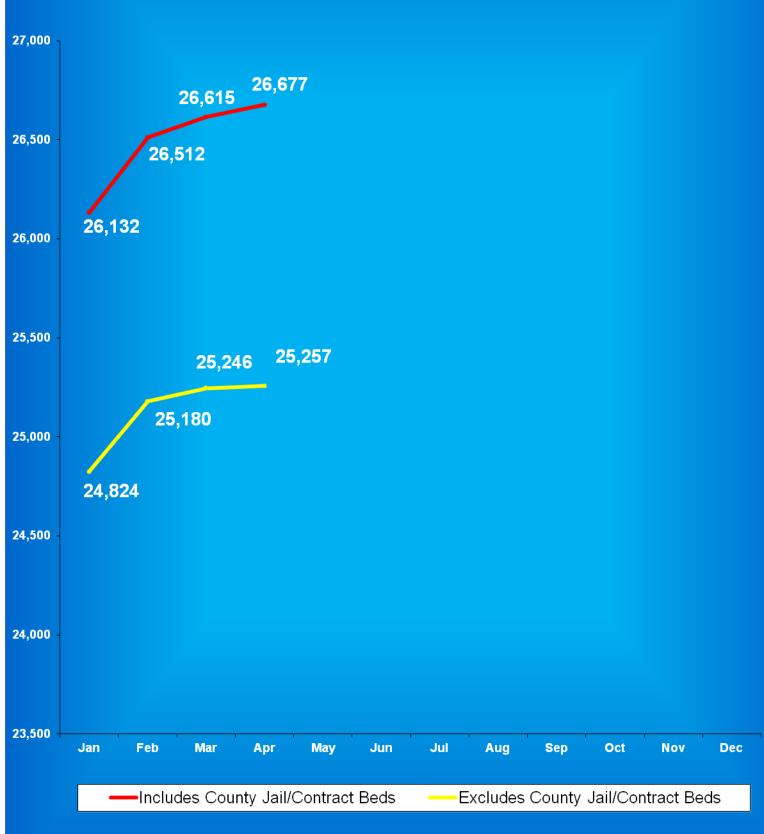
• Includes Offenders Held in County Jails and Contracted Beds

** Other includes Safekeepers, Predispositions, Habitual Offenders, Misdemeanants, and Unknowns

(20)

Indiana Department of Correction Graph E

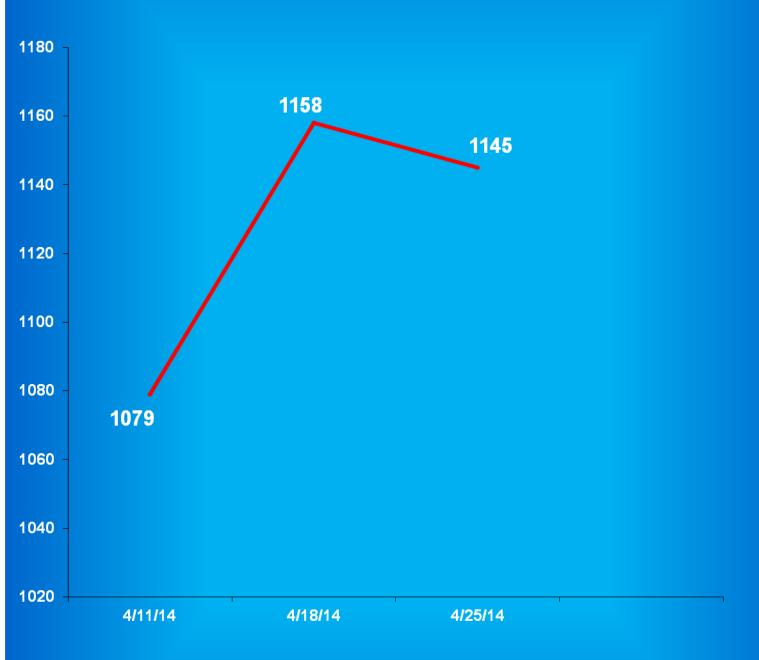
Average Daily Adult Male Offender Populations Calendar Year 2014



(21)

Indiana Department of Correction Graph F

Adult Males Held in County Jails April 2014



- Offenders held in county jails are newly sentenced offenders with completed court documents who are awaiting transfer to a DOC facility.

- Jail counts are a dynamic number that are affected by a variety of factors, including; sentencing trends, available DOC beds, and intake process completion.

(22)

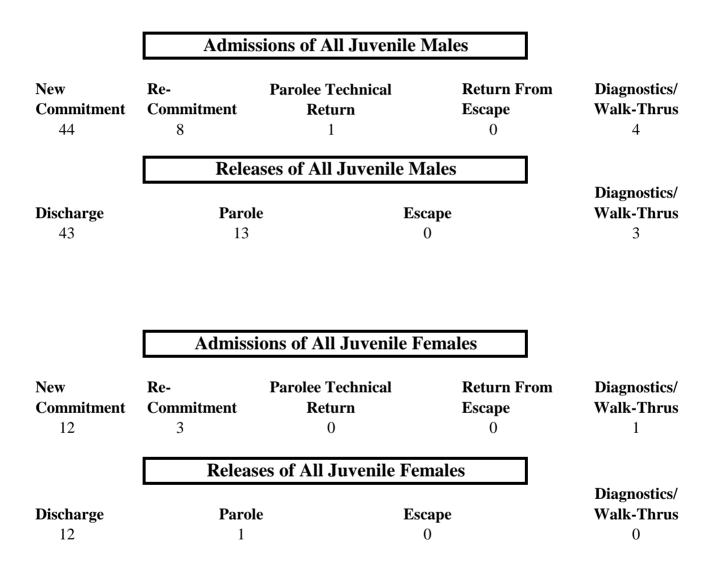


Juvenile Offender Statistics



Indiana Department Of Correction Table 13 Monthly Facility Admissions and Releases

Juvenile Offenders April 2014



Indiana Department of Correction

Table 14

New Admissions by County of Commitment - Juveniles

April 2014

Admission Type			•		Admission Type				
County	New Commits	Re Commits	Total	County	New Commits	Re Commits	Total		
Adams	0	0	0	Madison	1	0	1		
Allen	7	2	9	Marion	7	1	8		
Bartholomew	0	0	0	Marshall	0	0	0		
Benton	1	0	1	Martin	0	0	0		
Blackford	0	0	0	Miami	0	0	0		
Boone	0	0	0	Monroe	0	0	0		
Brown	0	0	0	Montgomery	0	0	0		
Carroll	0	0	0	Morgan	0	0	0		
Cass	0	0	0	Newton	0	0	0		
Clark	3	0	3	Noble	1	0	1		
Clay	0	0	0	Ohio	0	0	0		
Clinton	0	1	1	Orange	0	0	0		
Crawford	0	0	0	Owen	0	0	0		
Daviess	0	0	0	Parke	0	0	0		
Dearborn	0	0	0	Perry	1	0	1		
Decatur	0	0	0	Pike	0	0	0		
DeKalb	0	0	0	Porter	1	1	2		
Delaware	1	0	1	Posey	0	0	0		
Dubois	0	0	0	Pulaski	0	0	0		
Elkhart	3	0	3	Putnam	0	0	0		
Fayette	0	0	0	Randolph	0	0	0		
Floyd	0	0	0	Ripley	1	0	1		
Fountain	0	0	0	Rush	0	0	0		
Franklin	0	0	0	St. Joseph	1	2	3		
Fulton	0	0	0	Scott	0	0	0		
Gibson	1	0	1	Shelby	3	0	3		
Grant	1	0	1	Spencer	1	0	1		
Greene	0	0	0	Starke	0	0	0		
Hamilton	0	0	0	Steuben	1	0	1		
Hancock	0	0	0	Sullivan	0	0	0		
Harrison	0	0	0	Switzerland	0	0	0		
Hendricks	2	1	3	Tippecanoe	0	0	0		
Henry	0	0	0	Tipton	0	0	0		
Howard	0	0	0	Union	0	0	0		
Huntington	0	0	0	Vanderburgh	4	1	5		
Jackson	0	0	0	Vermillion	0	0	0		
Jasper	0	0	0	Vigo	1	0	1		
Jay	0	0	0	Wabash	1	0	1		
Jefferson	0	0	0	Warren	0	0	0		
Jennings	0	0	0	Warrick	0	1	1		
Johnson	0	0	0	Washington	0	0	0		
Knox	0	0	0	Wayne	0	0	0		
Kosciusko	3	0	3	Wells	1	0	1		
LaGrange	1	0	1	White	0	0	0		
Lake	7	1	8	Whitley	0	0	0		
LaPorte	1	0	1	Unknown	0	0	0		
Lawrence	0	1	1	Total	56	12	68		

This data is based on most serious offense and excludes parole violations.

Source: Mnthadm4_pgm_tbl14.pgm

Indiana Department of Correction

Table 15

Monthly Releases by County of Commitment - Juveniles

April 2014

	Relaese	Туре			Relaese Type		
County	Discharge	Parole	Total	County	Discharge	Parole	Total
Adams	0	0	0	Madison	0	0	0
Allen	4	2	6	Marion	7	1	8
Bartholomew	0	0	0	Marshall	3	0	3
Benton	0	0	0	Martin	0	0	0
Blackford	1	0	1	Miami	1	0	1
Boone	0	0	0	Monroe	0	1	1
Brown	0	0	0	Montgomery	0	0	0
Carroll	0	0	0	Morgan	1	2	3
Cass	0	0	0	Newton	0	0	0
Clark	0	0	0	Noble	0	0	0
Clay	0	1	1	Ohio	0	0	0
Clinton	1	0	1	Orange	0	0	0
Crawford	0	0	0	Owen	0	0	0
Daviess	0	0	0	Parke	0	0	0
Dearborn	1	0	1	Perry	0	0	0
Decatur	0	0	0	Pike	0	0	0
DeKalb	0	0	0	Porter	1	0	1
Delaware	2	0	2	Posey	0	0	0
Dubois	0	0	0	Pulaski	0	0	0
Elkhart	3	0	3	Putnam	0	0	0
Fayette	0	0	0	Randolph	0	0	0
Floyd	0	0	0	Ripley	0	0	0
Fountain	0	0	0	Rush	0	0	0
Franklin	0	0	0	St. Joseph	8	1	9
Fulton	0	0	0	Scott	0	0	0
Gibson	0	0	0	Shelby	0	0	0
Grant	0	0	0	Spencer	0	0	0
Greene	0	0	0	Starke	0	0	0
Hamilton	2	0	2	Steuben	0	1	1
Hancock	1	0	1	Sullivan	0	0	0
Harrison	0	0	0	Switzerland	0	0	0
Hendricks	1	0	1	Tippecanoe	0	1	1
Henry	0	0	0	Tipton	0	0	0
Howard	0	0	0	Union	0	0	0
Huntington	1	1	2	Vanderburgh	3	1	4
Jackson	0	0	0	Vermillion	0	0	0
Jasper	0	0	0	Vigo	1	0	1
Jay	0	0	0	Wabash	0	0	0
Jefferson	0	0	0	Warren	1	0	1
Jennings	0	0	0	Warrick	0	0	0
Johnson	1	1	2	Washington	0	0	0
Knox	0	0	0	Wayne	0	0	0
Kosciusko	3	0	3	Wells	0	0	0
LaGrange	0	0	0	White	0	0	0
Lake	5	0	5	Whitley	1	0	1
LaPorte	1	0	1	Unknown	0	0	0
Lawrence	1	1	2	Total	55	14	69
	-						

Some discharges may be releases to County Probation - data is unable to be separated.

Diagnostics and Escapes are excluded.

Source: Mnthext4_pgm_tbl15.pgm

Indiana Department of Correction Table 16 Total Number of Committing Offenses for Juveniles Committed to the Indiana Department of Correction

April 2014

OFFENSE (Citation Code)	THE NUMBER OF OFFENSES				
	This M	onth	This Calendar Yea		
LEVEL I	Female	Male	Female	Male	
Aggravated Battery (35-42-2-1.5)	0	0	0	1	
Arson (35-43-1-1)	0	3	1	5	
Battery (35-42-2-1)	0	2	0	6	
Battery by Bodily Waste (35-42-2-6)	0	0	1	0	
Burglary (35-43-2-1)	0	0	0	0	
Carjacking (35-42-5-2)	0	0	0	0	
Carrying Handgun w/o License (35-47-2-1)	0	3	0	11	
Changing, Altering, Removing, Obliterating ID	0	1	0	2	
of Handgun (35-47-2-18)					
Child Exploitation (35-42-4-4)	0	0	0	0	
Child in Possession of Handgun (35-47-10-5)	0	2	0	4	
Child Molesting (35-42-4-3)	0	2	1	5	
Child Seduction (35-42-4-7)	0	0	0	0	
Child Selling (35-46-1-4)	0	0	0	0	
Child Solicitation (35-42-4-6)	0	0	0	0	
Consumer Product Tampering (35-45-8-3)	0	0	0	0	
Criminal Confinement (35-42-3-3)	1	0	1	0	
Criminal Gang Intimidation (35-45-9-4)	0	0	0	0	
Criminal Deviate Conduct (35-42-4-2)	0	0	0	0	
Criminal Recklessness (35-42-2-2)	0	4	0	7	
Dealing in a Sawed-Off Shotgun (35-47-5-4.1)	0	0	0	0	
Distribution of a Destructive Device (IC 35-47.5-5-5)	0	0	0	0	
Domestic Battery (35-42-2-1.3)	0	0	0	0	
Driving While Intoxicated Resulting in Death (9-30-5-5)	0	0	0	0	
False, Altering Handgun License (35-47-2-22)	0	0	0	0	
False Application for Handgun (35-47-2-8)	0	0	0	0	
Feticide (35-42-1-6)	0	0	0	0	
Handgun, False ID (35-47-2-17)	0	0	0	0	
Incest (35-46-1-3)	0	0	0	0	
Interference with Custody (35-42-3-4)	0	0	0	0	
Intimidation (35-45-2-1)	0	0	0	3	
Involuntary Manslaughter (35-42-1-4)	0	0	0	0	
Kidnapping (35-42-3-2)	0	0	0	0	
Murder (35-42-1-1) Neglect of a Dependent (35-46-1-4)	0	0 0	0	0	
Operation of a Machine Gun/Hurling a Bomb (35-47-5-9)	0	0	0	0	
· · · · ·	0	0			
Overpass Mischief (35-42-2-5) Pointing a Firearm (35-47-4-3)	0	0	0	0	
Possession of Firearm on School Property (35-47-9-2)	0	0	0	0	
Possession of Prearm on School Property (53-47-9-2) Possession of a Machine Gun or Bomb (35-47-5-9)	0	0		0	
			0		
Rape (35-42-4-1) Reckless Homicide (35-42-1-5)	0	0 0	0	0	
	0	0	0	0	
Resisting Law Enforcement (35-44-3-3) Robbery (35-42-5-1)	0	1	0	11	
KUUUCIY (JJ-42-J-1)	0	1	0	11	

LEVEL I (Cont.)	T	HE NUMBE	R OF OFFENSES	
	This M	lonth	This Calend	ar Year
	Female	Male	Female	Male
Sell, Manufacture, Possess, Purchase Explosive (35-47-5-1)	0	0	0	0
Sell, Transfer, HIV Blood (35-42-1-7)	0	0	0	0
Selling, Transferring, Giving Handgun to Under 18 (35-47-2-7)	0	0	0	0
Sexual Battery (35-42-4-8)	0		0	3
Sexual Misconduct (35-44-1-5)	0	0	0	0
Sexual Misconduct with a Minor (35-42-4-9)	0	0	0	0
Stalking (35-45-10-5)	0	0	0	0
Strangulation (35-42-2-9)	1	0	1	0
Unlawful Delivery of Confiscated Firearm (35-47-3-4)	0	0	0	0
Unlawful Use of Body Armor (35-47-5-13)	0	0	0	0
Unlawful Use of Stun Gun (35-47-8-5)	0	0	0	0
Vicarious Sexual Gratification (35-42-4-5)	0	0	0	0
Voluntary Manslaughter (35-42-1-3)	0	0	0	0
Sub-Total	2	18	5	58
	0	0	0	
Assisting a Criminal (35-44-3-2)	0	0	0	0
Chinese Throwing Star (35-47-5-12)	0	0	0	0
Criminal Gang Activity (35-45-9-3)	0	0	0	0
Criminal Recklessness (35-42-2-2)	0	0	0	0
Dealing Anabolic Steroid (16-42-19-27)	0	0	0	0
Dealing in a Schedule I, II, or III Controlled	0	0	0	1
Substance (35-48-4-2)	0	1	0	1
Dealing in a Schedule IV Controlled Substance (35-48-4-3) Dealing in a Schedule V Controlled Substance (35-48-4-4)	0	1 0	0	1
Dealing in a Substance Represented to be a	0	0	0	0
Controlled Substance (35-48-4-4.5)	0	0	0	0
Dealing in Cocaine or Narcotic Drug (35-48-4-1)	0	0	0	1
Dealing in Marijuana, Hash Oil, or Hashish (35-48-4-10)	0	0	0	1 2
Dealing Methamphetamine (35-48-4-10)	0	0	0	0
Delivery of Weapon to Intoxicated Person (35-47-4-1)	0	0	0	0
Escape/Failure to Return to Lawful Detention (35-44-3-5)	0	0	0	5
Interference with Custody (35-42-3-4)	0	0	0	0
Interference with Custody (55-42-5-4) Intimidation (35-45-2-1)	1	2	0	8
Knife with Automatic Blade (35-47-5-2)	0	0	0	0
Loan Sharking (35-45-7-2)	0	0	0	0
Maintaining a Common Nuisance (35-48-4-13)	0	0	0	0
Manufacture, Distribution, Possession of a Substance	0	0	0	0
Represented to be a Controlled Substance (35-48-4-4.6)	0	0	0	0
Neglect of a Dependent (35-46-1-4)	0	0	0	0
Possession of a Controlled Substance (35-48-4-7)	0	0	3	3
Possession of a Knife on School Property (35-47-5-2.5)	0	1	0	3
Poss precursors w/intent to manufacture etc. (35-48-4-14.5)	0	0	0	0
Promoting Prostitution (35-45-4-4)	0	0	0	0
Purchase, Possession or Sale of Stun Gun (35-47-8-5)	0	0	0	0
Resisting Law Enforcement (35-44-3-3)	0	2	0	3
Rioting with a Deadly Weapon (35-45-1-2)	0	0	0	0
Sale, Possession, Use of Legend Drug (16-42-19-27)	0	0	0	0
Sexual Misconduct with a Minor (35-42-4-9)	0	0	0	0
Stalking (35-45-10-5)	0	0	0	0
Trafficking with an Inmate (35-44-3-9)	0	0	0	0
Use of Stun Gun in Commission of a Crime (35-47-8-5)	0	0	0	0
Sub-Total		6	4	27
	- -	0	•	

	This Month		This Calendar Year		
LEVEL III Assident/Teilung to Stars (0.201.8)	Female	Male	Female	Male	
Accident/Failure to Stop (9-26-1-8)	0	0	0	0	
Accident, Property Damage with Injury (9-26-1-8)	÷	0	0	0	
Altering or Damaging Computer (35-43-1-4)	0	0	0	0	
Auto Theft, Receiving Stolen Parts (35-43-4-2.5)	0	3	2	7	
Battery (35-42-2-1)	3	8	10	28	
Bribery (35-44-1-1)	0	0	0	0	
Burglary (35-43-2-1)	0	5	0	29	
Check Deception (35-43-5-5)	0	0	0	0	
Check Fraud (35-43-5-12)	0	0	0	0	
Child Exploitation (35-42-4-4)	0	0	0	0	
Controlled Substance Registration (35-48-4-14)	0	0	0	0	
Conversion (35-43-4-3)	1	3	3	11	
Criminal Mischief (35-43-1-2)	0	4	3	19	
Criminal Recklessness (35-42-2-2)	0	0	0	0	
Criminal Trespass (35-43-2-2)	0	0	0	2	
Dealing in Altered Property (35-43-4-2.3)	0	0	0	0	
Dealing in Marijuana, Hash Oil, or Hashish (35-48-4-10)	0	1	0	1	
Dealing in Paraphernalia (35-48-4-8.5)	0	0	0	0	
Distribution of Material Harmful to Minor (35-49-3-3)	0	0	0	0	
Escape/Failure to Return to Lawful Detention (35-44-3-5)	2	1	4	8	
Failure to Appear (35-44-3-6)	0	0	0	0	
False Reporting (35-44-2-2)	0	0	0	0	
Forgery (35-43-5-2)	0	0	0	0	
Fraud (35-43-5-4)	0	0	0	1	
Fraud on Financial Institution (35-45-5-8)	0	0	0	0	
Home Improvement Fraud (35-43-6-13)	0	0	0	0	
Identity Deception (35-43-5-3.5)	0	0	0	0	
Interference with Custody (35-42-3-4)	0	0	0	0	
Interference with Reporting Crime (35-42-2-5)	0	0	0	0	
Invasion of Privacy (35-46-1-15.1)	0	0	0	0	
Manufacture of Paraphernalia (35-48-4-8.1)	0	0	0	0	
Nonsupport of Child (35-46-1-5)	0	0	0	0	
Nonsupport of Spouse (35-46-1-6)	0	0	0	0	
Obscene Performance (35-49-3-1)	0	0	0	0	
Obstructing Fireman (35-44-3-8)	0	0	0	0	
Obstructing Traffic (35-42-2-4)	0	0	0	0	
Obstruction of Justice (35-44-3-4)	0	0	0	0	
Operating Vehicle After Lifetime Forfeiture (9-30-10-17)	0	0	0	0	
	ő	-	Ŷ		
Operating Vehicle While Intoxicated (9-30-5-4)	0	0	0	0	

THE NUMBER OF OFFENSES

LEVEL III (Cont.)	THE NUMBER OF OFFENSES				
	This M	onth	This Calend	lar Year	
	Female	Male	Female	Male	
Patronizing a Prostitute (35-45-4-3)	0	0	0	0	
Perjury (35-44-2-1)	0	0	0	0	
Possession of Cocaine or Narcotic Drug (35-48-4-6)	0	2	0	5	
Possession/Use of Legend Drug (16-42-19-13)	0	0	0	1	
Possession of Marijuana, Hash Oil, or Hashish (35-48-4-11)	0	2	0	3	
Possession of Methamphetamines (35-48-4-6.1)	0	0	0	1	
Possession of Paraphernalia (35-48-4-8.3)	0	0	0	0	
Possession of a Syringe (16-42-19-18)	0	0	1	1	
Professional Gambling (35-45-5-3)	0	0	0	0	
Profiting from Adoption (35-46-1-9)	0	0	0	0	
Promoting Professional Gambling (35-45-5-4)	0	0	0	0	
Promoting Prostitution (35-45-4-4)	0	0	0	0	
Prostitution (35-45-4-2)	0	0	0	0	
Public Indecency (35-45-4-1)	0	1	0	1	
Public Nudity (35-45-4-1.5)	0	0	0	0	
Receiving Stolen Auto Parts (35-43-4-2.5)	0	0	0	1	
Receiving Stolen Property (35-43-4-2)	2	5	3	9	
Residential Entry (35-43-2-1.5)	0	2	0	6	
Resisting Law Enforcement (35-44-3-3)	2	6	5	27	
Rioting (35-45-1-2)	0	0	0	0	
Sale, Possession, Use of Legend Drug (16-42-19-27)	0	0	0	1	
Selling, Distributing, Exhibiting Obscene Material (35-49-3-1)	0	0	0	0	
Stalking (35-45-10-5)	0	0	0	0	
Theft (35-43-4-2)	4	19	9	61	
Torture or Mutilation of Animal (35-46-3-12)	0	0	0	0	
Trafficking with an Inmate (35-44-3-9)	0	0	0	1	
Unauthorized Possession of Prescription Form (35-48-4-14)	0	0	0	0	
Voyeurism (35-45-4-5)	0	0	0	0	
Welfare Fraud (35-43-5-7)	0	0	0	0	
Sub-T	otal 14	62	40	224	
LEVEL IV					
Absence From Home Detention (35-38-2.5-10)	0	0	0	0	
Accident/Failure to Stop (9-26-1-8)	0	1	0	1	
Animal Cruelty (35-46-3-12)	0	0	0	0	
Assisting a Criminal (35-44-3-2)	0	0	0	0	
Check Deception (35-43-5-5)	0	0	0	0	
Common Nuisance (35-48-4-13)	0	0	0	1	

0	0	0	0
0	0	0	0
0	0	0	1
0	0	0	0
0	0	0	0
0	0	0	0
0	0	0	0
0	0	0	0
0	0	0	0
0	0	0	0
3	1	5	10
0	0	0	0
0	1	0	2
0	0	0	0
0	0	0	0
0	0	0	0
0	0	0	0
0	0	0	0
0	0	0	0
1	0	3	2
0	0	0	0
	$ \begin{array}{c} 0\\ 0\\ 0\\ 0\\ 0\\ 0\\ 0\\ 0\\ 0\\ 0\\ 0\\ 0\\ 0\\ $	$\begin{array}{c ccccc} 0 & 0 \\ 1 & 0 \\ \end{array}$	$\begin{array}{c ccccccccccccccccccccccccccccccccccc$

LEVEL IV (Cont.)	THE NUMBER OF OF			F OFFENSES	
	This M	onth	This Calend	lar Year	
	Female	Male	Female	Male	
Glue Sniffing (35-46-6-2)	0	0	0	0	
Habitual Disobedience of Parent, Guardian, or	1	0	3	3	
Custodian (Incorrigible) (31-37-2-4)					
Harassment (35-45-2-2)	0	0	0	0	
Home Improvement Fraud (35-43-6-12)	0	0	0	0	
Illegal Consumption of Alcohol (7.1-5-7-7)	0	1	0	6	
Illegal Possession of Alcohol (7.1-5-7-7)	0	3	0	5	
Impairment of ID Number (35-43-7-4)	0	0	0	0	
Interference with Custody (35-42-3-4)	0	0	0	0	
Interfering with Law Enforcement Animal (35-46-3-11)	0	0	0	0	
Invasion of Privacy (35-46-1-15.1)	0	0	0	0	
Leaving Home w/o Permission of Parent, Guardian or	0	2	4	4	
Custodian (Runaway) (31-37-2-2)					
Nitrous Oxide Distribution (35-46-6-3)	0	0	0	0	
Obscene Performance (35-49-3-1)	0	0	0	0	
Obstructing Medical Emergency (35-44-3-8.5)	0	0	0	0	
Obstructing Traffic (35-42-2-4)	0	0	0	0	
Official Misconduct (35-44.1-1-1)	0	0	0	0	
Operating Vehicle While Intoxicated (9-30-5-2)	0	0	0	0	
Operating Vehicle While Intoxicated/Cntrld Sub (9-30-5-1)	0	0	0	0	
Operating Vehicle w/o License (9-24-18-1)	0	2	0	7	
Operating Vehicle w/o Proof of Financial (9-25-8-2)	0	0	0	0	
Operating Vehicle w/o Registration/Plates (9-18-2-43)	0	0	0	0	
Possession of Marijuana, Hash Oil, or Hashish (35-48-4-11)	1	4	1	24	
Possession of Paraphernalia (35-48-4-8.3)	1	2	3	7	
Possession of Substance Represented to be a	0	0	0	0	
Controlled Substance (35-48-4-4.6)	Ŭ	Ũ	Ũ	0	
Possession, Purchase, Accepting Tobacco (35-46-1-10.5)	0	0	0	0	
Probation Violation	5	37	13	154	
Public Intoxication (7.1-5-1-3)	0	0	0	0	
Receiving Unidentified Property (35-43-7-5)	0	0	0	0	
Reckless Driving (9-21-8-52)	0	1	0	1	
Refusal to Aid Officer (35-44-3-7)	0	0	0	0	
Refusal to Identify Self (34-28-5-3.5)	0	0	0	1	
Selling, Distributing, Exhibiting Obscene Material (35-49-3-1)	0	0	0	0	
Taking Deer/Turkey (14-22-6-1)	0	0	0	0	
Tattooing a Minor (35-42-2-7)	0	0	0	0	
Torture, Kill, Mutilate an Animal (35-46-3-12)	0	0	0	0	
	0	0	0	0	
Unauthorized Possession of Prescription (35-48-4-14) Unlawful Entry of Motor Vehicle (35-43-4-2.7)				5	
	0	1	0	0	
Unlawful Gambling (35-45-5-2)	0	0	0	0	
Unlawful Use of Railroad Right of Way (8-3-15-3)	0	0	0		
Vending Machine Vandalism (35-43-4-7)	0	0	0	0	
Violation of Compulsory School	1	1	3	1	
Attendence Law (Truancy) (31-37-2-3)	0	0			
Violation Home Detention	0	0	1	0	
Violation Suspended Commitment to DOC	0	0	0	4	
Voyeurism (35-45-4-5)	0	0	0	0	
Welfare Fraud (35-45-5-7)	0	0	0	0	
Sub-Total	13	57	36	238	
GRAND TOTAL NUMBER OF OFFENSES	30	143	85	547	

GRAND TOTAL NUMBER OF OFFENSES

Source: SAS - mnthadm4_by_offense.pgm

Indiana Department of Correction Table 17 Number of Juvenile Offenders by Most Serious Offense Committed to the Indiana Department of Correction

April 2014

MOST SERIOUS OFFENSE (Citation Code)	THE NUMBER OF JUVENILES				
	This M		This Calend		
	Female	Male	Female	Male	
Aggravated Battery (35-42-2-1.5)	0	0	0	1	
Arson (35-43-1-1)	0	3	1	4	
Battery (35-42-2-1)	0	2	0	6	
Battery by Bodily Waste (35-42-2-6)	0	0	1	0	
Burglary (35-43-2-1) Carjacking (35-42-5-2)	0	0	0	0	
	0	0 1	0	<u> </u>	
Carrying Handgun w/o License (35-47-2-1) Changing, Altering, Removing, Obliterating ID	0	1	0	2	
of Handgun (35-47-2-18)	0	1	0	2	
Child Exploitation (35-42-4-4)	0	0	0	0	
Child in Possession of Handgun (35-47-10-5)	0	1	0	1	
Child Molesting (35-42-4-3)	0	2	0	5	
Child Seduction (35-42-4-7)	0	0	0	0	
Child Selling (35-46-1-4)	0	0	0	0	
Child Solicitation (35-42-4-6)	0	0	0	0	
Consumer Product Tampering (35-45-8-3)	0	0	0	0	
Criminal Confinement (35-42-3-3)	1	0	1	0	
Criminal Gang Intimidation (35-42-5-9-4)	0	0	0	0	
Criminal Deviate Conduct (35-42-4-2)	0	0	0	0	
Criminal Recklessness (35-42-2-2)	0	4	0	5	
Dealing in a Sawed-Off Shotgun (35-47-5-4.1)	0	0	0	0	
Distribution of a Destructive Device (IC 35-47.5-5-5)	0	0	0	0	
Domestic Battery (35-42-2-1.3)	0	0	0	0	
Driving While Intoxicated Resulting in Death (9-30-5-5)	0	0	0	0	
False, Altering Handgun License (35-47-2-22)	0	0	0	0	
False Application for Handgun (35-47-2-8)	0	0	0	0	
Feticide (35-42-1-6)	0	0	0	0	
Handgun, False Information (35-47-2-17)	0	0	0	0	
Incest (35-46-1-3)	0	0	0	0	
Interference with Custody (35-42-3-4)	0	0	0	0	
Intimidation (35-45-2-1)	0	0	0	3	
Involuntary Manslaughter (35-42-1-4)	0	0	0	0	
Kidnapping (35-42-3-2)	0	0	0	0	
Murder (35-42-1-1)	0	0	0	0	
Neglect of a Dependent (35-46-1-4)	0	0	0	0	
Operation of a Machine Gun/Hurling a Bomb (35-47-5-9)	0	0	0	0	
Overpass Mischief (35-42-2-5)	0	0	0	0	
Pointing a Firearm (35-47-4-3)	0	0	0	0	
Possession of Firearm on School Property (35-47-9-2)	0	0	0	0	
Possession of a Machine Gun or Bomb (35-47-5-9)	0	0	0	0	
Rape (35-42-4-1)	0	0	0	0	
Reckless Homicide (35-42-1-5)	0	0	0	0	
Resisting Law Enforcement (35-44-3-3)	0	0	0	0	
Robbery (35-42-5-1)	0	1	0	9	

LEVEL I (Cont.)	TH	THE NUMBER OF JUVENILES			
	This M	onth	This Calend	ar Year	
	Female	Male	Female	Male	
Sell, Manufacture, Possess, Purchase Explosive (35-47-5-1)	0	0	0	0	
Sell, Transfer, HIV Blood (35-42-1-7)	0	0	0	0	
Selling, Transferring, Giving Handgun to Under 18 (35-47-2-7)	0	0	0	0	
Sexual Battery (35-42-4-8)	0	0	0	2	
Sexual Misconduct (35-44-1-5)	0	0	0	0	
Sexual Misconduct with a Minor (35-42-4-9)	0	0	0	0	
Stalking (35-45-10-5)	0	0	0	0	
Strangulation (35-42-2-9)	0	0	0	0	
Unlawful Delivery of Confiscated Firearm (35-47-3-4)	0	0	0	0	
Unlawful Use of Body Armor (35-47-5-13)	0	0	0	0	
Unlawful Use of Stun Gun (35-47-8-5)	0	0	0	0	
Vicarious Sexual Gratification (35-42-4-5)	0	0	0	0	
Voluntary Manslaughter (35-42-1-3)	0	0	0	0	
Sub-Tot	al 1	15	4	47	
	0	0	0	0	
Assisting a Criminal (35-44-3-2)	0	0	0	0	
Chinese Throwing Star (35-47-5-12)	0	0	0		
Criminal Gang Activity (35-45-9-3) Criminal Recklessness (35-42-2-2)	0	0	0	0	
Dealing Anabolic Steroid (16-42-19-27)	0	0	0	0	
Dealing Anabolic Steroid (10-42-19-27) Dealing in a Schedule I, II, or III Controlled	0	0	0	<u> </u>	
Substance (35-48-4-2)	0	0	0	1	
Dealing in a Schedule IV Controlled Substance (35-48-4-3)	0	1	0	1	
Dealing in a Schedule V Controlled Substance (35-45-4-5) Dealing in a Schedule V Controlled Substance (35-48-4-4)	0	0	0	0	
Dealing in a Substance Represented to be a	0	0	0	0	
Controlled Substance (35-48-4-4.5)	0	0	0	0	
Dealing in Cocaine or Narcotic Drug (35-48-4-1)	0	0	0	0	
Dealing in Marijuana, Hash Oil, or Hashish (35-48-4-10)	0	0	0	1	
Dealing Methamphetamine (35-48-4-1.1)	0	0	0	0	
Delivery of Weapon to Intoxicated Person (35-47-4-1)	0	0	0	0	
Escape/Failure to Return to Lawful Detention (35-44-3-5)	0	0	0	3	
Interference with Custody (35-42-3-4)	0	0	0	0	
Interview with Castody (55-12-5-1)	1	2	1	7	
Knife with Automatic Blade (35-47-5-2)	0	0	0	0	
Loan Sharking (35-45-7-2)	0	0	0	0	
Maintaining a Common Nuisance (35-48-4-13)	0	0	0	0	
Manufacture, Distribution, Possession of a Substance	0	0	0	0	
Represented to be a Controlled Substance (35-48-4-4.6)					
Neglect of a Dependent (35-46-1-4)	0	0	0	0	
Possession of a Controlled Substance (35-48-4-7)	0	0	3	3	
Possession of a Knife on School Property (35-47-5-2.5)	0	1	0	1	
Poss precursors w/intent to manufacture etc. (35-48-4-14.5)	0	0	0	0	
Promoting Prostitution (35-45-4-4)	0	0	0	0	
Purchase, Possession or Sale of Stun Gun (35-47-8-5)	0	0	0	0	
Resisting Law Enforcement (35-44-3-3)	0	1	0	2	
Rioting with a Deadly Weapon (35-45-1-2)	0	0	0	0	
Sale, Possession, Use of Legend Drug (16-42-19-27)	0	0	0	0	
Sexual Misconduct with a Minor (35-42-4-9)	0	0	0	0	
Stalking (35-45-10-5)	0	0	0	0	
Trafficking with an Inmate (35-44-3-9)	0	0	0	0	
Use of Stun Gun in Commission of a Crime (35-47-8-5)	0	0	0	0	
Sub-Tot	al 1	5	4	19	
	_	-			

	This Month		This Calendar Year	
LEVEL III	Female	Male	Female	Male
Accident/Failure to Stop (9-26-1-8)	0	0	0	0
Accident, Property Damage with Injury (9-26-1-8)	0	0	0	0
Altering or Damaging Computer (35-43-1-4)	0	0	0	0
Auto Theft, Receiving Stolen Parts (35-43-4-2.5)	0	1	1	3
Battery (35-42-2-1)	1	4	7	13
Bribery (35-44-1-1)	0	0	0	0
Burglary (35-43-2-1)	0	4	0	23
Check Deception (35-43-5-5)	0	0	0	0
Check Fraud (35-43-5-12)	0	0	0	0
Child Exploitation (35-42-4-4)	0	0	0	0
Controlled Substance Registration (35-48-4-14)	0	0	0	0
Conversion (35-43-4-3)	1	2	3	7
Criminal Mischief (35-43-1-2)	0	2	0	7
Criminal Recklessness (35-42-2-2)	0	0	0	0
Criminal Trespass (35-43-2-2)	0	0	0	2
Dealing in Altered Property (35-43-4-2.3)	0	0	0	0
Dealing in Marijuana, Hash Oil, or Hashish (35-48-4-10)	0	1	0	1
Dealing in Paraphernalia (35-48-4-8.5)	0	0	0	0
Distribution of Material Harmful to Minor (35-49-3-3)	0	0	0	0
Escape/Failure to Return to Lawful Detention (35-44-3-5)	2	0	3	4
Failure to Appear (35-44-3-6)	0	0	0	0
False Reporting (35-44-2-2)	0	0	0	0
Forgery (35-43-5-2)	0	0	0	0
Fraud (35-43-5-4)	0	0	0	1
Fraud on Financial Institution (35-45-5-8)	0	0	0	0
Home Improvement Fraud (35-43-6-13)	0	0	0	0
Identity Deception (35-43-5-3.5)	0	0	0	0
Interference with Custody (35-42-3-4)	0	0	0	0
Interference with Reporting Crime (35-45-2-5)	0	0	0	0
Invasion of Privacy (35-46-1-15.1)	0	0	0	0
Manufacture of Paraphernalia (35-48-4-8.1)	0	0	0	0
Nonsupport of Child (35-46-1-5)	0	0	0	0
Nonsupport of Spouse (35-46-1-6)	0	0	0	0
Obscene Performance (35-49-3-1)	0	0	0	0
Obstructing Fireman (35-44-3-8)	0	0	0	0
Obstructing Traffic (35-42-2-4)	0	0	0	0
Obstruction of Justice (35-44-3-4)	0	0	0	0
Operating Vehicle After Lifetime Forfeiture (9-30-10-17)	0	0	0	0
Operating Vehicle While Intoxicated (9-30-5-4)	0	0	0	0
Operating Vehicle While Intoxicated with Prior (9-30-5-3)	0	0	0	0

LEVEL III (Cont.)	THE NUMBER OF JUVENILES				
	This M	onth	This Calend	lar Year	
	Female	Male	Female	Male	
Patronizing a Prostitute (35-45-4-3)	0	0	0	0	
Perjury (35-44-2-1)	0	0	0	0	
Possession of Cocaine or Narcotic Drug (35-48-4-6)	0	2	0	3	
Possession of Marijuana, Hash Oil, or Hashish (35-48-4-11)	0	0	0	1	
Possession of Methamphetamine (35-48-4-6.1)	0	0	0	1	
Possession of Paraphernalia (35-48-4-8.3)	0	0	0	0	
Possession/Use of Legend Drug (16-42-19-13)	0	0	0	0	
Possession of a Syringe (16-42-19-18)	0	0	1	0	
Professional Gambling (35-45-5-3)	0	0	0	0	
Profiting from Adoption (35-46-1-9)	0	0	0	0	
Promoting Professional Gambling (35-45-5-4)	0	0	0	0	
Promoting Prostitution (35-45-4-4)	0	0	0	0	
Prostitution (35-45-4-2)	0	0	0	0	
Public Indecency (35-45-4-1)	0	1	0	1	
Public Nudity (35-45-4-1.5)	0	0	0	0	
Receiving Stolen Property (35-43-4-2)	2	2	3	6	
Residential Entry (35-43-2-1.5)	0	1	0	1	
Resisting Law Enforcement (35-44-3-3)	0	2	2	7	
Rioting (35-45-1-2)	0	0	0	0	
Sale, Possession, Use of Legend Drug (16-42-19-27)	0	0	0	0	
Selling, Distributing, Exhibiting Obscene Material (35-49-3-1)	0	0	0	0	
Stalking (35-45-10-5)	0	0	0	0	
Theft (35-43-4-2)	4	8	6	28	
Trafficking with an Inmate (35-44-3-9)	0	0	0	0	
Unauthorized Possession of Prescription Form (35-48-4-14)	0	0	0	0	
Voyeurism (35-45-4-5)	0	0	0	0	
Welfare Fraud (35-43-5-7)	0	0	0	0	
Sub-Total	10	30	26	109	
540-1044	10	50	20	107	
LEVEL IV					
Absence From Home Detention (35-38-2.5-10)	0	0	0	0	
Accident/Failure to Stop (9-26-1-8)	0	0	0	0	
Assisting a Criminal (35-44-3-2)	0	0	0	0	
Check Deception (35-43-5-5)	0	0	0	0	
Common Nuisance (35-48-4-13)	0	0	0	0	
Computer Trespassing (35-43-2-3)	0	0	0	0	
Counterfeiting a Driver's License (9-24-18-7)	0	0	0	0	
Counterfeiting Auto Registration (9-18-2-42)	0	0	0	0	
Curfew Violation (31-37-2-5)	0	0	0	0	
Deception (35-43-5-3)	0	0	0	0	
Disorderly Conduct (35-45-1-3)	1	0	2	5	
Dissemination of Material Harmful to Minor (35-49-3-3)	0	0	0	0	
Driving with Suspended License (9-24-19-2)	0	0	0	0	
Exploitation of Dependent/Endangered Adult (35-46-1-12)	0	0	0	0	
Failure to Appear (35-44-3-6)	0	0	0	0	
Failure to Disclose Recruitment (35-46-4-4)	0	0	0	0	
Failure to Disclose Recruitment (55-46-4-4) Failure to Respond to Summons (35-44-3-6.5)	0	0	0	0	
False Auto Registration (9-18-2-44)	0	0	0	0	
False Informing (35-44-2-2)	0	0	0	0	
Flag Desecration (35-45-1-4)	0	0	0	0	
17ag Descolation (55-45-1-4)	0	0	0	0	

LEVEL IV (Cont.)	TH	THE NUMBER OF JUVENILES			
	This M	onth	This Calence	lar Year	
	Female	Male	Female	Male	
Glue Sniffing (35-46-6-2)	0	0	0	0	
Habitual Disobedience of Parent, Guardian, or	0	0	0	0	
Custodian (Incorrigible) (31-37-2-4)			0	0	
Harassment (35-45-2-2)	0	0	0	0	
Home Improvement Fraud (35-43-6-12)	0	0	0	0	
Illegal Consumption of Alcohol (7.1-5-7-7)	0	0	0	0	
Illegal Possession of Alcohol (7.1-5-7-7)	0	0	0	0	
Impairment of ID Number (35-43-7-4)	0	0	0	0	
Interference with Custody (35-42-3-4)	0	0	0	0	
Interfering with Law Enforcement Animal (35-46-3-11)	0	0	0	0	
Invasion of Privacy (35-46-1-15.1)	0	0	0	0	
Leaving Home w/o Permission of Parent, Guardian or	0	0	0	0	
Custodian (Runaway) (31-37-2-2)	Ũ	Ũ	Ũ	0	
Nitrous Oxide Distribution (35-46-6-3)	0	0	0	0	
Obscene Performance (35-49-3-1)	0	0	0	0	
Obstructing Medical Emergency (35-44-3-8.5)	0	0	0	0	
Obstructing Traffic (35-42-2-4)	0	0	0	0	
Operating Vehicle While Intoxicated (9-30-5-2)	0	0	0	0	
Operating Vehicle While Intoxicated (0.50.5.2) Operating Vehicle While Intoxicated/Cntrld Sub (9-30-5-1)	0	0	0	0	
Operating Vehicle w/o License (9-24-18-1)	0	1	0	1	
Operating Vehicle w/o Elcense (7-24-18-1) Operating Vehicle w/o Proof of Financial (9-25-8-2)	0	0	0	0	
Operating Vehicle w/o Registration/Plates (9-18-2-43)	0	0	0	0	
Possession of Marijuana,Hash Oil, or Hashish (35-48-4-11)	1	2	1	10	
Possession of Paraphernalia (35-48-4-8.3)	0	0	1	0	
Possession of Substance Represented to be a	0	0	0	0	
Controlled Substance (35-48-4-4.6)	0	0	0	0	
Possession, Purchase, Accepting Tobacco (35-46-1-10.5)	0	0	0	0	
Probation Violation	0	0	1	0	
Public Intoxication (7.1-5-1-3)	0	0	0	0	
Receiving Unidentified Property (35-43-7-5)	0	0	0	0	
Reckless Driving (9-21-8-52)	0	0	0	0	
Refusal to Aid Officer (35-44-3-7)	0	0	0	0	
Refusal to Identify Self (34-28-5-3.5)	0	0	0	1	
	0	0	0		
Selling, Distributing, Exhibiting Obscene Material (35-49-3-1)	0	0	0	0	
Torture, Kill, Mutilate an Animal (35-46-3-12)	0	-		0	
Unauthorized Possession of Prescription (35-48-4-14)	-	0	0	0	
Unlawful Entry of Motor Vehicle (35-43-4-2.7)	0	0	0	0	
Unlawful Gambling (35-45-5-2)	0	0	0	0	
Unlawful Use of Railroad Right of Way (8-3-15-3)	0	0	0	0	
Vending Machine Vandalism (35-43-4-7)	0	0	0	0	
Violation of Compulsory School	1	0	2	0	
Attendance Law (Truancy) (31-37-2-3)	0	0	0		
Violation Home Detention	0	0	0	0	
Violation Suspended Commitment to DOC	0	0	0	0	
Voyeurism (35-45-4-5)	0	0	0	0	
Welfare Fraud (35-45-5-7)	0	0	0	0	
NO SENTENCE DATA	0	0	0	0	
Sub-To	tal 3	3	7	17	

GRAND TOTAL NUMBER OF JUVENILES

15 53

Source: SAS - mnthadm4.mso

41

192

Indiana Department of Correction Table 18 Juvenile Female New Commitments

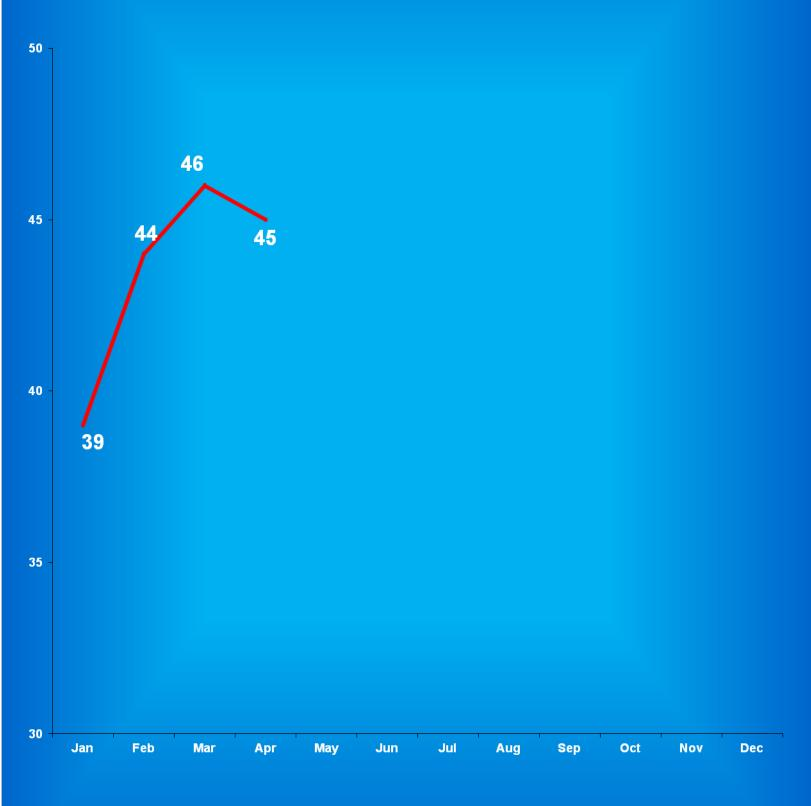
<u>Month</u> January	<u>2010</u> 16	<u>2011</u> 15	<u>2012</u> 10	<u>2013</u> 18	<u>2014</u> 10
February	22	15	13	13	9
March	18	18	15	11	7
April	13	10	12	13	15
May	13	9	14	13	
June	9	23	9	13	
July	11	10	12	20	
August	5	11	16	23	
September	13	5	8	6	
October	13	12	18	10	
November	13	14	7	5	
December	<u>7</u>	<u>9</u>	<u>7</u>	<u>12</u>	
TOTALS	153	151	141	157	41

Source:

SAS - mnthadm4.pgm

Indiana Department of Correction Graph G

Average Daily Juvenile Female Offender Populations Calendar Year 2014



Indiana Department of Correction Table 19 Juvenile Male New Commitments

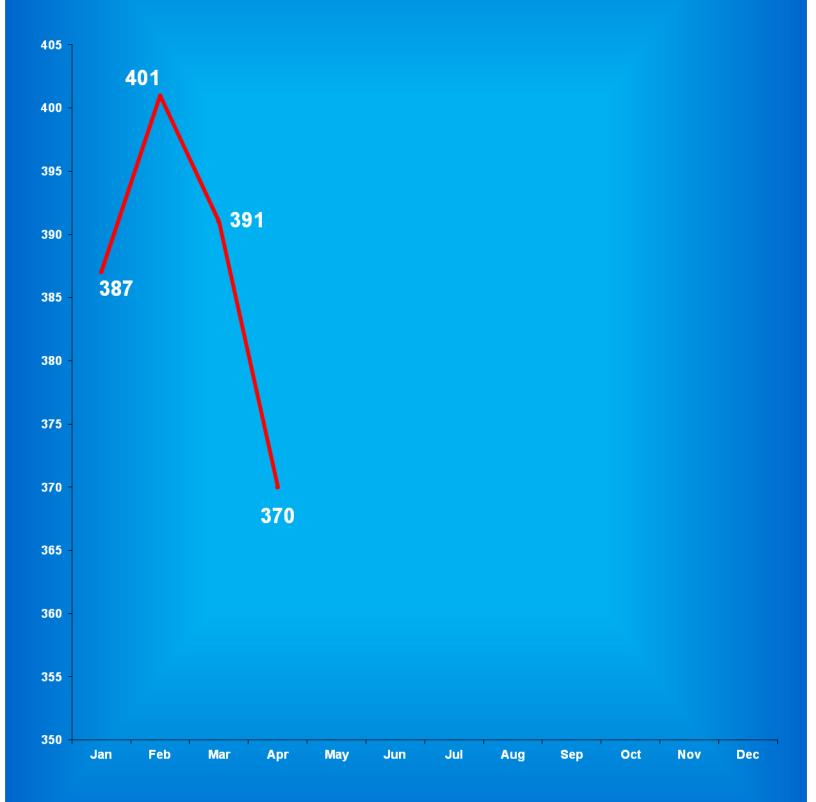
<u>Month</u> January	<u>2010</u> 88	<u>2011</u> 69	<u>2012</u> 63	<u>2013</u> 76	<u>2014</u> 58
February	71	62	71	45	46
March	77	90	75	82	30
April	60	72	56	47	53
May	71	64	69	74	
June	67	64	77	45	
July	53	71	48	68	
August	74	94	90	44	
September	61	58	66	31	
October	73	65	85	74	
November	85	81	47	59	
December	<u>75</u>	<u>52</u>	<u>44</u>	<u>40</u>	
TOTALS	855	842	791	685	187

Source:

SAS - mnthadm4.pgm

Indiana Department of Correction Graph H

Average Daily Juvenile Male Offender Populations Calendar Year 2014



Indiana Department of Correction Indiana Government Center South, Room E334 302 W. Washington Street Indianapolis, IN 46204

> Prepared by: Josh Spear, Research Analyst (317) 234-4417 jspear2@idoc.IN.gov

This report and previous reports may be found at:

http://www.in.gov/idoc/2376.htm





The Indiana Department of Correction advances public safety and successful re-entry through dynamic supervision, programming, and partnerships.