
## **Indiana Department of Correction** Division of Research & Technology





## Offender Population Statistical Report - March 2014 -

**Bruce Lemmon, Commissioner** 

Indiana Department of Correction Indiana Government Center South, Room E334 302 W. Washington Street Indianapolis, IN 46204

> Prepared by: Josh Spear, Research Analyst (317) 234-4417 jspear2@idoc.in.gov

This report and previous reports may be found at:

http://www.in.gov/idoc/2376.htm



#### Definitions

For the purpose of this report, the following definitions apply:

<u>Admission</u> – The means by which an offender enters the custody or jurisdiction of the Indiana Department of Correction. For this report, with the exception of the return of an escapee, this does not include a return from a temporary absence.

<u>Average Daily Population</u> – The sum of the daily beginning counts for a month, divided by that month's number of daily beginning counts.

**<u>Beginning Count</u>** – The number of offenders physically present at the beginning of the day (ie, 0000:01 hours). <u>**Class A Felony**</u> – An offense whereby a person convicted of this felony shall be imprisoned for a fixed term of thirty years, with not more than twenty years added for aggravating circumstances, or not more than ten years subtracted for mitigating circumstances.

<u>Class B Felony</u> – An offense whereby a person convicted of this felony shall be imprisoned for a fixed term of ten years, with not more than ten years added for aggravating circumstances, or not more than four years sub-tracted for mitigating circumstances.

<u>**Class C Felony**</u> – An offense whereby a person convicted of this felony shall be imprisoned for a fixed term of four years, with not more than four years added for aggravating circumstances, or not more than two years sub-tracted for mitigating circumstances.

<u>Class D Felony</u> – An offense whereby a person convicted of this felony shall be imprisoned for a fixed term of one and one-half years, with not more than one and one-half years added for aggravating circumstances, or not more than one year subtracted for mitigating circumstances.

<u>County Jail "Back-ups" (Jail Bed Count)</u> – Those offenders who have been committed to the Indiana Department of Correction, but are housed in a county jail until they can be transferred to a Department of Correction intake facility. The county receives \$35.00 per day, per offender, to house these offenders.

**Ending Count** – The number of offenders physically present at the end of the day (ie, 2400:00 hours).

<u>Felon</u> – A person convicted in any jurisdiction who might have been imprisoned for more than one year. <u>Level 1 Security Classification</u> – Minimum security level. Facilities which are designated as Level 1 have the least restrictive security measures in place.

**Level 2 Security Classification** – Medium security level. Facilities which are designated as Level 2 have a moderate degree of security measures in place.

<u>Level 3 Security Classification</u> – Maximum security level. Facilities which are designated as Level 3 have very restrictive security measures in place.

 $\underline{\text{Misdemeanant}}$  – A person convicted in any jurisdiction who might have been imprisoned for not more than one year.

<u>Murder</u> - An offense whereby a person convicted of this felony shall be imprisoned for a fixed term of fifty-five years, with not more than ten years added for aggravating circumstances, or not more than ten years subtracted for mitigating circumstances.

**<u>Operational Capacity</u>** – The total bed capacity of the facility. The capacity of a facility is the number of beds authorized for safe and efficient operation of the facility.

<u>**Pre-Dispositional**</u> – An individual ordered by the Court to the Indiana Department of Correction for evaluation prior to sentencing.

**<u>Recommitment</u>** – When an offender returns to IDOC after having served all or some of a sentence unrelated to the current sentence.

<u>**Release**</u> – The means by which an offender leaves the custody or jurisdiction of the Indiana Department of Correction. For this report, with the exception of an escape, this does not include a temporary absence.

<u>Safekeeper</u> – An individual whom the Court has determined to be in imminent danger of serious bodily injury or death, or who represents a substantial threat to the safety of others, and whom the Court has ordered to the Indiana Department of Correction for custody and security control.

<u>Secure Confinement Units</u> – Denotes maximum control with the most restrictive security measures in place. <u>Vacancy</u> – The number of beds available for assignment.

### Indiana Department of Correction Population Summary

- There were 26,636 adult male offenders (including 1,128 county jail "back-ups" and 246 in contracted beds) on April 1, 2014. This population is 2% below operational bed capacity for general population.
- There were 2,760 adult female offenders (including 177 county jail "back-ups" and 122 in contracted beds) on April 1, 2014. This population is 4% below the operational bed capacity.
- There were 371 juvenile male offenders in the Department's facilities on April 1, 2014. This population is 48% below the operational bed capacity.
- There were 40 juvenile female offenders in the Department's facilities on April 1, 2014. This population is 74% below the operational bed capacity.
- There were 8,866 adult males on parole in Indiana (8,262 Indiana parolees and 604 other jurisdiction parolees) on April 1, 2014.
- There were 1,210 adult females on parole in Indiana (1,127 Indiana parolees and 83 other jurisdiction parolees) on April 1, 2014.
- There were 1,617adults admitted to IDOC (1,340 male and 277 female) and 1,613 adults released from IDOC (1,371 male and 242 female) in March 2014.
- There were 43 juveniles admitted to IDOC (35 male and 8 female) and 94 juveniles released from IDOC (82 male and12 female) in March 2014.

#### Indiana Department of Correction Human Resource Report

#### March 31, 2014

#### ADULT FACILITIES

	Total	Custody	Non-	¥7	Hires -	Retired -	Inter-A	Agency	C	ontract/Ven	dor
Facility	Staff*	Staff	Custody	Vacanies	Rehires	Terminated	In	Out	Aramark	Health	Education
Branchville Correctional Facility	250	178	72	21	2	4	0	0	10	40	7
Chain O'Lakes Correctional Facility	26	18	8	6	1	1	0	0	4	2	0
Correctional Industrial Facility	322	255	67	47	0	2	0	0	14	31	7
Edinburgh Correctional Facility	58	43	15	10	0	4	0	0	4	3	2
Henryville Correctional Facility	36	29	7	5	1	1	0	0	4	2	0
Indiana State Prison/Lakeside	500	403	97	73	8	11	0	0	22	72	4
Indiana Women's Prison	159	108	51	33	0	6	1	1	6	24	6
Indianapolis Re-Entry Educational Fac.	106	70	36	20	0	4	0	0	4	15	7
Madison Correctional Facility	130	84	46	8	2	3	0	0	0	32	4
Miami Correctional Facility	475	374	101	82	9	14	1	0	34	44	13
New Castle Correctional Facility**	546	410	136	12	0	0	2	0	28	73	0
Pendleton Correctional Facility	467	351	116	60	5	12	0	1	24	49	4
Plainfield Correctional Facility	355	277	78	38	2	7	1	0	18	53	11
Putnamville Correctional Facility	488	376	112	38	5	9	1	1	21	47	10
Reception-Diagnostic Center	214	165	49	27	6	2	0	0	8	32	0
Rockville Correctional Facility	233	165	68	32	5	6	1	1	14	32	8
South Bend Comm. Re-Entry Center	34	24	10	5	2	9	5	4	4	2	0
STOP DOC Staff	18	0	18	1	0	0	0	0	0	0	0
STOP GEO Staff**	162	113	49	7	0	0	0	0	6	11	0
Wabash Valley Correctional Facility	596	474	122	58	8	8	2	0	37	60	10
Westville Correctional Facility	709	540	169	84	11	16	0	0	39	75	13
Total	5,884	4,457	1,427	667	67	119	14	8	301	699	106

#### JUVENILE FACILITIES

		Total	Custody	Non-	Vacanies	Hires -	Retired -	Inter-A	Agency	C	ontract/Ven	dor
Facility		Staff*	Staff	Custody	vacantes	Rehires	Terminated	In	Out	Aramark	Health	Education
Camp Summit		51	33	18	10	0	0	0	0	1	1	0
Logansport Intake/North Central	1	163	108	55	20	1	2	0	0	7	6	3
Madison Juvenile Correctional		90	71	19	13	2	1	0	0	8	0	10
Pendleton Juvenile Correctional		266	181	85	32	7	8	1	0	11	22	4
	Total	570	393	177	75	10	11	1	0	27	29	17
Central Office***	Total	350	164	186	41	2	11	0	0	0	0	2
						I			1			
STATE EMPLOYEE TOT	AL	6,096	4,491	1,605	764	79	141	13	8	0	0	0
CONTRACT EMPLOYEE T	OTAL	1,889	523	1,366	19	0	0	2	0	328	728	125
GRAND TOTAL		7,985	5,014	2,971	783	79	141	15	8	328	728	125

\* Total Active Staff does not include those on disability, suspension, or leave with pay.

\*\* New Castle Correctional Facility and STOP are privately contracted institutions. Their hire/rehire and termination/reitre data is not provided to DOC.

\*\*\* Includes Technology Services Division, PEN Products, Staff Development and Training, and the Parole Division (counted as Custody Staff)

Note: Total staff, custody staff, non-custody staff, and vacancy data are as of the end of the month.

Hires and re-hires, retirements and terminations, intra-agency transfer in and transfer out are the total number of actions for the month.

Source: DOC Human Resource



# **Offender Statistics**



#### Indiana Department of Correction Table 1 Offender Population & Vacancy Numbers, by Facility Security Level April 1, 2014

		LEVEL	1				
Adult Male			~ .	_			
		March	General	8	Segregation &	-	
		Ending	Population	Treatment	Infirmary	Down	Held
		Count	Vacancies	Vacancies	Vacancies	Beds	Beds
Chain O'Lakes Correctional Facility		106	25	0	0	0	5
Edinburgh Correctional Facility		254	63	0	0	0	3
Henryville Correctional Facility		164	4	0	0	0	0
Miami Correctional Facility		183	21	0	0	0	0
New Castle Level One (Contracted Beds)		202	2	0	0	0	0
Pendleton Correctional Facility		205	13	0	0	1	1
Re-Entry Educational Facility		388	26	8	0	2	0
South Bend Community Re-Entry Facility		139	1	3	0	28	1
Wabash Valley Correctional Facility		131	65	0	0	0	2
Westville Correctional Facility		<u>327</u>	<u>36</u>	<u>0</u>	<u>0</u>	<u>11</u>	<u>5</u>
	Total	2,099	256	11	0	42	17
Adult Female							
Madison Correctional Facility		576	44	0	0	0	2
Jefferson Co. Re-Entry		46	0	<u>0</u>	0	<u>0</u>	<u>0</u>
	Total	622	44	0	Ō	0	2
		LEVEL	2				
			-				
Adult Male							
Branchville Correctional Facility		1,460	16	4	5	0	0
Indiana State Prison-Outside Facility		368	12	0	0	3	2
New Castle Correctional Facility (Contracted Beds)		2,406	7	2	5	1	10
Plainfield Correctional Facility		1,675	15	0	6	0	0
Putnamville Correctional Facility		2,491	11	1	1	0	0
Short Term Offender Program (Contracted Beds)		862	0	0	0	0	6
Westville Correctional Facility		2,804	<u>11</u>	14	<u>11</u>	<u>3</u>	43
÷	Total	12,066	72	21	28	7	61
Adult Female							
Rockville Correctional Facility		1,218	11	2	9	0	0

(1)

Table 1 (Cont.)

LEVEL 3

Adult Male							
Correctional Industrial Facility		March Ending Count 1,426	General Population Vacancies 11	Programs & Treatment Vacancies 1	Segregation & Infirmary Vacancies 10	Down Beds 0	Held Beds 7
Miami Correctional Facility		2,955	21	1	7	0	0
New Castle Psychiatric Unit (Contracted Beds)		123	0	5	0	0	0
Reception-Diagnostic Center	<b>T</b> . ( )	<u>587</u>	$\frac{0}{22}$	<u>0</u>	<u>0</u>	<u>33</u>	<u>3</u>
	Total	5,091	32	7	17	33	10
Adult Female							
Indiana Women's Prison		621	6	2	2	0	0
		LEVEI	4				
Adult Male							
Indiana State Prison		March Ending Count	General Population Vacancies	Treatment Vacancies	Segregation & Infirmary Vacancies	Down Beds	Held Beds
New Castle Annex (Contracted Beds)		1,999 457	2 9	18 0	21 9	4 3	15 2
Pendleton Correctional Facility		1,534	48	10	29	109	6
Wabash Valley Correctional Facility		1,683	8	<u>49</u>	<u>34</u>	<u>2</u>	<u>10</u>
	Total	5,673	67	77	93	118	33
	SECURE	CONFINE	EMENT UNI	ITS			
Adult Male							
Wabash Valley Correctional Facility		182	0	0	30	3	1
Westville Control Unit		<u>151</u>	$\frac{0}{2}$	$\frac{0}{2}$	<u>12</u>	2	0
	Total	333	0	0	42	5	1
	J	AIL BED (	COUNT				
Adult Male		1,128	N/A	N/A	N/A	N/A	N/A
Adult Female	Total	<u>177</u> 1,305	N/A	N/A	N/A	N/A	N/A
	CC	ONTRACTI	TD REDS				
			D DED5				
Adult Male		-	10	0	0	0	0
Bartholomew Co. Re-Entry		7 1	18 0	0 0	0 0	0 9	0 0
Cass Co. Re-Entry Clark Co. Re-Entry		4	21	0	0	9	0
Duvall Center Marion Co. Re-Entry		40	10	0	0	0	0
Elkhart Co. Re-Entry		10	2	0	0	0	0
Hendricks Co. Re-Entry		3	12	0	0	0	0
Lake Co. Re-Entry		19	1	0	0	0	0
Liberty Hall Re-Entry Facility		126	9	0	0	0	0
Tippecanoe County Re-Entry		6	14	0	0	0	0
Vanderburgh Co. Re-Entry Vigo Co. Re-Entry		1 7	19 3	0 0	0 0	0 0	0 0
Volunteers of America - Evansville		20	10	0	0	0	0
Whitley Co. Re-Entry		<u>1</u>	<u>9</u>	<u>0</u>	<u>0</u>	<u>0</u>	<u>0</u>
	Total	246	128	0	0	9	0
Adult Female							
Cass Co. Re-Entry		0	0	0	0	1	0
Craine House		20	0 7	0 0	0 0	0 0	0 0
Elkhart Co. Re-Entry Liberty Hall Re-Entry Facility		0 89	7 11	0	0	0	0
Volunteers of America - Evansville		13	7	0	0	0	0
Whitley Co. Re-Entry		<u>0</u>	<u>0</u>	<u>0</u>	<u>0</u>	<u>5</u>	<u>0</u>
	Total	122	25	0	0	6	0

Table 1 (Cont.)

#### JUVENILE OFFENDERS

Juvenile Male	March	General	Programs &	Segregation &		
	Ending	Population	Treatment	Infirmary	Down	Held
Camp Summit	Count 80	Vacancies 14	Vacancies 0	Vacancies	Beds 0	Beds 0
Logansport Juvenile Intake/Diagnostic Facility	23	0	0	8	0	0
North Central Juvenile Correctional Facility	117	57	0	0	0	0
Pendleton Juvenile Correctional Facility	151	206	<u>0</u>	29	0	<u>5</u>
Tot		277	0	38	0	5
Juvenile Female						
Madison Juvenile Correctional Facility	40	114	0	17	0	1
	TOTAL	LS				
	March Ending Count	General Population Vacancies	Programs & Treatment Vacancies	Segregation & Infirmary Vacancies	Down Beds	Held Beds
GRAND TOTAL FOR ALL ADULT MALES (Includes Jail Bed Count and Contracted Beds)	26,636	555	116	180	214	122
TOTAL FOR ADULT MALES IDOC FACILITIES ONLY	25,262	427	116	180	205	122
GRAND TOTAL FOR ALL ADULT FEMALES (Includes Jail Bed Count and Contracted Beds)	2,760	86	4	11	6	2
TOTAL FOR ADULT FEMALES IDOC FACILITIES ONLY	2,461	61	4	11	0	2
TOTAL FOR JUVENILE MALES	371	277	0	38	0	5
TOTAL FOR JUVENILE FEMALES	40	114	0	17	0	1
GRAND TOTAL FOR THE DEPARTMENT	29,807	1,032	120	246	220	130

(Includes Jail Bed Count and Contracted Beds)

GRAND TOTAL FOR THE DEPARTMENT (Excludes Jail Bed Count and Contracted Beds)

Sources: Planning Division Facility Body Count Report Planning Division Juvenile Daily Count Report OIS - Jail Bed Count Operational Support Services - Vacancy Report

(3)

28,134

879

120

246

205

130

#### Indiana Department of Correction Table 2 Operational Capacity Compared to Population, by Facility April 1, 2014

#### LEVEL 1

Chain O'Lakes Correctional Facility	February Operational Capacity	March	March Adjusted		
Chain O'Lakes Correctional Facility	-		Aujusteu	March	
Chain O'Lakes Correctional Facility	Conacity	Operational	•	Ending	Percent +/-
Chain O'Lakes Correctional Facility	Capacity	Capacity	Capacity*	Count	Capacity
	136	136	131	106	-19%
Edinburgh Correctional Facility	320	320	317	254	-20%
Henryville Correctional Facility	168	168	168	164	-2%
Miami Correctional Facility	204	204	204	183	-10%
New Castle Level One (Contracted Beds)	204	204	204	202	-1%
Pendleton Correctional Facility	220	220	218	205	-6%
Re-Entry Educational	420	420	414	388	-6%
South Bend Community Re-Entry Facility	172	4144	112	139	24%
Wabash Valley Correctional Facility	198	198	196	131	-33%
Westville Correctional Facility	<u>379</u>	<u>379</u>	<u>363</u>	327	<u>-10%</u>
Total	2,421	2,393	2,327	2,099	-10%
Adult Female					
Madison Correctional Facility	622	622	620	576	-7%
Jefferson Co. Re-Entry	46	46	46	46	0%
Total	668	668	666	622	-7%
	LEVEL 2				
Adult Male					
Branchville Correctional Facility	1,485	1,485	1451	1,460	1%
Indiana State Prison-Outside Facility	385	385	380	368	-3%
New Castle Correctional Facility (Contracted Beds)	2,431	2,431	2413	2,406	0%
Plainfield Correctional Facility	1,672	1,696	1690	1,675	-1%
Putnamville Correctional Facility	2,504	2,504	2502	2,491	0%
Short Term Offender Program (Contracted Beds)	868	868	862	862	0%
Westville Correctional Facility	2,886	2,886	2815	2,804	0%
Total	12,231	12,255	12,113	12,066	0%
Adult Female					
Rockville Correctional Facility	1,269	1,269	1258	1,218	-3%

LEVEL 3

#### Adult Male

	February Operational Capacity	March Operational Capacity	March Adjusted Operational Capacity*	March Ending Count	Percent +/- Capacity
Correctional Industrial Facility	1,455	1,455	1437	1,426	-1%
Miami Correctional Facility	2,984	2,984	2976	2,955	-1%
New Castle Psychiatric Unit (Contracted Beds)	128	128	123	123	0%
Reception-Diagnostic Center	<u>695</u>	<u>695</u>	<u>629</u>	587	<u>-7%</u>
Total	5,262	5,262	5,165	5,091	-1%
Adult Female					
Indiana Women's Prison	631	631	627	621	-1%
	LEVEL 4				

Adult Male

		February Operational Capacity	March Operational Capacity	March Adjusted Operational Capacity*	March Ending Count	Percent +/- Capacity
Indiana State Prison		2,067	2,067	2009	1,999	0%
New Castle Annex (Contracted Beds)		480	480	466	457	-2%
Pendleton Correctional Facility		1,710	1,736	1582	1,534	-3%
Wabash Valley Correctional Facility		<u>1,786</u>	1,786	<u>1691</u>	1,683	<u>0%</u>
	Total	6,043	6,069	5,748	5,673	-1%

SECURE CONFINEMENT UNITS										
Adult Male										
Wabash Valley Correctional Facility		216	216	182	182	0%				
Westville Control Unit		165	165	151	151	<u>0%</u>				
	Total	381	381	333	333	0%				

	JAIL	BED COUNT	**			
Adult Male		1,110	1,128	1,128	1,128	0%
Adult Female		120	177	177	<u>177</u>	0%
	Total	1,230	1,305	1,305	1,305	0%
	CONT	RACTED BE	CDS			
Adult Male						
Bartholomew Co. Re-Entry		25	25	25	7	-72%
Cass Co. Re-Entry		10	10	1	1	0%
Clark Co. Re-Entry		25	25	25	4	-84%
Duvall Center Marion Co. Re-Entry		50	50	50	40	-20%
Elkhart Co. Re-Entry		13	13	13	11	-15%
Hendricks Co. Re-Entry		15	15	15	3	-80%
Lake Co. Re-Entry		20	20	20	19	-5%
Liberty Hall Re-Entry		135	135	135	126	-7%
Fippecanoe County Re-Entry		20	20	20	6	-70%
Vanderburgh Co. Re-Entry		20	20	20	1	-95%
Vigo Co. Re-Entry		10	10	10	7	-30%
Volunteers of America - Evansville		30	30	30	20	-33%
Whitley Co. Re-Entry		<u>10</u>	<u>10</u>	<u>10</u>	<u>1</u>	-90%
	Total	383	383	374	246	-34%
Adult Female						
Cass Co. Re-Entry		1	1	0	0	0%
		-	-		-	270

Auun Female						
Cass Co. Re-Entry		1	1	0	0	0%
Craine House		20	20	20	20	0%
Elkhart Co. Re-Entry		7	7	7	0	-100%
Liberty Hall Re-Entry		100	100	100	89	-11%
Volunteers of America - Evansville		20	20	20	13	-35%
Whitley Co. Re-Entry		<u>5</u>	<u>5</u>	<u>0</u>	<u>0</u>	0%
	Total	153	153	147	122	-17%

Table 2 (Cont.)

#### JUVENILE OFFENDERS

Juvenile Male

		March							
	February	March	Adjusted	March					
	Operational	Operational	Operational	Ending	Percent +/-				
	Capacity	Capacity	Capacity*	Count	Capacity				
Camp Summit	95	95	94	80	-15%				
Logansport Juvenile Intake/Diagnostic Facility	92	92	84	23	-73%				
North Central Juvenile Correctional Facility	174	174	174	117	-33%				
Pendleton Juvenile Correctional Facility	<u>391</u>	<u>391</u>	357	151	-58%				
Total	752	752	709	371	-48%				
Juvenile Female									
Madison Juvenile Correctional Facility	172	172	154	40	-74%				

	TOTALS				
	February Operational Capacity	March Operational Capacity	March Adjusted Operational Capacity*	March Ending Count	Percent +/- Capacity
GRAND TOTAL FOR ALL ADULT MALES (Includes Jail Bed Count and Contracted Beds)	27,831	27,871	27,188	26,636	-2%
TOTAL FOR ADULT MALES IDOC FACILITIES ONLY	26,338	26,360	25,686	25,262	-2%
GRAND TOTAL FOR ALL ADULT FEMALES (Includes Jail Bed Count and Contracted Beds)	2,841	2,898	2,875	2,760	-4%
TOTAL FOR ADULT FEMALES IDOC FACILITIES ONLY	2,568	2,568	2,551	2,461	-4%
TOTAL FOR JUVENILE MALES	752	752	709	371	-48%
TOTAL FOR JUVENILE FEMALES	172	172	154	40	-74%
GRAND TOTAL FOR THE DEPARTMENT (Includes Jail Bed Count** and Contracted Beds)	31,596	31,693	30,926	29,807	-4%
GRAND TOTAL FOR THE DEPARTMENT (Excludes Jail Bed Count and Contracted Beds)	29,830	29,852	29,100	28,134	-3%

\*Adjusted Operational Capacity includes Intake Beds and excludes Down, Held, and Segregation/Infirmary Hold Beds.

\*\*Jail Bed Counts - IDOC offender Jail Bed holding is demand-based, therefore Jail Bed Percent Capacity is always 0%. Jail Bed Operational Capacity is determined by each county's availability and fluctuates from month to month.

Sources: Planning Division Facility Body Count Report Planning Division Juvenile Daily Count Report OIS - Jail Bed Count Operational Support Services - Vacancy Report

## Indiana Department of Correction Table 3

## Facility Population on the First Day of Each Month (Excludes County Jail ''Back-ups'' & Contracted Beds)

	Adult	Adult	Juvenile	Juvenile	
<u>2013</u>	Male	<b>Female</b>	<b>Male</b>	<b>Female</b>	<u>Total</u>
January	24,828	2,299	449	48	27,624
February	24,923	2,329	462	55	27,769
March	24,969	2,344	450	59	27,822
April	25,108	2,425	471	62	28,066
May	25,165	2,417	434	54	28,070
June	25,307	2,404	453	58	28,222
July	25,270	2,426	443	56	28,195
August	25,257	2,405	442	53	28,157
September	25,406	2,435	429	58	28,328
October	25,312	2,408	387	58	28,165
November	25,233	2,395	402	53	28,083
December	25,223	2,453	402	43	28,121

	Adult	Adult	Juvenile	Juvenile	
<u>2014</u>	Male	<b>Female</b>	<b>Male</b>	<b>Female</b>	<u>Total</u>
January	25,303	2,455	377	36	28,171
February	25,208	2,418	396	41	28,063
March	25,249	2,460	415	45	28,169
April	25,138	2,461	371	40	28,010

Planning Division Juvenile Daily Count Report

(7)

### Indiana Department of Correction Table 4 Parole Caseload on April 1, 2014

		Indiana	a Parolee	es	(	Other Ju	risdictio	n	
	Adult	Adult	Juvenile	Juvenile	Adult	Adult	Juvenile	Juvenile	
Parole District	Male	Female	<u>Male</u>	<b>Female</b>	Male	<b>Female</b>	Male	<b>Female</b>	<u>Total</u>
Interstate Compact (PD0)*	548	68	5	0	604	<i>83</i>	11	2	1,321
					District S	upervision ]	Breakdown	as follows:	
Re-Entry Parole (PD1)	577	109	2	0	42	5	2	1	738
Fort Wayne (PD2)	900	107	15	0	55	13	1	0	1,091
Indianapolis (PD3)	2,174	251	0	0	107	9	0	0	2,541
Evansville (P4A)	624	68	8	0	47	5	1	0	753
Terre Haute (P4B)	484	98	2	0	40	4	0	0	628
Bloomington (PD5)	503	70	2	1	20	4	2	0	602
Gary (PD6)	723	61	9	2	93	10	3	1	902
New Castle (PD7)	876	163	14	1	45	5	0	0	1,104
South Bend (PD8)	1,055	137	6	4	93	15	2	0	1,312
Madison (PD9)	346	63	3	0	62	13	0	0	487
Total	8,810	1,195	66	8	604	83	11	2	10,779

#### **Total Parole Population on the First Day of Each Month**

		Indiana	a Parolee	es	(	Other Ju	risdictio	n
	Adult	Adult	Juvenile	Juvenile	Adult	Adult	Juvenile	Juvenile
Calendar Year 2014	Male	<b>Female</b>	Male	Female	Male	<b>Female</b>	Male	<u>Female</u>
January	9,056	1,240	99	11	465	54	10	2
February	9,056	1,240	64	8	607	78	10	2
March	8,814	1,210	60	8	612	78	11	2
April	8,810	1,195	66	8	604	83	11	2
May								
une								
uly								
August								
eptember								
Detober								
November								

\* Includes Indiana parolees who are serving their parole in another state, as well as offenders from other States being supervised in Indiana (Interstate Compact)

Sources: Juvenile Services Parole Division SAS - juvparl2.pgm

December



## Adult Offender Statistics



#### Indiana Department of Correction Table 5 Monthly Admissions and Releases - Adult Offenders

(Includes County Jail "Back-ups" & Contracted Beds)

#### March 2014

ADMISSIONS	Male	Female
New Commitments	722	165
Parole Violators - New Commits	52	4
Parole Violators - Technical	147	17
Unsentenced (Safekeepers)	1	0
Return from Escape - Secure Facility	0	0
Return from Escape - Non-Secure Facility	2	0
Return from Escape - CTP Absconds	1	0
Court Supervision Violators - New Commits	125	26
Court Supervision Violators - Technical	278	64
Return from CTP - New Commits	0	0
Return from CTP - Technical	12	0
Unknown (Missing Data)	0	1
TOTAL ADMISSIONS	1,340	277
RELEASES		
Parole	726	88
Probation	376	79
Escape - Secure Facility	0	0
Walk-Away - Non-Secure Facility	2	1
Discharged	138	52
Unsentenced Discharged	1	0
Other (i.e. Death)	2	0
Community Transition Program (CTP)	121	21
CTP Absconds	5	1
Unknown (Missing Data)	0	0
TOTAL RELEASES	1,371	242

*Of the 722 new commitments of male felons, 381 (52.8%) had a prior commitment. Of the 165 new commitments of female felons, 47 (28.5%) had a prior commitment.* 

Effective July 1, 1999, misdemeanants are to be committed to DOC only under special circumstances (IC 11-12-6)

#### Indiana Department of Correction Table 6 New Admissions by County of Commitment - Adult Offenders

#### March 2014

			F	elony I	.evel						1	Felony L	evel		
County	Murder	FA	FB	FC	FD	Other*	Total	County	Murder	FA	FB	FC	FD	Other*	Total
Adams	0	1	1	1	0	0	3	Madison	0	1	14	11	12	0	38
Allen	0	4	16	12	25	0	57	Marion	2	9	48	36	75	0	170
Bartholomew	0	0	5	0	1	0	6	Marshall	0	0	4	0	5	0	9
Benton	0	0	0	0	1	0	1	Martin	0	0	0	0	0	0	0
Blackford	0	0	2	3	2	0	7	Miami	0	0	3	1	2	0	6
Boone	0	0	1	1	6	0	8	Monroe	0	1	1	4	3	0	9
Brown	0	0	0	0	3	0	3	Montgomery	0	0	2	1	2	0	5
Carroll	0	0	0	0	3	0	3	Morgan	0	0	4	6	6	0	16
Cass	0	0	0	3	0	0	3	Newton	0	1	0	0	1	0	2
Clark	0	2	7	2	4	0	15	Noble	0	1	2	5	4	0	12
Clay	0	0	1	0	3	0	4	Ohio	0	0	0	1	0	0	1
Clinton	0	1	4	5	7	0	17	Orange	0	0	2	0	1	0	3
Crawford	0	1	0	0	1	0	2	Owen	0	0	0	0	1	0	1
Daviess	0	0	2	1	0	0	3	Parke	0	0	1	1	3	0	5
Dearborn	0	0	7	7	24	0	38	Perry	0	1	0	2	3	0	6
Decatur	0	0	4	0	3	0	7	Pike	0	0	1	0	0	0	1
DeKalb	0	0	1	1	1	0	3	Porter	0	0	3	3	1	0	7
Delaware	0	0	3	1	1	0	5	Posey	0	0	6	0	2	0	8
Dubois	0	0	0	1	3	0	4	Pulaski	0	0	1	1	0	0	2
Elkhart	0	6	9	5	8	0	28	Putnam	0	1	1	2	6	0	10
Fayette	0	1	1	2	7	0	11	Randolph	0	0	0	1	0	0	1
Floyd	1	2	3	2	3	0	11	Ripley	0	2	4	1	2	0	9
Fountain	0	0	1	0	0	0	1	Rush	0	0	3	1	2	0	6
Franklin	0	0	2	0	7	0	9	St. Joseph	1	2	7	13	13	0	36
Fulton	0	0	0	1	2	0	3	Scott	0	0	2	3	5	0	10
Gibson	0	1	1	2	0	0	4	Shelby	0	1	6	2	17	0	26
Grant	0	2	2	2	4	0	10	Spencer	0	0	0	0	0	0	0
Greene	2	0	1	1	2	0	6	Starke	0	0	1	0	1	0	2
Hamilton	1	0	4	6	31	0	42	Steuben	0	1	1	2	1	0	5
Hancock	0	0	0	3	4	0	7	Sullivan	0	0	0	0	0	0	0
Harrison	0	1	4	0	3	0	8	Switzerland	0	0	0	0	0	0	0
Hendricks	0	0	0	3	8	0	11	Tippecanoe	0	1	5	11	26	0	43
Henry	0	2	3	1	2	0	8	Tipton	0	0	0	0	0	0	0
Howard	0	0	0	1	10	0	11	Union	0	0	0	2	1	0	3
Huntington	0	0	1	2	10	0	13	Vanderburgh	1	4	8	7	15	0	35
Jackson	0	0	2	4	3	0	9	Vermillion	0	0	0	0	0	0	0
Jasper	0	0	1	1	2	0	4	Vigo	0	1	4	1	3	0	9
Jay	0	0	4	0	2	0	6	Wabash	0	0	3	1	5	0	9
Jefferson	0	0	7	2	4	0	13	Warren	0	0	0	0	0	0	0
Jennings	0	0	5	4	6	0	15	Warrick	0	0	0	0	2	0	2
Johnson	0	0	5	3	16	0	24	Washington	0	0	2	0	4	0	6
Knox	0	1	0	0	1	0	2	Wayne	2	1	2	3	11	0	19
Kosciusko	0	0	0	2	0	0	2	Wells	0	0	1	2	8	0	11
LaGrange	0	1	0	1	2	0	4	White	0	0	2	1	2	0	5
Lake	1	0	9	9	11	0	30	Whitley	0	0	2	1	3	0	6
LaPorte	0	0	8	2	0	0	10	Unknown**	0	0	0	0	0	2	2
Lawrence	0	1	1	0	2	0	4	Total	11	55	274	223	486	2	1,051

Data based on Most Serious Offense and includes only New- and Recommitments.

Parole violators are not included.

\*"Other" may include missing, habitual offense, contempt of court, or misdemeanor.

\*\*"Unknown" represents offenders who were sentenced to DOC, but County of Commitment data was unavailable.

Source: Prsadm7.pgm

#### Indiana Department of Correction Table 7

#### Release Type by County of Commitment - Adult Offenders

#### March 2014

		Release	е Туре					Release	е Туре		
County	Parole	Probation	Discharged	СТР	Total	County	Parole	Probation	Discharged	СТР	Total
Adams	5	1	1	0	7	Madison	27	21	4	6	58
Allen	45	16	12	15	88	Marion	191	66	53	18	328
Bartholomew	9	1	2	4	16	Marshall	2	3	4	0	9
Benton	0	3	0	0	3	Martin	0	0	0	0	0
Blackford	0	4	0	2	6	Miami	3	1	0	0	4
Boone	6	3	1	0	10	Monroe	19	4	2	1	26
Brown	0	0	0	0	0	Montgomery	9	5	2	3	19
Carroll	1	2	0	1	4	Morgan	4	5	0	0	9
Cass	3	0	0	1	4	Newton	0	1	0	0	1
Clark	5	7	3	2	17	Noble	12	4	2	2	20
Clay	1	4	0	1	6	Ohio	1	3	0	0	4
Clinton	10	9	0	1	20	Orange	0	0	0	0	0
Crawford	1	0	0	0	1	Owen	5	1	0	0	6
Daviess	3	4	0	0	7	Parke	3	3	2	3	11
Dearborn	12	24	7	1	44	Perry	5	1	1	0	7
Decatur	5	2	0	0	7	Pike	0	0	0	0	0
DeKalb	1	2	0	0	3	Porter	7	4	2	0	13
Delaware	5	2	0	1	8	Posey	0	1	2	0	3
Dubois	1	1	0	0	2	Pulaski	1	1	0	0	2
Elkhart	27	13	6	4	50	Putnam	2	5	1	1	9
Fayette	3	4	1	3	11	Randolph	0	0	0	0	0
Floyd	5	13	0	2	20	Ripley	1	6	0	0	7
Fountain	4	1	0	0	5	Rush	1	2	0	1	4
Franklin	0	13	0	0	13	St. Joseph	27	14	8	10	59
Fulton	2	2	0	0	4	Scott	3	7	3	0	13
Gibson	2	1	1	1	5	Shelby	10	4	3	4	21
Grant	9	6	3	4	22	Spencer	1	0	0	0	1
Greene	0	3	0	0	3	Starke	5	2	1	1	9
Hamilton	22	23	6	1	52	Steuben	5	0	0	1	6
Hancock	3	1	0	3	7	Sullivan	0	3	0	0	3
Harrison	0	5	0	0	5	Switzerland	0	0	0	0	0
Hendricks	11	0	9	0	20	Tippecanoe	11	25	1	2	39
Henry	10	2	0	1	13	Tipton	0	0	0	0	0
Howard	7	9	3	5	24	Union	1	0	2	0	3
Huntington	6	12	3	0	24	Vanderburgh	37	3	12	6	58
Jackson	8	12	4	0	13	Vermillion	4	0	0	0	4
Jasper	0	0	4	0	0	Vigo	7	8	2	3	20
Jay	3	1	0	1	5	Wabash	4	6	2	2	20 14
Jefferson	6	1	0	1	8	Warren	4	0	0	1	14
Jennings	6	1	4	0	8 11	Warrick	2	1	0	2	5
	35	8	4	1	48	Washington	6	3	1	0	10
Johnson Knox	33 4	8 2	4	0	48 7	-	32	3 9	4	0	45
Knox Kosciusko	4 10	2 3	1 0	0	13	Wayne Wells	32 6	9 4	4	0	45 11
		3 4	0 3	1	13	White	6 0	4	0	1	0
LaGrange Lake	2 38	4 5	3 2	1 16	10 61	Whitley	0	0	0	0	0
	38 4	3 7	2 0			•			0		
LaPorte Lawrence	4 6	3	0	0 0	11 9	<u>Unknown*</u> Total	14 814	0 455	1 191	1 142	16 <b>1,602</b>
Lawrence	U	3	0	0	7	10131	014	433	191	144	1,002

This data excludes Temporary Moves, Safekeepers, Predispositions, Escapes, Deaths, releases from CTP and releases from Out of State Parole.

\*"Unknown" represents offenders who were sentenced to DOC, but County of Commitment data was unavailable.

Source: prisrel7.pgm

### Indiana Department of Correction Table 8 The Number of Department of Correction Offenders Held in County Jails\*

	Adult	Adult		Adult	Adult		Adult	Adult
<u>County</u>	<u>Male</u>	<u>Female</u>	<u>County</u>	<u>Male</u>	<u>Female</u>	<u>County</u>	<u>Male</u>	<u>Female</u>
Adams	1	0	Hendricks	22	6	Pike	12	0
Allen	40	12	Henry**	5	1	Porter	0	0
Bartholomew	7	0	Howard	30	8	Posey	16	0
Benton	1	0	Huntington	7	4	Pulaski**	3	0
Blackford**	11	2	Jackson	9	2	Putnam**	17	0
Boone	2	2	Jasper	0	2	Randolph	1	2
Brown	4	0	Jay	3	0	Ripley	5	4
Carroll	5	0	Jefferson	5	0	Rush	2	0
Cass	8	1	Jennings	3	4	St. Joseph	65	5
Clark	21	2	Johnson	11	3	Scott	3	1
Clay	8	0	Knox**	13	2	Shelby	26	6
Clinton	34	5	Kosciusko	13	3	Spencer**	8	0
Crawford**	20	0	LaGrange	18	1	Starke	0	3
Daviess	12	1	Lake	17	4	Steuben	9	2
Dearborn	23	7	LaPorte	22	0	Sullivan	4	0
Decatur	2	0	Lawrence	0	2	Switzerland	0	0
DeKalb	3	0	Madison	8	5	Tippecanoe	36	4
Delaware	9	6	Marion	79	8	Tipton	1	0
Dubois	1	0	Marshall	9	4	Union	0	0
Elkhart	24	3	Martin	1	0	Vanderburgh	42	3
Fayette	11	2	Miami	13	0	Vermillion	4	0
Floyd	19	2	Monroe	9	1	Vigo	5	0
Fountain	0	0	Montgomery	5	0	Wabash	2	1
Franklin	5	0	Morgan	23	5	Warren	0	0
Fulton	10	0	Newton	3	0	Warrick	23	0
Gibson	12	1	Noble	46	0	Washington	8	0
Grant	11	2	Ohio	0	0	Wayne	46	20
Greene	11	0	Orange**	0	0	Wells**	21	1
Hamilton	25	7	Owen	3	2	White	6	1
Hancock	21	1	Parke	13	0	<u>Whitley</u>	<u>1</u>	<u>0</u>
Harrison**	4	0	Perry	7	1	Total	1,128	177

#### April 1, 2014

\* Data is based on known frequencies reported by the counties, some county data may be missing

\*\* County Jail Substance Abuse Programs

Source: Offender Movement

## Indiana Department of Correction Table 9 Community Transition Program Average Daily Populations

<u>Month</u> January	<b>2010</b> 450	<u>2011</u> 544	<u>2012</u> 483	<u><b>2013</b></u> 493	<u>2014</u> 521
February	422	530	474	475	511
March	445	495	483	511	492
April	475	506	586	510	
May	501	520	514	509	
June	536	523	506	522	
July	577	534	520	533	
August	614	509	511	495	
September	568	497	502	513	
October	572	454	501	527	
November	578	468	498	558	
December	<u>560</u>	<u>479</u>	<u>492</u>	<u>544</u>	
YEARLY AVERAGE	525	505	506	516	508

Source: CTP Database and OIS Warmbody

### Indiana Department Of Correction Table 10 Community Transition Program March 2014 Release Information

	mber of offenders eligible to be	released during February 2014 =	682
	Felony A and B total = $1$	332	
	Felony C total =	224	
	Felony D total =	124	
	Murder =	2	
Total nu	mber of offenders transitioned	to counties for CTP =	153
	By default (lack of response fro	m judge)	
	Felony A or B $=$	0	
	Felony C $=$	28	
	Felony D =	17	
	By approval by court order from	n judge	
	Felony A or B $=$	73	
	Felony C $=$	21	
	Felony D =	13	
	Murder =	1	
i otai n		to counties then returned to DOC due to al upon receipt of offender) =	0
Total nu	mber of court ordered denials		376
Total nu	Felony A or B $=$	166	376
Total nu	Felony A or B = Felony C =	166 139	376
Total nu	Felony A or B = Felony C = Felony D =	166 139 71	376
Total nu	Felony A or B = Felony C =	166 139	376
	Felony A or B = Felony C = Felony D = Murder =	166 139 71 0	376
	Felony A or B = Felony C = Felony D = Murder =	166 139 71	
	Felony A or B = Felony C = Felony D = Murder =	166 139 71 0	376 73
Tota	<pre>Felony A or B = Felony C = Felony D = Murder = I number of Felony A or B, or N from judge) = mber of offenders who became to CTP commencement date ( Release Date, change in warra</pre>	166 139 71 0	73
Tota	<pre>Felony A or B = Felony C = Felony D = Murder = I number of Felony A or B, or M from judge) = mber of offenders who became to CTP commencement date ( Release Date, change in warra other miscellaneous) =</pre>	166 139 71 0 Murder denials by default (no response ineligible after eligibility determined but prior reasons include change in Earliest Possible int status, released to probation or to parole,	
Tota	<pre>Felony A or B = Felony C = Felony D = Murder = I number of Felony A or B, or N from judge) = mber of offenders who became to CTP commencement date ( Release Date, change in warra other miscellaneous) = Felony A or B =</pre>	166 139 71 0 Aurder denials by default (no response ineligible after eligibility determined but prior reasons include change in Earliest Possible ant status, released to probation or to parole, 21	73
Tota	<pre>Felony A or B = Felony C = Felony D = Murder = I number of Felony A or B, or M from judge) = mber of offenders who became to CTP commencement date ( Release Date, change in warra other miscellaneous) = Felony A or B = Felony C =</pre>	166 139 71 0 Murder denials by default (no response ineligible after eligibility determined but prior reasons include change in Earliest Possible int status, released to probation or to parole, 21 36	73
Tota	<pre>Felony A or B = Felony C = Felony D = Murder = I number of Felony A or B, or N from judge) = mber of offenders who became to CTP commencement date ( Release Date, change in warra other miscellaneous) = Felony A or B = Felony C = Felony D =</pre>	166 139 71 0 Aurder denials by default (no response ineligible after eligibility determined but prior reasons include change in Earliest Possible int status, released to probation or to parole, 21 36 23	73
Tota	<pre>Felony A or B = Felony C = Felony D = Murder = I number of Felony A or B, or M from judge) = mber of offenders who became to CTP commencement date ( Release Date, change in warra other miscellaneous) = Felony A or B = Felony C =</pre>	166 139 71 0 Murder denials by default (no response ineligible after eligibility determined but prior reasons include change in Earliest Possible int status, released to probation or to parole, 21 36	73

#### Indiana Department of Correction Table 11 Total Number of Felony Offenses Committed to the Indiana Department of Correction

#### March 2014

-1)	Secondary Offense	SI F	EX		EX
	Secondary Offense	F			
-1)			M	F	
		1	10	1	
		1	10	1	
		Ma	r-14	T Cal	l'hi en
		SI	EX	s	E
	Secondary Offense	F	М	F	
g or Causing an Offense (35-41-2-4)	Child Molesting (35-42-4-3)	-	-	2	
	Murder (35-42-1-1)	-	-	-	
	Voluntary Manslaughter (35-42-1-3)	-	1	-	
mit a Felony (35-41-5-1)	Child Molesting (35-42-4-3)	-	1	-	
	Kidnapping (35-42-3-2)	-	-	-	
	Murder (35-42-1-1)	-	2	-	
2-1)		-	5	-	
(35-42-4-3)		-	32	-	
41-5-2)	Child Molesting (35-42-4-3)	1	-	1	
,		-	1	-	
		-	-	1	
	· · · ·		2		
				_	
		-	1	-	
Conduct (35 42 4 2)	Robbery (35-42-5-1)	-	-	-	
		-			
• • •					
		5			
		-		1	
		-		-	
		-			
		-		2	
laughter (35-42-1-3)		-		-	_
		8	76	21	
		Ma	r-14	T Cal	ſh er
		SI	EX	S	E
	Secondary Offense	F	М	F	
ery (35-42-2-1.5)		1	2	2	
or Causing an Offense (35-41-2-4)	Burglary (35-43-2-1)	1	1	1	
	Dealing Cocaine or Narcotic Drug (35-48-4-1)	-	-	-	
	Dealing Methamphetamine (35-48-4-1.1)	-	-	1	
	Dealing Sched I, II, or III Cntrld Sub (35-48-4-2)	-	1	-	
	Possession Methamphetamine (35-48-4-6.1)	-	1	-	
	Robbery (35-42-5-1)	-	-	-	
0	• • •				
	g or Causing an Offense (35-41-2-4) mit a Felony (35-41-5-1) (2-1) (35-42-4-3) 41-5-2) e Conduct (35-42-4-2) or Narcotic Drug (35-48-4-1) phetamine (35-48-4-1) II, or III Cntrld Sub (35-48-4-2) endent/Death (35-48-4-2) endent/Death (35-48-4-6.1) ) 5-1) laughter (35-42-1-3) tery (35-42-2-1.5) g or Causing an Offense (35-41-2-4)	cor Causing an Offense (35-41-2-4)       Child Molesting (35-42-4-3)         Murder (35-42-1-1)       Voluntary Manslaughter (35-42-1-3)         mit a Felony (35-41-5-1)       Child Molesting (35-42-4-3)         Kidnapping (35-42-3)       Kidnapping (35-42-3-2)         Murder (35-42-4-3)       Murder (35-42-4-3)         (35-42-4-3)       Child Molesting (35-42-4-3)         Dealing Cocaine or Narcotic Drug (35-48-4-1)       Dealing Methamphetamine (35-48-4-1)         Dealing Methamphetamine (35-48-4-1)       Rape (35-42-4-1)         Rape (35-42-4-1)       Robbery (35-42-5-1)         e Conduct (35-42-4-1)       Robbery (35-42-5-1)         or Narcotic Drug (35-48-4-1)       Dealing Cocaine or Narcotic Drug (35-48-4-1)         phetamine (35-48-4-1)       Phetamine (35-48-4-1)         stamphetamine (35-48-4-1)       Phetamine (35-48-4-1)         b       Scondary Offense         terry (35-42-2-1.5)       Secondary Offense         terry (35-42-2-1.5)       Burglary (35-43-2-1)         caing Cocaine or Narcotic Drug (35-48-4-1)       Dealing Cocaine or Narcotic Drug (35-48-4-1)         Dealing Cocaine or Narcotic Drug (35-48-4-1)       Dealing Methamphetamine (35-48-4-1)         Dealing Cocaine or Narcotic Drug (35-48-4-1)       Dealing Sched 1, 11, or III Chtrld Sub (35-48-4-2)	Secondary Offense         F           g or Causing an Offense (35-41-2-4)         Child Molesting (35-42-4-3)         -           Murder (35-42-1-1)         -         Voluntary Manslaughter (35-42-1-3)         -           mit a Felony (35-41-5-1)         Child Molesting (35-42-4-3)         -         -           Murder (35-42-1-1)         Child Molesting (35-42-4-3)         -         -           2-1)         -         -         -         -           (35-42-4-3)         -         -         -         -           41-5-2)         Child Molesting (35-42-4-3)         1         -	ror Causing an Offense (35-41-2-4) Nurder (35-42-1-1) voluntary Manslaughter (35-42-1-3) mit a Felony (35-41-5-1) mit a Felony (35-41-5-1) Child Molesting (35-42-4-3) (Child Molesting (35-42-4-3) (St-42-4-3) 41-5-2) 2-1) (35-42-4-3) 41-5-2) Child Molesting (35-42-4-3) (Child Molesting (35-42-4-3) (Child Molesting (35-42-4-3) (Child Molesting (35-42-4-3) (Child Molesting (35-42-4-3) (Child Molesting (35-42-4-3) (St-42-4-3) 41-5-2) Child Molesting (35-42-4-3) (Child Molesting (35-42-4-3) (Child Molesting (35-42-4-3) (Child Molesting (35-42-4-3) (Child Molesting (35-42-4-3) (Child Molesting (35-42-4-1) (Child Molesting (35-43-4-1) (Child Molesting (35-43-4-1) (Ch	Secondary Offense         F         M         F           g or Causing an Offense (35-41-2-4)         Child Molesting (35-42-4-3)         -         2           Murder (35-42-1-1)         -         -         2           mit a Felony (35-41-5-1)         Child Molesting (35-42-4-3)         -         -         -           Murder (35-42-1-1)         -         -         -         -         -           Murder (35-42-1-3)         -         1         -         -         -         1         -         -         -

Arson (35-43-1-1) 2 6 Attempt to Commit a Felony (35-41-5-1) Aggravated Battery (35-42-2-1.5) 1 --Burglary (35-43-2-1) 1 2 Carjacking (35-42-5-2) 2 Dealing Cocaine or Narcotic Drug (35-48-4-1) 1 1 Dealing Sched I, II, or III Cntrld Sub (35-48-4-2) 1 Robbery (35-42-5-1) 3 8 Battery (35-42-2-1) 5 Burglary (35-43-2-1) 5 56 26 191 Carjacking (35-42-5-2) 4 6 Child Molesting (35-42-4-3) 8 1 30 Conspiracy (35-41-5-2) Aggravated Battery (35-42-2-1.5) 1 -Arson (35-43-1-1) 1 Burglary (35-43-2-1) 2 \_ -Criminal Confinement (35-42-3-3) 1 1 Dealing Cocaine or Narcotic Drug (35-48-4-1) 1 -3 5 Dealing Methamphetamine (35-48-4-1.1) 1 2 6 1 Dealing Sched I, II, or III Cntrld Sub (35-48-4-2) --1 Possession Methamphetamine (35-48-4-6.1) -1 -1 Rape (35-42-4-1) 1 -1 Robbery (35-42-5-1) -1 -4 Criminal Confinement (35-42-3-3) 1 34 8 Criminal Deviate Conduct (35-42-4-2) 3 8 -Dealing Cocaine or Narcotic Drug (35-48-4-1) 4 46 23 140 Dealing Methamphetamine (35-48-4-1.1) 12 55 32 150 Dealing Sched I, II, or III Cntrld Sub (35-48-4-2) 22 12 30 69 Dealing Sched IV Cntrld Sub (35-48-4-3) 2 4

Voluntary Manslaughter (35-42-1-3) B Felony Total	- 40	1 309	- 150	2 944
Sexual Misconduct with a Minor (35-42-4-9)	1	9	3	21
Security Fraud (23-19-5-1)	-	-	-	1
Robbery (35-42-5-1)	-	39	10	131
Rape (35-42-4-1)	-	3	-	8
Possession of Cocaine or Narcotic Drug (35-48-4-6)	-	2	5	7
Possession Methamphetamine (35-48-4-6.1)	2	5	7	12
Operating Vehicle Intoxicated/Death (9-30-5-5)	-	1	1	6
Neglect of a Dependent (35-46-1-4)	1	1	2	1
Incest (35-46-1-3)	-	2	-	3
Felon in Possession of a Firearm (35-47-4-5)	-	19	2	51
Escape/Failure to Return (35-44-3-5)	-	2	-	3
Dealing Sched V Cntrld Sub (35-48-4-4)	-	-	1	-

			Mar-14 SEX		Cal	'his end: EX
Felony Level	Primary Offense	Secondary Offense	F	м	F	
C Felony	Aiding, Inducing or Causing an Offense (35-41-2-4)	Auto Theft, Receiving Stolen Parts (35-43-4-2.5)	-	-	-	
		Battery (35-42-2-1)	-	-	-	
		Burglary (35-43-2-1)	-	1	1	
		Criminal Recklessness (35-42-2-2)	-	1	-	
		Escape/Failure to Return (35-44-3-5)	1	-	1	
		Fraud on Financial Institution (35-43-5-8)	-	-	-	
	Arson (35-43-1-1)		-	-	-	
	Assisting a Criminal (35-44-3-2)		-	3	1	
	Attempt to Commit a Felony (35-41-5-1)	Burglary (35-43-2-1)	-	3	-	
		Criminal Recklessness (35-42-2-2)	-	1	-	
		Dealing Sched IV Controlled Substance (35-48-4-3)	-	-	-	
		Escape/Failure to Return (35-44-3-5)	-	1	1	
		Fraud on Financial Institution (35-43-5-8)	-	1	-	
		Possession of Controlled Substance (35-48-4-7)	-	1	-	
		Robbery (35-42-5-1)	-	3	-	
	Auto Theft, Receiving Stolen Parts (35-43-4-2.5)		-	-	-	
	Battery (35-42-2-1)		3	29	9	
	Battery by Bodily Waste (35-42-2-6)		1	-	1	
	Bribery (35-44-1-1)		-	-	-	
	Burglary (35-43-2-1)		5	40	12	
	Carrying Handgun w/o License (35-47-2-23)		-	6		
	Check Fraud (35-43-5-12)		_	-	_	
	Child Exploitation (35-42-4-4)		-	_	1	
	Child Molesting (35-42-4-3)			17		
	Child Solicitation (35-42-4-6)			17		
	Conspiracy (35-41-5-2)	Burglary (35-43-2-1)	-	1	-	
	Conspiracy (55-41-5-2)	Child Molesting (35-42-4-3)	1	-	1	
		Dealing Marijuana, Hash Oil, or Hashish (35-48-4-10)	1	-	1	
		Forgery (35-43-5-2)	1	1	1	
			1		1	
		Possession Methamphetamine (35-48-4-6.1)	-	1	-	
		Robbery (35-42-5-1) Tracfficience with an Armota (25-44-2-0)	-	1	-	
	Controlly 1 C. L. Jones D. P. (1997) (27, 49, 4, 14)	Trafficking with an Inmate (35-44-3-9)	-	-	-	
	Controlled Substance Registration (35-48-4-14)		-	1	1	
	Corrupt Business Influence (35-45-6-2)		3	3	4	
	Criminal Confinement (35-42-3-3)		-	7 2	1	
	Criminal Recklessness (35-42-2-2)		-		1	
	Dangerous Possession of a Handgun (35-47-10-5)		-	-	-	
	Dealing Marijuana, Hash Oil, or Hashish (35-48-4-10)		-	2	-	
	Dealing Sched IV Controlled Substance (35-48-4-3)		1	4	2	
	Dealing/Poss. Look-Alike Subs (35-48-4-4.6)		1	-	3	
	Disarm/Attempt to Disarm an Officer (35-44.1-3-2)		-	1	-	
	Escape/Failure to Return (35-44-3-5)		1	5	6	
	FCB6		-	-	-	
	Failure to Register as a Sex Offender (11-8-8-17)		-	5	-	
	Failure to Stop Accident/Death (9-26-1-8)		-	2	-	
	Firearm w/in One Mile of School (35-47-2-1)		-	6	-	
	Forgery (35-43-5-2)		32	33	48	
	Fraud on Financial Institution (35-43-5-8)		3	3	4	
	Handgun Violation (35-47-2-7)		-	3	1	
	Incest (35-46-1-3)		-	1	1	
	Intimidation (35-45-2-1)		-	4	2	
	Neglect of a Dependent (35-46-1-4)		4	3	15	
	Non-Support of Dependent Child (35-46-1-5)		-	4	-	
	Obliterating Handgun I.D. (35-47-2-18)		-	3	-	
	Operating Vehicle Intox-Prior/Minor Passenger (9-30-5-3)		-	-	1	
	Operating Vehicle Intoxicated/Death (9-30-5-5)		-	2	-	
	Operating Vehicle Intoxicated/Injury (9-30-5-4)		-	2	1	
	Operating Vehicle w/Lifetime Suspension (9-30-10-17)		1	17	2	
	Possession - Machine Gun or Bomb (35-47-5-8)		-	-	-	
	Possession - Syringe/Needle (16-42-19-18)		-	-	-	
	Possession - Syringe/Needle (16-42-19-18) Possession Methamphetamine (35-48-4-6.1)		-	4	4	

	Possession of Controlled Substance (35-48-4-7)	1	6	4	16
	Possession of Precursors (35-48-4-14.5)	1	8	4	17
	Promoting Prostitution (35-45-4-4)	-	-	-	1
	Reckless Homicide (35-42-1-5)	1	2	1	8
	Resisting Law Enforcement (35-44.1-3-1)	-	1	-	2
	Robbery (35-42-5-1)	5	12	7	4
	Security Sale Fraud (23-2-6-3)	-	-	-	
	Sexual Battery (35-42-4-8)	-	-	-	
	Sexual Misconduct with a Minor (35-42-4-9)	-	6	-	1
	Stalking (35-45-10-5)	-	-	-	
	Theft, Receiving Stolen Property (35-43-4-2)	-	2	-	
	Trafficking with an Inmate (35-44-3-9)	1	2	2	
	Vicarious Sexual Gratification (35-42-4-5)	-	1	-	
	Welfare Fraud (35-43-5-7)	1	-	3	
C Felony Total		70	278	151	9

				r-14 EX	Cal	'his end EX
Felony Level	Primary Offense	Secondary Offense	F	M	F	
D Felony	Aiding, Inducing or Causing an Offense (35-41-2-4)	Failure to Register as a Sex Offender (11-8-8-17)	-	1	-	-
		Operating Vehicle Intoxicated-Endanger (9-30-5-2)	-	-	-	
		Residential Entry (35-43-2-1.5)	-	-	1	
		Theft, Receiving Stolen Property (35-43-4-2)	1	1	2	
	Arson (35-43-1-1)	There, Receiving Stolen Property (55-45-4-2)		1	2	
	Assisting a Criminal (35-44-3-2)			1	1	
		Auto Thaft Bearing Stales Basts (25 42 4 2 5)	-	1	1	
	Attempt to Commit a Felony (35-41-5-1)	Auto Theft, Receiving Stolen Parts (35-43-4-2.5)	-	-	-	
		Residential Entry (35-43-2-1.5)	-	-	-	
		Sexual Misconduct with a Minor (35-42-4-9)	-	-	-	
		Theft, Receiving Stolen Property (35-43-4-2)	1	2	1	
	Auto Theft, Receiving Stolen Parts (35-43-4-2.5)		2	19	5	
	Battery (35-42-2-1)		5	10	15	
	Battery by Bodily Waste (35-42-2-6)		-	3	-	
	Burglary (35-43-2-1)		-	-	-	
	Check Deception (35-43-5-5)		-	-	-	
	Check Fraud (35-43-5-12)		1	-	3	
	Child Exploitation (35-42-4-4)		-	-	-	
	Child Pornography (35-42-4-4)		-	_	_	
	Child Seduction (35-42-4-7)		_	_	_	
	Computer Tampering (35-43-1-4)		-	-	-	
		Community (25.42.1.4)	-	-	-	
	Conspiracy (35-41-5-2)	Computer Tampering (35-43-1-4)	-	-	-	
		Dealing Marijuana, Hash Oil, or Hashish (35-48-4-10)	-	-	-	
		Possession of Methamphetamine (35-48-4-6.1)	-	-	-	
		Possession of Precursors (35-48-4-14.5)	1	-	1	
		Theft, Receiving Stolen Property (35-43-4-2)	-	-	-	
	Controlled Substance Registration (35-48-4-14)		1	3	6	
	Criminal Confinement (35-42-3-3)		-	4	-	
	Criminal Gang Activity (35-45-9-3)		-	-	1	
	Criminal Mischief (35-43-1-2)		-	4	-	
	Criminal Recklessness (35-42-2-2)		1	13	5	
	Criminal Trespass (35-43-2-2)		1	3	2	
	Cruelty to Animals (35-46-3-12)		-	-	-	
	Cultivation of Marijuana (35-48-4-1)		-	1	_	
	Dealing Counterfeit Substance (35-48-4-5)		_		2	
	Dealing Marijuana, Hash Oil, or Hashish (35-48-4-10)			3	1	
			-	2	-	
	Dealing Sched V Controlled Substance (35-48-4-4)		-			
	Dealing Subs. Represent as Cntrld Subs. (35-48-4-4.5)		1	1	1	
	Dissemination of Matter Harmful to Minor (35-49-3-3)		1	1	1	
	Domestic Battery (35-42-2-1.3)		1	22	5	
	Driving While Intoxicated (9-11-2-3)		-	-	-	
	Driving While Suspended/Oper Veh HTV (9-30-10-16)		7	23	16	
	Driving While Suspended/Oper Veh HTV (9-30-19-16)		-	1	-	
	Driving While Suspended/Restricted (9-12-3-1)		-	-	1	
	Fail to Stop Accident w/Injury (9-26-1-1)		-	-	1	
	Failure to Appear (35-44-3-6)		1	1	2	
	Failure to Register as a Sex Offender (11-8-8-17)		-	5	-	
	Failure to Return to Lawful Detention (35-44-3-5)		7	13	18	
	False Reporting (35-44-2-2)		-		1	
	Forgery, Counterfeit (35-43-5-2)		_	1	2	
	Fraud (35-43-5-4)			8	5	
			-	0		
	Habitual Offender Substance Abuse (35-50-2-10)		-		1	
	Identity Deception (35-43-5-3.5)		7	1	13	
	Illegal Possession of VIN Plate (9-18-8-15)		-	-	-	
	Impersonation of a Public Servant (35-44-2-3)		-	-	-	
	Intimidation (35-45-2-1)		-	12	2	
	Invasion of Privacy (35-46-1-15.1)		2	4	3	
	Legend Drug Deception (35-43-10-3)		-	-	-	
	Maintaining a Common Nuisance (35-48-4-13)		3	18	18	
	Manufacture Paraphernalia (35-48-4-8.1)		-	-	-	
	Medicaid Fraud (35-43-5-7.1)		-	-	1	
					-	

Welfare Fraud (35-43-5-7)	1 184	- 608	1 621	230
Voyeurism (35-45-4-5)	-	-	-	4
Violation-1935 Firearms (35-47-5-4.1)	-	-	-	1
Vicarious Sexual Gratification (35-42-4-5)	-	-	-	2
Theft, Receiving Stolen Property (35-43-4-2)	58	175	207	66
Synthetic ID Deception (35-43-5-3.8)	-	-	1	2
Strangulation (35-42-2-9)	1	10	2	38
Sexual Misconduct with a Minor (35-42-4-9)	-	1	-	2
Sexual Misconduct (35-44-1-5)	-	-	-	1
Sexual Battery (35-42-4-8)	-	5	1	12
Resisting Law Enforcement (35-44-3-3)	6	29	9	10
Residential Entry (35-43-2-1.5)	-	5	5	34
Public Indecency (35-45-4-1)	1	-	1	1
Prostitution (35-45-4-2)	1	-	10	-
Prescription Fraud (35-43-5-1)	-	-	1	-
Possession/Use of Legend Drug (16-42-19-13)	2	-	5	12
Possession of Presc/Aleg Drug (35-48-3-9)	-	2	-	3
Possession of Precursors (35-48-4-14.5)	3	13	13	4
Possession of Paraphernalia (35-48-4-8.3)	1	3	2	7
Possession of Methamphetamine (35-48-4-6.1)	6	25	36	8
Possession of Methamp Subst Tax (6-7-3-11-B)	-	-	1	-
Possession of Controlled Substance Tax (6-7-3-11)	-	1	-	1
Possession of Controlled Substance (35-48-4-7)	18	38	63	15
Possession of Cocaine or Narcotic Drug (35-48-4-6)	9	22	26	7
Possession - Syringe/Needle (16-42-19-18)	4	11	19	3
Poss. of Marijuana, Hash Oil, or Hashish (35-48-4-11)	2	23	5	8
Pointing a Firearm (35-47-4-3)	-	1	-	6
Perjury (35-44-2-1)	1	1	1	2
Operating Vehicle Intoxicated-Serious Injury (9-30-5-4)	3	1	4	6
Operating Vehicle Intoxicated-Endanger (9-30-5-2)	1	13	11	5
Operating Vehicle Intoxicated-Contrlld Sub (9-30-5-1)	2	1	3	8
Operating Vehicle Intox-Prior (9-30-5-3)	14	33	33	16
Dbstruction of Justice (35-44-3-4)	1	1	5	7
Non-Support of a Child (35-46-1-5)	-	7	1	2
Neglect of a Dependent (35-46-1-4)	5	5	18	1

D Felony Total

				Mar-14 SEX						Mar-14 Cale		his ndar EX
Felony Level	Primary Offense	Secondary Offense	F	М	F	Μ						
Habitual Off	Habitual Offender (35-50-2-8)		-	-	-	7						
	Habitual Offender Controlled Substance (35-50-2-10)		-	2	1	14						
Habitual Off Total			-	2	1	21						
			Mar-14 SEX		TI Cale SI							
Felony Level	Primary Offense	Secondary Offense	F	М	F	Μ						
Grand Total			303	1283	945	4367						

Note: Offense data may not be available for all offenders at the time this table was prepared. Only new commitments and probation violations are reported on this table. Parole and Community Transition Program violators are excluded on this table. Source: SAS - all.citations\_mso.pgm

(15.4)

#### Indiana Department of Correction Table 12

## Number of New Admissions by Most Serious Offense Committed to the Indiana Department of Correction

#### March 2014

				r-14 EX	Cale	his endar EX
Felony Level	Primary Offense	Secondary Offense	F	м	F	М
A Felony	Aiding, Inducing or Causing an Offense (35-41-2-4)	Child Molesting (35-42-4-3)	-	-	2	-
		Murder (35-42-1-1)	-	-	-	2
		Voluntary Manslaughter (35-42-1-3)	-	1	-	1
	Attempt to Commit a Felony (35-41-5-1)	Child Molesting (35-42-4-3)	-	1	-	1
		Kidnapping (35-42-3-2)	-	-	-	1
		Murder (35-42-1-1)	-	2	-	2
	Burglary (35-43-2-1)		-	4	-	17
	Child Molesting (35-42-4-3)		-	13	-	25
	Conspiracy (35-41-5-2)	Child Molesting (35-42-4-3)	1	-	1	-
		Dealing Cocaine or Narcotic Drug (35-48-4-1)	-	-	-	1
		Dealing Methamphetamine (35-48-4-1.1)	-	-	1	-
		Murder (35-42-1-1)	-	-	-	1
		Robbery (35-42-5-1)	-	-	-	1
	Criminal Deviate Conduct (35-42-4-2)		-	-	-	2
	Dealing Cocaine or Narcotic Drug (35-48-4-1)		2	11	5	29
	Dealing Methamphetamine (35-48-4-1.1)		-	7	-	15
	Dealing Sched I, II, or III Cntrld Sub (35-48-4-2)		3	3	6	6
	Neglect of a Dependent/Death (35-46-1-4)		-	-	1	1
	Possession of Methamphetamine (35-48-4-6.1)		-	1	-	1
	Rape (35-42-4-1)		-	1	-	3
	Robbery (35-42-5-1)		-	3	2	6
	Voluntary Manslaughter (35-42-1-3)		-	2	-	5
A Felony Total			6	49	18	120

				ır-14	T Cal	k
				EX	S	,
Felony Level	Primary Offense	Secondary Offense	F	<u>M</u> 2	<b>F</b>	•
B Felony	Aggravated Battery (35-42-2-1.5)	Burneloury (35, 42, 2, 1)	1	- 2	2	
	Aiding, Inducing or Causing an Offense (35-41-2-4)	Burglary (35-43-2-1) Depling Casering on Negative Dama (25-48-4-1)	1	-	1	
		Dealing Cocaine or Narcotic Drug (35-48-4-1)	-	-	-	
		Dealing Methamphetamine (35-48-4-1.1)	-	-	-	
		Dealing Sched I, II, or III Cntrld Sub (35-48-4-2)	-	1	-	
	A	Robbery (35-42-5-1)	-	-	-	
	Arson (35-43-1-1)	A	-	2	-	
	Attempt to Commit a Felony (35-41-5-1)	Aggravated Battery (35-42-2-1.5)	-	-	-	
		Burglary (35-43-2-1)	-	1	-	
		Carjacking (35-42-5-2)	-	-	-	
		Dealing Sched I, II, or III Cntrld Sub (35-48-4-2)	-	-	-	
		Robbery (35-42-5-1)	-	1	-	
	Battery (35-42-2-1)		-	-	-	
	Burglary (35-43-2-1)		4	45	20	
	Carjacking (35-42-5-2)		-	4	-	
	Child Molesting (35-42-4-3)		-	7	1	
	Conspiracy (35-41-5-2)	Arson (35-43-1-1)	-	-	-	
		Burglary (35-43-2-1)	-	-	-	
		Criminal Confinement (35-42-3-3)	-	1	-	
		Dealing Cocaine or Narcotic Drug (35-48-4-1)	-	2	1	
		Dealing Methamphetamine (35-48-4-1.1)	1	1	1	
		Dealing Sched I, II, or III Cntrld Sub (35-48-4-2)	-	-	-	
		Robbery (35-42-5-1)	-	1	-	
	Criminal Confinement (35-42-3-3)		-	3	-	
	Criminal Deviate Conduct (35-42-4-2)		-	2	-	
	Dealing Cocaine or Narcotic Drug (35-48-4-1)		4	34	22	
	Dealing Methamphetamine (35-48-4-1.1)		12	55	30	
	Dealing Sched I, II, or III Cntrld Sub (35-48-4-2)		8	20	22	
	Dealing Sched IV Cntrld Sub (35-48-4-3)		-	1	-	
	Dealing Sched V Cntrld Sub (35-48-4-4)		-	-	1	
	Escape/Failure to Return (35-44-3-5)		-	2	-	
	Felon in Possession of a Firearm (35-47-4-5)		-	13	1	
	Neglect of a Dependent (35-46-1-4)		1	1	1	
	Operating Vehicle Intoxicated/Death (9-30-5-5)		-	1	1	
	Possession Methamphetamine (35-48-4-6.1)		2	5	6	
	Possession of Cocaine or Narcotic Drug (35-48-4-6)		-	1	5	
	Rape (35-42-4-1)		-	3	-	
	Robbery (35-42-5-1)		-	24	6	
	Security Fraud (23-19-5-1)		-	-	-	
	Sexual Misconduct with a Minor (35-42-4-9)		1	5	2	
	Voluntary Manslaughter (35-42-1-3)		-	1	-	

			S	EX	Cale SI	end EX
Felony Level	Primary Offense	Secondary Offense	F	М	F	]
C Felony	Aiding, Inducing or Causing an Offense (35-41-2-4)	Auto Theft, Receiving Stolen Parts (35-43-4-2.5)	-	-	-	
		Burglary (35-43-2-1)	-	1	1	
		Criminal Recklessness (35-42-2-2)	-	1	-	
		Escape/Failure to Return (35-44-3-5)	1	-	1	
	Amon (25.42.1.1)	Fraud on Financial Institution (35-43-5-8)	-	-	-	
	Arson (35-43-1-1)		-	2	-	
	Assisting a Criminal (35-44-3-2) Attempt to Commit a Felony (35-41-5-1)	Burglary (35-43-2-1)	-	2	1	
	Attempt to Commit a Felony (55-41-5-1)	Criminal Recklessness (35-42-2-2)	-	1	-	
		Dealing Sched IV Controlled Substance (35-48-4-3)	-	1	-	
		Possession of Controlled Substance (35-48-4-7)	-	1		
		Robbery (35-42-5-1)	-	2	-	
	Auto Theft, Receiving Stolen Parts (35-43-4-2.5)		-		-	
	Battery (35-42-2-1)		2	19	8	
	Battery by Bodily Waste (35-42-2-6)		1	-	1	
	Bribery (35-44-1-1)		-	-	-	
	Burglary (35-43-2-1)		3	29	9	1
	Carrying Handgun w/o License (35-47-2-23)		-	5	-	
	Check Fraud (35-43-5-12)		-	-	-	
	Child Exploitation (35-42-4-4)		-	-	1	
	Child Molesting (35-42-4-3)		-	9	-	
	Child Solicitation (35-42-4-6)		-	-	-	
	Conspiracy (35-41-5-2)	Burglary (35-43-2-1)	-	-	-	
		Dealing Marijuana, Hash Oil, or Hashish (35-48-4-10)	-	-	-	
		Forgery (35-43-5-2)	1	1	1	
		Possession Methamphetamine (35-48-4-6.1)	-	1	-	
		Robbery (35-42-5-1)	-	1	-	
	Controlled Substance Registration (35-48-4-14)		-	1	1	
	Corrupt Business Influence (35-45-6-2)		2	3	3	
	Criminal Confinement (35-42-3-3)		-	2	1	
	Criminal Recklessness (35-42-2-2)		-	2	-	
	Dangerous Possession of a Handgun (35-47-10-5)		-	-	-	
	Dealing Marijuana, Hash Oil, or Hashish (35-48-4-10)		-	-	-	
	Dealing Sched IV Controlled Substance (35-48-4-3)		1	3	2	
	Dealing/Poss. Look-Alike Subs (35-48-4-4.6)		-	-	2	
	Disarm/Attempt to Disarm an Officer (35-44.1-3-2)		1	1 5	- 5	
	Escape/Failure to Return (35-44-3-5) Failure to Register as a Sex Offender (11-8-8-17)		1	4	-	
	Failure to Stop Accident/Death (9-26-1-8)		-	4	-	
	Firearm w/in One Mile of School (35-47-2-1)		-	5	_	
	Forgery (35-43-5-2)		10	22	24	
	Fraud on Financial Institution (35-43-5-8)		2	2	3	
	Handgun Violation (35-47-2-7)		-	3	1	
	Incest (35-46-1-3)		-	1	1	
	Intimidation (35-45-2-1)		-	1		
	Neglect of a Dependent (35-46-1-4)		2	1	7	
	Non-Support of Dependent Child (35-46-1-5)		-	2	-	
	Obliterating Handgun I.D. (35-47-2-18)		-	2	-	
	Operating Vehicle Intox-Prior/Minor Passenger (9-30-5-3)		-	-	1	
	Operating Vehicle Intoxicated/Death (9-30-5-5)		-	2	-	
	Operating Vehicle Intoxicated/Injury (9-30-5-4)		-	2	1	
	Operating Vehicle w/Lifetime Suspension (9-30-10-17)		1	17	2	
	Possession - Machine Gun or Bomb (35-47-5-8)		-	-	-	
	Possession - Syringe/Needle (16-42-19-18)		-	-	-	
	Possession Methamphetamine (35-48-4-6.1)		-	3	4	
	Possession of Cocaine or Narcotic Drug (35-48-4-6)		-	8	1	
	Possession of Controlled Substance (35-48-4-7)		1	3	2	
	Possession of Precursors (35-48-4-14.5)		1	2	4	
	Promoting Prostitution (35-45-4-4)		-	-	-	
	Reckless Homicide (35-42-1-5)		1	2	1	
	Resisting Law Enforcement (35-44.1-3-1)		-	-	-	
	Robbery (35-42-5-1)		3	8	5	
	Sexual Battery (35-42-4-8)		-	-	-	
	Sexual Misconduct with a Minor (35-42-4-9)		-	4	-	
	Stalking (35-45-10-5)		-	-	-	
	Theft, Receiving Stolen Property (35-43-4-2)		-	1	-	
	Trafficking with an Inmate (35-44-3-9)		1	1	2	
	Welfare Fraud (35-43-5-7)		1	-	3	

			Mai SE	r-14 EX	Cale	his end EX
elony Level	Primary Offense	Secondary Offense	F	Μ	F	
D Felony	Aiding, Inducing or Causing an Offense (35-41-2-4)	Failure to Register as a Sex Offender (11-8-8-17)	-	1	-	
		Operating Vehicle Intoxicated-Endanger (9-30-5-2) Residential Entry (35-43-2-1.5)	-	-	-	
		Theft, Receiving Stolen Property (35-43-4-2)	- 1	1	2	
	Arson (35-43-1-1)	There, Receiving Stolen Troperty (35-45-4-2)	1	1	-	
	Assisting a Criminal (35-44-3-2)		-	1	1	
	Attempt to Commit a Felony (35-41-5-1)	Auto Theft, Receiving Stolen Parts (35-43-4-2.5)	-		-	
		Residential Entry (35-43-2-1.5)	-	-	-	
		Sexual Misconduct with a Minor (35-42-4-9)	-	-	-	
		Theft, Receiving Stolen Property (35-43-4-2)	-	2	-	
	Auto Theft, Receiving Stolen Parts (35-43-4-2.5)		2	8	5	
	Battery (35-42-2-1)		3	7	11	
	Battery by Bodily Waste (35-42-2-6)		-	3	-	
	Burglary (35-43-2-1)		-	-	-	
	Check Fraud (35-43-5-12)		-	-	2	
	Child Exploitation (35-42-4-4)		-	-	-	
	Computer Tampering (35-43-1-4)		-	-	-	
	Conspiracy (35-41-5-2)	Dealing Marijuana, Hash Oil, or Hashish (35-48-4-10)	-	-	-	
		Theft, Receiving Stolen Property (35-43-4-2)	-	-	-	
	Controlled Substance Registration (35-48-4-14)		1	2	4	
	Criminal Confinement (35-42-3-3)		-	2	-	
	Criminal Gang Activity (35-45-9-3)		-	-	1	
	Criminal Mischief (35-43-1-2)		-	2	-	
	Criminal Recklessness (35-42-2-2)		1	8	4	
	Criminal Trespass (35-43-2-2)		1	3	2	
	Cultivation of Marijuana (35-48-4-1)		-	-	-	
	Dealing Counterfeit Substance (35-48-4-5)		-	-	2	
	Dealing Marijuana, Hash Oil, or Hashish (35-48-4-10)		-	-	1	
	Dealing Subs. Represent as Cntrld Subs. (35-48-4-4.5)		1	1	1 5	
	Domestic Battery (35-42-2-1.3)		1	16	-	
	Driving While Intoxicated (9-11-2-3) Driving While Suspended/Oper Veh HTV (9-30-10-16)		5	14	12	
	Driving While Suspended/Oper Ven HTV (9-30-10-16) Driving While Suspended/Oper Ven HTV (9-30-19-16)		3	14	-	
	Failure to Register as a Sex Offender (11-8-8-17)		-	3	-	
	Failure to Return to Lawful Detention (35-44-3-5)		2	6	10	
	False Reporting (35-44-2-2)		2	0	10	
	Forgery, Counterfeit (35-43-5-2)		_	1	1	
	Fraud (35-43-5-4)		_	6	1	
	Habitual Offender Substance Abuse (35-50-2-10)		-	-	1	
	Identity Deception (35-43-5-3.5)		5	_	7	
	Impersonation of a Public Servant (35-44-2-3)		-		-	
	Intimidation (35-45-2-1)		-	8	2	
	Invasion of Privacy (35-46-1-15.1)		1	4	2	
	Legend Drug Deception (35-43-10-3)		-	-	-	
	Maintaining a Common Nuisance (35-48-4-13)		-	5	8	
	Neglect of a Dependent (35-46-1-4)		2	2	5	
	Non-Support of a Child (35-46-1-5)		-	2	1	
	Obstruction of Justice (35-44-3-4)		-	1	3	
	Operating Vehicle Intox-Prior (9-30-5-3)		11	27	27	
	Operating Vehicle Intoxicated-Contrild Sub (9-30-5-1)		2	1	3	
	Operating Vehicle Intoxicated-Endanger (9-30-5-2)		1	10	10	
	Operating Vehicle Intoxicated-Serious Injury (9-30-5-4)		3	1	4	
	Perjury (35-44-2-1)		1	-	1	
	Pointing a Firearm (35-47-4-3)		-	1	-	
	Poss. of Marijuana, Hash Oil, or Hashish (35-48-4-11)		2	19	5	
	Possession - Syringe/Needle (16-42-19-18)		2	5	7	
	Possession of Cocaine or Narcotic Drug (35-48-4-6)		6	11	15	
	Possession of Controlled Substance (35-48-4-7)		9	21	37	
	Possession of Methamp Subst Tax (6-7-3-11-B)		-	-	1	
	Possession of Methamphetamine (35-48-4-6.1)		6	18	27	
	Possession of Paraphernalia (35-48-4-8.3)		1	2	2	
	Possession of Precursors (35-48-4-14.5)		1	4	7	
	Possession of Presc/Aleg Drug (35-48-3-9) Possession/Use of Legend Drug (16, 42, 10, 13)		-	-	-	
	Possession/Use of Legend Drug (16-42-19-13)		2	-	4	
	Prescription Fraud (35-43-5-1)		-	-	1	
	Prostitution (35-45-4-2) Public Indecency (35-45-4-1)		-	-	6	
	Public Indecency (35-45-4-1) Residential Entry (35-43-2-1 5)		1	-	1	
	Residential Entry (35-43-2-1.5) Resisting Law Enforcement (35-44-3-3)		2	4	4 3	
			2	17 5	3	
	Sexual Battery (35-42-4-8) Sexual Misconduct (35-44-1-5)		-	5	1	
	Sexual Misconduct (35-44-1-5) Sexual Misconduct with a Minor (35-42-4-9)		-		-	
	Sexual Misconduct with a Minor (35-42-4-9) Strangulation (35-42-2-9)		- 1	1 10	2	
	Strangulation (35-42-2-9) Synthetic ID Decention (35-43-5-3-8)		1	10	2	
	Synthetic ID Deception (35-43-5-3.8) Theft, Receiving Stolen Property (35-43-4-2)		41	100	1 140	
	THE REAL PROPERTY AND A DESCRIPTION OF A		41	100	140	
	Vicarious Sexual Gratification (35-42-4-5)			-	-	

	Voyeurism (35-45-4-5)			- 3
D Felony Total			118 368	404 137
			Mar-14	This Calendar
			SEX	SEX
Felony Level	Primary Offense	Secondary Offense	F M	F M
Habitual Off	Habitual Offender (35-50-2-8)			- 1
Habitual Off Total				- 1
			Mar-14	This Calendar
			SEX	SEX
Felony Level	Primary Offense	Secondary Offense	F M	F M
Murder (35-42-1-1)	Murder (35-42-1-1)		1 10	1 24
Murder Total			1 10	1 24
			Mar-14	This Calendar
			SEX	SEX
Felony Level	Primary Offense	Secondary Offense	F M	F M
Grand Total			195 854	645 294

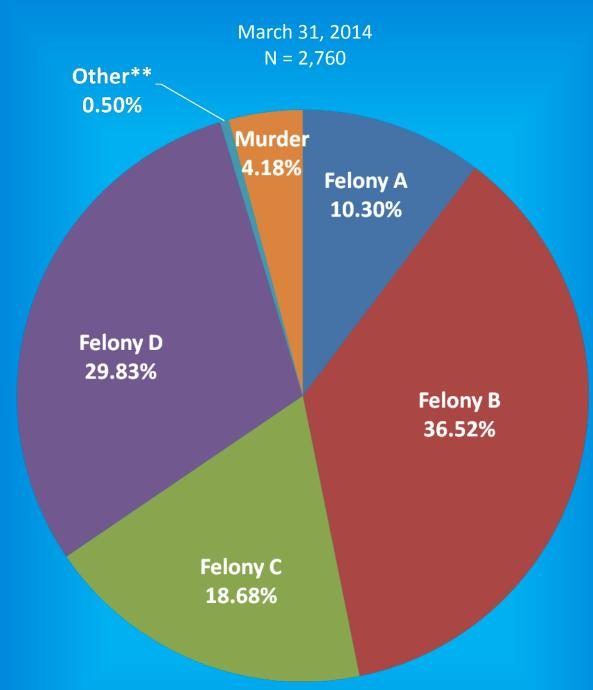
Note: Offense data may not be available for all offenders at the time this table was prepared. Only new commitments and probation violations are reported on this table. Parole and Community Transition Program violators are excluded on this table.

Source: SAS - all.citations\_mso.pgm

(16.4)

## **Indiana Department of Correction**

Graph A Female Population by Most Serious Offense Felony Level\*

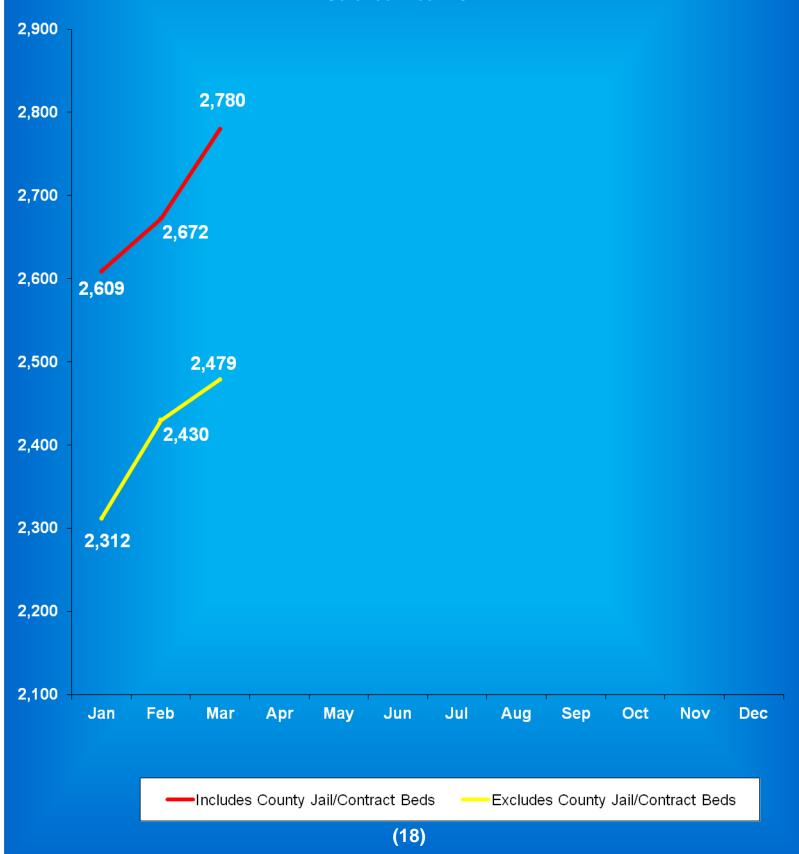


Includes Offenders Held in County Jails and Contracted Beds

\*\* Other includes Safekeepers, Predispositions, Habitual Offenders, Misdemeanants, and Unknowns

## Indiana Department of Correction Graph B

Average Daily Adult Female Offender Populations Calendar Year 2014



## Indiana Department of Correction Graph C

Adult Females Held in County Jails March 2014



- Offenders held in county jails are newly sentenced offenders with completed court documents who are awaiting transfer to a DOC facility.

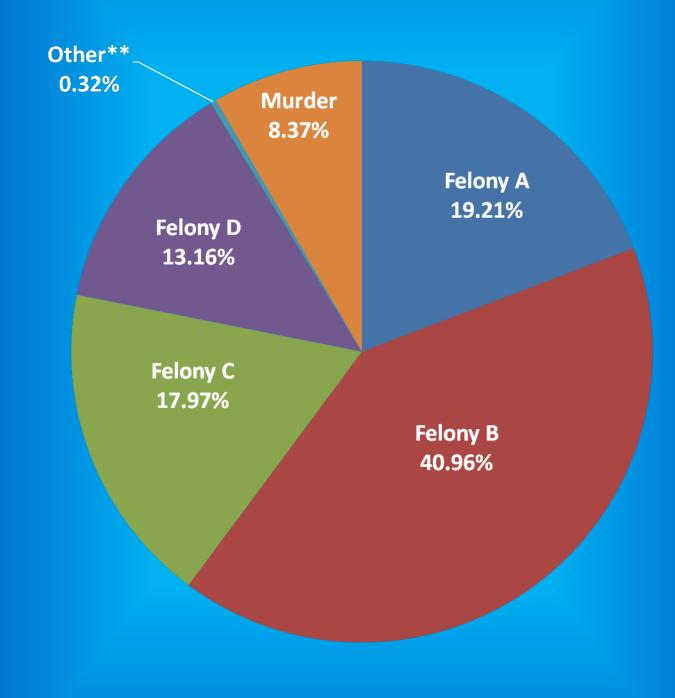
- Jail counts are a dynamic number that are affected by a variety of factors, including; sentencing trends, available DOC beds, and intake process completion.

(19)

## **Indiana Department of Correction**

Graph D Male Population by Most Serious Offense Felony Level\*

> March 31, 2014 N = 26,636



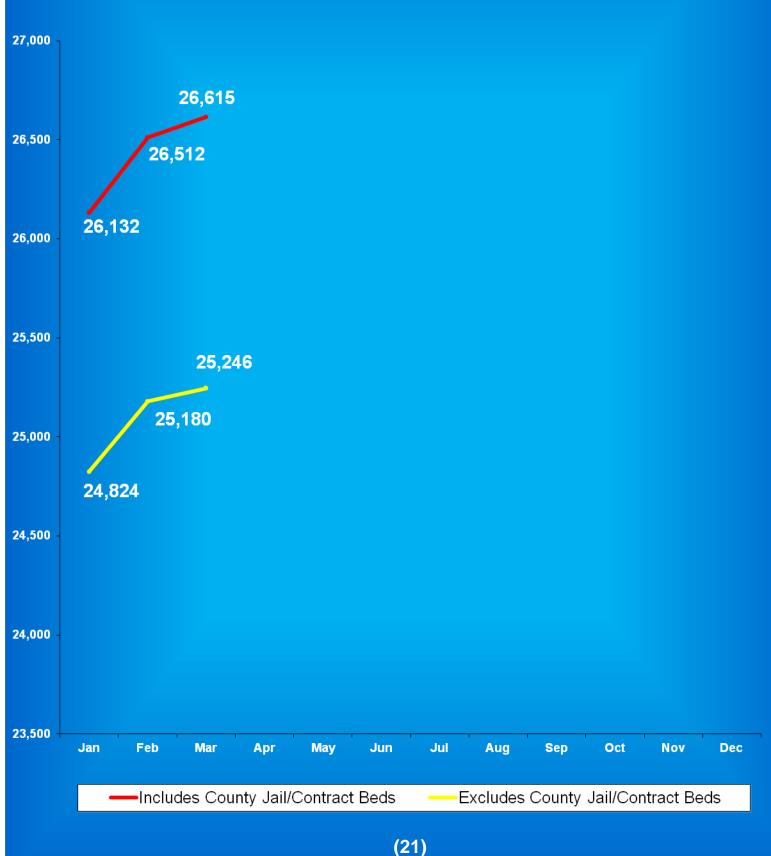
• Includes Offenders Held in County Jails and Contracted Beds

\*\* Other includes Safekeepers, Predispositions, Habitual Offenders, Misdemeanants, and Unknowns

(20)

## Indiana Department of Correction Graph E

Average Daily Adult Male Offender Populations Calendar Year 2014



## Indiana Department of Correction Graph F

Adult Males Held in County Jails March 2014



- Offenders held in county jails are newly sentenced offenders with completed court documents who are awaiting transfer to a DOC facility.

- Jail counts are a dynamic number that are affected by a variety of factors, including; sentencing trends, available DOC beds, and intake process completion.

(22)

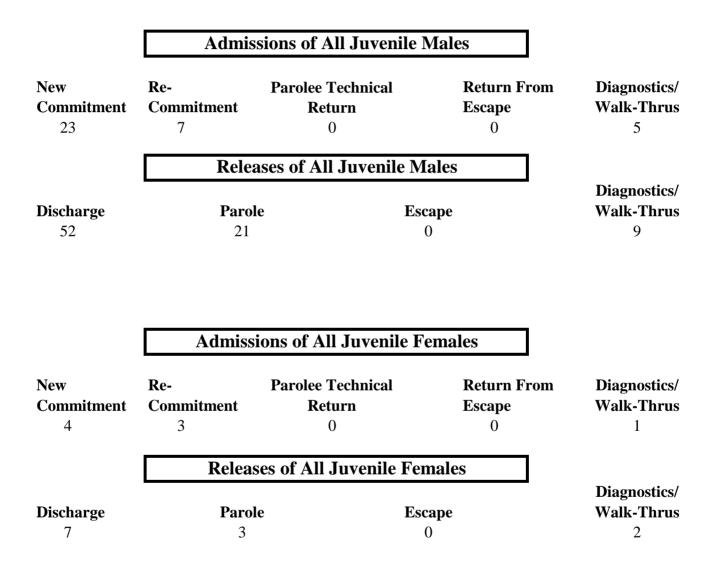


## Juvenile Offender Statistics



## Indiana Department Of Correction Table 12 Monthly Facility Admissions and Releases

# Juvenile Offenders March 2014



### Indiana Department of Correction

### Table 14

### New Admissions by County of Commitment - Juveniles

### March 2014

Admission Type				Admission Type			
County	New Commits	Re Commits	Total	County	New Commits	Re Commits	Total
Adams	0	0	0	Madison	0	0	0
Allen	0	1	1	Marion	2	2	4
Bartholomew	0	0	0	Marshall	2	0	2
Benton	0	0	0	Martin	0	0	0
Blackford	0	0	0	Miami	0	0	0
Boone	0	0	0	Monroe	0	0	0
Brown	0	0	0	Montgomery	0	0	0
Carroll	0	0	0	Morgan	1	0	1
Cass	0	0	0	Newton	0	0	0
Clark	3	0	3	Noble	1	0	1
Clay	0	0	0	Ohio	0	0	0
Clinton	0	1	1	Orange	0	0	0
Crawford	0	0	0	Owen	0	0	0
Daviess	0	0	0	Parke	0	0	0
Dearborn	1	0	1	Perry	1	0	1
Decatur	0	0	0	Pike	0	0	0
DeKalb	0	0	0	Porter	1	0	1
Delaware	0	0	0	Posey	0	0	0
Dubois	0	0	0	Pulaski	0	0	0
Elkhart	1	0	1	Putnam	0	0	0
Fayette	0	0	0	Randolph	0	0	0
Floyd	1	0	1	Ripley	0	0	0
Fountain	0	0	0	Rush	0	0	0
Franklin	0	0	0	St. Joseph	5	1	6
Fulton	0	0	0	Scott	0	0	0
Gibson	1	0	1	Shelby	0	0	0
Grant	0	0	0	Spencer	0	0	0
Greene	0	1	1	Starke	0	0	0
Hamilton	0	0	0	Steuben	0	0	0
Hancock	0	0	0	Sullivan	0	0	0
Harrison	0	0	0	Switzerland	0	0	0
Hendricks	0	0	0	Tippecanoe	0	0	0
Henry	0	0	0	Tipton	0	0	0
Howard	1	0	1	Union	0	0	0
Huntington	0	1	1	Vanderburgh	2	0	2
Jackson	0	0	0	Vermillion	0	0	0
Jasper	0	0	0	Vigo	0	1	1
Jay	0	0	0	Wabash	0	0	0
Jefferson	0	0	0	Warren	0	0	0
Jennings	0	0	0	Warrick	0	0	0
Johnson	1	0	1	Washington	0	0	0
Knox	0	0	0	Wayne	0	0	0
Kosciusko	0	0	0	Wells	1	0	1
LaGrange	0	0	0	White	0	0	0
Lake	1	2	3	Whitley	1	0	1
LaPorte	0	0	0	Unknown	0	0	0
Lawrence	0	0	0	Total	27	10	37

This data is based on most serious offense and excludes parole violations.

#### Source: Mnthadm4\_pgm\_tbl14.pgm

### **Indiana Department of Correction**

### Table 15

### Monthly Releases by County of Commitment - Juveniles

### March 2014

	Relaese	Туре			Relaese Type		
County	Discharge	Parole	Total	County	Discharge	Parole	Total
Adams	0	0	0	Madison	0	0	0
Allen	2	4	6	Marion	7	1	8
Bartholomew	0	0	0	Marshall	1	0	1
Benton	0	0	0	Martin	0	0	0
Blackford	0	1	1	Miami	1	0	1
Boone	1	0	1	Monroe	0	0	0
Brown	0	0	0	Montgomery	0	0	0
Carroll	0	0	0	Morgan	0	1	1
Cass	0	0	0	Newton	0	0	0
Clark	0	0	0	Noble	3	0	3
Clay	0	0	0	Ohio	0	0	0
Clinton	1	0	1	Orange	0	0	0
Crawford	0	0	0	Owen	0	0	0
Daviess	0	2	2	Parke	0	0	0
Dearborn	1	0	1	Perry	0	0	0
Decatur	1	1	2	Pike	0	0	0
DeKalb	2	0	2	Porter	1	0	1
Delaware	1	0	1	Posey	0	0	0
Dubois	0	0	0	Pulaski	0	0	0
Elkhart	0	1	1	Putnam	1	0	1
Fayette	0	0	0	Randolph	1	0	1
Floyd	0	0	0	Ripley	1	0	1
Fountain	0	0	0	Rush	0	0	0
Franklin	0	0	0	St. Joseph	10	2	12
Fulton	1	0	1	Scott	1	0	1
Gibson	1	0	1	Shelby	0	1	1
Grant	1	1	2	Spencer	0	0	0
Greene	1	0	1	Starke	0	0	0
Hamilton	0	1	1	Steuben	0	0	0
Hancock	0	0	0	Sullivan	0	0	0
Harrison	0	0	0	Switzerland	0	0	0
Hendricks	2	0	2	Tippecanoe	1	0	1
Henry	0	0	0	Tipton	0	0	0
Howard	2	0	2	Union	1	0	1
Huntington	0	0	0	Vanderburgh	1	2	3
Jackson	0	0	0	Vermillion	0	0	0
Jasper	0	0	0	Vigo	1	1	2
Jay	0	0	0	Wabash	2	0	2
Jefferson	0	0	0	Warren	0	0	0
Jennings	0	0	0	Warrick	0	0	0
Johnson	0	0	0	Washington	1	0	1
Knox	0	0	0	Wayne	1	0	1
Kosciusko	1	0	1	Wells	0	2	2
LaGrange	0	0	0	White	0	0	0
Lake	5	0	5	Whitley	0	2	2
LaPorte	1	1	2	Unknown	0	0	0
Lawrence	0	0	0	Total	59	24	83
		-	-				50

Some discharges may be releases to County Probation - data is unable to be separated.

#### Diagnostics and Escapes are excluded.

Source: Mnthext4\_pgm\_tbl15.pgm

### Indiana Department of Correction Table 16 Total Number of Committing Offenses for Juveniles Committed to the Indiana Department of Correction

### March 2014

OFFENSE (Citation Code)	THE NUMBER OF OFFENSES				
	This M		This Calence	lar Year	
LEVEL I	Female	Male	Female	Male	
Aggravated Battery (35-42-2-1.5)	0	1	0	1	
Arson (35-43-1-1)	1	0	1	2	
Battery (35-42-2-1)	0	2	0	4	
Battery by Bodily Waste (35-42-2-6)	1	0	1	0	
Burglary (35-43-2-1)	0	0	0	0	
Carjacking (35-42-5-2)	0	0	0	0	
Carrying Handgun w/o License (35-47-2-1)	0	2	0	8	
Changing, Altering, Removing, Obliterating ID	0	0	0	1	
of Handgun (35-47-2-18)					
Child Exploitation (35-42-4-4)	0	0	0	0	
Child in Possession of Handgun (35-47-10-5)	0	0	0	2	
Child Molesting (35-42-4-3)	0	1	1	3	
Child Seduction (35-42-4-7)	0	0	0	0	
Child Selling (35-46-1-4)	0	0	0	0	
Child Solicitation (35-42-4-6)	0	0	0	0	
Consumer Product Tampering (35-45-8-3)	0	0	0	0	
Criminal Confinement (35-42-3-3)	0	0	0	0	
Criminal Gang Intimidation (35-45-9-4)	0	0	0	0	
Criminal Deviate Conduct (35-42-4-2)	0	0	0	0	
Criminal Recklessness (35-42-2-2)	0	1	0	3	
Dealing in a Sawed-Off Shotgun (35-47-5-4.1)	0	0	0	0	
Distribution of a Destructive Device (IC 35-47.5-5-5)	0	0	0	0	
Domestic Battery (35-42-2-1.3)	0	0	0	0	
Driving While Intoxicated Resulting in Death (9-30-5-5)	0	0	0	0	
False, Altering Handgun License (35-47-2-22)	0	0	0	0	
False Application for Handgun (35-47-2-8)	0	0	0	0	
Feticide (35-42-1-6)	0	0	0	0	
Handgun, False ID (35-47-2-17)	0	0	0	0	
Incest (35-46-1-3)	0	0	0	0	
Interference with Custody (35-42-3-4)	0	0	0	0	
Intimidation (35-45-2-1)	0	1	0	3	
Involuntary Manslaughter (35-42-1-4)	0	0	0	0	
Kidnapping (35-42-3-2)	0	0	0	0	
Murder (35-42-1-1)	0	0	0	0	
Neglect of a Dependent (35-46-1-4)	0	0	0	0	
Operation of a Machine Gun/Hurling a Bomb (35-47-5-9)	0	0	0	0	
Overpass Mischief (35-42-2-5)	0	0	0	0	
Pointing a Firearm (35-47-4-3)	0	0	0	0	
Possession of Firearm on School Property (35-47-9-2)	0	0	0	0	
Possession of a Machine Gun or Bomb (35-47-5-9)	0	0	0	0	
Rape (35-42-4-1)	0	0	0	0	
Reckless Homicide (35-42-1-5)	0	0	0	0	
Resisting Law Enforcement (35-44-3-3)	0	0	0	0	
Robbery (35-42-5-1)	0	2	0	10	
$\frac{1}{100001} (33^{-4}2^{-5}1)$	0	2	0	10	

LEVEL I (Cont.)	THE NUMBER OF OFFENSE		R OF OFFENSES		
	This M	lonth	This Calend	lar Year	
	Female	Male	Female	Male	
Sell, Manufacture, Possess, Purchase Explosive (35-47-5-1)	0	0	0	0	
Sell, Transfer, HIV Blood (35-42-1-7)	0	0	0	0	
Selling, Transferring, Giving Handgun to Under 18 (35-47-2-7)	0	0	0	0	
Sexual Battery (35-42-4-8)	0		0	3	
Sexual Misconduct (35-44-1-5)	0	0	0	0	
Sexual Misconduct with a Minor (35-42-4-9)	0	0	0	0	
Stalking (35-45-10-5)	0	0	0	0	
Strangulation (35-42-2-9)	0	0	0	0	
Unlawful Delivery of Confiscated Firearm (35-47-3-4)	0	0	0	0	
Unlawful Use of Body Armor (35-47-5-13)	0	0	0	0	
Unlawful Use of Stun Gun (35-47-8-5)	0	0	0	0	
Vicarious Sexual Gratification (35-42-4-5)	0	0	0	0	
Voluntary Manslaughter (35-42-1-3)	0	0	0	0	
Sub-Total	2	10	3	40	
	0	0	0		
Assisting a Criminal (35-44-3-2)	0	0	0	0	
Chinese Throwing Star (35-47-5-12)	0	0	0	0	
Criminal Gang Activity (35-45-9-3)	0	0	0	0	
Criminal Recklessness (35-42-2-2)	0	0	0	0	
Dealing Anabolic Steroid (16-42-19-27)	0	0	0	0	
Dealing in a Schedule I, II, or III Controlled	0	0	0	1	
Substance (35-48-4-2)	0	0	0	0	
Dealing in a Schedule IV Controlled Substance (35-48-4-3) Dealing in a Schedule V Controlled Substance (35-48-4-4)	0	0	0	0	
Dealing in a Substance Represented to be a	0	0	0	0	
Controlled Substance (35-48-4-4.5)	0	0	0	0	
Dealing in Cocaine or Narcotic Drug (35-48-4-1)	0	0	0	1	
Dealing in Marijuana, Hash Oil, or Hashish (35-48-4-10)	0	0	0	1 2	
Dealing Methamphetamine (35-48-4-10)	0	0	0	0	
Delivery of Weapon to Intoxicated Person (35-47-4-1)	0	0	0	0	
Escape/Failure to Return to Lawful Detention (35-44-3-5)	0	-	0	5	
Interference with Custody (35-42-3-4)	0	1 0	0	0	
Interference with Custody (55-42-5-4) Intimidation (35-45-2-1)	0	3	0	6	
Knife with Automatic Blade (35-47-5-2)	0	0	0	0	
Loan Sharking (35-45-7-2)	0	0	0	0	
Maintaining a Common Nuisance (35-48-4-13)	0	0	0	0	
Manufacture, Distribution, Possession of a Substance	0	0	0	0	
Represented to be a Controlled Substance (35-48-4-4.6)	0	0	0	0	
Neglect of a Dependent (35-46-1-4)	0	0	0	0	
Possession of a Controlled Substance (35-48-4-7)	1	1	3	3	
Possession of a Controlled Substance (35-45-47) Possession of a Knife on School Property (35-47-5-2.5)	0	0	0	2	
Poss precursors w/intent to manufacture etc. (35-48-4-14.5)	0	0	0	0	
Promoting Prostitution (35-45-4-4)	0	0	0	0	
Purchase, Possession or Sale of Stun Gun (35-47-8-5)	0	0	0	0	
Resisting Law Enforcement (35-44-3-3)	0	0	0	1	
Rioting with a Deadly Weapon (35-45-1-2)	0	0	0	0	
Sale, Possession, Use of Legend Drug (16-42-19-27)	0	0	0	0	
Sexual Misconduct with a Minor (35-42-4-9)	0	0	0	0	
Stalking (35-45-10-5)	0	0	0	0	
Trafficking with an Inmate (35-44-3-9)	0	0	0	0	
Use of Stun Gun in Commission of a Crime (35-47-8-5)	0	0	0	0	
Sub-Total		5	3	21	
	-	· ·	5		

			OF OFFENSES	
	This M		This Calend	
	Female	Male	Female	Male
Accident/Failure to Stop (9-26-1-8)	0	0	0	0
Accident, Property Damage with Injury (9-26-1-8)	0	0	0	0
Altering or Damaging Computer (35-43-1-4)	0	0	0	0
Auto Theft, Receiving Stolen Parts (35-43-4-2.5)	1	1	2	4
Battery (35-42-2-1)	2	4	7	20
Bribery (35-44-1-1)	0	0	0	0
Burglary (35-43-2-1)	0	4	0	24
Check Deception (35-43-5-5)	0	0	0	0
Check Fraud (35-43-5-12)	0	0	0	0
Child Exploitation (35-42-4-4)	0	0	0	0
Controlled Substance Registration (35-48-4-14)	0	0	0	0
Conversion (35-43-4-3)	1	2	2	8
Criminal Mischief (35-43-1-2)	1	5	3	15
Criminal Recklessness (35-42-2-2)	0	0	0	0
Criminal Trespass (35-43-2-2)	0	1	0	2
Dealing in Altered Property (35-43-4-2.3)	0	0	0	0
Dealing in Marijuana, Hash Oil, or Hashish (35-48-4-10)	0	0	0	0
Dealing in Paraphernalia (35-48-4-8.5)	0	0	0	0
Distribution of Material Harmful to Minor (35-49-3-3)	0	0	0	0
Escape/Failure to Return to Lawful Detention (35-44-3-5)	0	3	2	7
Failure to Appear (35-44-3-6)	0	0	0	0
False Reporting (35-44-2-2)	0	0	0	0
Forgery (35-43-5-2)	0	0	0	0
Fraud (35-43-5-4)	0	0	0	1
Fraud on Financial Institution (35-45-5-8)	0	0	0	0
Home Improvement Fraud (35-43-6-13)	0	0	0	0
Identity Deception (35-43-5-3.5)	0	0	0	0
Interference with Custody (35-42-3-4)	0	0	0	0
Interference with Reporting Crime (35-42-2-5)	0	0	0	0
Invasion of Privacy (35-46-1-15.1)	0	0	0	0
Manufacture of Paraphernalia (35-48-4-8.1)	0	0	0	0
Nonsupport of Child (35-46-1-5)	0	0	0	0
Nonsupport of Spouse (35-46-1-6)	0	0	0	0
Obscene Performance (35-49-3-1)	0	0	0	0
Obstructing Fireman (35-44-3-8)	0	0	0	0
Obstructing Traffic (35-42-2-4)	0	0	0	0
Obstruction of Justice (35-44-3-4)	0	0	0	0
Operating Vehicle After Lifetime Forfeiture (9-30-10-17)	0	0	0	0
Operating Vehicle While Intoxicated (9-30-5-4)	0	0	0	0
Operating Vehicle While Intoxicated with Prior (9-30-5-3)	0	0	0	0
operating control (and internet (a 50 5 5)	0	0	0	0

### THE NUMBER OF OFFENSES

	11	1E NUMBER	OF OFFENSES	
	This M	onth	This Calence	lar Year
	Female	Male	Female	Male
Patronizing a Prostitute (35-45-4-3)	0	0	0	0
Perjury (35-44-2-1)	0	0	0	0
Possession of Cocaine or Narcotic Drug (35-48-4-6)	0	0	0	3
Possession/Use of Legend Drug (16-42-19-13)	0	1	0	1
Possession of Marijuana, Hash Oil, or Hashish (35-48-4-11)	0	0	0	1
Possession of Methamphetamines (35-48-4-6.1)	0	0	0	1
Possession of Paraphernalia (35-48-4-8.3)	0	0	0	0
Possession of a Syringe (16-42-19-18)	0	0	1	1
Professional Gambling (35-45-5-3)	0	0	0	0
Profiting from Adoption (35-46-1-9)	0	0	0	0
Promoting Professional Gambling (35-45-5-4)	0	0	0	0
Promoting Prostitution (35-45-4-4)	0	0	0	0
Prostitution (35-45-4-2)	0	0	0	0
Public Indecency (35-45-4-1)	0	0	0	0
Public Nudity (35-45-4-1.5)	0	0	0	0
Receiving Stolen Auto Parts (35-43-4-2.5)	0	1	0	1
Receiving Stolen Property (35-43-4-2)	1	2	1	4
Residential Entry (35-43-2-1.5)	0	1	0	4
Resisting Law Enforcement (35-44-3-3)	1	9	3	21
Rioting (35-45-1-2)	0	0	0	0
Sale, Possession, Use of Legend Drug (16-42-19-27)	0	0	0	1
Selling, Distributing, Exhibiting Obscene Material (35-49-3-1)	0	0	0	0
Stalking (35-45-10-5)	0	0	0	0
Theft (35-43-4-2)	1	6	5	42
Torture or Mutilation of Animal (35-46-3-12)	0	0	0	0
Trafficking with an Inmate (35-44-3-9)	0	1	0	1
Unauthorized Possession of Prescription Form (35-48-4-14)	0	0	0	0
Voyeurism (35-45-4-5)	0	0	0	0
Welfare Fraud (35-43-5-7)	0	0	0	0
Sub-7	Fotal 8	41	26	162
LEVEL IV				
Absence From Home Detention (35-38-2.5-10)	0	0	0	0
Accident/Failure to Stop (9-26-1-8)	0	0	0	0
Animal Cruelty (35-46-3-12)	0	0	0	0
Assisting a Criminal (35-44-3-2)	0	0	0	0
Check Deception (35-43-5-5)	0	0	0	0
G N : (25.40.4.12)	0	0	0	1

Animal Cruelty (35-46-3-12)	0	0	0	0
Assisting a Criminal (35-44-3-2)	0	0	0	0
Check Deception (35-43-5-5)	0	0	0	0
Common Nuisance (35-48-4-13)	0	0	0	1
Computer Trespassing (35-43-2-3)	0	0	0	0
Counterfeiting a Driver's License (9-24-18-7)	0	0	0	0
Counterfeiting Auto Registration (9-18-2-42)	0	0	0	0
Curfew Violation (31-37-2-5)	0	0	0	0
Deception (35-43-5-3)	0	0	0	0
Deer w/ Illegal Device (14-22-6-1)	0	0	0	0
Deer Outside Hours (14-22-6-1)	0	0	0	0
Disorderly Conduct (35-45-1-3)	2	1	2	9
Dissemination of Material Harmful to Minor (35-49-3-3)	0	0	0	0
Driving While Intoxicated (9-11-2-3)	0	0	0	1
Driving with Suspended License (9-24-19-2)	0	0	0	0
Exploitation of Dependent/Endangered Adult (35-46-1-12)	0	0	0	0
Failure to Appear (35-44-3-6)	0	0	0	0
Failure to Disclose Recruitment (35-46-4-4)	0	0	0	0
Failure to Respond to Summons (35-44-3-6.5)	0	0	0	0
False Auto Registration (9-18-2-44)	0	0	0	0
False Informing (35-44-2-2)	1	1	2	2
Flag Desecration (35-45-1-4)	0	0	0	0

LEVEL IV (Cont.)	THE NUMBER OF OFFEN			ISES	
	This M	onth	This Calend	lar Year	
	Female	Male	Female	Male	
Glue Sniffing (35-46-6-2)	0	0	0	0	
Habitual Disobedience of Parent, Guardian, or	0	0	1	3	
Custodian (Incorrigible) (31-37-2-4)	1	0	1	0	
Harassment (35-45-2-2)	0	0	0	0	
Home Improvement Fraud (35-43-6-12)	0	0	0	0	
Illegal Consumption of Alcohol (7.1-5-7-7)	0	1	0	5	
Illegal Possession of Alcohol (7.1-5-7-7)	0	1	0	2	
Impairment of ID Number (35-43-7-4)	0	0	0	0	
Interference with Custody (35-42-3-4)	0	0	0	0	
Interfering with Law Enforcement Animal (35-46-3-11)	0	0	0	0	
Invasion of Privacy (35-46-1-15.1)	0	0	0	0	
Leaving Home w/o Permission of Parent, Guardian or	0	0	4	2	
Custodian (Runaway) (31-37-2-2)					
Nitrous Oxide Distribution (35-46-6-3)	0	0	0	0	
Obscene Performance (35-49-3-1)	0	0	0	0	
Obstructing Medical Emergency (35-44-3-8.5)	0	0	0	0	
Obstructing Traffic (35-42-2-4)	0	0	0	0	
Official Misconduct (35-44.1-1)	0	0	0	0	
Operating Vehicle While Intoxicated (9-30-5-2)	0	0	0	0	
Operating Vehicle While Intoxicated/Cntrld Sub (9-30-5-1)	0	0	0	0	
Operating Vehicle w/o License (9-24-18-1)	0	1	0	5	
Operating Vehicle w/o Proof of Financial (9-25-8-2)	0	0	0	0	
Operating Vehicle w/o Registration/Plates (9-18-2-43)	0	0	0	0	
Possession of Marijuana, Hash Oil, or Hashish (35-48-4-11)	0	7	0	20	
Possession of Paraphernalia (35-48-4-8.3)	0	1	2	5	
Possession of Substance Represented to be a	0	0	0	0	
Controlled Substance (35-48-4-4.6)	Ŭ	0	0	0	
Possession, Purchase, Accepting Tobacco (35-46-1-10.5)	0	0	0	0	
Probation Violation	2	21	8	117	
Public Intoxication (7.1-5-1-3)	0	0	0	0	
Receiving Unidentified Property (35-43-7-5)	0	0	0	0	
Reckless Driving (9-21-8-52)	0	0	0	0	
Refusal to Aid Officer (35-44-3-7)	0	0	0	0	
Refusal to Identify Self (34-28-5-3.5)	0	0	0	1	
Selling, Distributing, Exhibiting Obscene Material (35-49-3-1)	0	0	0	0	
Taking Deer/Turkey (14-22-6-1)	0	0	0	0	
Tattooing a Minor (35-42-2-7)	0	0	0	0	
Torture, Kill, Mutilate an Animal (35-46-3-12)	0	0	0	0	
Unauthorized Possession of Prescription (35-48-4-14)	0	0	0	0	
Unlawful Entry of Motor Vehicle (35-43-4-2.7)			0	4	
	0	1			
Unlawful Gambling (35-45-5-2)	0	0	0	0	
Unlawful Use of Railroad Right of Way (8-3-15-3)	0	0	0		
Vending Machine Vandalism (35-43-4-7)	0	0	0	0	
Violation of Compulsory School	0	0	2	0	
Attendence Law (Truancy) (31-37-2-3)	0	0			
Violation Home Detention	0	0	1	0	
Violation Suspended Commitment to DOC	0	0	0	4	
Voyeurism (35-45-4-5)	0	0	0	0	
Welfare Fraud (35-45-5-7)	0	0	0	0	
Sub-Total	6	35	23	181	
GRAND TOTAL NUMBER OF OFFENSES	17	91	55	404	

### **GRAND TOTAL NUMBER OF OFFENSES**

Source: SAS - mnthadm4\_by\_offense.pgm

### Indiana Department of Correction Table 17 Number of Juvenile Offenders by Most Serious Offense Committed to the Indiana Department of Correction

### March 2014

MOST SERIOUS OFFENSE (Citation Code)	THE NUMBER OF JUVENILES			
	This M		This Calend	
LEVEL I	Female	Male	Female	Male
Aggravated Battery (35-42-2-1.5)	0	1	0	1
Arson (35-43-1-1)	1	0	1	1
Battery (35-42-2-1)	0	2	0	4
Battery by Bodily Waste (35-42-2-6)	1	0	1	0
Burglary (35-43-2-1)	0	0	0	0
Carjacking (35-42-5-2)	0	0	0	0
Carrying Handgun w/o License (35-47-2-1)	0	2	0	8
Changing, Altering, Removing, Obliterating ID	0	0	0	1
of Handgun (35-47-2-18)	0	0	0	
Child Exploitation (35-42-4-4)	0	0	0	0
Child in Possession of Handgun (35-47-10-5)	0	0	0	0
Child Molesting (35-42-4-3)	0	1	1	3
Child Seduction (35-42-4-7)	0	0	0	0
Child Selling (35-46-1-4)	0	0	0	0
Child Solicitation (35-42-4-6)	0	0	0	0
Consumer Product Tampering (35-45-8-3)	0	0	0	0
Criminal Confinement (35-42-3-3)	0	0	0	0
Criminal Gang Intimidation (35-45-9-4)	0	0	0	0
Criminal Deviate Conduct (35-42-4-2)	0	0	0	0
Criminal Recklessness (35-42-2-2)	0	0	0	1
Dealing in a Sawed-Off Shotgun (35-47-5-4.1)	0	0	0	0
Distribution of a Destructive Device (IC 35-47.5-5-5)	0	0	0	0
Domestic Battery (35-42-2-1.3)	0	0	0	0
Driving While Intoxicated Resulting in Death (9-30-5-5)	0	0	0	0
False, Altering Handgun License (35-47-2-22)	0	0	0	0
False Application for Handgun (35-47-2-8)		0	0	0
Feticide (35-42-1-6)	0	0	0	0
Handgun, False Information (35-47-2-17)	0	0	0	0
Incest (35-46-1-3) Interference with Custody (35-42-3-4)	0	0	0 0	0
Interference with Custody (53-42-5-4) Intimidation (35-45-2-1)	0	0 1	0	3
	0	0	0	0
Involuntary Manslaughter (35-42-1-4) Kidnapping (35-42-3-2)	0	0	0	0
Murder (35-42-1-1)	0	0	0	0
Neglect of a Dependent (35-46-1-4)	0	0	0	0
Operation of a Machine Gun/Hurling a Bomb (35-47-5-9)	0	0	0	0
Overpass Mischief (35-42-2-5)	0	0	0	0
Pointing a Firearm (35-47-4-3)	0	0	0	0
Possession of Firearm on School Property (35-47-9-2)	0	0	0	0
Possession of Filearm on School Property (53-47-9-2) Possession of a Machine Gun or Bomb (35-47-5-9)	0	0	0	0
Rape (35-42-4-1)	0	0	0	0
Reckless Homicide (35-42-1-5)	0	0	0	0
Resisting Law Enforcement (35-44-3-3)	0	0	0	0
Resisting Law Enrorement (35-44-5-5) Robbery (35-42-5-1)	0	0	0	8
Robberg (33-42-3-1)	0	0	U	0

LEVEL I (Cont.)	ТН	THE NUMBER OF JUVENILES			
	This M	onth	This Calenda	ar Year	
	Female	Male	Female	Male	
Sell, Manufacture, Possess, Purchase Explosive (35-47-5-1)	0	0	0	0	
Sell, Transfer, HIV Blood (35-42-1-7)	0	0	0	0	
Selling, Transferring, Giving Handgun to Under 18 (35-47-2-7)	0	0	0	0	
Sexual Battery (35-42-4-8)	0	0	0	2	
Sexual Misconduct (35-44-1-5)	0	0	0	0	
Sexual Misconduct with a Minor (35-42-4-9)	0	0	0	0	
Stalking (35-45-10-5)	0	0	0	0	
Strangulation (35-42-2-9)	0	0	0	0	
Unlawful Delivery of Confiscated Firearm (35-47-3-4)	0	0	0	0	
Unlawful Use of Body Armor (35-47-5-13)	0	0	0	0	
Unlawful Use of Stun Gun (35-47-8-5)	0	0	0	0	
Vicarious Sexual Gratification (35-42-4-5)	0	0	0	0	
Voluntary Manslaughter (35-42-1-3)	0	0	0	0	
Sub-Tota	ıl 2	7	3	32	
	0	0	0		
Assisting a Criminal (35-44-3-2)	0	0	0	0	
Chinese Throwing Star (35-47-5-12)	0	0	0	0	
Criminal Gang Activity (35-45-9-3)	0	0	0	0	
Criminal Recklessness (35-42-2-2)	0	0	0	0	
Dealing Anabolic Steroid (16-42-19-27)	0	0	0	0	
Dealing in a Schedule I, II, or III Controlled Substance (35-48-4-2)	0	0	0	1	
Dealing in a Schedule IV Controlled Substance (35-48-4-3)	0	0	0	0	
Dealing in a Schedule V Controlled Substance (35-48-4-3) Dealing in a Schedule V Controlled Substance (35-48-4-4)	0	0	0	0	
Dealing in a Substance Represented to be a	0	0	0	0	
Controlled Substance (35-48-4-4.5)	0	0	0	0	
Dealing in Cocaine or Narcotic Drug (35-48-4-1)	0	0	0	0	
Dealing in Marijuana, Hash Oil, or Hashish (35-48-4-10)	0	0	0	1	
Dealing Methamphetamine (35-48-4-1.1)	0	0	0	0	
Delivery of Weapon to Intoxicated Person (35-47-4-1)	0	0	0	0	
Escape/Failure to Return to Lawful Detention (35-44-3-5)	0	1	0	3	
Interference with Custody (35-42-3-4)	0	0	0	0	
Intimidation (35-45-2-1)	0	2	0	5	
Knife with Automatic Blade (35-47-5-2)	0	0	0	0	
Loan Sharking (35-45-7-2)	0	0	0	0	
Maintaining a Common Nuisance (35-48-4-13)	0	0	0	0	
Manufacture, Distribution, Possession of a Substance	0	0	0	0	
Represented to be a Controlled Substance (35-48-4-4.6)	0	0	0	0	
Neglect of a Dependent (35-46-1-4)	0	0	0	0	
Possession of a Controlled Substance (35-48-4-7)	1	1	3	3	
Possession of a Knife on School Property (35-47-5-2.5)	0	0	0	0	
Poss precursors w/intent to manufacture etc. (35-48-4-14.5)	0	0	0	0	
Promoting Prostitution (35-45-4-4)	0	0	0	0	
Purchase, Possession or Sale of Stun Gun (35-47-8-5)	0	0	0	0	
Resisting Law Enforcement (35-44-3-3)	0	0	0	1	
Rioting with a Deadly Weapon (35-45-1-2)	0	0	0	0	
Sale, Possession, Use of Legend Drug (16-42-19-27)	0	0	0	0	
Sexual Misconduct with a Minor (35-42-4-9)	0	0	0	0	
Stalking (35-45-10-5)	0	0	0	0	
Trafficking with an Inmate (35-44-3-9)	0	0	0	0	
Use of Stun Gun in Commission of a Crime (35-47-8-5)	0	0	0	0	
Sub-Tota	l 1	4	3	14	
	-	-	·		

LEVEL IIIFemaleAccident/Failure to Stop (9-26-1-8)0Accident, Property Damage with Injury (9-26-1-8)0Altering or Damaging Computer (35-43-1-4)0Auto Theft, Receiving Stolen Parts (35-43-4-2.5)0	0 0 0	0	<b>Male</b> 0
Accident/Failure to Stop (9-26-1-8)0Accident, Property Damage with Injury (9-26-1-8)0Altering or Damaging Computer (35-43-1-4)0Auto Theft, Receiving Stolen Parts (35-43-4-2.5)0	0 0 0	0	
Accident, Property Damage with Injury (9-26-1-8)0Altering or Damaging Computer (35-43-1-4)0Auto Theft, Receiving Stolen Parts (35-43-4-2.5)0	0	0	
Altering or Damaging Computer (35-43-1-4)0Auto Theft, Receiving Stolen Parts (35-43-4-2.5)0	-		0
Auto Theft, Receiving Stolen Parts (35-43-4-2.5) 0		0	0
	1	1	2
Battery (35-42-2-1) 1	1	6	9
Bribery (35-44-1-1) 0	0	0	0
Burglary (35-43-2-1) 0	3	0	19
Check Deception (35-43-5-5) 0	0	0	0
Check Fraud (35-43-5-12) 0	0	0	0
Child Exploitation (35-42-4-4) 0	0	0	0
Controlled Substance Registration (35-48-4-14) 0	0	0	0
Conversion (35-43-4-3) 1	1	2	5
Criminal Mischief (35-43-1-2) 0	1	0	5
Criminal Recklessness (35-42-2-2) 0	0	0	0
Criminal Trespass (35-43-2-2) 0	1	0	2
Dealing in Altered Property (35-43-4-2.3) 0	0	0	0
Dealing in Marijuana, Hash Oil, or Hashish (35-48-4-10) 0	0	0	0
Dealing in Paraphernalia (35-48-4-8.5) 0	0	0	0
Distribution of Material Harmful to Minor (35-49-3-3) 0	0	0	0
Escape/Failure to Return to Lawful Detention (35-44-3-5) 0	2	1	4
Failure to Appear (35-44-3-6) 0	0	0	0
False Reporting (35-44-2-2) 0	0	0	0
Forgery (35-43-5-2) 0	0	0	0
Fraud (35-43-5-4) 0	0	0	1
Fraud on Financial Institution (35-45-5-8) 0	0	0	0
Home Improvement Fraud (35-43-6-13) 0	0	0	0
Identity Deception (35-43-5-3.5) 0	0	0	0
Interference with Custody (35-42-3-4) 0	0	0	0
Interference with Reporting Crime (35-45-2-5) 0	0	0	0
Invasion of Privacy (35-46-1-15.1) 0	0	0	0
Manufacture of Paraphernalia (35-48-4-8.1) 0	0	0	0
Nonsupport of Child (35-46-1-5) 0	0	0	0
Nonsupport of Spouse (35-46-1-6) 0	0	0	0
Obscene Performance (35-49-3-1) 0	0	0	0
Obstructing Fireman (35-44-3-8) 0	0	0	0
Obstructing Traffic (35-42-2-4) 0	0	0	0
Obstruction of Justice (35-44-3-4) 0	0	0	0
Operating Vehicle After Lifetime Forfeiture (9-30-10-17) 0	0	0	0
Operating Vehicle While Intoxicated (9-30-5-4) 0	0	0	0
Operating Vehicle While Intoxicated with Prior (9-30-5-3) 0	0	0	0

LEVEL III (Cont.)	THE NUMBER OF JUVENILES					
	This M	onth	This Calend	This Calendar Year		
	Female	Male	Female	Male		
Patronizing a Prostitute (35-45-4-3)	0	0	0	0		
Perjury (35-44-2-1)	0	0	0	0		
Possession of Cocaine or Narcotic Drug (35-48-4-6)	0	0	0	1		
Possession of Marijuana, Hash Oil, or Hashish (35-48-4-11)	0	0	0	1		
Possession of Methamphetamine (35-48-4-6.1)	0	0	0	1		
Possession of Paraphernalia (35-48-4-8.3)	0	0	0	0		
Possession/Use of Legend Drug (16-42-19-13)	0	0	0	0		
Possession of a Syringe (16-42-19-18)	0	0	1	0		
Professional Gambling (35-45-5-3)	0	0	0	0		
Profiting from Adoption (35-46-1-9)	0	0	0	0		
Promoting Professional Gambling (35-45-5-4)	0	0	0	0		
Promoting Prostitution (35-45-4-4)	0	0	0	0		
Prostitution (35-45-4-2)	0	0	0	0		
Public Indecency (35-45-4-1)	0	0	0	0		
Public Nudity (35-45-4-1.5)	0	0	0	0		
Receiving Stolen Property (35-43-4-2)	1	2	1	4		
Residential Entry (35-43-2-1.5)	0	0	0	0		
Resisting Law Enforcement (35-44-3-3)	0	3	2	5		
Rioting (35-45-1-2)	0	0	0	0		
Sale, Possession, Use of Legend Drug (16-42-19-27)	0	0	0	0		
Selling, Distributing, Exhibiting Obscene Material (35-49-3-1)	0	0	0	0		
Stalking (35-45-10-5)	0	0	0	0		
Theft (35-43-4-2)	0	3	2	20		
Trafficking with an Inmate (35-44-3-9)	0	0	0	0		
Unauthorized Possession of Prescription Form (35-48-4-14)	0	0	0	0		
Voyeurism (35-45-4-5)	0	0	0	0		
Welfare Fraud (35-43-5-7)	0	0	0	0		
Sub-Total	3	18	16	79		
505-100	5	10	10	1)		
LEVEL IV						
Absence From Home Detention (35-38-2.5-10)	0	0	0	0		
Accident/Failure to Stop (9-26-1-8)	0	0	0	0		
Assisting a Criminal (35-44-3-2)	0	0	0	0		
Check Deception (35-43-5-5)	0	0	0	0		
Common Nuisance (35-48-4-13)	0	0	0	0		
Computer Trespassing (35-43-2-3)	0	0	0	0		
Counterfeiting a Driver's License (9-24-18-7)	0	0	0	0		
Counterfeiting Auto Registration (9-18-2-42)	0	0	0	0		
Curfew Violation (31-37-2-5)	0	0	0	0		
Deception (35-43-5-3)	0	0	0	0		
Disorderly Conduct (35-45-1-3)	1	0	1	5		
Dissemination of Material Harmful to Minor (35-49-3-3)	0	0	0	0		
Driving with Suspended License (9-24-19-2)	0	0	0	0		
Exploitation of Dependent/Endangered Adult (35-46-1-12)	0	0	0	0		
Failure to Appear (35-44-3-6)	0	0	0	0		
Failure to Disclose Recruitment (35-46-4-4)	0	0	0	0		
Failure to Disclose Recruitment (35-46-4-4) Failure to Respond to Summons (35-44-3-6.5)	0	0	0	0		
False Auto Registration (9-18-2-44)	0	0	0	0		
False Informing (35-44-2-2)	0	0	0	0		
Flag Desecration (35-44-2-2)	0	0	0	0		
11ag Dosoriau0ii (JJ-4J-1-4)	U	U	0	0		

LEVEL IV (Cont.)	THE NUMBER OF JUVENILES			
	This M	onth	This Calence	lar Year
	Female	Male	Female	Male
Glue Sniffing (35-46-6-2)	0	0	0	0
Habitual Disobedience of Parent, Guardian, or	0	0	0	0
Custodian (Incorrigible) (31-37-2-4)			0	0
Harassment (35-45-2-2)	0	0	0	0
Home Improvement Fraud (35-43-6-12)	0	0	0	0
Illegal Consumption of Alcohol (7.1-5-7-7)	0	0	0	0
Illegal Possession of Alcohol (7.1-5-7-7)	0	0	0	0
Impairment of ID Number (35-43-7-4)	0	0	0	0
Interference with Custody (35-42-3-4)	0	0	0	0
Interfering with Law Enforcement Animal (35-46-3-11)	0	0	0	0
Invasion of Privacy (35-46-1-15.1)	0	0	0	0
Leaving Home w/o Permission of Parent, Guardian or	0	0	0	0
Custodian (Runaway) (31-37-2-2)				
Nitrous Oxide Distribution (35-46-6-3)	0	0	0	0
Obscene Performance (35-49-3-1)	0	0	0	0
Obstructing Medical Emergency (35-44-3-8.5)	0	0	0	0
Obstructing Traffic (35-42-2-4)	0	0	0	0
Operating Vehicle While Intoxicated (9-30-5-2)	0	0	0	0
Operating Vehicle While Intoxicated/Cntrld Sub (9-30-5-1)	0	0	0	0
Operating Vehicle w/o License (9-24-18-1)	0	0	0	0
Operating Vehicle w/o Proof of Financial (9-25-8-2)	0	0	0	0
Operating Vehicle w/o Registration/Plates (9-18-2-43)	0	0	0	0
Possession of Marijuana,Hash Oil, or Hashish (35-48-4-11)	0	1	0	8
Possession of Paraphernalia (35-48-4-8.3)	0	0	1	0
Possession of Substance Represented to be a	0	0	0	0
Controlled Substance (35-48-4-4.6)				
Possession, Purchase, Accepting Tobacco (35-46-1-10.5)	0	0	0	0
Probation Violation	0	0	1	0
Public Intoxication (7.1-5-1-3)	0	0	0	0
Receiving Unidentified Property (35-43-7-5)	0	0	0	0
Reckless Driving (9-21-8-52)	0	0	0	0
Refusal to Aid Officer (35-44-3-7)	0	0	0	0
Refusal to Identify Self (34-28-5-3.5)	0	0	0	1
Selling, Distributing, Exhibiting Obscene Material (35-49-3-1)	0	0	0	0
Torture, Kill, Mutilate an Animal (35-46-3-12)	0	0	0	0
Unauthorized Possession of Prescription (35-48-4-14)	0	0	0	0
Unlawful Entry of Motor Vehicle (35-43-4-2.7)	0	0	0	0
Unlawful Gambling (35-45-5-2)	0	0	0	0
Unlawful Use of Railroad Right of Way (8-3-15-3)	0	0	0	0
Vending Machine Vandalism (35-43-4-7)	0	0	0	0
Violation of Compulsory School	0	0	1	0
Attendance Law (Truancy) (31-37-2-3)	0	v	1	0
Violation Home Detention	0	0	0	0
Violation Suspended Commitment to DOC	0	0	0	0
Voyeurism (35-45-4-5)	0	0	0	0
Welfare Fraud (35-45-5-7)	0	0	0	0
NO SENTENCE DATA	0	0	0	0
				-
Sub-Te	otal 1	1	4	14

### GRAND TOTAL NUMBER OF JUVENILES

30

7

Source: SAS - mnthadm4.mso

26

139

# Indiana Department of Correction Table 18 Juvenile Female New Commitments

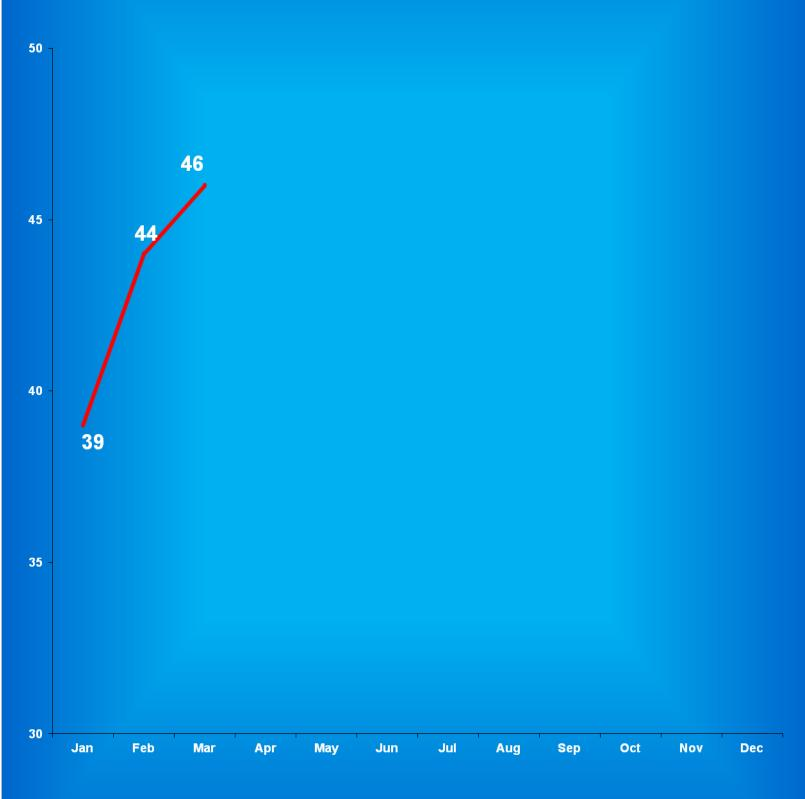
<u>Month</u> January	<u>2010</u> 16	<u>2011</u> 15	<u>2012</u> 10	<u>2013</u> 18	<b>2014</b> 10
February	22	15	13	13	9
March	18	18	15	11	7
April	13	10	12	13	
May	13	9	14	13	
June	9	23	9	13	
July	11	10	12	20	
August	5	11	16	23	
September	13	5	8	6	
October	13	12	18	10	
November	13	14	7	5	
December	<u>7</u>	<u>9</u>	<u>7</u>	<u>12</u>	
TOTALS	153	151	141	157	26

Source:

SAS - mnthadm4.pgm

# Indiana Department of Correction Graph G

Average Daily Juvenile Female Offender Populations Calendar Year 2014



## Indiana Department of Correction Table 19 Juvenile Male New Commitments

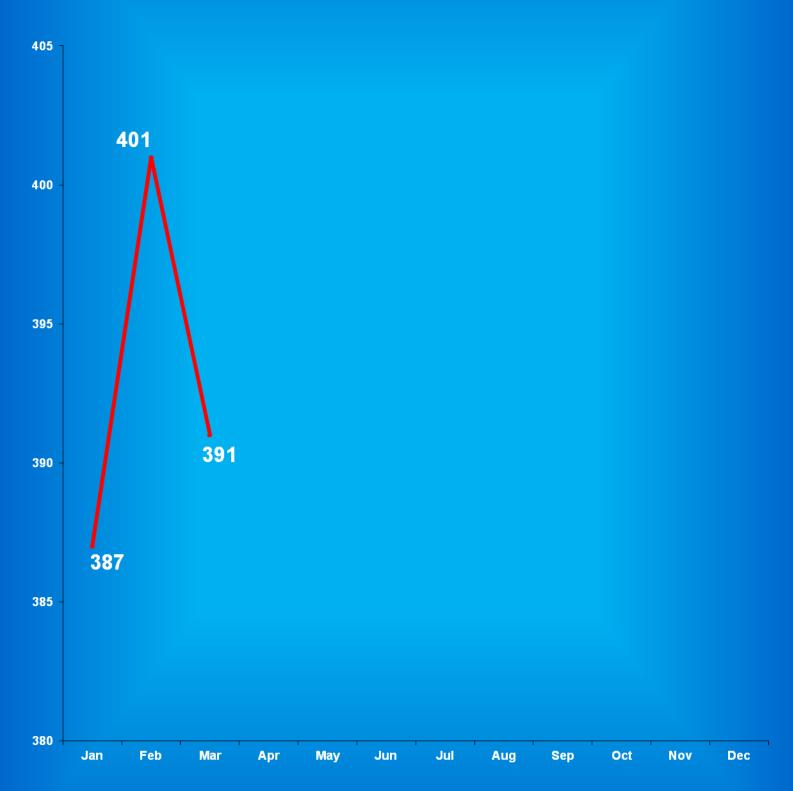
<u>Month</u> January	<u>2010</u> 88	<u>2011</u> 69	<u>2012</u> 63	<u>2013</u> 76	<u>2014</u> 58
February	71	62	71	45	46
March	77	90	75	82	30
April	60	72	56	47	
May	71	64	69	74	
June	67	64	77	45	
July	53	71	48	68	
August	74	94	90	44	
September	61	58	66	31	
October	73	65	85	74	
November	85	81	47	59	
December	<u>75</u>	<u>52</u>	<u>44</u>	<u>40</u>	
TOTALS	855	842	791	685	134

Source:

SAS - mnthadm4.pgm

# Indiana Department of Correction Graph H

Average Daily Juvenile Male Offender Populations Calendar Year 2014



Indiana Department of Correction Indiana Government Center South, Room E334 302 W. Washington Street Indianapolis, IN 46204

> Prepared by: Josh Spear, Research Analyst (317) 234-4417 jspear2@idoc.IN.gov

This report and previous reports may be found at:

http://www.in.gov/idoc/2376.htm





The Indiana Department of Correction advances public safety and successful re-entry through dynamic supervision, programming, and partnerships.