Division of Research & Technology





Offender Population Statistical Report
- January 2014 -

Bruce Lemmon, Commissioner

Indiana Department of Correction Indiana Government Center South, Room E334 302 W. Washington Street Indianapolis, IN 46204

Prepared by: Sarah Schelle, Research Analyst (317) 232-2249 sschelle@idoc.in.gov

This report and previous reports may be found at:

http://www.in.gov/idoc/2376.htm



Definitions

For the purpose of this report, the following definitions apply:

<u>Admission</u> – The means by which an offender enters the custody or jurisdiction of the Indiana Department of Correction. For this report, with the exception of the return of an escapee, this does not include a return from a temporary absence.

<u>Average Daily Population</u> – The sum of the daily beginning counts for a month, divided by that month's number of daily beginning counts.

<u>Beginning Count</u> – The number of offenders physically present at the beginning of the day (ie, 0000:01 hours). <u>Class A Felony</u> – An offense whereby a person convicted of this felony shall be imprisoned for a fixed term of thirty years, with not more than twenty years added for aggravating circumstances, or not more than ten years subtracted for mitigating circumstances.

<u>Class B Felony</u> – An offense whereby a person convicted of this felony shall be imprisoned for a fixed term of ten years, with not more than ten years added for aggravating circumstances, or not more than four years subtracted for mitigating circumstances.

<u>Class C Felony</u> – An offense whereby a person convicted of this felony shall be imprisoned for a fixed term of four years, with not more than four years added for aggravating circumstances, or not more than two years subtracted for mitigating circumstances.

<u>Class D Felony</u> – An offense whereby a person convicted of this felony shall be imprisoned for a fixed term of one and one-half years, with not more than one and one-half years added for aggravating circumstances, or not more than one year subtracted for mitigating circumstances.

<u>County Jail "Back-ups" (Jail Bed Count)</u> – Those offenders who have been committed to the Indiana Department of Correction, but are housed in a county jail until they can be transferred to a Department of Correction intake facility. The county receives \$35.00 per day, per offender, to house these offenders.

Ending Count – The number of offenders physically present at the end of the day (ie, 2400:00 hours).

<u>Felon</u> – A person convicted in any jurisdiction who might have been imprisoned for more than one year.

<u>Level 1 Security Classification</u> – Minimum security level. Facilities which are designated as Level 1 have the least restrictive security measures in place.

<u>Level 2 Security Classification</u> – Medium security level. Facilities which are designated as Level 2 have a moderate degree of security measures in place.

<u>Level 3 Security Classification</u> – Maximum security level. Facilities which are designated as Level 3 have very restrictive security measures in place.

<u>Misdemeanant</u> – A person convicted in any jurisdiction who might have been imprisoned for not more than one year.

<u>Murder</u> - An offense whereby a person convicted of this felony shall be imprisoned for a fixed term of fifty-five years, with not more than ten years added for aggravating circumstances, or not more than ten years subtracted for mitigating circumstances.

<u>Operational Capacity</u> – The total bed capacity of the facility. The capacity of a facility is the number of beds authorized for safe and efficient operation of the facility.

<u>Pre-Dispositional</u> – An individual ordered by the Court to the Indiana Department of Correction for evaluation prior to sentencing.

Recommitment – When an offender returns to IDOC after having served all or some of a sentence unrelated to the current sentence.

<u>Release</u> – The means by which an offender leaves the custody or jurisdiction of the Indiana Department of Correction. For this report, with the exception of an escape, this does not include a temporary absence.

<u>Safekeeper</u> – An individual whom the Court has determined to be in imminent danger of serious bodily injury or death, or who represents a substantial threat to the safety of others, and whom the Court has ordered to the Indiana Department of Correction for custody and security control.

<u>Secure Confinement Units</u> – Denotes maximum control with the most restrictive security measures in place. <u>Vacancy</u> – The number of beds available for assignment.

Indiana Department of Correction Population Summary

- There were 26,495 adult male offenders (including 1,082 county jail "back-ups" and 205 in contracted beds) on February 1, 2014.

 This population is 3% below operational bed capacity for general population.
- ➤ There were 2,795 adult female offenders (including 271 county jail "back-ups" and 106 in contracted beds) on February 1, 2014. This population is 5% below the operational bed capacity.
- ➤ There were 396 juvenile male offenders in the Department's facilities on February 1, 2014. This population is 45% below the operational bed capacity.
- ➤ There were 41 juvenile female offenders in the Department's facilities on February 1, 2014. This population is 74% below the operational bed capacity.
- ➤ There were 9,121 adult males on parole in Indiana (8,514 Indiana parolees and 607 other jurisdiction parolees) on February 1, 2014.
- ➤ There were 1,250 adult females on parole in Indiana (1,172 Indiana parolees and 78 other jurisdiction parolees) on February 1, 2014.
- ➤ There were 1,518 adults admitted to IDOC (1,260 male and 258 female) and 1,586 adults released from IDOC (1,333 male and 253 female) in January 2014.
- ➤ There were 68 juveniles admitted to IDOC (58 male and 10 female) and 55 juveniles released from IDOC (49 male and 6 female) in January 2014.

Indiana Department of Correction Human Resource Report

January 31, 2014

ADULT FACILITIES

| | Total | Custody | Non- | Vacanies | Hires - | Retired - | Inter-A | Agency | C | ontract/Ven | dor |
|--|--------|---------|---------|----------|---------|------------|---------|--------|---------|-------------|-----------|
| Facility | Staff* | Staff | Custody | vacanies | Rehires | Terminated | In | Out | Aramark | Health | Education |
| Branchville Correctional Facility | 254 | 182 | 72 | 17 | 5 | 2 | 0 | 0 | 8 | 38 | 7 |
| Chain O'Lakes Correctional Facility | 29 | 22 | 7 | 3 | 1 | 4 | 0 | 0 | 4 | 2 | 0 |
| Correctional Industrial Facility | 325 | 258 | 67 | 44 | 4 | 3 | 0 | 0 | 17 | 31 | 12 |
| Edinburgh Correctional Facility | 60 | 44 | 16 | 8 | 4 | 0 | 0 | 0 | 4 | 3 | 1 |
| Henryville Correctional Facility | 36 | 31 | 5 | 5 | 0 | 0 | 0 | 0 | 4 | 2 | 0 |
| Indiana State Prison/Lakeside | 495 | 400 | 95 | 78 | 13 | 10 | 1 | 0 | 22 | 72 | 4 |
| Indiana Women's Prison | 172 | 122 | 50 | 20 | 0 | 5 | 0 | 0 | 6 | 24 | 6 |
| Indianapolis Re-Entry Educational Fac. | 114 | 71 | 43 | 13 | 2 | 0 | 0 | 0 | 4 | 14 | 7 |
| Madison Correctional Facility | 89 | 73 | 16 | 14 | 9 | 1 | 0 | 0 | 0 | 0 | 4 |
| Miami Correctional Facility | 482 | 379 | 103 | 75 | 11 | 8 | 2 | 1 | 32 | 42 | 13 |
| New Castle Correctional Facility** | 533 | 402 | 74 | 57 | 0 | 0 | 0 | 0 | 38 | 71 | 0 |
| Pendleton Correctional Facility | 467 | 357 | 110 | 60 | 15 | 6 | 2 | 0 | 23 | 38 | 4 |
| Plainfield Correctional Facility | 354 | 279 | 75 | 39 | 14 | 10 | 0 | 0 | 18 | 53 | 11 |
| Putnamville Correctional Facility | 467 | 358 | 109 | 59 | 14 | 8 | 1 | 1 | 17 | 41 | 10 |
| Reception-Diagnostic Center | 215 | 165 | 49 | 27 | 2 | 3 | 0 | 0 | 8 | 32 | 0 |
| Rockville Correctional Facility | 238 | 167 | 71 | 27 | 2 | 4 | 1 | 0 | 14 | 33 | 8 |
| South Bend Comm. Re-Entry Center | 35 | 25 | 10 | 4 | 2 | 6 | 1 | 0 | 4 | 2 | 0 |
| STOP DOC Staff | 17 | 0 | 17 | 3 | 0 | 0 | 0 | 0 | 0 | 0 | 0 |
| STOP GEO Staff** | 161 | 109 | 30 | 30 | 0 | 0 | 0 | 0 | 7 | 11 | 0 |
| Wabash Valley Correctional Facility | 596 | 478 | 118 | 58 | 0 | 6 | 1 | 0 | 40 | 61 | 10 |
| Westville Correctional Facility | 725 | 557 | 168 | 68 | 20 | 12 | 3 | 0 | 37 | 74 | 12 |
| Total | 5,784 | 4,479 | 1,305 | 709 | 118 | 88 | 12 | 2 | 307 | 644 | 109 |

JUVENILE FACILITIES

| | | Total | Custody | Non- | Vacanies | Hires - | Retired - | Inter- | Agency | C | ontract/Ven | dor |
|---------------------------------|------------|--------|---------|---------|----------|---------|------------|--------|--------|---------|-------------|-----------|
| Facility | | Staff* | Staff | Custody | vacames | Rehires | Terminated | In | Out | Aramark | Health | Education |
| Camp Summit | | 52 | 33 | 19 | 9 | 0 | 1 | 0 | 0 | 1 | 1 | 0 |
| Logansport Intake/North Centra | ıl | 167 | 110 | 57 | 16 | 1 | 2 | 1 | 1 | 8 | 7 | 3 |
| Madison Juvenile Correctional | | 89 | 73 | 16 | 14 | 7 | 1 | 0 | 0 | 8 | 35 | 10 |
| Pendleton Juvenile Correctional | | 267 | 183 | 84 | 31 | 4 | 8 | 0 | 0 | 10 | 21 | 0 |
| | Total | 575 | 399 | 176 | 70 | 12 | 12 | 1 | 1 | 27 | 64 | 13 |
| Central Office*** | Total | 461 | 167 | 294 | 45 | 0 | 0 | 0 | 0 | 0 | 0 | 2 |
| | | | | | | | | | | | | |
| STATE EMPLOYEE TOT | TAL | 6,206 | 4,534 | 1,671 | 737 | 130 | 100 | 13 | 3 | 0 | 0 | 0 |
| CONTRACT EMPLOYEE TO | OTAL | 1,860 | 511 | 1,270 | 87 | 0 | 0 | 0 | 0 | 334 | 708 | 124 |
| GRAND TOTAL | | 8,066 | 5,045 | 2,941 | 824 | 130 | 100 | 13 | 3 | 334 | 708 | 124 |

^{*} Total Active Staff does not include those on disability, suspension, or leave with pay.

Note: Total staff, custody staff, non-custody staff, and vacancy data are as of the end of the month.

Hires and re-hires, retirements and terminations, intra-agency transfer in and transfer out are the total number of actions for the month.

Source: DOC Human Resource

^{**} New Castle Correctional Facility and STOP are privately contracted institutions. Their hire/rehire and termination/reitre data is not provided to DOC.

^{***} Includes Technology Services Division, PEN Products, Staff Development and Training, and the Parole Division (counted as Custody Staff)



Offender Statistics



Indiana Department of Correction Table 1 Offender Population & Vacancy Numbers, by Facility Security Level February 1, 2014

| | | LEVEL | 1 | | | | |
|--|-------|------------|------------|------------|---------------|----------|-----------|
| Adult Male | | | | | | | |
| | | January | General | Programs & | Segregation & | | |
| | | Ending | Population | Treatment | Infirmary | Down | Held |
| | | Count | Vacancies | Vacancies | Vacancies | Beds | Beds |
| Chain O'Lakes Correctional Facility | | 101 | 32 | 0 | 0 | 0 | 3 |
| Edinburgh Correctional Facility | | 232 | 87 | 0 | 0 | 0 | 1 |
| Henryville Correctional Facility | | 154 | 10 | 0 | 0 | 0 | 4 |
| Miami Correctional Facility | | 177 | 27 | 0 | 0 | 0 | 0 |
| New Castle Level One (Contracted Beds) | | 198 | 4 | 0 | 0 | 0 | 2 |
| Pendleton Correctional Facility | | 179 | 40 | 0 | 0 | 1 | 0 |
| Re-Entry Educational Facility | | 396 | 15 | 6 | 0 | 2 | 1 |
| South Bend Community Re-Entry Facility | | 136 | 8 | 0 | 0 | 28 | 0 |
| Wabash Valley Correctional Facility | | 144 | 53 | 0 | 0 | 0 | 1 |
| Westville Correctional Facility | | <u>332</u> | <u>38</u> | <u>0</u> | <u>0</u> | <u>9</u> | 0 |
| ר | Total | 2,049 | 314 | 6 | 0 | 40 | 12 |
| Adult Female | | | | | | | |
| Madison Correctional Facility | | 594 | 28 | 0 | 0 | 0 | 0 |
| Jefferson Co. Re-Entry | | 45 | 0 | <u>0</u> | <u>0</u> | 0 | <u>1</u> |
| • | Total | 639 | 28 | 0 | 0 | 0 | 1 |
| | | LEVEL | 2 | | | | |
| | | | | | | | |
| Adult Male | | | | | | | |
| Branchville Correctional Facility | | 1,466 | 5 | 8 | 6 | 0 | 0 |
| Indiana State Prison-Outside Facility | | 364 | 16 | 0 | 0 | 2 | 3 |
| New Castle Correctional Facility (Contracted Beds) | | 2,393 | 2 | 1 | 5 | 2 | 28 |
| Plainfield Correctional Facility | | 1,656 | 8 | 0 | 8 | 0 | 0 |
| Putnamville Correctional Facility | | 2,473 | 24 | 0 | 7 | 0 | 0 |
| Short Term Offender Program (Contracted Beds) | | 864 | 3 | 0 | 0 | 0 | 1 |
| Westville Correctional Facility | | 2,775 | <u>30</u> | <u>19</u> | <u>11</u> | <u>4</u> | <u>47</u> |
| מ | Total | 11,991 | 88 | 28 | 37 | 8 | 79 |
| Adult Female | | | | | | | |
| Rockville Correctional Facility | | 1,173 | 56 | 29 | 10 | 0 | 1 |

| Table 1 (Colls) |
|-----------------|
| I EVEL 3 |

| | | LEVEL | 3 | | | | |
|--|--------|---|--|--|---|--|---|
| Adult Male | | January | General | Programs & | Segregation & | | |
| | | January Ending | Population | Treatment | Infirmary | Down | Held |
| | | Count | Vacancies | Vacancies | Vacancies | Beds | Beds |
| Correctional Industrial Facility | | 1,429 | 11 | 0 | 9 | 0 | 6 |
| Miami Correctional Facility | | 2,973 | 8 | 0 | 3 | 0 | 0 |
| New Castle Psychiatric Unit (Contracted Beds) | | 117 | 0 | 0 | 11 | 0 | 0 |
| Reception-Diagnostic Center | Total | 608 5,127 | <u>50</u> 69 | <u>0</u> | $\frac{0}{23}$ | 37 37 | <u>0</u> 6 |
| Adult Female | | | | | | | |
| Indiana Women's Prison | | 606 | 12 | 5 | 7 | 0 | 1 |
| | | LEVEL | 4 | | | | |
| Adult Male | | | | | | | |
| | | January | General | Programs & | Segregation & | | |
| | | Ending | Population | Treatment | Infirmary | Down | Held |
| T. P. G. C. D. | | Count | Vacancies | Vacancies | Vacancies | Beds | Beds |
| Indiana State Prison | | 2,010 | 8 | 21 | 12 | 2 | 14 |
| New Castle Annex (Contracted Beds) Pendleton Correctional Facility | | 468 1,537 | 1 2 | 2 28 | 3 9 | 3 129 | 3 5 |
| Wabash Valley Correctional Facility | | 1,680 | 4 | 50 | 31 | 3 | 17 |
| The same of the sa | Total | 5,695 | 15 | 101 | 55 | 137 | 39 |
| | SECURE | CONFINE | MENT UN | ITS | | | |
| Adult Male | | | | | | | |
| Wabash Valley Correctional Facility | | 184 | 0 | 0 | 27 | 3 | 2 |
| Westville Control Unit | | 162 | <u>0</u> | 0 | <u>2</u> | 1 | 0 |
| | Total | 346 | 0 | 0 | 29 | 4 | 2 |
| | J. | AIL BED C | OUNT | | | | |
| Adult Male | | 1,082 | N/A | N/A | N/A | N/A | N/A |
| Adult Female | | <u>271</u> | N/A | N/A | N/A | N/A | N/A |
| | Total | 1,353 | | | | | |
| | CO | NTRACTE | D BEDS | | | | |
| Adult Male | | | | | | | |
| Bartholomew Co. Re-Entry | | | | | | | |
| | | 7 | 17 | 0 | 0 | 0 | 1 |
| Cass Co. Re-Entry | | 7 0 | 17 0 | 0 | 0 | 0 10 | 1 0 |
| - | | | | | | | |
| Clark Co. Re-Entry | | 0 | 0 | 0 | 0 | 10 | 0 |
| Clark Co. Re-Entry Duvall Center Marion Co. Re-Entry | | 0 1 19 | 0 24 31 | 0 0 0 | 0 0 0 | 10 0 0 | 0 0 0 |
| Clark Co. Re-Entry Duvall Center Marion Co. Re-Entry Elkhart Co. Re-Entry | | 0 1 19 10 | 0 24 31 3 | 0 0 0 | 0 0 0 | 10 0 0 0 | 0 0 0 |
| Clark Co. Re-Entry Duvall Center Marion Co. Re-Entry Elkhart Co. Re-Entry Hendricks Co. Re-Entry | | 0 1 19 10 4 | 0 24 31 3 11 | 0 0 0 0 | 0 0 0 0 | 10 0 0 0 0 | 0 0 0 0 |
| Clark Co. Re-Entry Duvall Center Marion Co. Re-Entry Elkhart Co. Re-Entry Hendricks Co. Re-Entry Lake Co. Re-Entry | | 0 1 19 10 4 8 | 0 24 31 3 11 12 | 0 0 0 0 0 | 0 0 0 0 0 | 10 0 0 0 0 0 | 0 0 0 0 0 |
| Clark Co. Re-Entry Duvall Center Marion Co. Re-Entry Elkhart Co. Re-Entry Hendricks Co. Re-Entry Lake Co. Re-Entry Liberty Hall Re-Entry Facility | | 0 1 19 10 4 8 121 | 0 24 31 3 11 | 0 0 0 0 | 0 0 0 0 | 10 0 0 0 0 | 0 0 0 0 |
| Clark Co. Re-Entry Duvall Center Marion Co. Re-Entry Elkhart Co. Re-Entry Hendricks Co. Re-Entry Lake Co. Re-Entry Liberty Hall Re-Entry Facility Tippecanoe County Re-Entry | | 0 1 19 10 4 8 | 0 24 31 3 11 12 14 | 0 0 0 0 0 0 | 0 0 0 0 0 0 | 10 0 0 0 0 0 | 0 0 0 0 0 0 |
| Clark Co. Re-Entry Duvall Center Marion Co. Re-Entry Elkhart Co. Re-Entry Hendricks Co. Re-Entry Lake Co. Re-Entry Liberty Hall Re-Entry Facility Tippecanoe County Re-Entry | | 0 1 19 10 4 8 121 7 | 0 24 31 3 11 12 14 13 | 0 0 0 0 0 0 | 0 0 0 0 0 0 | 10 0 0 0 0 0 0 | 0 0 0 0 0 0 0 |
| Clark Co. Re-Entry Duvall Center Marion Co. Re-Entry Elkhart Co. Re-Entry Hendricks Co. Re-Entry Lake Co. Re-Entry Liberty Hall Re-Entry Facility Tippecanoe County Re-Entry Vanderburgh Co. Re-Entry Vigo Co. Re-Entry Volunteers of America - Evansville | | 0 1 19 10 4 8 121 7 2 3 20 | 0 24 31 3 11 12 14 13 18 7 | 0 0 0 0 0 0 0 0 0 | 0 0 0 0 0 0 0 0 0 | 10 0 0 0 0 0 0 0 0 0 | 0 0 0 0 0 0 0 0 0 |
| Cass Co. Re-Entry Clark Co. Re-Entry Duvall Center Marion Co. Re-Entry Elkhart Co. Re-Entry Hendricks Co. Re-Entry Lake Co. Re-Entry Liberty Hall Re-Entry Facility Tippecanoe County Re-Entry Vanderburgh Co. Re-Entry Vigo Co. Re-Entry Volunteers of America - Evansville Whitley Co. Re-Entry | | 0 1 19 10 4 8 121 7 2 3 20 3 | 0 24 31 3 11 12 14 13 18 7 10 2 | 0 0 0 0 0 0 0 0 0 0 | 0 0 0 0 0 0 0 0 0 0 | 10 0 0 0 0 0 0 0 0 0 0 0 | 0 0 0 0 0 0 0 0 0 0 |
| Clark Co. Re-Entry Duvall Center Marion Co. Re-Entry Elkhart Co. Re-Entry Hendricks Co. Re-Entry Lake Co. Re-Entry Liberty Hall Re-Entry Facility Tippecanoe County Re-Entry Vanderburgh Co. Re-Entry Vigo Co. Re-Entry Volunteers of America - Evansville | Total | 0 1 19 10 4 8 121 7 2 3 20 | 0 24 31 3 11 12 14 13 18 7 | 0 0 0 0 0 0 0 0 0 | 0 0 0 0 0 0 0 0 0 | 10 0 0 0 0 0 0 0 0 0 | 0 0 0 0 0 0 0 0 0 |
| Clark Co. Re-Entry Duvall Center Marion Co. Re-Entry Elkhart Co. Re-Entry Hendricks Co. Re-Entry Lake Co. Re-Entry Liberty Hall Re-Entry Facility Tippecanoe County Re-Entry Vanderburgh Co. Re-Entry Vigo Co. Re-Entry Volunteers of America - Evansville Whitley Co. Re-Entry | Total | 0 1 19 10 4 8 121 7 2 3 20 3 205 | 0 24 31 3 11 12 14 13 18 7 10 2 | 0 0 0 0 0 0 0 0 0 0 0 | 0 0 0 0 0 0 0 0 0 0 0 | 10 0 0 0 0 0 0 0 0 0 0 0 0 0 | 0 0 0 0 0 0 0 0 0 0 0 0 |
| Clark Co. Re-Entry Duvall Center Marion Co. Re-Entry Elkhart Co. Re-Entry Hendricks Co. Re-Entry Lake Co. Re-Entry Liberty Hall Re-Entry Facility Tippecanoe County Re-Entry Vanderburgh Co. Re-Entry Vigo Co. Re-Entry Volunteers of America - Evansville Whitley Co. Re-Entry Adult Female Cass Co. Re-Entry | Total | 0 1 19 10 4 8 121 7 2 3 20 3 205 | 0 24 31 3 11 12 14 13 18 7 10 2 167 | 0 0 0 0 0 0 0 0 0 0 0 0 | 0 0 0 0 0 0 0 0 0 0 0 | 10 0 0 0 0 0 0 0 0 0 0 0 0 0 | 0 0 0 0 0 0 0 0 0 0 0 0 0 |
| Clark Co. Re-Entry Duvall Center Marion Co. Re-Entry Elkhart Co. Re-Entry Hendricks Co. Re-Entry Lake Co. Re-Entry Liberty Hall Re-Entry Facility Tippecanoe County Re-Entry Vanderburgh Co. Re-Entry Vigo Co. Re-Entry Volunteers of America - Evansville Whitley Co. Re-Entry Adult Female Cass Co. Re-Entry Craine House | Total | 0 1 19 10 4 8 121 7 2 3 20 3 205 | 0 24 31 3 11 12 14 13 18 7 10 7 167 | 0 0 0 0 0 0 0 0 0 0 0 0 0 | 0 0 0 0 0 0 0 0 0 0 0 | 10 0 0 0 0 0 0 0 0 0 0 0 0 0 0 0 | 0 0 0 0 0 0 0 0 0 0 0 0 0 0 |
| Clark Co. Re-Entry Duvall Center Marion Co. Re-Entry Elkhart Co. Re-Entry Hendricks Co. Re-Entry Lake Co. Re-Entry Liberty Hall Re-Entry Facility Tippecanoe County Re-Entry Vanderburgh Co. Re-Entry Vigo Co. Re-Entry Volunteers of America - Evansville Whitley Co. Re-Entry Adult Female Cass Co. Re-Entry Craine House Elkhart Co. Re-Entry | Total | 0 1 19 10 4 8 121 7 2 3 200 3 205 | 0 24 31 3 11 12 14 13 18 7 10 7 167 | 0 0 0 0 0 0 0 0 0 0 0 0 0 0 | 0 0 0 0 0 0 0 0 0 0 0 0 | 10 0 0 0 0 0 0 0 0 0 0 0 0 0 0 0 0 0 | 0 0 0 0 0 0 0 0 0 0 0 0 0 0 0 |
| Clark Co. Re-Entry Duvall Center Marion Co. Re-Entry Elkhart Co. Re-Entry Hendricks Co. Re-Entry Lake Co. Re-Entry Liberty Hall Re-Entry Facility Tippecanoe County Re-Entry Vanderburgh Co. Re-Entry Vigo Co. Re-Entry Volunteers of America - Evansville Whitley Co. Re-Entry Adult Female Cass Co. Re-Entry Craine House Elkhart Co. Re-Entry Liberty Hall Re-Entry Facility | Total | 0 1 19 10 4 8 121 7 2 3 200 3 205 | 0 24 31 3 11 12 14 13 18 7 10 7 167 | 0 0 0 0 0 0 0 0 0 0 0 0 0 0 | 0 0 0 0 0 0 0 0 0 0 0 0 0 | 10 0 0 0 0 0 0 0 0 0 0 0 0 0 0 0 0 0 0 | 0 0 0 0 0 0 0 0 0 0 0 0 0 0 0 0 0 0 0 |
| Clark Co. Re-Entry Duvall Center Marion Co. Re-Entry Elkhart Co. Re-Entry Hendricks Co. Re-Entry Lake Co. Re-Entry Liberty Hall Re-Entry Facility Tippecanoe County Re-Entry Vanderburgh Co. Re-Entry Vigo Co. Re-Entry Volunteers of America - Evansville Whitley Co. Re-Entry Adult Female Cass Co. Re-Entry Craine House Elkhart Co. Re-Entry | Total | 0 1 19 10 4 8 121 7 2 3 200 3 205 | 0 24 31 3 11 12 14 13 18 7 10 7 167 | 0 0 0 0 0 0 0 0 0 0 0 0 0 0 | 0 0 0 0 0 0 0 0 0 0 0 0 | 10 0 0 0 0 0 0 0 0 0 0 0 0 0 0 0 0 0 | 0 0 0 0 0 0 0 0 0 0 0 0 0 0 0 0 |

JUVENILE OFFENDERS

| Juvenile | Male |
|----------|------|

| | January Ending Count | General Population Vacancies | Programs & Treatment Vacancies | Segregation & Infirmary Vacancies | Down Beds | Held Beds |
|---|----------------------------|------------------------------------|--------------------------------------|---|--------------|--------------|
| Camp Summit | 84 | 10 | 0 | 1 | 0 | 0 |
| Logansport Juvenile Intake/Diagnostic Facility | 34 | 52 | 0 | 6 | 0 | 0 |
| North Central Juvenile Correctional Facility | 119 | 55 | 0 | 0 | 0 | 0 |
| Pendleton Juvenile Correctional Facility | <u>159</u> | 209 | <u>0</u> | <u>20</u> | <u>0</u> | <u>3</u> |
| Total | 396 | 326 | 0 | 27 | 0 | 3 |
| Juvenile Female Madison Juvenile Correctional Facility | 41 | 117 | 0 | 14 | 0 | 0 |

TOTALS

| | January Ending Count | General Population Vacancies | Programs & Treatment Vacancies | Segregation & Infirmary Vacancies | Down Beds | Held Beds |
|---|----------------------------|------------------------------------|--------------------------------------|---|--------------|--------------|
| GRAND TOTAL FOR ALL ADULT MALES (Includes Jail Bed Count and Contracted Beds) | 26,495 | 653 | 135 | 144 | 236 | 139 |
| TOTAL FOR ADULT MALES IDOC FACILITIES ONLY | 25,208 | 486 | 135 | 144 | 226 | 138 |
| GRAND TOTAL FOR ALL ADULT FEMALES (Includes Jail Bed Count and Contracted Beds) | 2,795 | 134 | 34 | 17 | 6 | 6 |
| TOTAL FOR ADULT FEMALES IDOC FACILITIES ONLY | 2,418 | 96 | 34 | 17 | 0 | 3 |
| TOTAL FOR JUVENILE MALES | 396 | 326 | 0 | 27 | 0 | 3 |
| TOTAL FOR JUVENILE FEMALES | 41 | 117 | 0 | 14 | 0 | 0 |
| GRAND TOTAL FOR THE DEPARTMENT (Includes Jail Bed Count and Contracted Beds) | 29,727 | 1,230 | 169 | 202 | 242 | 148 |
| GRAND TOTAL FOR THE DEPARTMENT (Excludes Jail Bed Count and Contracted Beds) | 28,063 | 1,025 | 169 | 202 | 226 | 144 |

Sources: Planning Division Facility Body Count Report

Planning Division Juvenile Daily Count Report

OIS - Jail Bed Count

Operational Support Services - Vacancy Report

Indiana Department of Correction Table 2 Operational Capacity Compared to Population, by Facility January 1, 2014

LEVEL 1

| | LEVEL I | | | | |
|--|-------------------------------------|------------------------------------|---|----------------------------|-------------------------|
| Adult Male | | | | | |
| | December Operational Capacity | January Operational Capacity | January Adjusted Operational Capacity* | January Ending Count | Percent +/- Capacity |
| Chain O'Lakes Correctional Facility | 136 | 136 | 133 | 101 | -24% |
| Edinburgh Correctional Facility | 320 | 320 | 319 | 232 | -27% |
| Henryville Correctional Facility | 168 | 168 | 164 | 154 | -6% |
| Miami Correctional Facility | 204 | 204 | 204 | 177 | -13% |
| New Castle Level One (Contracted Beds) | 204 | 204 | 202 | 198 | -2% |
| Pendleton Correctional Facility | 220 | 220 | 219 | 179 | -18% |
| Re-Entry Educational | 420 | 420 | 417 | 396 | -5% |
| South Bend Community Re-Entry Facility | 172 | 172 | 144 | 136 | -6% |
| Wabash Valley Correctional Facility | 198 | 198 | 197 | 144 | -27% |
| Westville Correctional Facility | <u>379</u> | <u>379</u> | <u>370</u> | <u>332</u> | <u>-10%</u> |
| Total | 2,421 | 2,421 | 2,369 | 2,049 | -14% |
| Adult Female | | | | | |
| Madison Correctional Facility | 622 | 622 | 622 | 594 | -5% |
| Jefferson Co. Re-Entry | 46 | 46 | 45 | 45 | 0% |
| Total | 668 | 668 | 667 | 639 | -4% |
| | LEVEL 2 | | | | |
| Adult Male | | | | | |
| Branchville Correctional Facility | 1,485 | 1,485 | 1471 | 1,466 | 0% |
| Indiana State Prison-Outside Facility | 385 | 385 | 380 | 364 | -4% |
| New Castle Correctional Facility (Contracted Beds) | 2,431 | 2,431 | 2395 | 2,393 | 0% |
| Plainfield Correctional Facility | 1,672 | 1,672 | 1664 | 1,656 | 0% |
| Putnamville Correctional Facility | 2,504 | 2,504 | 2497 | 2,473 | -1% |
| Short Term Offender Program (Contracted Beds) | 868 | 868 | 867 | 864 | 0% |
| Westville Correctional Facility | 2,886 | 2,886 | 2824 | 2,775 | -2% |
| Total | 12,231 | 12,231 | 12,098 | 11,991 | -1% |
| Adult Female | | | | | |
| Rockville Correctional Facility | 1,269 | 1,269 | 1258 | 1,173 | -7% |

LEVEL 3

Adult Male

Whitley Co. Re-Entry

Elkhart Co. Re-Entry

Liberty Hall Re-Entry

Whitley Co. Re-Entry

Volunteers of America - Evansville

Adult Female Cass Co. Re-Entry

Craine House

| December Operational Capacity | January Operational Capacity | January Adjusted Operational Capacity* | January Ending Count | Percent +/- Capacity |
|-------------------------------------|--|---|--|---|
| 1,443 | 1,455 | 1440 | 1,429 | -1% |
| 2,984 | 2,984 | 2981 | 2,973 | 0% |
| 128 | 128 | 128 | 117 | -9% |
| <u>695</u> | 695 | <u>658</u> | 608 | <u>-8%</u> |
| 5,250 | 5,262 | 5,207 | 5,127 | -2% |
| | | | | |
| 631 | 631 | 632 | 606 | -4% |
| LEVEL 4 | | | | |
| l | Operational Capacity 1,443 2,984 128 695 5,250 | Operational Capacity Operational Capacity 1,443 ↑ 1,455 2,984 2,984 128 128 695 695 5,250 5,262 | December Operational Capacity January Operational Capacity Adjusted Operational Capacity 1,443 ↑ 1,455 1440 2,984 2,984 2981 128 128 128 695 695 658 5,250 5,262 5,207 | December Operational Capacity January Operational Capacity Adjusted Operational Capacity January Ending Count 1,443 ↑ 1,455 1440 1,429 2,984 2,984 2981 2,973 128 128 128 117 695 695 658 608 5,250 5,262 5,207 5,127 631 631 632 606 |

| | | LEVEL 4 | | | | |
|---|----------|---|--|--|--|--------------------------------------|
| Adult Male | | | | | | |
| Indiana State Prison New Castle Annex (Contracted Beds) Pendleton Correctional Facility Wabash Valley Correctional Facility | | December Operational Capacity 2,067 480 1,846 1,785 | January Operational Capacity 2,067 480 1,710 1,785 | January Adjusted Operational Capacity* 2039 471 1567 1734 | January Ending Count 2,010 468 1,537 1,680 | Percent +/- Capacity -1% -1% -2% -3% |
| values values correctional racinty | Total | 6,178 | 6,042 | 5,811 | 5,695 | -2% |
| | SECURE (| CONFINEMEN | T UNITS | | | |
| Adult Male | | | | | | |
| Wabash Valley Correctional Facility Westville Control Unit | Total | 216 165 381 | 216 165 381 | 184 <u>162</u> 346 | 184 <u>162</u> 346 | 0% <u>0%</u> 0% |
| | JAI | L BED COUNT | ** | | | |
| Adult Male Adult Female | T-4-1 | 1,145 <u>153</u> | 1,082 271 | 1,082 271 | 1,082 <u>271</u> | 0% <u>0%</u> |
| | Total | 1,298 | 1,353 | 1,353 | 1,353 | 0% |
| | CON | NTRACTED BE | EDS | | | |
| Adult Male | | | | | | |
| Bartholomew Co. Re-Entry | | 25 | 25 | 24 | 7 | -71% |
| Cass Co. Re-Entry | | 10 | 10 | 0 | 0 | 0% |
| Clark Co. Re-Entry | | 25 | 25 | 25 | 1 | -96% |
| Duvall Center Marion Co. Re-Entry | | 50 13 | 50 | 50 | 19 | -62% -23% |
| Elkhart Co. Re-Entry Hendricks Co. Re-Entry | | 13 | 13 15 | 13 15 | 10 4 | -23% -73% |
| Lake Co. Re-Entry | | 20 | 20 | 20 | 8 | -73% -60% |
| Liberty Hall Re-Entry | | 135 | 135 | 135 | 121 | -10% |
| Tippecanoe County Re-Entry | | 10 | 133 | 20 | 7 | -65% |
| Vanderburgh Co. Re-Entry | | 20 | 20 | 20 | 2 | -90% |
| Vigo Co. Re-Entry | | 10 | 10 | 10 | 3 | -70% |
| Volunteers of America - Evansville | | 30 | 30 | 30 | 20 | -33% |
| Will G D E | | 10 | 10 | 10 | 2 | 700/ |

<u>5</u>

Total

Total

-70%

-45%

0%

0%

-100%

-25%

-35%

0%

-26%

JUVENILE OFFENDERS

Juvenile Male

| | January | | | | |
|--|--------------|-------------|-------------|------------|-------------|
| | December | January | Adjusted | January | |
| | Operational | Operational | Operational | Ending | Percent +/- |
| | Capacity | Capacity | Capacity* | Count | Capacity |
| Camp Summit | 95 | 95 | 94 | 84 | -11% |
| Logansport Juvenile Intake/Diagnostic Facility | 92 | 92 | 86 | 34 | -60% |
| North Central Juvenile Correctional Facility | 174 | 174 | 173 | 119 | -31% |
| Pendleton Juvenile Correctional Facility | <u>391</u> | <u>391</u> | <u>368</u> | <u>159</u> | <u>-57%</u> |
| Total | 752 | 752 | 721 | 396 | -45% |
| Juv | enile Female | | | | |
| Madison Juvenile Correctional Facility | 172 | 172 | 158 | 41 | -74% |

| | TOTALS | | | | |
|---|-------------------------------------|------------------------------------|---|----------------------------|----------------------|
| | December Operational Capacity | January Operational Capacity | January Adjusted Operational Capacity* | January Ending Count | Percent +/- Capacity |
| GRAND TOTAL FOR ALL ADULT MALES (Includes Jail Bed Count and Contracted Beds) | 27,977 | 27,802 | 27,285 | 26,495 | -3% |
| TOTAL FOR ADULT MALES IDOC FACILITIES ONLY | 26,461 | 26,337 | 25,831 | 25,208 | -2% |
| GRAND TOTAL FOR ALL ADULT FEMALES (Includes Jail Bed Count and Contracted Beds) | 2,874 | 2,992 | 2,972 | 2,795 | -6% |
| TOTAL FOR ADULT FEMALES IDOC FACILITIES ONLY | 2,568 | 2,568 | 2,557 | 2,418 | -5% |
| TOTAL FOR JUVENILE MALES | 752 | 752 | 721 | 396 | -45% |
| TOTAL FOR JUVENILE FEMALES | 172 | 172 | 158 | 41 | -74% |
| GRAND TOTAL FOR THE DEPARTMENT (Includes Jail Bed Count** and Contracted Beds) | 31,775 | 31,718 | 31,136 | 29,727 | -5% |
| GRAND TOTAL FOR THE DEPARTMENT (Excludes Jail Bed Count and Contracted Beds) | 29,953 | 29,829 | 29,267 | 28,063 | -4% |

^{*}Adjusted Operational Capacity includes Intake Beds and excludes Down, Held, and Segregation/Infirmary Hold Beds.

Planning Division Facility Body Count Report Sources:

Planning Division Juvenile Daily Count Report OIS - Jail Bed Count

Operational Support Services - Vacancy Report

^{**}Jail Bed Counts - IDOC offender Jail Bed holding is demand-based, therefore Jail Bed Percent Capacity is always 0%. Jail Bed Operational Capacity is determined by each county's availability and fluctuates from month to month.

Indiana Department of Correction

Table 3

Facility Population on the First Day of Each Month
(Excludes County Jail "Back-ups" & Contracted Beds)

| | Adult | Adult | Juvenile | Juvenile | |
|-------------|-------------|---------------|-------------|---------------|--------------|
| <u>2013</u> | Male | Female | Male | Female | Total |
| January | 24,828 | 2,299 | 449 | 48 | 27,624 |
| February | 24,923 | 2,329 | 462 | 55 | 27,769 |
| March | 24,969 | 2,344 | 450 | 59 | 27,822 |
| April | 25,108 | 2,425 | 471 | 62 | 28,066 |
| May | 25,165 | 2,417 | 434 | 54 | 28,070 |
| June | 25,307 | 2,404 | 453 | 58 | 28,222 |
| July | 25,270 | 2,426 | 443 | 56 | 28,195 |
| August | 25,257 | 2,405 | 442 | 53 | 28,157 |
| September | 25,406 | 2,435 | 429 | 58 | 28,328 |
| October | 25,312 | 2,408 | 387 | 58 | 28,165 |
| November | 25,233 | 2,395 | 402 | 53 | 28,083 |
| December | 25,223 | 2,453 | 402 | 43 | 28,121 |
| | Adult | Adult | Juvenile | Juvenile | |
| <u>2014</u> | Male | Female | Male | Female | Total |
| January | 25,303 | 2,455 | 377 | 36 | 28,171 |
| February | 25,208 | 2,418 | 396 | 41 | 28,063 |

Planning Division Juvenile Daily Count Report

Indiana Department of Correction Table 4 Parole Caseload on February 1, 2014

| | | Indiana | a Parole | es | | Other Ju | risdictio | n |
|---------------------------|------------|---------------|-------------|---------------|-------------|---------------|-------------|---------------|
| | Adult | Adult | Juvenile | Juvenile | Adult | Adult | Juvenile | Juvenile |
| Parole District | Male | Female | Male | Female | Male | Female | Male | Female |
| Interstate Compact (PD0)* | <i>542</i> | <i>68</i> | 6 | 0 | 607 | 78 | 10 | 2 |
| | | | | | District S | upervision l | Breakdown a | as follows: |
| Re-Entry Parole (PD1) | 583 | 114 | 4 | 1 | 40 | 5 | 2 | 1 |
| Fort Wayne (PD2) | 925 | 101 | 14 | 0 | 56 | 14 | 1 | 0 |
| Indianapolis (PD3) | 2,168 | 248 | 1 | 0 | 106 | 9 | 0 | 0 |
| Evansville (P4A) | 689 | 72 | 3 | 1 | 45 | 4 | 1 | 0 |
| Terre Haute (P4B) | 544 | 98 | 2 | 0 | 36 | 4 | 0 | 0 |
| Bloomington (PD5) | 511 | 83 | 2 | 1 | 23 | 4 | 2 | 0 |
| Gary (PD6) | 701 | 63 | 7 | 2 | 93 | 9 | 2 | 1 |
| New Castle (PD7) | 891 | 184 | 18 | 0 | 48 | 5 | 0 | 0 |
| South Bend (PD8) | 1,106 | 145 | 5 | 3 | 98 | 12 | 2 | 0 |
| Madison (PD9) | 396 | 64 | 2 | 0 | 62 | 12 | 0 | 0 |
| Total | 9,056 | 1,240 | 64 | 8 | 607 | 78 | 10 | 2 |

Total Parole Population on the First Day of Each Month

| | | Indiana | a Parole | es | (| on | | | |
|--------------------|-------------|---------------|-------------|---------------|-------------|---------------|-------------|---------------|--------------|
| | Adult | Adult | Juvenile | Juvenile | Adult | Adult | Juvenile | Juvenile | |
| Calendar Year 2014 | Male | Female | Male | Female | Male | Female | Male | Female | Total |
| January | 9,056 | 1,240 | 99 | 11 | 465 | 54 | 10 | 2 | 10,937 |
| February | 9,056 | 1,240 | 64 | 8 | 607 | 78 | 10 | 2 | 11,065 |
| March | | | | | | | | | |

April
May
June
July
August
September
October
November
December

Sources: Juvenile Services

Parole Division SAS - juvparl2.pgm

^{*} Includes Indiana parolees who are serving their parole in another state, as well as offenders from other States being supervised in Indiana (Interstate Compact)



Adult Offender Statistics



Monthly Admissions and Releases - Adult Offenders

(Includes County Jail "Back-ups" & Contracted Beds)

January 2014

| ADMISSIONS | Male | Female |
|---|-------|--------|
| New Commitments | 625 | 169 |
| Parole Violators - New Commits | 57 | 10 |
| Parole Violators - Technical | 149 | 12 |
| Unsentenced (Safekeepers) | 1 | 0 |
| Return from Escape - Secure Facility | 0 | 0 |
| Return from Escape - Non-Secure Facility | 0 | 0 |
| Return from Escape - CTP Absconds | 0 | 0 |
| Court Supervision Violators - New Commits | 136 | 22 |
| Court Supervision Violators - Technical | 279 | 45 |
| Return from CTP - New Commits | 0 | 0 |
| Return from CTP - Technical | 12 | 0 |
| Unknown (Missing Data) | 1 | 0 |
| TOTAL ADMISSIONS | 1,260 | 258 |
| RELEASES | | |
| Parole | 733 | 88 |
| Probation | 349 | 93 |
| Escape - Secure Facility | 0 | 0 |
| Walk-Away - Non-Secure Facility | 5 | 0 |
| Discharged | 120 | 44 |
| Unsentenced Discharged | 2 | 0 |
| Other (i.e. Death) | 4 | 0 |
| Community Transition Program (CTP) | 116 | 28 |
| CTP Absconds | 4 | 0 |
| Unknown (Missing Data) | 0 | 0 |
| TOTAL RELEASES | 1,333 | 253 |

Of the 625 new commitments of male felons, 323 (51.7%) had a prior commitment. Of the 169 new commitments of female felons, 72 (42.6%) had a prior commitment.

Effective July 1, 1999, misdemeanants are to be committed to DOC only under special circumstances (IC 11-12-6)

Indiana Department of Correction Table 6 New Admissions by County of Commitment - Adult Offenders

January 2014

| Felony Level | | | | | | | J | Felony L | evel | | | | | | |
|--------------|--------|----|----|----|----|--------|-------|------------------|----------|----|-----|----------|-----|----------|----------|
| County | Murder | FA | FB | FC | FD | Other* | Total | County | Murder | FA | FB | FC | FD | Other* | Total |
| Adams | 0 | 1 | 2 | 4 | 1 | 0 | 8 | Madison | 0 | 1 | 9 | 13 | 23 | 0 | 46 |
| Allen | 0 | 1 | 4 | 7 | 45 | 0 | 57 | Marion | 2 | 10 | 54 | 53 | 88 | 1 | 208 |
| Bartholomew | 0 | 1 | 2 | 2 | 11 | 0 | 16 | Marshall | 0 | 1 | 4 | 2 | 5 | 0 | 12 |
| Benton | 0 | 0 | 0 | 0 | 0 | 0 | 0 | Martin | 0 | 0 | 0 | 1 | 0 | 0 | 1 |
| Blackford | 0 | 0 | 0 | 2 | 3 | 0 | 5 | Miami | 0 | 0 | 2 | 1 | 2 | 0 | 5 |
| Boone | 0 | 0 | 0 | 1 | 2 | 0 | 3 | Monroe | 1 | 0 | 1 | 1 | 8 | 0 | 11 |
| Brown | 0 | 0 | 0 | 0 | 0 | 0 | 0 | Montgomery | 0 | 0 | 0 | 2 | 8 | 0 | 10 |
| Carroll | 0 | 0 | 0 | 0 | 2 | 0 | 2 | Morgan | 0 | 0 | 1 | 5 | 2 | 0 | 8 |
| Cass | 0 | 0 | 2 | 1 | 0 | 0 | 3 | Newton | 1 | 0 | 1 | 0 | 1 | 0 | 3 |
| Clark | 0 | 1 | 6 | 1 | 5 | 0 | 13 | Noble | 0 | 1 | 7 | 3 | 16 | 0 | 27 |
| Clay | 0 | 0 | 0 | 1 | 7 | 0 | 8 | Ohio | 0 | 1 | 0 | 1 | 2 | 0 | 4 |
| Clinton | 0 | 0 | 5 | 2 | 8 | 0 | 15 | Orange | 0 | 0 | 0 | 0 | 2 | 0 | 2 |
| Crawford | 0 | 0 | 1 | 1 | 0 | 0 | 2 | Owen | 0 | 0 | 1 | 0 | 3 | 0 | 4 |
| Daviess | 0 | 0 | 4 | 2 | 1 | 0 | 7 | Parke | 0 | 1 | 1 | 1 | 3 | 0 | 6 |
| Dearborn | 0 | 2 | 15 | 8 | 23 | 0 | 48 | Perry | 0 | 0 | 1 | 1 | 7 | 0 | 9 |
| Decatur | 0 | 1 | 2 | 1 | 7 | 0 | 11 | Pike | 0 | 0 | 1 | 2 | 0 | 0 | 3 |
| DeKalb | 0 | 0 | 0 | 2 | 1 | 0 | 3 | Porter | 0 | 0 | 1 | 4 | 5 | 0 | 10 |
| Delaware | 0 | 1 | 5 | 2 | 1 | 0 | 9 | Posey | 0 | 0 | 4 | 0 | 0 | 0 | 4 |
| Dubois | 0 | 0 | 1 | 0 | 0 | 0 | 1 | Pulaski | 0 | 1 | 1 | 0 | 0 | 0 | 2 |
| Elkhart | 0 | 0 | 13 | 7 | 11 | 0 | 31 | Putnam | 0 | 0 | 1 | 3 | 8 | 0 | 12 |
| Fayette | 0 | 1 | 1 | 3 | 9 | 0 | 14 | Randolph | 0 | 0 | 1 | 0 | 1 | 0 | 2 |
| Floyd | 0 | 1 | 1 | 3 | 3 | 0 | 8 | Ripley | 0 | 1 | 2 | 2 | 8 | 0 | 13 |
| Fountain | 0 | 0 | 1 | 0 | 0 | 0 | 1 | Rush | 0 | 0 | 2 | 0 | 4 | 0 | 6 |
| Franklin | 0 | 0 | 0 | 0 | 5 | 0 | 5 | St. Joseph | 1 | 2 | 3 | 10 | 21 | 0 | 37 |
| Fulton | 0 | 0 | 0 | 0 | 5 | 0 | 5 | Scott | 0 | 0 | 2 | 2 | 10 | 0 | 14 |
| Gibson | 0 | 1 | 1 | 2 | 0 | 0 | 4 | Shelby | 0 | 0 | 3 | 0 | 17 | 0 | 20 |
| Grant | 1 | 0 | 3 | 7 | 9 | 0 | 20 | Spencer | 0 | 0 | 0 | 0 | 0 | 0 | 0 |
| Greene | 0 | 0 | 2 | 5 | 4 | 0 | 11 | Starke | 0 | 0 | 3 | 2 | 3 | 0 | 8 |
| Hamilton | 0 | 3 | 5 | 10 | 34 | 0 | 52 | Steuben | 0 | 0 | 0 | 3 | 3 | 0 | 6 |
| Hancock | 0 | 0 | 1 | 3 | 2 | 0 | 6 | Sullivan | 0 | 0 | 2 | 0 | 3 | 0 | 5 |
| Harrison | 0 | 1 | 3 | 1 | 3 | 0 | 8 | Switzerland | 0 | 0 | 0 | 0 | 0 | 0 | 0 |
| Hendricks | 0 | 0 | 6 | 1 | 15 | 0 | 22 | Tippecanoe | 0 | 0 | 9 | 6 | 16 | 1 | 32 |
| Henry | 0 | 2 | 3 | 2 | 1 | 0 | 8 | Tipton | 0 | 0 | 0 | 0 | 0 | 0 | 0 |
| Howard | 0 | 0 | 2 | 4 | 20 | 0 | 26 | Union | 0 | 0 | 0 | 1 | 1 | 0 | 2 |
| Huntington | 0 | 0 | 1 | 0 | 13 | 0 | 14 | Vanderburgh | 0 | 2 | 11 | 20 | 17 | 0 | 50 |
| Jackson | 0 | 0 | 3 | 6 | 7 | 0 | 16 | Vermillion | 0 | 0 | 1 | 0 | 1 | 0 | 2 |
| Jasper | 0 | 0 | 0 | 1 | 1 | 0 | 2 | Vigo | 0 | 0 | 9 | 2 | 3 | 0 | 14 |
| Jay | 0 | 0 | 3 | 1 | 1 | 0 | 5 | Wabash | 0 | 0 | 5 | 3 | 10 | 0 | 18 |
| Jefferson | 0 | 0 | 4 | 5 | 1 | 0 | 10 | Warren | 0 | 0 | 0 | 0 | 1 | 0 | 1 |
| Jennings | 0 | 2 | 2 | 3 | 9 | 0 | 16 | Warrick | 0 | 0 | 0 | 0 | 1 | 0 | 1 |
| Johnson | 0 | 0 | 3 | 6 | 13 | 0 | 22 | Washington | 0 | 0 | 1 | 1 | 7 | 0 | 9 |
| Knox | 0 | 0 | 2 | 0 | 4 | 0 | 6 | Wayne | 2 | 0 | 5 | 2 | 21 | 0 | 30 |
| Kosciusko | 0 | 0 | 9 | 3 | 6 | 0 | 18 | Wells | 0 | 0 | 2 | 3 | 4 | 0 | 9 |
| LaGrange | 0 | 0 | 1 | 1 | 3 | 0 | 5 | White | 0 | 0 | 0 | 2 | 0 | 0 | 2 |
| Lake | 2 | 0 | 7 | 8 | 9 | 0 | 26 | Whitley | 0 | 0 | 0 | 0 | 1 | 0 | 1 |
| LaPorte | 0 | 2 | 10 | 4 | 1 | 0 | 17 | <u>Unknown**</u> | <u>0</u> | 0 | 0 | <u>0</u> | 0 | <u>7</u> | <u>7</u> |
| Lawrence | 0 | 0 | 6 | 2 | 4 | 0 | 12 | Total | 10 | 42 | 293 | 277 | 646 | 9 | 1,277 |

Data based on Most Serious Offense and includes only New- and Recommitments.

Parole violators are not included.

Source: Prsadm7.pgm

 $[\]ensuremath{^{*}}\xspace$ Other" may include missing, habitual offense, contempt of court, or misdemeanor.

^{**&}quot;Unknown" represents offenders who were sentenced to DOC, but County of Commitment data was unavailable.

Release Type by County of Commitment - Adult Offenders

January 2014

| Release Type | | | | Release Type | | | | | | | |
|--------------|--------|-----------|------------|------------------|-------|-----------------|-----------|-----------|------------|-----|-------|
| County | Parole | Probation | Discharged | CTP | Total | County | Parole | Probation | Discharged | CTP | Total |
| Adams | 8 | 5 | 0 | 0 | 13 | Madison | 31 | 19 | 3 | 4 | 57 |
| Allen | 42 | 27 | 6 | 16 | 91 | Marion | 194 | 54 | 48 | 33 | 329 |
| Bartholomew | 8 | 2 | 3 | 3 | 16 | Marshall | 5 | 6 | 2 | 1 | 14 |
| Benton | 0 | 0 | 0 | 0 | 0 | Martin | 0 | 0 | 0 | 2 | 2 |
| Blackford | 1 | 2 | 0 | 1 | 4 | Miami | 6 | 3 | 0 | 0 | 9 |
| Boone | 9 | 3 | 2 | 0 | 14 | Monroe | 14 | 2 | 2 | 2 | 20 |
| Brown | 2 | 0 | 0 | 0 | 2 | Montgomery | 14 | 1 | 2 | 0 | 17 |
| Carroll | 1 | 2 | 0 | 0 | 3 | Morgan | 11 | 2 | 0 | 0 | 13 |
| Cass | 1 | 2 | 1 | 0 | 4 | Newton | 2 | 0 | 0 | 0 | 2 |
| Clark | 6 | 7 | 3 | 2 | 18 | Noble | 11 | 8 | 1 | 0 | 20 |
| Clay | 2 | 5 | 0 | 0 | 7 | Ohio | 1 | 2 | 1 | 0 | 4 |
| Clinton | 3 | 9 | 2 | 2 | 16 | Orange | 0 | 2 | 0 | 0 | 2 |
| Crawford | 0 | 1 | 0 | 0 | 1 | Owen | 4 | 0 | 1 | 0 | 5 |
| Daviess | 0 | 1 | 0 | 1 | 2 | Parke | 1 | 1 | 0 | 1 | 3 |
| Dearborn | 19 | 19 | 3 | 0 | 41 | Perry | 1 | 1 | 1 | 0 | 3 |
| Decatur | 4 | 2 | 0 | 2 | 8 | Pike | 0 | 2 | 1 | 1 | 4 |
| DeKalb | 3 | 0 | 0 | 1 | 4 | Porter | 10 | 5 | 3 | 0 | 18 |
| Delaware | 6 | 6 | 0 | 2 | 14 | Posey | 3 | 0 | 0 | 2 | 5 |
| Dubois | 0 | 1 | 0 | 0 | 1 | Pulaski | 0 | 0 | 0 | 0 | 0 |
| Elkhart | 21 | 10 | 1 | 4 | 36 | Putnam | 1 | 4 | 1 | 1 | 7 |
| Fayette | 7 | 5 | 0 | 1 | 13 | Randolph | 0 | 0 | 0 | 2 | 2 |
| Floyd | 2 | 5 | 1 | 0 | 8 | Ripley | 0 | 10 | 3 | 0 | 13 |
| Fountain | 1 | 0 | 0 | 0 | 1 | Rush | 3 | 1 | 1 | 0 | 5 |
| Franklin | 1 | 8 | 0 | 1 | 10 | St. Joseph | 21 | 16 | 1 | 6 | 44 |
| Fulton | 4 | 7 | 0 | 1 | 12 | Scott | 5 | 6 | 0 | 2 | 13 |
| Gibson | 3 | 1 | 0 | 2 | 6 | Shelby | 10 | 8 | 7 | 3 | 28 |
| Grant | 14 | 7 | 1 | 0 | 22 | Spencer | 2 | 2 | 0 | 0 | 4 |
| Greene | 4 | 1 | 0 | 0 | 5 | Starke | 6 | 3 | 1 | 2 | 12 |
| Hamilton | 18 | 7 | 5 | 0 | 30 | Steuben | 1 | 0 | 0 | 0 | 1 |
| Hancock | 9 | 2 | 0 | 1 | 12 | Sullivan | 1 | 2 | 0 | 0 | 3 |
| Harrison | 1 | 4 | 0 | 0 | 5 | Switzerland | 0 | 0 | 0 | 0 | 0 |
| Hendricks | 11 | 4 | 4 | 0 | 19 | Tippecanoe | 10 | 14 | 5 | 3 | 32 |
| Henry | 5 | 2 | 0 | 0 | 7 | Tipton | 0 | 0 | 0 | 0 | 0 |
| Howard | 6 | 9 | 3 | 2 | 20 | Union | 1 | 0 | 1 | 0 | 2 |
| Huntington | 10 | 11 | 2 | 0 | 23 | Vanderburgh | 38 | 5 | 5 | 8 | 56 |
| Jackson | 6 | 4 | 0 | 0 | 10 | Vermillion | 3 | 1 | 2 | 0 | 6 |
| Jasper | 1 | 1 | 0 | 0 | 2 | Vigo | 11 | 12 | 4 | 2 | 29 |
| Jay | 3 | 2 | 1 | 0 | 6 | Wabash | 12 | 0 | 3 | 1 | 16 |
| Jefferson | 4 | 3 | 3 | 4 | 14 | Warren | 1 | 0 | 0 | 0 | 1 |
| Jennings | 9 | 3 | 2 | 0 | 14 | Warrick | 2 | 1 | 0 | 0 | 3 |
| Johnson | 26 | 8 | 7 | 1 | 42 | Washington | 6 | 0 | 2 | 2 | 10 |
| Knox | 5 | 2 | 0 | 0 | 7 | Wayne | 29 | 14 | 8 | 0 | 51 |
| Kosciusko | 6 | 3 | 0 | 1 | 10 | Wells | 2 | 7 | 0 | 0 | 9 |
| LaGrange | 0 | 3 | 0 | 0 | 3 | White | 1 | 0 | 1 | 0 | 2 |
| Lake | 25 | 6 | 4 | 16 | 51 | Whitley | 2 | 3 | 0 | 0 | 5 |
| LaPorte | 8 | 10 | 0 | 0 | 18 | <u>Unknown*</u> | <u>11</u> | <u>1</u> | <u>2</u> | 0 | 14 |
| Lawrence | 9 | 2 | 0 | 2 | 13 | Total | 821 | 442 | 166 | 144 | 1,573 |

 $This \ data \ excludes \ Temporary \ Moves, Safekeepers, Predispositions, Escapes, Deaths, releases \ from \ CTP \ and \ releases \ from \ Out \ of \ State \ Parole.$

Source: prisrel7.pgm

^{*}"Unknown" represents offenders who were sentenced to DOC, but County of Commitment data was unavailable.

Indiana Department of Correction Table 8 The Number of Department of Correction Offenders Held in County Jails*

February 1, 2014

| | Adult | Adult | | Adult | Adult | | Adult | Adult |
|---------------|-------------|---------------|---------------|-------------|---------------|----------------|-------------|---------------|
| County | Male | Female | County | Male | Female | County | Male | Female |
| Adams | 6 | 2 | Hendricks | 20 | 1 | Pike | 8 | 0 |
| Allen | 95 | 20 | Henry** | 5 | 5 | Porter | 5 | 0 |
| Bartholomew | 14 | 1 | Howard | 12 | 2 | Posey | 13 | 0 |
| Benton | 2 | 0 | Huntington | 7 | 2 | Pulaski** | 2 | 0 |
| Blackford** | 5 | 0 | Jackson | 12 | 1 | Putnam** | 17 | 3 |
| Boone | 7 | 1 | Jasper | 3 | 0 | Randolph | 1 | 1 |
| Brown | 0 | 0 | Jay | 3 | 1 | Ripley | 4 | 3 |
| Carroll | 2 | 1 | Jefferson | 0 | 0 | Rush | 3 | 0 |
| Cass | 9 | 1 | Jennings | 5 | 1 | St. Joseph | 71 | 5 |
| Clark | 18 | 4 | Johnson | 8 | 1 | Scott | 6 | 1 |
| Clay | 7 | 1 | Knox** | 17 | 2 | Shelby | 15 | 2 |
| Clinton | 26 | 3 | Kosciusko | 17 | 4 | Spencer** | 5 | 0 |
| Crawford** | 31 | 0 | LaGrange | 29 | 1 | Starke | 1 | 0 |
| Daviess | 8 | 2 | Lake | 9 | 1 | Steuben | 3 | 0 |
| Dearborn | 29 | 2 | LaPorte | 9 | 3 | Sullivan | 1 | 1 |
| Decatur | 3 | 2 | Lawrence | 19 | 1 | Switzerland | 1 | 0 |
| DeKalb | 0 | 0 | Madison | 9 | 5 | Tippecanoe | 39 | 4 |
| Delaware | 2 | 0 | Marion | 47 | 27 | Tipton | 1 | 0 |
| Dubois | 2 | 1 | Marshall | 13 | 3 | Union | 1 | 0 |
| Elkhart | 14 | 1 | Martin | 1 | 0 | Vanderburgh | 40 | 10 |
| Fayette | 10 | 4 | Miami | 17 | 1 | Vermillion | 5 | 1 |
| Floyd | 6 | 0 | Monroe | 8 | 0 | Vigo | 14 | 4 |
| Fountain | 1 | 0 | Montgomery | 10 | 0 | Wabash | 9 | 1 |
| Franklin | 5 | 1 | Morgan | 15 | 4 | Warren | 0 | 0 |
| Fulton | 11 | 1 | Newton | 0 | 0 | Warrick | 16 | 1 |
| Gibson | 7 | 0 | Noble | 45 | 9 | Washington | 0 | 0 |
| Grant | 10 | 1 | Ohio | 0 | 0 | Wayne | 29 | 18 |
| Greene | 11 | 0 | Orange** | 5 | 0 | Wells** | 17 | 1 |
| Hamilton | 15 | 2 | Owen | 0 | 0 | White | 3 | 0 |
| Hancock | 14 | 1 | Parke | 13 | 2 | <u>Whitley</u> | <u>18</u> | <u>86</u> |
| Harrison** | 0 | 0 | Perry | 6 | 0 | Total | 1082 | 271 |

^{*} Data is based on known frequencies reported by the counties, some county data may be missing

Source: Offender Movement

^{**} County Jail Substance Abuse Programs

Indiana Department of Correction
Table 9
Community Transition Program
Average Daily Populations

| Month January | 2010 450 | 2011 544 | 2012 483 | 2013 493 | 2014 521 |
|-------------------|-----------------|-----------------|--------------------|-----------------|-----------------|
| February | 422 | 530 | 474 | 475 | |
| March | 445 | 495 | 483 | 511 | |
| April | 475 | 506 | 586 | 510 | |
| May | 501 | 520 | 514 | 509 | |
| June | 536 | 523 | 506 | 522 | |
| July | 577 | 534 | 520 | 533 | |
| August | 614 | 509 | 511 | 495 | |
| September | 568 | 497 | 502 | 513 | |
| October | 572 | 454 | 501 | 527 | |
| November | 578 | 468 | 498 | 558 | |
| December | <u>560</u> | <u>479</u> | <u>492</u> | <u>544</u> | |
| YEARLY AVERAGE | 525 | 505 | 506 | 516 | 521 |

Source: CTP Database and OIS Warmbody

Indiana Department Of Correction Table 10

Community Transition Program January 2014 Release Information

| Total number of offenders eligible to l | be released during January 2014 = | 660 |
|--|--|-------------|
| Felony A and B total = | 317 | |
| Felony C total = | 228 | |
| Felony D total = | 113 | |
| Murder = | 2 | |
| Total number of offendous transitions | ed to counties for CTD _ | 1 <i>75</i> |
| Total number of offenders transitione | | 175 |
| By default (lack of response f | () | |
| Felony A or B = Felony C = | 32 | |
| Felony D = | 24 | |
| • | | |
| By approval by court order from Ealony, A or B. | • • | |
| Felony A or B = | 74 | |
| Felony C = | 34 | |
| Felony D = | 11 | |
| Murder = | 0 | |
| | ned to counties then returned to DOC due to enial upon receipt of offender) = | 0 |
| · · | , | |
| | | |
| Total number of court ordered denial | | 318 |
| Felony A or B $=$ | 137 | 318 |
| Felony A or B = Felony C = | 137 126 | 318 |
| Felony A or B = Felony C = Felony D = | 137 126 55 | 318 |
| Felony A or B = Felony C = | 137 126 | 318 |
| Felony A or B = Felony C = Felony D = Murder = | 137 126 55 0 | 318 |
| Felony A or B = Felony C = Felony D = Murder = | 137 126 55 | 318 79 |
| Felony A or B = Felony C = Felony D = Murder = Total number of Felony A or B, or from judge) = Total number of offenders who became to CTP commencement date | 137 126 55 0 r Murder denials by default (no response ne ineligible after eligibility determined but prior e (reasons include change in Earliest Possible | |
| Felony A or B = Felony C = Felony D = Murder = Total number of Felony A or B, or from judge) = Total number of offenders who became to CTP commencement date Release Date, change in war | 137 126 55 0 r Murder denials by default (no response ne ineligible after eligibility determined but prior | 79 |
| Felony A or B = Felony C = Felony D = Murder = Total number of Felony A or B, or from judge) = Total number of offenders who became to CTP commencement date Release Date, change in war other miscellaneous) = | 137 126 55 0 r Murder denials by default (no response ne ineligible after eligibility determined but prior e (reasons include change in Earliest Possible rrant status, released to probation or to parole, | |
| Felony A or B = Felony C = Felony D = Murder = Total number of Felony A or B, or from judge) = Total number of offenders who became to CTP commencement date Release Date, change in war other miscellaneous) = Felony A or B = | 137 126 55 0 r Murder denials by default (no response ne ineligible after eligibility determined but prior e (reasons include change in Earliest Possible | 79 |
| Felony A or B = Felony C = Felony D = Murder = Total number of Felony A or B, or from judge) = Total number of offenders who became to CTP commencement date Release Date, change in war other miscellaneous) = | 137 126 55 0 r Murder denials by default (no response ne ineligible after eligibility determined but prior e (reasons include change in Earliest Possible rrant status, released to probation or to parole, | 79 |
| Felony A or B = Felony C = Felony D = Murder = Total number of Felony A or B, or from judge) = Total number of offenders who became to CTP commencement date Release Date, change in war other miscellaneous) = Felony A or B = | 137 126 55 0 r Murder denials by default (no response ne ineligible after eligibility determined but prior e (reasons include change in Earliest Possible rrant status, released to probation or to parole, | 79 |
| Felony A or B = Felony C = Felony D = Murder = Total number of Felony A or B, or from judge) = Total number of offenders who became to CTP commencement date Release Date, change in war other miscellaneous) = Felony A or B = Felony C = | 137 126 55 0 r Murder denials by default (no response ne ineligible after eligibility determined but prior e (reasons include change in Earliest Possible rrant status, released to probation or to parole, 29 36 | 79 |

Source: SAS - CTP2 Adms

Indiana Department of Correction Table 11 Total Number of Felony Offenses Committed to the Indiana Department of Correction

January 2014

| | | | Jan-14 | This Calend |
|------------------------|---|---|---------------|----------------|
| F | n: ore | G I Off | SEX | SEX |
| Felony Level Murder | Primary Offense Murder (35-42-1-1) | Secondary Offense | F M - 10 | F . |
| Murder Total | Mariet (33-42-1-1) | | - 10 | - |
| | | | Jan-14 | This |
| | | | SEX | SEX |
| Felony Level | Primary Offense | Secondary Offense | F M | F |
| A Felony | Aiding, Inducing or Causing an Offense (35-41-2-4) | Murder (35-42-1-1) | - 1 | - |
| | Attempt to Commit a Felony (35-41-5-1) | Child Molesting (35-42-4-3) | - 1 | - |
| | Burglary (35-43-2-1) | Kidnapping (35-42-3-2) | - 5 - 6 | - |
| | Child Molesting (35-42-4-3) | | - 8 | - |
| | Conspiracy (35-41-5-2) | Dealing Methamphetamine (35-48-4-1.1) | 1 - | 1 |
| | | Robbery (35-42-5-1) | - 1 | - |
| | Criminal Deviate Conduct (35-42-4-2) | | - 2 | - |
| | Dealing Cocaine or Narcotic Drug (35-48-4-1) Dealing Methamphetamine (35-48-4-1.1) | | 3 11 | 3 |
| | Dealing Sched I, II, or III Cntrld Sub (35-48-4-2) | | 2 3 | 2 |
| | Neglect of a Dependent/Death (35-46-1-4) | | 1 1 | 1 |
| | Rape (35-42-4-1) | | - 1 | - |
| . E. 1 . E. 1 | Robbery (35-42-5-1) | | 2 2 | 2 |
| A Felony Total | | | 9 46 | 9 4 |
| | | | Jan-14 | This Calend |
| Felony Level | Primary Offense | Secondary Offense | SEX F M | SEX F |
| B Felony | Aggravated Battery (35-42-2-1.5) | Secondary Oriense | - 2 | - |
| | Aiding, Inducing or Causing an Offense (35-41-2-4) | Dealing Methamphetamine (35-48-4-1.1) | - 2 | - |
| | | Robbery (35-42-5-1) | - 1 | - |
| | Attempt to Commit a Felony (35-41-5-1) | Burglary (35-43-2-1) | - 1 | - |
| | | Carjacking (35-42-5-2) | - 1 - 1 | - |
| | | Dealing Sched I, II, or III Cntrld Sub (35-48-4-2) Robbery (35-42-5-1) | - 1 | - |
| | Battery (35-42-2-1) | Robberty (33-42-3-1) | - 4 | _ |
| | Burglary (35-43-2-1) | | 15 69 | 15 |
| | Carjacking (35-42-5-2) | | - 2 | - |
| | Child Molesting (35-42-4-3) | A (25 42 2 1 5) | 1 11 - 1 | 1 |
| | Conspiracy (35-41-5-2) | Aggravated Battery (35-42-2-1.5) Dealing Cocaine or Narcotic Drug (35-48-4-1) | - 2 | - |
| | | Dealing Methamphetamine (35-48-4-1.1) | - 1 | - |
| | Criminal Confinement (35-42-3-3) | | 1 7 | 1 |
| | Criminal Deviate Conduct (35-42-4-2) | | - 3 | - |
| | Dealing Cocaine or Narcotic Drug (35-48-4-1) | | 10 42 | 10 |
| | Dealing Methamphetamine (35-48-4-1.1) Dealing Sched I, II, or III Cntrld Sub (35-48-4-2) | | 10 43 7 28 | 10 · |
| | Dealing Sched IV Cntrld Sub (35-48-4-3) | | - 2 | - |
| | Dealing Sched V Cntrld Sub (35-48-4-4) | | 1 - | 1 |
| | Felon in Possession of a Firearm (35-47-4-5) | | - 15 | - |
| | Neglect of a Dependent (35-46-1-4) | | 1 - | 1 1 |
| | Operating Vehicle Intoxicated/Death (9-30-5-5) Possession Methamphetamine (35-48-4-6.1) | | 1 3 4 6 | 1 4 |
| | Possession Methamphetamine (35-48-4-6.1) Possession of Cocaine or Narcotic Drug (35-48-4-6) | | 1 2 | 1 |
| | Rape (35-42-4-1) | | - 4 | - |
| | Robbery (35-42-5-1) | | 8 50 | 8 |
| | Security Fraud (23-19-5-1) | | - 1 | - |
| B Felony Total | Sexual Misconduct with a Minor (35-42-4-9) | | - 5 60 311 | 60 3 |
| | | | Jan-14 | This |
| | | | SEX | Calend SEX |
| Felony Level | Primary Offense | Secondary Offense | F M | F |
| elony | Aiding, Inducing or Causing an Offense (35-41-2-4) | Burglary (35-43-2-1) | - 1 | - |
| | Arson (35-43-1-1) | | - 1 | - |
| | Assisting a Criminal (35-44-3-2) Attempt to Commit a Felony (35-41-5-1) | Robbery (35-42-5-1) | - 1 - 1 | - |
| | Auto Theft, Receiving Stolen Parts (35-43-4-2.5) | Auducty (33-42-3-1) | - 1 - 6 | - |
| | Battery (35-42-2-1) | | 3 33 | 3 |
| | Bribery (35-44-1-1) | | - 1 | - |
| | D | | 5 58 | 5 |
| | Burglary (35-43-2-1) | | | |
| | Carrying Handgun w/o License (35-47-2-23) Child Exploitation (35-42-4-4) | | - 12 - 1 | 5 - |

| | Child Solicitation (35-42-4-6) | | - | 3 | - | 3 |
|----------------|--|--|----|-----|----|-----|
| | Conspiracy (35-41-5-2) | Burglary (35-43-2-1) | - | 1 | - | 1 |
| | ~ | Trafficking with an Inmate (35-44-3-9) | - | 1 | - | 1 |
| | Controlled Substance Registration (35-48-4-14) | | 1 | - | 1 | - |
| | Corrupt Business Influence (35-45-6-2) | | | 1 | | 1 |
| | Criminal Confinement (35-42-3-3) | | 1 | 12 | 1 | 12 |
| | Criminal Recklessness (35-42-2-2) | | - | 4 | - | 4 |
| | Dealing Marijuana, Hash Oil, or Hashish (35-48-4-10) | | - | 3 | - | 3 |
| | Dealing Sched IV Controlled Substance (35-48-4-3) | | - | 4 | - | 4 |
| | Dealing/Poss. Look-Alike Subs (35-48-4-4.6) | | - | 4 | - | 4 |
| | Disarm/Attempt to Disarm an Officer (35-44.1-3-2) | | - | 1 | - | 1 |
| | Escape/Failure to Return (35-44-3-5) | | 3 | 4 | 3 | 4 |
| | FCB6 | | - | 1 | - | 1 |
| | Failure to Register as a Sex Offender (11-8-8-17) | | - | 4 | - | 4 |
| | Failure to Stop Accident/Death (9-26-1-8) | | - | 1 | - | 1 |
| | Firearm w/in One Mile of School (35-47-2-1) | | - | 1 | - | 1 |
| | Forgery (35-43-5-2) | | 12 | 23 | 12 | 23 |
| | Fraud on Financial Institution (35-43-5-8) | | 1 | 2 | 1 | 2 |
| | Handgun Violation (35-47-2-7) | | - | 2 | - | 2 |
| | Intimidation (35-45-2-1) | | 2 | 10 | 2 | 10 |
| | Neglect of a Dependent (35-46-1-4) | | 8 | - | 8 | - |
| | Non-Support of Dependent Child (35-46-1-5) | | - | 8 | - | 8 |
| | Obliterating Handgun I.D. (35-47-2-18) | | - | 1 | - | 1 |
| | Operating Vehicle Intoxicated/Death (9-30-5-5) | | - | 1 | - | 1 |
| | Operating Vehicle Intoxicated/Injury (9-30-5-4) | | - | 1 | - | 1 |
| | Operating Vehicle w/Lifetime Suspension (9-30-10-17) | | 1 | 32 | 1 | 32 |
| | Possession Methamphetamine (35-48-4-6.1) | | 2 | 8 | 2 | 8 |
| | Possession of Cocaine or Narcotic Drug (35-48-4-6) | | - | 14 | - | 14 |
| | Possession of Controlled Substance (35-48-4-7) | | 3 | 5 | 3 | 5 |
| | Possession of Precursors (35-48-4-14.5) | | 2 | 6 | 2 | 6 |
| | Promoting Prostitution (35-45-4-4) | | - | 1 | - | 1 |
| | Reckless Homicide (35-42-1-5) | | - | 5 | - | 5 |
| | Robbery (35-42-5-1) | | 2 | 8 | 2 | 8 |
| | Security Sale Fraud (23-2-6-3) | | - | 1 | - | 1 |
| | Sexual Battery (35-42-4-8) | | - | 1 | - | 1 |
| | Sexual Misconduct with a Minor (35-42-4-9) | | - | 5 | - | 5 |
| | Stalking (35-45-10-5) | | - | 1 | - | 1 |
| | Theft, Receiving Stolen Property (35-43-4-2) | | - | 1 | - | 1 |
| | Trafficking with an Inmate (35-44-3-9) | | - | 3 | - | 3 |
| | Welfare Fraud (35-43-5-7) | | 2 | - | 2 | - |
| C Felony Total | | | 48 | 308 | 48 | 308 |

| | | | | n-14 EX | Cale | his endar EX |
|--------------------------|---|--|---|------------|------|--------------------|
| Felony Level D Felony | Primary Offense | Secondary Offense | | M | F | M |
| D Felony | Aiding, Inducing or Causing an Offense (35-41-2-4) | Theft, Receiving Stolen Property (35-43-4-2) | - | 2 | - | 2 |
| | Assisting a Criminal (35-44-3-2) | | 1 | 2 | 1 | 2 |
| | Attempt to Commit a Felony (35-41-5-1) | Residential Entry (35-43-2-1.5) | - | 2 | - | 2 |
| | | Sexual Misconduct with a Minor (35-42-4-9) | - | 1 | - | 1 |
| | | Theft, Receiving Stolen Property (35-43-4-2) | - | 4 | - | 4 |
| | Auto Theft, Receiving Stolen Parts (35-43-4-2.5) | | 1 | 13 | 1 | 13 |
| | Battery (35-42-2-1) | | 4 | 16 | 4 | 16 |
| | Battery by Bodily Waste (35-42-2-6) | | - | 5 | - | 5 |
| | Check Deception (35-43-5-5) | | - | 2 | - | 2 |
| | Check Fraud (35-43-5-12) | | 1 | 3 | 1 | 3 |
| | Child Exploitation (35-42-4-4) | | - | 6 | - | 6 |
| | Child Pornography (35-42-4-4) | | - | 1 | - | 1 |
| | Conspiracy (35-41-5-2) | Dealing Marijuana, Hash Oil, or Hashish (35-48-4-10) | - | 1 | - | 1 |
| | | Possession of Methamphetamine (35-48-4-6.1) | - | 1 | - | 1 |
| | Controlled Substance Registration (35-48-4-14) | | 2 | 1 | 2 | 1 |
| | Criminal Confinement (35-42-3-3) | | - | 5 | - | 5 |
| | Criminal Gang Activity (35-45-9-3) | | - | 1 | - | 1 |
| | Criminal Mischief (35-43-1-2) | | - | 3 | - | 3 |
| | Criminal Recklessness (35-42-2-2) | | 1 | 10 | 1 | 10 |
| | Criminal Trespass (35-43-2-2) | | - | 4 | - | 4 |
| | Cruelty to Animals (35-46-3-12) | | - | 1 | - | 1 |
| | Dealing Counterfeit Substance (35-48-4-5) | | 2 | - | 2 | - |
| | Dealing Marijuana, Hash Oil, or Hashish (35-48-4-10) | | - | 5 | - | 5 |
| | Dealing Subs. Represent as Cntrld Subs. (35-48-4-4.5) | | - | 1 | - | 1 |
| | Domestic Battery (35-42-2-1.3) | | 1 | 28 | 1 | 28 |
| | Driving While Suspended/Oper Veh HTV (9-30-10-16) | | 3 | 18 | 3 | 18 |
| | Failure to Appear (35-44-3-6) | | 1 | 5 | 1 | 5 |
| | Failure to Register as a Sex Offender (11-8-8-17) | | - | 15 | - | 15 |
| | Failure to Return to Lawful Detention (35-44-3-5) | | 6 | 16 | 6 | 16 |
| | False Reporting (35-44-2-2) | | 1 | - | 1 | - |
| | Forgery, Counterfeit (35-43-5-2) | | 1 | 2 | 1 | 2 |
| | Fraud (35-43-5-4) | | 3 | 10 | 3 | 10 |
| | Habitual Offender Substance Abuse (35-50-2-10) | | 1 | - | 1 | - |
| | Identity Deception (35-43-5-3.5) | | 1 | 2 | 1 | 2 |
| | Illegal Possession of VIN Plate (9-18-8-15) | | - | 1 | - | 1 |
| | Intimidation (35-45-2-1) | | 2 | 17 | 2 | 17 |
| | Invasion of Privacy (35-46-1-15.1) | | 1 | 3 | 1 | 3 |
| | Legend Drug Deception (35-43-10-3) | | - | 1 | - | 1 |
| | Maintaining a Common Nuisance (35-48-4-13) | | 9 | 17 | 9 | 17 |
| | Neglect of a Dependent (35-46-1-4) | | 8 | 4 | 8 | 4 |

| | | _ | SEX | | | | |
|----------------|---|--------|----------|---------|--------|-------------|--|
| | | | Jan- | -14 | | his ndar | |
| D Felony Total | | 23 | 0 | 826 | 230 | 826 | |
| | Voyeurism (35-45-4-5) | - | | 1 | | 1 | |
| | Vicarious Sexual Gratification (35-42-4-5) | - | | 1 | - | 1 | |
| | Theft, Receiving Stolen Property (35-43-4-2) | 8 | 7 | 235 | 87 | 235 | |
| | Synthetic ID Deception (35-43-5-3.8) | 1 | ı | 1 | 1 | 1 | |
| | Strangulation (35-42-2-9) | - | | 14 | - | 14 | |
| | Sexual Misconduct with a Minor (35-42-4-9) | - | | 1 | - | 1 | |
| | Sexual Misconduct (35-44-1-5) | - | | 1 | - | 1 | |
| | Sexual Battery (35-42-4-8) | 1 | ı | 4 | 1 | 4 | |
| | Resisting Law Enforcement (35-44-3-3) | 2 | 2 | 35 | 2 | 35 | |
| | Residential Entry (35-43-2-1.5) | 2 | <u>,</u> | 12 | 2 | 12 | |
| | Public Indecency (35-45-4-1) | - | | 1 | - | 1 | |
| | Prostitution (35-45-4-2) | 5 | í | - | 5 | _ | |
| | Prescription Fraud (35-43-5-1) | 1 | l | - | 1 | _ | |
| | Possession/Use of Legend Drug (16-42-19-13) | 2 | | 7 | 2 | 7 | |
| | Possession of Precursors (35-48-4-14.5) | 8 | 3 | 18 | 8 | 18 | |
| | Possession of Paraphernalia (35-48-4-8.3) | - | | 1 | - | 1 | |
| | Possession of Methamphetamine (35-48-4-6.1) | 14 | 4 | 37 | 14 | 37 | |
| | Possession of Methamp Subst Tax (6-7-3-11-B) | 1 | ĺ | - | 1 | - | |
| | Possession of Controlled Substance (35-48-4-7) | 2: | | 64 | 25 | 64 | |
| | Possession of Cocaine or Narcotic Drug (35-48-4-6) | 8 | | 30 | 8 | 30 | |
| | Possession - Syringe/Needle (16-42-19-18) | 10 | 0 | 12 | 10 | 12 | |
| | Poss, of Marijuana, Hash Oil, or Hashish (35-48-4-11) | - | | 33 | - | 33 | |
| | Pointing a Firearm (35-47-4-3) | 1 | | 4 | 1 | 4 | |
| | Operating Vehicle Intoxicated-Endanger (9-30-5-2) Operating Vehicle Intoxicated-Serious Injury (9-30-5-4) | 4 | · | 15 2 | 4 1 | 15 2 | |
| | Operating Vehicle Intoxicated-Contrlld Sub (9-30-5-1) Operating Vehicle Intoxicated-Endanger (9-30-5-2) | 1 4 | | 4 | 1 | 4 | |
| | Operating Vehicle Intox-Prior (9-30-5-3) | 4 | | 55 | 4 | 55 | |
| | Obstruction of Justice (35-44-3-4) | 2 | | 2 | 2 | 2 | |
| | Non-Support of a Child (35-46-1-5) | 1 | | 7 | 1 | 7 | |
| | N G 4 6 CH11/25 4(4.5) | 1 | | - | | ~ | |

| | | | Jan-14 SEX | Calendar SEX |
|--------------------|---|-------------------|---------------|-------------------------|
| Felony Level | Primary Offense | Secondary Offense | F M | F M |
| Habitual Off | Habitual Offender (35-50-2-8) | | - 4 | - 4 |
| | Habitual Offender Controlled Substance (35-50-2-10) | | 1 6 | 1 6 |
| Habitual Off Total | | | 1 10 | 1 10 |
| | | | Jan-14 SEX | This Calendar SEX |
| Felony Level | Primary Offense | Secondary Offense | F M | F M |
| Grand Total | | | 348 1511 | 348 1511 |

Number of New Admissions by Most Serious Offense Committed to the Indiana Department of Correction

January 2014

| | | | Jan-14 SEX | This Calend SEX |
|----------------|--|---|---------------|-----------------------|
| Felony Level | Primary Offense | Secondary Offense | F M | F I |
| Murder | Murder (35-42-1-1) | | - 10 | - |
| Total Murder | | | - 10 | - |
| | | | Jan-14 | This Calend |
| | | | SEX | SEX |
| Felony Level | Primary Offense | Secondary Offense | F M | F |
| A Felony | Aiding, Inducing or Causing an Offense (35-41-2-4) Attempt to Commit a Felony (35-41-5-1) | Murder (35-42-1-1) Kidnapping (35-42-3-2) | - 1 - 1 | - |
| | Burglary (35-43-2-1) | Kiunapping (55-42-5-2) | - 6 | - |
| | Child Molesting (35-42-4-3) | | - 7 | - |
| | Conspiracy (35-41-5-2) | Dealing Methamphetamine (35-48-4-1.1) | 1 - | 1 |
| | Criminal Deviate Conduct (35-42-4-2) | | - 2 2 8 | - |
| | Dealing Cocaine or Narcotic Drug (35-48-4-1) Dealing Methamphetamine (35-48-4-1.1) | | 2 8 | 2 |
| | Dealing Sched I, II, or III Cntrld Sub (35-48-4-2) | | 2 3 | 2 |
| | Neglect of a Dependent/Death (35-46-1-4) | | 1 1 | 1 |
| | Rape (35-42-4-1) | | - 1 | - |
| A Felony Total | Robbery (35-42-5-1) | | 2 1 8 35 | 8 |
| 11 ciony 10tai | | | | _ |
| | | | Jan-14 | This Calena |
| | | | SEX | SEX |
| Felony Level | Primary Offense | Secondary Offense | F M | F |
| B Felony | Aggravated Battery (35-42-2-1.5) | Decling Mathematica (25.49.4.1.1) | - 2 | - |
| | Aiding, Inducing or Causing an Offense (35-41-2-4) Attempt to Commit a Felony (35-41-5-1) | Dealing Methamphetamine (35-48-4-1.1) Burglary (35-43-2-1) | - 2 - 1 | - |
| | Attempt to Commit a Pelony (55-41-5-1) | Dealing Sched I, II, or III Cntrld Sub (35-48-4-2) | - 1 | - |
| | | Robbery (35-42-5-1) | - 1 | - |
| | Battery (35-42-2-1) | | - 3 | - |
| | Burglary (35-43-2-1) | | 10 51 | 10 |
| | Carjacking (35-42-5-2) Child Molesting (35-42-4-3) | | - 2 1 9 | 1 |
| | Conspiracy (35-41-5-2) | Dealing Cocaine or Narcotic Drug (35-48-4-1) | - 1 | - |
| | , , , , , , , , , , , , , , , , , , , | Dealing Methamphetamine (35-48-4-1.1) | - 1 | - |
| | Criminal Confinement (35-42-3-3) | | - 2 | - |
| | Criminal Deviate Conduct (35-42-4-2) | | - 2 | - |
| | Dealing Cocaine or Narcotic Drug (35-48-4-1) Dealing Methamphetamine (35-48-4-1.1) | | 9 33 10 41 | 9 10 |
| | Dealing Sched I, II, or III Cntrld Sub (35-48-4-2) | | 6 23 | 6 |
| | Dealing Sched IV Cntrld Sub (35-48-4-3) | | - 2 | - |
| | Dealing Sched V Cntrld Sub (35-48-4-4) | | 1 - | 1 |
| | Felon in Possession of a Firearm (35-47-4-5) | | - 14 | - |
| | Operating Vehicle Intoxicated/Death (9-30-5-5) Possession Methamphetamine (35-48-4-6.1) | | 1 3 3 6 | 1 3 |
| | Possession of Cocaine or Narcotic Drug (35-48-4-6) | | 1 2 | 1 |
| | Rape (35-42-4-1) | | - 3 | - |
| | Robbery (35-42-5-1) | | 4 36 | 4 |
| | Security Fraud (23-19-5-1) | | - 1 - 5 | - |
| B Felony Total | Sexual Misconduct with a Minor (35-42-4-9) | | 46 247 | 46 |
| | | | Jan-14 | This |
| | | | | Calena |
| Felony Level | Primary Offense | Secondary Offense | SEX F M | SEX F |
| elony | Aiding, Inducing or Causing an Offense (35-41-2-4) | Burglary (35-43-2-1) | - 1 | - |
| | Arson (35-43-1-1) | | - 1 | - |
| | Assisting a Criminal (35-44-3-2) | Dobbour (25.42.5.1) | - 1 | - |
| | Attempt to Commit a Felony (35-41-5-1) Auto Theft, Receiving Stolen Parts (35-43-4-2.5) | Robbery (35-42-5-1) | - 1 - 5 | - |
| | Battery (35-42-2-1) | | 3 28 | 3 |
| | Bribery (35-44-1-1) | | - 1 | 3 |
| | Burglary (35-43-2-1) | | 4 48 | 4 |
| | Carrying Handgun w/o License (35-47-2-23) | | - 7 | - |
| | Child Exploitation (35-42-4-4) | | - 1 - 8 | - |
| | | | - 0 | - |
| | Child Molesting (35-42-4-3) Child Solicitation (35-42-4-6) | | - 3 | - |
| | Child Solicitation (35-42-4-6) Conspiracy (35-41-5-2) | Burglary (35-43-2-1) | - 3 - 1 | - |
| | Child Solicitation (35-42-4-6) | Burglary (35-43-2-1) | | - - 1 |

| Criminal Recklessness (35-42-2-2) | - | 4 | - | 4 |
|--|----|-----|----|-----|
| Dealing Marijuana, Hash Oil, or Hashish (35-48-4-10) | - | 3 | - | 3 |
| Dealing Sched IV Controlled Substance (35-48-4-3) | - | 3 | - | 3 |
| Dealing/Poss. Look-Alike Subs (35-48-4-4.6) | - | 3 | - | 3 |
| Disarm/Attempt to Disarm an Officer (35-44.1-3-2) | - | 1 | - | 1 |
| Escape/Failure to Return (35-44-3-5) | 2 | 3 | 2 | 3 |
| Failure to Register as a Sex Offender (11-8-8-17) | - | 3 | - | 3 |
| Failure to Stop Accident/Death (9-26-1-8) | - | 1 | - | 1 |
| Firearm w/in One Mile of School (35-47-2-1) | - | 1 | - | 1 |
| Forgery (35-43-5-2) | 11 | 17 | 11 | 17 |
| Fraud on Financial Institution (35-43-5-8) | 1 | 2 | 1 | 2 |
| Handgun Violation (35-47-2-7) | - | 1 | - | 1 |
| Intimidation (35-45-2-1) | - | 8 | - | 8 |
| Neglect of a Dependent (35-46-1-4) | 2 | - | 2 | - |
| Non-Support of Dependent Child (35-46-1-5) | - | 8 | - | 8 |
| Obliterating Handgun I.D. (35-47-2-18) | - | 1 | - | 1 |
| Operating Vehicle Intoxicated/Injury (9-30-5-4) | - | 1 | - | 1 |
| Operating Vehicle w/Lifetime Suspension (9-30-10-17) | 1 | 28 | 1 | 28 |
| Possession Methamphetamine (35-48-4-6.1) | 2 | 7 | 2 | 7 |
| Possession of Cocaine or Narcotic Drug (35-48-4-6) | - | 9 | - | 9 |
| Possession of Controlled Substance (35-48-4-7) | 1 | 4 | 1 | 4 |
| Possession of Precursors (35-48-4-14.5) | 2 | 2 | 2 | 2 |
| Promoting Prostitution (35-45-4-4) | - | 1 | - | 1 |
| Reckless Homicide (35-42-1-5) | - | 2 | - | 2 |
| Robbery (35-42-5-1) | 2 | 6 | 2 | 6 |
| Sexual Battery (35-42-4-8) | - | 1 | - | 1 |
| Sexual Misconduct with a Minor (35-42-4-9) | - | 4 | - | 4 |
| Stalking (35-45-10-5) | - | 1 | - | 1 |
| Trafficking with an Inmate (35-44-3-9) | - | 3 | - | 3 |
| Welfare Fraud (35-43-5-7) | 2 | - | 2 | |
| | 35 | 242 | 35 | 242 |

| | | | Ja | n-14 | | his ndar |
|--------------|---|--|---------|----------|---------|-------------|
| | | | | EX | | EX |
| Felony Level | Primary Offense | Secondary Offense | F | M | F | M |
| Felony | Aiding, Inducing or Causing an Offense (35-41-2-4) | Theft, Receiving Stolen Property (35-43-4-2) | - | 2 | - | 2 |
| | Assisting a Criminal (35-44-3-2) | | 1 | 2 | 1 | 2 |
| | Attempt to Commit a Felony (35-41-5-1) | Residential Entry (35-43-2-1.5) | - | 1 | - | 1 |
| | | Sexual Misconduct with a Minor (35-42-4-9) | - | 1 | - | 1 |
| | | Theft, Receiving Stolen Property (35-43-4-2) | - | 3 | - | 3 |
| | Auto Theft, Receiving Stolen Parts (35-43-4-2.5) | | 1 | 10 | 1 | 10 |
| | Battery (35-42-2-1) | | 4 | 7 | 4 | 7 |
| | Battery by Bodily Waste (35-42-2-6) | | - | 4 | - | 4 |
| | Check Fraud (35-43-5-12) | | 1 | 2 | 1 | 2 |
| | Child Exploitation (35-42-4-4) | | - | 2 | - | 2 |
| | Conspiracy (35-41-5-2) | Dealing Marijuana, Hash Oil, or Hashish (35-48-4-10) | - | 1 | - | 1 |
| | Controlled Substance Registration (35-48-4-14) | | 1 | 1 | 1 | 1 |
| | Criminal Confinement (35-42-3-3) | | - | 3 | - | 3 |
| | Criminal Recklessness (35-42-2-2) | | 1 | 7 | 1 | 7 |
| | Criminal Trespass (35-43-2-2) | | - | 3 | - | 3 |
| | Dealing Counterfeit Substance (35-48-4-5) | | 2 | - | 2 | - |
| | Dealing Marijuana, Hash Oil, or Hashish (35-48-4-10) | | - | 5 | - | 5 |
| | Dealing Subs. Represent as Cntrld Subs. (35-48-4-4.5) | | - | 1 | - | 1 |
| | Domestic Battery (35-42-2-1.3) | | 1 | 24 | 1 | 24 |
| | Driving While Suspended/Oper Veh HTV (9-30-10-16) | | 2 | 11 | 2 | 11 |
| | Failure to Register as a Sex Offender (11-8-8-17) | | - | 9 | - | 9 |
| | Failure to Return to Lawful Detention (35-44-3-5) | | 5 | 6 | 5 | 6 |
| | False Reporting (35-44-2-2) | | 1 | - | 1 | _ |
| | Forgery, Counterfeit (35-43-5-2) | | 1 | 1 | 1 | 1 |
| | Fraud (35-43-5-4) | | 1 | 7 | 1 | 7 |
| | Habitual Offender Substance Abuse (35-50-2-10) | | 1 | _ | 1 | _ |
| | Identity Deception (35-43-5-3.5) | | _ | 1 | _ | 1 |
| | Intimidation (35-45-2-1) | | 2 | 10 | 2 | 10 |
| | Invasion of Privacy (35-46-1-15.1) | | 1 | 1 | 1 | 1 |
| | Legend Drug Deception (35-43-10-3) | | - | 1 | - | 1 |
| | Maintaining a Common Nuisance (35-48-4-13) | | 5 | 7 | 5 | 7 |
| | Neglect of a Dependent (35-46-1-4) | | 2 | 1 | 2 | 1 |
| | Non-Support of a Child (35-46-1-5) | | 1 | 6 | 1 | 6 |
| | Obstruction of Justice (35-44-3-4) | | 1 | 1 | 1 | 1 |
| | Operating Vehicle Intox-Prior (9-30-5-3) | | 3 | 39 | 3 | 39 |
| | Operating Vehicle Intoxicated-Contrild Sub (9-30-5-1) | | 1 | 4 | 1 | 4 |
| | Operating Vehicle Intoxicated-Contribution (2-30-3-1) | | 4 | 13 | 4 | 13 |
| | Operating Vehicle Intoxicated-Endanger (9-30-3-2) Operating Vehicle Intoxicated-Serious Injury (9-30-5-4) | | 1 | 1 | 1 | 1 |
| | Pointing a Firearm (35-47-4-3) | | 1 | 2 | - | 2 |
| | Poss. of Marijuana, Hash Oil, or Hashish (35-48-4-11) | | - | 26 | - | 26 |
| | Possession - Syringe/Needle (16-42-19-18) | | 3 | 5 | 3 | 5 |
| | | | | | | 23 |
| | Possession of Cocaine or Narcotic Drug (35-48-4-6) | | 4 15 | 23 42 | 4 15 | 42 |
| | Possession of Controlled Substance (35-48-4-7) | | | | | |
| | Possession of Methamp Subst Tax (6-7-3-11-B) | | 1 | - 10 | 1 | - 10 |
| | Possession of Methamphetamine (35-48-4-6.1) | | 11 | 18 | 11 | 18 |
| | Possession of Paraphernalia (35-48-4-8.3) | | - | 1 | - | 1 |
| | Possession of Precursors (35-48-4-14.5) | | 5 | 11 | 5 | 11 |
| | Possession/Use of Legend Drug (16-42-19-13) | | 1 | 3 | 1 | 3 |
| | Prescription Fraud (35-43-5-1) | | 1 | - | 1 | - |
| | Prostitution (35-45-4-2) | | 3 | - | 3 | - |

C Felony Total

| | Public Indecency (35-45-4-1) | | - 1 | - 1 | |
|---------------------------|--|--------------------------------------|--------------------------|--|----------|
| | Residential Entry (35-43-2-1.5) | | 2 7 | 2 7 | |
| | Resisting Law Enforcement (35-44-3-3) | | 1 14 | 1 14 | 4 |
| | Sexual Battery (35-42-4-8) | | 1 1 | 1 1 | |
| | Sexual Misconduct (35-44-1-5) | | - 1 | - 1 | |
| | Sexual Misconduct with a Minor (35-42-4-9) | | - 1 | - 1 | |
| | Strangulation (35-42-2-9) | | - 12 | - 12 | 2 |
| | Synthetic ID Deception (35-43-5-3.8) | | 1 1 | 1 1 | |
| | Theft, Receiving Stolen Property (35-43-4-2) | | 53 132 | 53 132 | 2 |
| | Voyeurism (35-45-4-5) | | - 1 | - 1 | |
| D Felony Total | | | 146 500 | 146 500 | 0 |
| | | | | This | |
| | | | Jan-14 | 1 nis Calendar | r |
| | | | Jan-14 SEX | | r |
| Felony Level | Primary Offense | Secondary Offense | | Calendar | |
| Felony Level Habitual Off | Primary Offense Habitual Offender (35-50-2-8) | Secondary Offense | SEX | Calendar SEX | |
| | Habitual Offender (35-50-2-8) | Secondary Offense | SEX F M | Calendar SEX F M | |
| Habitual Off | Habitual Offender (35-50-2-8) | Secondary Offense | SEX F M - 1 | Calendar SEX F M | <u>1</u> |
| Habitual Off | Habitual Offender (35-50-2-8) | Secondary Offense | SEX F M - 1 - 1 | Calendar SEX F M - 1 - 1 This | <u>1</u> |
| Habitual Off | Habitual Offender (35-50-2-8) | Secondary Offense Secondary Offense | SEX F M - 1 - 1 | Calendar SEX F M - 1 - 1 This Calendar | <u>1</u> |

Note: Offense data may not be available for all offenders at the time this table was prepared.

Only new commitments and probation violations are reported on this table.

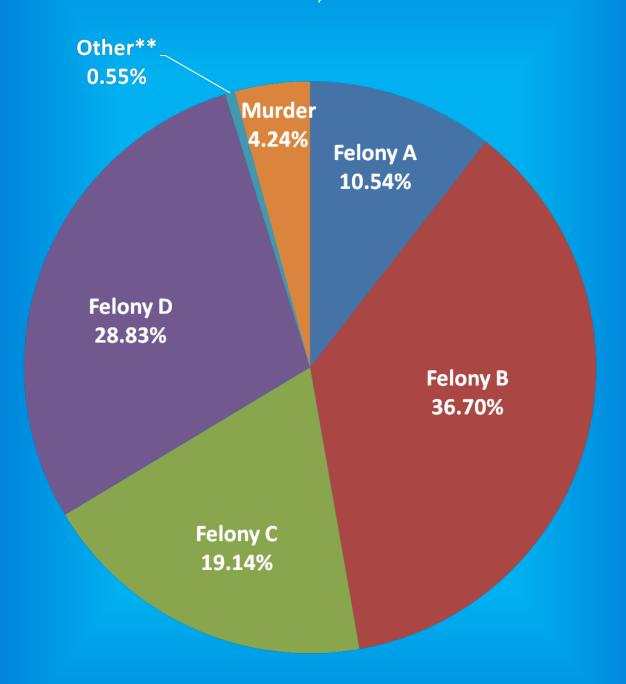
Parole and Community Transition Program violators are excluded on this table.

(16.3)

Graph A

Female Population by Most Serious Offense Felony Level*

February 1, 2014 N = 2,795

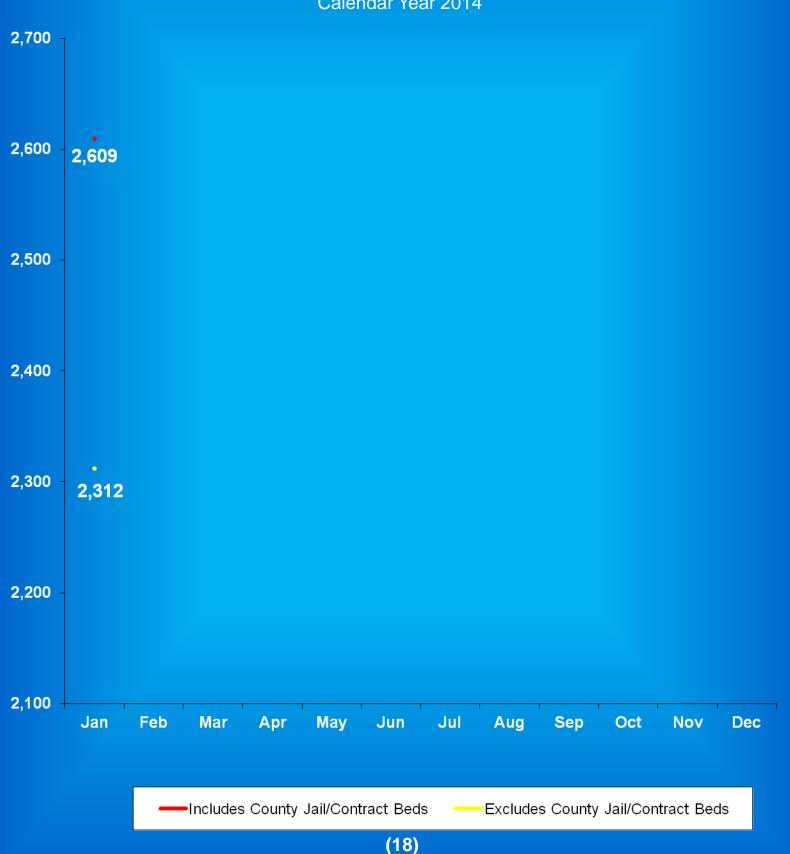


[•] Includes Offenders Held in County Jails and Contracted Beds

^{***} Other includes Safekeepers, Predispositions, Habitual Offenders, Misdemeanants, and Unknowns

Graph B

Average Daily Adult Female Offender Populations
Calendar Year 2014



Graph C

Adult Females Held in County Jails January 2014

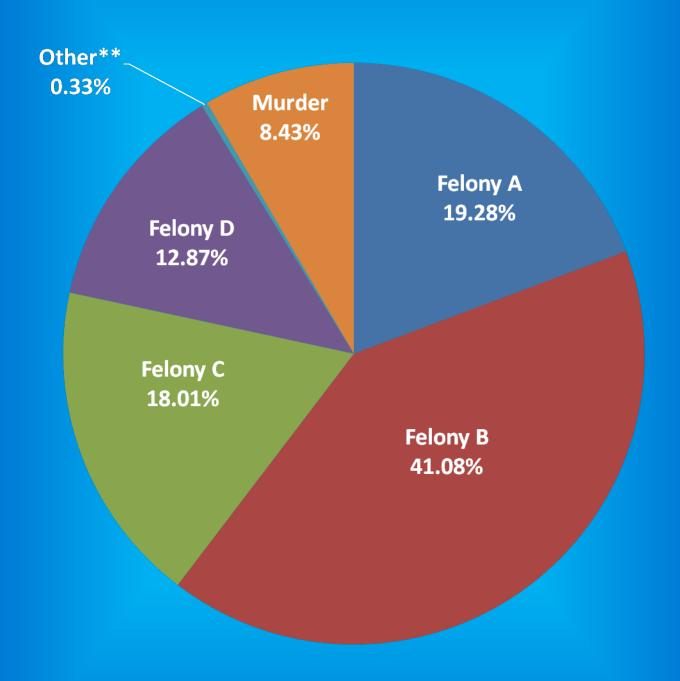


- Offenders held in county jails are newly sentenced offenders with completed court documents who are awaiting transfer to a DOC facility.
- Jail counts are a dynamic number that are affected by a variety of factors, including; sentencing trends, available DOC beds, and intake process completion.

Graph D

Male Population by Most Serious Offense Felony Level*

February 1, 2014 N = 26,495

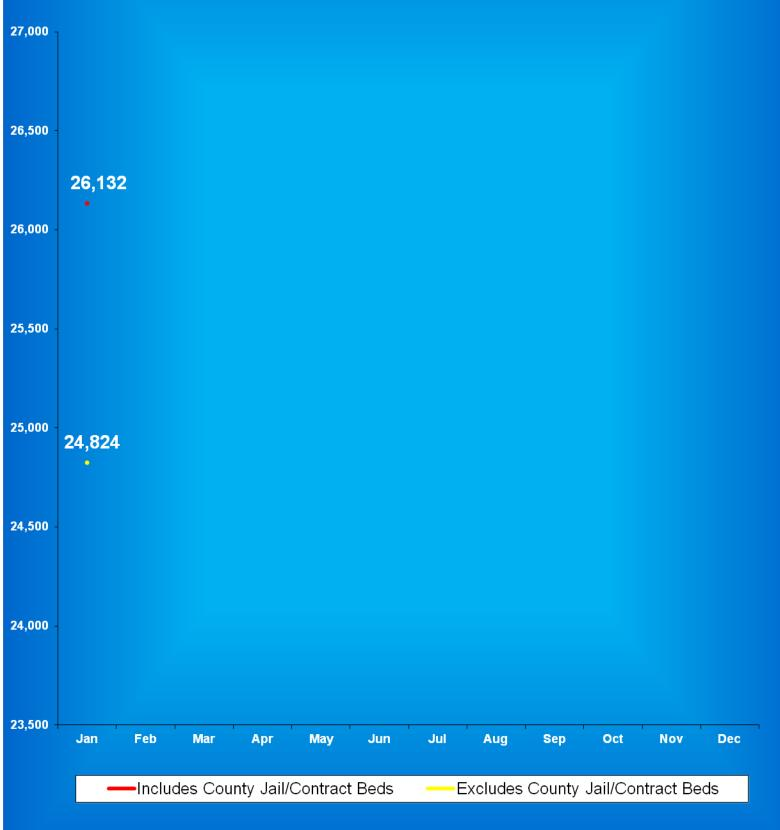


[•] Includes Offenders Held in County Jails and Contracted Beds

^{**} Other includes Safekeepers, Predispositions, Habitual Offenders, Misdemeanants, and Unknowns

Graph E

Average Daily Adult Male Offender Populations
Calendar Year 2014



Graph F

Adult Males Held in County Jails January 2014



- Offenders held in county jails are newly sentenced offenders with completed court documents who are awaiting transfer to a DOC facility.
- Jail counts are a dynamic number that are affected by a variety of factors, including; sentencing trends, available DOC beds, and intake process completion.



Juvenile Offender Statistics



Indiana Department Of Correction Table 12 Monthly Facility Admissions and Releases

Juvenile Offenders January 2014

| | Admis | ssions of All Juver | nile Males | |
|-------------------------|-------------------------|----------------------------------|--------------------------|----------------------------|
| New Commitment 48 | Re- Commitment 10 | Parolee Technical Return 2 | Return Fr Escape 0 | Diagnostics/Walk-Thrus |
| | Rele | ases of All Juveni | le Males | |
| Discharge 38 | Paro | le | Escape 0 | Diagnostics/ Walk-Thrus |
| | A danie | sions of All Juveni | la Formalag | |
| | Admiss | sions of All Juveni | ie remaies | |
| New | Re- | Parolee Technical | Return Fr | com Diagnostics/ |
| Commitment 8 | Commitment 2 | Return 0 | Escape 0 | Walk-Thrus 1 |
| | Relea | ses of All Juvenile | Females | |
| Discharge | Paro | le | Escape | Diagnostics/ Walk-Thrus |

Sources:

0

SAS - mnthadm4_pgm_tbl13.pgm SAS - mnthext4_pgm_tbl13.pgm

1

0

6

Table 14

New Admissions by County of Commitment - Juveniles

January 2014

| | Admiss | sion Type | iry 2014 | Admission Type | | | | |
|-------------|--------------|------------|----------|----------------|--------------|------------|-------|--|
| County | New | Re Commits | Total | County | New | Re Commits | Total | |
| Adams | Commits 0 | 0 | 0 | Madison | Commits 0 | 0 | 0 | |
| Allen | 8 | 0 | 8 | Marion | 5 | 0 | 5 | |
| Bartholomew | 0 | 0 | 0 | Marshall | 0 | 0 | 0 | |
| Benton | 0 | 0 | 0 | Martin | 0 | 0 | 0 | |
| Blackford | 0 | 0 | 0 | Miami | 0 | 0 | 0 | |
| Boone | 0 | 0 | 0 | Monroe | 0 | 0 | 0 | |
| Brown | 0 | 0 | 0 | Montgomery | 1 | 0 | 1 | |
| Carroll | 0 | 0 | 0 | Morgan | 0 | 0 | 0 | |
| Cass | 0 | 0 | 0 | Newton | 0 | 0 | 0 | |
| Clark | 0 | 0 | 0 | Noble | 0 | 0 | 0 | |
| Clay | 0 | 0 | 0 | Ohio | 0 | 0 | 0 | |
| Clinton | 0 | 2 | 2 | Orange | 0 | 0 | 0 | |
| Crawford | 0 | 0 | 0 | Owen | 1 | 0 | 1 | |
| Daviess | 1 | 0 | 1 | Parke | 0 | 0 | 0 | |
| Dearborn | 4 | 0 | 4 | Perry | 1 | 0 | 1 | |
| Decatur | 0 | 1 | 1 | Pike | 0 | 0 | 0 | |
| DeKalb | 1 | 0 | 1 | Porter | 0 | 0 | 0 | |
| Delaware | 0 | 2 | 2 | Posey | 0 | 0 | 0 | |
| Dubois | 0 | 1 | 1 | Pulaski | 0 | 0 | 0 | |
| Elkhart | 7 | 0 | 7 | Putnam | 0 | 0 | 0 | |
| Fayette | 1 | 0 | 1 | Randolph | 1 | 0 | 1 | |
| Floyd | 0 | 0 | 0 | Ripley | 0 | 0 | 0 | |
| Fountain | 0 | 0 | 0 | Rush | 1 | 0 | 1 | |
| Franklin | 0 | 0 | 0 | St. Joseph | 4 | 2 | 6 | |
| Fulton | 0 | 0 | 0 | Scott | 0 | 0 | 0 | |
| Gibson | 1 | 0 | 1 | Shelby | 1 | 0 | 1 | |
| Grant | 0 | 0 | 0 | Spencer | 0 | 0 | 0 | |
| Greene | 0 | 0 | 0 | Starke | 0 | 0 | 0 | |
| Hamilton | 0 | 0 | 0 | Steuben | 0 | 0 | 0 | |
| Hancock | 1 | 0 | 1 | Sullivan | 0 | 0 | 0 | |
| Harrison | 0 | 0 | 0 | Switzerland | 0 | 0 | 0 | |
| Hendricks | 2 | 1 | 3 | Tippecanoe | 0 | 0 | 0 | |
| Henry | 1 | 0 | 1 | Tipton | 0 | 0 | 0 | |
| Howard | 0 | 0 | 0 | Union | 0 | 0 | 0 | |
| Huntington | 0 | 1 | 1 | Vanderburgh | 3 | 1 | 4 | |
| Jackson | 1 | 0 | 1 | Vermillion | 0 | 0 | 0 | |
| Jasper | 0 | 0 | 0 | Vigo | 0 | 0 | 0 | |
| Jay | 0 | 0 | 0 | Wabash | 0 | 0 | 0 | |
| Jefferson | 0 | 0 | 0 | Warren | 0 | 0 | 0 | |
| Jennings | 0 | 0 | 0 | Warrick | 1 | 0 | 1 | |
| Johnson | 1 | 0 | 1 | Washington | 0 | 0 | 0 | |
| Knox | 0 | 0 | 0 | Wayne | 0 | 0 | 0 | |
| Kosciusko | 1 | 0 | 1 | Wells | 0 | 0 | 0 | |
| LaGrange | 0 | 0 | 0 | White | 0 | 0 | 0 | |
| Lake | 7 | 1 | 8 | Whitley | 0 | 0 | 0 | |
| LaPorte | 0 | 0 | 0 | Unknown | <u>0</u> | <u>0</u> | 0 | |
| Lawrence | 0 | 0 | 0 | Total | 56 | 12 | 68 | |

This data is based on most serious offense and excludes parole violations.

 $Source: Mnthadm4_pgm_tbl14.pgm$

Indiana Department of Correction

Table 15

Monthly Releases by County of Commitment - Juveniles

January 2014

| Relaese Type | | | | Relaese | | | |
|--------------|-----------|--------|-------|-------------|-----------|----------|----------|
| County | Discharge | Parole | total | County | Discharge | Parole | Total |
| Adams | 0 | 0 | 0 | Madison | 0 | 0 | 0 |
| Allen | 1 | 0 | 1 | Marion | 3 | 0 | 3 |
| Bartholomew | 1 | 0 | 1 | Marshall | 1 | 0 | 1 |
| Benton | 0 | 0 | 0 | Martin | 0 | 0 | 0 |
| Blackford | 1 | 0 | 1 | Miami | 0 | 0 | 0 |
| Boone | 0 | 0 | 0 | Monroe | 0 | 0 | 0 |
| Brown | 0 | 0 | 0 | Montgomery | 1 | 0 | 1 |
| Carroll | 0 | 0 | 0 | Morgan | 0 | 1 | 1 |
| Cass | 0 | 0 | 0 | Newton | 0 | 0 | 0 |
| Clark | 0 | 0 | 0 | Noble | 0 | 1 | 1 |
| Clay | 0 | 0 | 0 | Ohio | 0 | 0 | 0 |
| Clinton | 2 | 0 | 2 | Orange | 0 | 0 | 0 |
| Crawford | 0 | 0 | 0 | Owen | 0 | 0 | 0 |
| Daviess | 0 | 0 | 0 | Parke | 0 | 0 | 0 |
| Dearborn | 1 | 0 | 1 | Perry | 0 | 0 | 0 |
| Decatur | 1 | 0 | 1 | Pike | 0 | 0 | 0 |
| DeKalb | 0 | 0 | 0 | Porter | 0 | 0 | 0 |
| Delaware | 0 | 0 | 0 | Posey | 0 | 1 | 1 |
| Dubois | 0 | 0 | 0 | Pulaski | 0 | 0 | 0 |
| Elkhart | 3 | 1 | 4 | Putnam | 1 | 0 | 1 |
| Fayette | 0 | 0 | 0 | Randolph | 1 | 0 | 1 |
| Floyd | 0 | 0 | 0 | Ripley | 0 | 0 | 0 |
| Fountain | 0 | 0 | 0 | Rush | 0 | 0 | 0 |
| Franklin | 0 | 0 | 0 | St. Joseph | 1 | 0 | 1 |
| Fulton | 0 | 0 | 0 | Scott | 0 | 0 | 0 |
| Gibson | 0 | 0 | 0 | Shelby | 1 | 0 | 1 |
| Grant | 0 | 0 | 0 | Spencer | 0 | 0 | 0 |
| Greene | 0 | 0 | 0 | Starke | 0 | 0 | 0 |
| Hamilton | 1 | 1 | 2 | Steuben | 2 | 0 | 2 |
| Hancock | 0 | 0 | 0 | Sullivan | 0 | 0 | 0 |
| Harrison | 0 | 0 | 0 | Switzerland | 0 | 0 | 0 |
| Hendricks | 2 | 1 | 3 | Tippecanoe | 0 | 0 | 0 |
| Henry | 0 | 0 | 0 | Tipton | 0 | 0 | 0 |
| Howard | 0 | 0 | 0 | Union | 0 | 0 | 0 |
| Huntington | 2 | 0 | 2 | Vanderburgh | 1 | 1 | 2 |
| Jackson | 0 | 0 | 0 | Vermillion | 0 | 0 | 0 |
| Jasper | 0 | 0 | 0 | Vigo | 1 | 0 | 1 |
| Jay | 2 | 1 | 3 | Wabash | 2 | 0 | 2 |
| Jefferson | 0 | 0 | 0 | Warren | 0 | 0 | 0 |
| Jennings | 0 | 0 | 0 | Warrick | 0 | 0 | 0 |
| Johnson | 0 | 1 | 1 | Washington | 0 | 0 | 0 |
| Knox | 0 | 0 | 0 | Wayne | 0 | 0 | 0 |
| Kosciusko | 1 | 0 | 1 | Wells | 1 | 0 | 1 |
| LaGrange | 0 | 0 | 0 | White | 0 | 0 | 0 |
| Lake | 6 | 2 | 8 | Whitley | 0 | 0 | 0 |
| LaPorte | 2 | 0 | 2 | Unknown | <u>1</u> | <u>0</u> | <u>1</u> |
| Lawrence | 1 | 0 | 1 | Total | 44 | 11 | 55 |

Some discharges may be releases to County Probation - data is unable to be separated.

Diagnostics and Escapes are excluded.

Source: Mnthext4_pgm_tbl15.pgm

Indiana Department of Correction Table 16

Total Number of Committing Offenses for Juveniles Committed to the Indiana Department of Correction

January 2014

| LEVEL I Final | OFFENSE (Citation Code) | THE NUMBER OF OFFENSES | | | |
|---|---|------------------------|------|--------------------|------|
| Aggravated Battery (35-42-2-1.5) | | This Month | | This Calendar Year | |
| Asson (38-43-1-1) | LEVEL I | Female | Male | Female | Male |
| Battery (35-42-2-1) | Aggravated Battery (35-42-2-1.5) | 0 | 0 | 0 | 0 |
| Battery by Bodily Waste (35-42-2-6) | Arson (35-43-1-1) | 0 | 2 | 0 | 2 |
| Burglary (35-43-2-1) | Battery (35-42-2-1) | 0 | 0 | 0 | 0 |
| Carjacking (35-42-5-2) 0 0 0 0 Carrying Handgun wo License (35-47-2-1) 0 5 0 5 Changing, Altering, Removing, Obliterating ID 0 1 0 1 Of Handgun (35-47-2-18) 0 0 0 0 Child Exploitation (35-42-4-4) 0 0 0 1 Child In Possession of Handgun (35-47-10-5) 0 1 0 1 Child Seling (35-42-4-3) 1 2 1 2 Child Seduction (35-42-4-7) 0 0 0 0 0 Child Solicitation (35-42-4-6) 0 0 0 0 0 Child Solicitation (35-42-4-6) 0 0 0 0 0 0 Crimianal Confinement (35-42-3-3) 0 < | Battery by Bodily Waste (35-42-2-6) | 0 | 0 | 0 | 0 |
| Carjacking (35-42-5-2) 0 0 0 0 Carrying Handgun wo License (35-47-2-1) 0 5 0 5 Changing, Altering, Removing, Obliterating ID 0 1 0 1 Of Handgun (35-47-2-18) 0 0 0 0 Child Exploitation (35-42-4-4) 0 0 0 1 Child In Possession of Handgun (35-47-10-5) 0 1 0 1 Child Seling (35-42-4-3) 1 2 1 2 Child Seduction (35-42-4-7) 0 0 0 0 0 Child Solicitation (35-42-4-6) 0 0 0 0 0 Child Solicitation (35-42-4-6) 0 0 0 0 0 0 Crimianal Confinement (35-42-3-3) 0 < | Burglary (35-43-2-1) | 0 | 0 | 0 | 0 |
| Changing, Altering, Removing, Obliterating ID of Handgum (35-47-2-18) | Carjacking (35-42-5-2) | 0 | 0 | 0 | 0 |
| of Handgun (35-47-2-18) Child Exploitation (35-42-4-4) 0 0 0 Child Exploitation (35-42-4-3) 1 0 1 0 1 Child Molesting (35-42-4-3) 1 2 1 2 Child Seduction (35-42-4-7) 0 0 0 0 Child Selling (35-46-1-4) 0 0 0 0 Child Solicitation (35-42-4-6) 0 0 0 0 Child Solicitation (35-42-4-8) 0 0 0 0 Consumer Product Tampering (35-45-8-3) 0 0 0 0 Commonal Confinement (35-42-3-3) 0 0 0 0 Criminal Gonfinement (35-42-2-1) 0 0 0 0 0 Criminal Condine (35-42-1-3) 0 0 0 | Carrying Handgun w/o License (35-47-2-1) | 0 | 5 | 0 | 5 |
| Child Exploitation (35-42-4-4) 0 0 0 Child in Possession of Handgun (35-47-10-5) 0 1 0 1 Child Molesting (35-42-4-3) 1 2 1 2 Child Seduction (35-42-4-7) 0 0 0 0 Child Selling (35-46-1-4) 0 0 0 0 Child Solicitation (35-42-4-6) 0 0 0 0 Consumer Product Tampering (35-45-8-3) 0 0 0 0 Criminal Confinement (35-42-3-3) 0 0 0 0 Criminal Gang Intimidation (35-45-9-4) 0 0 0 0 Criminal Beviate Conduct (35-42-2-2) 0 0 0 0 0 Criminal Recklessness (35-42-2-2) 0 0 0 0 0 0 Dealing in a Sawed-Off Shotgun (35-47-5-4.1) 0 0 0 0 0 0 Distribution of a Destructive Device (IC 35-47,5-5-5) 0 0 0 0 0 0 < | Changing, Altering, Removing, Obliterating ID | 0 | 1 | 0 | 1 |
| Child in Possession of Handgun (35-47-10-5) 0 1 0 1 Child Molesting (35-42-4-3) 1 2 1 2 Child Seduction (35-42-4-7) 0 0 0 0 0 Child Selling (35-46-1-4) 0 0 0 0 0 Child Solicitation (35-42-4-6) 0 0 0 0 0 Consumer Product Tampering (35-45-8-3) 0 0 0 0 0 Criminal Confinement (35-42-3-3) 0 0 0 0 0 Criminal Gang Intimidation (35-45-9-4) 0 0 0 0 0 Criminal Recklessness (35-42-2-2) 0 0 0 0 0 0 Criminal Recklessness (35-42-2-2) 0 2 0 2 0 2 0 2 0 2 0 0 0 0 0 0 0 0 0 0 0 0 0 0 0 0 0 < | of Handgun (35-47-2-18) | | | | |
| Child Molesting (35-42-4-3) 1 2 1 2 Child Seduction (35-42-4-7) 0 0 0 0 Child Selling (35-46-1-4) 0 0 0 0 Child Solicitation (35-42-4-6) 0 0 0 0 Consumer Product Tampering (35-45-8-3) 0 0 0 0 Criminal Confinement (35-42-3-3) 0 0 0 0 Criminal Gang Intimidation (35-45-94) 0 0 0 0 Criminal Beviate Conduct (35-42-4-2) 0 0 0 0 Criminal Recklessness (35-42-2-1) 0 0 0 0 Dealing in a Sawed-Off Shotgun (35-47-5-4.1) 0 0 0 0 Dealing in a Sawed-Off Shotgun (35-47-5-4.1) 0 0 0 0 Distribution of a Destructive Device (IC 35-47.5-5-5) 0 0 0 0 Diving While Intoxicated Resulting in Death (9-30-5-5) 0 0 0 0 False, Altering Handgun License (35-47-2-22) 0 | Child Exploitation (35-42-4-4) | 0 | 0 | 0 | 0 |
| Child Seduction (35-42-4-7) 0 0 0 Child Selling (35-46-1-4) 0 0 0 0 Child Solicitation (35-42-4-6) 0 0 0 0 Consumer Product Tampering (35-45-8-3) 0 0 0 0 Criminal Confinement (35-42-3-3) 0 0 0 0 Criminal Confinement (35-42-3-9) 0 0 0 0 Criminal Peviate Conduct (35-42-4-2) 0 0 0 0 Criminal Recklessness (35-42-2-2) 0 2 0 2 Dealing in a Sawed-Off Shotgun (35-47-5-4.1) 0 0 0 0 Dealing in a Destructive Device (IC 35-47.5-5.5) 0 0 0 0 Domestic Battery (35-42-21.3) 0 0 0 0 Domestic Battery (35-42-21.3) 0 0 0 0 Palse Application for Handgun (35-47-2-22) 0 0 0 0 False Application for Handgun (35-47-2-8) 0 0 0 0 | Child in Possession of Handgun (35-47-10-5) | 0 | 1 | 0 | 1 |
| Child Seduction (35-42-4-7) 0 0 0 Child Selling (35-46-1-4) 0 0 0 0 Child Solicitation (35-42-4-6) 0 0 0 0 Consumer Product Tampering (35-45-8-3) 0 0 0 0 Criminal Confinement (35-42-3-3) 0 0 0 0 Criminal Confinement (35-42-3-9) 0 0 0 0 Criminal Peviate Conduct (35-42-4-2) 0 0 0 0 Criminal Recklessness (35-42-2-2) 0 2 0 2 Dealing in a Sawed-Off Shotgun (35-47-5-4.1) 0 0 0 0 Dealing in a Destructive Device (IC 35-47.5-5.5) 0 0 0 0 Domestic Battery (35-42-21.3) 0 0 0 0 Domestic Battery (35-42-21.3) 0 0 0 0 Palse Application for Handgun (35-47-2-22) 0 0 0 0 False Application for Handgun (35-47-2-8) 0 0 0 0 | Child Molesting (35-42-4-3) | 1 | 2 | 1 | 2 |
| Child Selling (35-46-1-4) 0 0 0 Child Solicitation (35-42-4-6) 0 0 0 0 Consumer Product Tampering (35-45-8-3) 0 0 0 0 0 Criminal Confinement (35-42-3-3) 0 0 0 0 0 0 Criminal Gang Intimidation (35-45-9-4) 0 </td <td></td> <td>0</td> <td>0</td> <td>0</td> <td></td> | | 0 | 0 | 0 | |
| Child Solicitation (35-42-4-6) 0 0 0 0 Consumer Product Tampering (35-45-8-3) 0 0 0 0 Criminal Confinement (35-42-3-3) 0 0 0 0 Criminal Gang Intimidation (35-45-9-4) 0 0 0 0 Criminal Deviate Conduct (35-42-4-2) 0 0 0 0 Criminal Recklessness (35-42-2-2) 0 2 0 2 Dealing in a Sawed-Off Shotgun (35-47-5-4.1) 0 0 0 0 Distribution of a Destructive Device (IC 35-47.5-5.5) 0 0 0 0 Distribution of a Destructive Device (IC 35-47.5-5.5) 0 0 0 0 Domestic Battery (35-42-2-1.3) 0 0 0 0 Distribution of a Destructive Device (IC 35-47.5-5-5) 0 0 0 0 False, Altering Handgun (35-47-2-1.3) 0 0 0 0 0 False, Altering Handgun (35-47-2-2.2) 0 0 0 0 0 0 0< | | 0 | 0 | 0 | 0 |
| Consumer Product Tampering (35-45-8-3) 0 0 0 Criminal Confinement (35-42-3-3) 0 0 0 0 Criminal Gang Intimidation (35-45-9-4) 0 0 0 0 Criminal Deviate Conduct (35-42-4-2) 0 0 0 0 0 Criminal Recklessness (35-42-2-2) 0 2 0 2 Dealing in a Sawed-Off Shotgun (35-47-5-4.1) 0 0 0 0 Distribution of a Destructive Device (IC 35-47-5-5.5) 0 0 0 0 Domestic Battery (35-42-2-1.3) 0 0 0 0 0 Domestic Battery (35-42-2-1.3) 0 0 0 0 0 0 Domestic Battery (35-42-1-3.3) 0 < | | 0 | 0 | 0 | |
| Criminal Confinement (35-42-3-3) 0 0 0 Criminal Gang Intimidation (35-45-94) 0 0 0 Criminal Deviate Conduct (35-42-4-2) 0 0 0 Criminal Recklessness (35-42-4-2) 0 2 0 2 Dealing in a Sawed-Off Shotgun (35-47-5-4.1) 0 0 0 0 Distribution of a Destructive Device (IC 35-47-5-5.5) 0 0 0 0 Domestic Battery (35-42-2-1.3) 0 0 0 0 Driving While Intoxicated Resulting in Death (9-30-5-5) 0 0 0 0 False, Altering Handgun License (35-47-2-22) 0 0 0 0 False Application for Handgun (35-47-2-8) 0 0 0 0 Feticide (35-42-1-6) 0 0 0 0 Handgun, False ID (35-47-2-17) 0 0 0 0 Incest (35-46-1-3) 0 0 0 0 0 Interference with Custody (35-42-3-4) 0 0 0 0 | Consumer Product Tampering (35-45-8-3) | 0 | 0 | 0 | |
| Criminal Gang Intimidation (35-45-9-4) 0 0 0 Criminal Deviate Conduct (35-42-4-2) 0 0 0 Criminal Recklessness (35-42-2-2) 0 2 0 2 Dealing in a Sawed-Off Shotgun (35-47-5-4.1) 0 0 0 0 Distribution of a Destructive Device (IC 35-47.5-5-5) 0 0 0 0 Domestic Battery (35-42-2-1.3) 0 0 0 0 0 Driving While Intoxicated Resulting in Death (9-30-5-5) 0 0 0 0 0 False, Altering Handgun License (35-47-2-22) 0 | | 0 | 0 | 0 | |
| Criminal Deviate Conduct (35-42-4-2) 0 0 0 Criminal Recklessness (35-42-2-2) 0 2 0 2 Dealing in a Sawed-Off Shotgun (35-47-5-4.1) 0 0 0 0 0 Distribution of a Destructive Device (IC 35-47.5-5-5) 0 0 0 0 0 0 Domestic Battery (35-42-2-1.3) 0 | | 0 | 0 | 0 | |
| Criminal Recklessness (35-42-2-2) 0 2 0 2 Dealing in a Sawed-Off Shotgun (35-47-5-4.1) 0 0 0 0 Distribution of a Destructive Device (IC 35-47.5-5-5) 0 0 0 0 Domestic Battery (35-42-2-1.3) 0 0 0 0 0 Domestic Battery (35-42-2-1.3) 0 0 0 0 0 False (35-42-1-3) 0 0 0 0 0 0 False, Altering Handgun License (35-47-2-22) 0 | | 0 | 0 | 0 | |
| Dealing in a Sawed-Off Shotgun (35-47-5-4.1) 0 0 0 Distribution of a Destructive Device (IC 35-47.5-5-5) 0 0 0 0 Domestic Battery (35-42-2-1.3) 0 0 0 0 0 Driving While Intoxicated Resulting in Death (9-30-5-5) 0 0 0 0 0 False, Altering Handgun License (35-47-2-22) 0 0 0 0 0 0 False Application for Handgun (35-47-2-8) 0 | ` ´ ´ | 0 | 2 | 0 | |
| Distribution of a Destructive Device (IC 35-47-5-5) | . , | 0 | | 0 | |
| Domestic Battery (35-42-2-1.3) | | 0 | | | |
| Driving While Intoxicated Resulting in Death (9-30-5-5) 0 0 0 0 False, Altering Handgun License (35-47-2-22) 0 0 0 0 False Application for Handgun (35-47-2-8) 0 0 0 0 Feticide (35-42-1-6) 0 0 0 0 Handgun, False ID (35-47-2-17) 0 0 0 0 Incest (35-46-1-3) 0 0 0 0 Interference with Custody (35-42-3-4) 0 0 0 0 Intuinidation (35-45-2-1) 0 2 0 2 Involuntary Manslaughter (35-42-1-4) 0 0 0 0 Kidnapping (35-42-3-2) 0 0 0 0 Murder (35-42-1) 0 0 0 0 Neglect of a Dependent (35-46-1-4) 0 0 0 0 Neglect of a Dependent (35-44-1-4) 0 0 0 0 0 Overpass Mischief (35-42-2-5) 0 0 0 0 | | 0 | | 0 | |
| False, Altering Handgun License (35-47-2-22) 0 0 0 False Application for Handgun (35-47-2-8) 0 0 0 Peticide (35-42-1-6) 0 0 0 0 Handgun, False ID (35-47-2-17) 0 0 0 0 Incest (35-46-1-3) 0 0 0 0 Interference with Custody (35-42-3-4) 0 0 0 0 Involuntary Manslaughter (35-42-1-4) 0 0 0 0 Kidnapping (35-42-3-2) 0 0 0 0 Murder (35-42-3-2) 0 0 0 0 Murder (35-42-1-1) 0 0 0 0 Neglect of a Dependent (35-46-1-4) 0 0 0 0 Operation of a Machine Gun/Hurling a Bomb (35-47-5-9) 0 0 0 0 Overpass Mischief (35-42-2-5) 0 0 0 0 0 0 Possession of Firearm on School Property (35-47-5-9) 0 0 0 0 0 | | | | | |
| False Application for Handgun (35-47-2-8) 0 0 0 0 Feticide (35-42-1-6) 0 0 0 0 Handgun, False ID (35-47-2-17) 0 0 0 0 Incest (35-46-1-3) 0 0 0 0 Interference with Custody (35-42-3-4) 0 0 0 0 Intimidation (35-45-2-1) 0 2 0 2 Involuntary Manslaughter (35-42-1-4) 0 0 0 0 Kidnapping (35-42-3-2) 0 0 0 0 Murder (35-42-1-1) 0 0 0 0 Neglect of a Dependent (35-46-1-4) 0 0 0 0 Operation of a Machine Gun/Hurling a Bomb (35-47-5-9) 0 0 0 0 Overpass Mischief (35-42-2-5) 0 0 0 0 0 Pointing a Firearm (35-47-4-3) 0 0 0 0 0 Possession of Firearm on School Property (35-47-5-9) 0 0 0 < | | | | | |
| Feticide (35-42-1-6) 0 0 0 0 Handgun, False ID (35-47-2-17) 0 0 0 0 Incest (35-46-1-3) 0 0 0 0 Interference with Custody (35-42-3-4) 0 0 0 0 Intimidation (35-45-2-1) 0 2 0 2 Involuntary Manslaughter (35-42-1-4) 0 0 0 0 Kidnapping (35-42-3-2) 0 0 0 0 Murder (35-42-1-1) 0 0 0 0 Neglect of a Dependent (35-46-1-4) 0 0 0 0 Operation of a Machine Gun/Hurling a Bomb (35-47-5-9) 0 0 0 0 Overpass Mischief (35-42-2-5) 0 0 0 0 0 Pointing a Firearm (35-47-4-3) 0 0 0 0 Possession of Firearm on School Property (35-47-9-2) 0 0 0 0 Possession of a Machine Gun or Bomb (35-47-5-9) 0 0 0 0 | | | | | |
| Handgun, False ID (35-47-2-17) 0 0 0 Incest (35-46-1-3) 0 0 0 0 Interference with Custody (35-42-3-4) 0 0 0 0 Intimidation (35-45-2-1) 0 2 0 2 Involuntary Manslaughter (35-42-1-4) 0 0 0 0 Kidnapping (35-42-3-2) 0 0 0 0 Murder (35-42-1-1) 0 0 0 0 Neglect of a Dependent (35-46-1-4) 0 0 0 0 Operation of a Machine Gun/Hurling a Bomb (35-47-5-9) 0 0 0 0 Overpass Mischief (35-42-2-5) 0 0 0 0 0 Pointing a Firearm (35-47-4-3) 0 0 0 0 Possession of Firearm on School Property (35-47-9-2) 0 0 0 0 Rape (35-42-4-1) 0 0 0 0 0 0 Reckless Homicide (35-42-1-5) 0 0 0 0 | | | | 0 | |
| Incest (35-46-1-3) 0 0 0 0 Interference with Custody (35-42-3-4) 0 0 0 0 Intimidation (35-45-2-1) 0 2 0 2 Involuntary Manslaughter (35-42-1-4) 0 0 0 0 Kidnapping (35-42-3-2) 0 0 0 0 Murder (35-42-1-1) 0 0 0 0 Neglect of a Dependent (35-46-1-4) 0 0 0 0 Operation of a Machine Gun/Hurling a Bomb (35-47-5-9) 0 0 0 0 Overpass Mischief (35-42-2-5) 0 0 0 0 0 Pointing a Firearm (35-47-4-3) 0 0 0 0 Possession of Firearm on School Property (35-47-9-2) 0 0 0 0 Possession of a Machine Gun or Bomb (35-47-5-9) 0 0 0 0 Rape (35-42-4-1) 0 0 0 0 Reckless Homicide (35-42-1-5) 0 0 0 0 <td>·</td> <td>0</td> <td>0</td> <td>0</td> <td></td> | · | 0 | 0 | 0 | |
| Interference with Custody (35-42-3-4) 0 0 0 0 Intimidation (35-45-2-1) 0 2 0 2 Involuntary Manslaughter (35-42-1-4) 0 0 0 0 Kidnapping (35-42-3-2) 0 0 0 0 Murder (35-42-1) 0 0 0 0 Neglect of a Dependent (35-46-1-4) 0 0 0 0 Operation of a Machine Gun/Hurling a Bomb (35-47-5-9) 0 0 0 0 Overpass Mischief (35-42-2-5) 0 0 0 0 0 Pointing a Firearm (35-47-4-3) 0 0 0 0 Possession of Firearm on School Property (35-47-9-2) 0 0 0 0 Possession of a Machine Gun or Bomb (35-47-5-9) 0 0 0 0 Rape (35-42-4-1) 0 0 0 0 Reckless Homicide (35-42-1-5) 0 0 0 0 Resisting Law Enforcement (35-44-3-3) 0 0 0 <t< td=""><td></td><td></td><td></td><td></td><td></td></t<> | | | | | |
| Intimidation (35-45-2-1) 0 2 0 2 Involuntary Manslaughter (35-42-1-4) 0 0 0 0 Kidnapping (35-42-3-2) 0 0 0 0 Murder (35-42-1-1) 0 0 0 0 Neglect of a Dependent (35-46-1-4) 0 0 0 0 Operation of a Machine Gun/Hurling a Bomb (35-47-5-9) 0 0 0 0 Overpass Mischief (35-42-2-5) 0 0 0 0 0 Pointing a Firearm (35-47-4-3) 0 0 0 0 Possession of Firearm on School Property (35-47-9-2) 0 0 0 0 Possession of a Machine Gun or Bomb (35-47-5-9) 0 0 0 0 Rape (35-42-4-1) 0 0 0 0 Reckless Homicide (35-42-1-5) 0 0 0 0 Resisting Law Enforcement (35-44-3-3) 0 0 0 0 0 | | 0 | | 0 | |
| Involuntary Manslaughter (35-42-1-4) 0 0 0 0 Kidnapping (35-42-3-2) 0 0 0 0 Murder (35-42-1-1) 0 0 0 0 Neglect of a Dependent (35-46-1-4) 0 0 0 0 Operation of a Machine Gun/Hurling a Bomb (35-47-5-9) 0 0 0 0 Overpass Mischief (35-42-2-5) 0 0 0 0 0 Pointing a Firearm (35-47-4-3) 0 0 0 0 Possession of Firearm on School Property (35-47-9-2) 0 0 0 0 Possession of a Machine Gun or Bomb (35-47-5-9) 0 0 0 0 Rape (35-42-4-1) 0 0 0 0 Reckless Homicide (35-42-1-5) 0 0 0 0 Resisting Law Enforcement (35-44-3-3) 0 0 0 0 | | 0 | | 0 | |
| Kidnapping (35-42-3-2) 0 0 0 0 Murder (35-42-1-1) 0 0 0 0 Neglect of a Dependent (35-46-1-4) 0 0 0 0 Operation of a Machine Gun/Hurling a Bomb (35-47-5-9) 0 0 0 0 Overpass Mischief (35-42-2-5) 0 0 0 0 0 Pointing a Firearm (35-47-4-3) 0 0 0 0 0 Possession of Firearm on School Property (35-47-9-2) 0 0 0 0 0 Possession of a Machine Gun or Bomb (35-47-5-9) 0 0 0 0 0 Rape (35-42-4-1) 0 0 0 0 0 Reckless Homicide (35-42-1-5) 0 0 0 0 Resisting Law Enforcement (35-44-3-3) 0 0 0 0 | | | | | |
| Murder (35-42-1-1) 0 0 0 0 Neglect of a Dependent (35-46-1-4) 0 0 0 0 0 Operation of a Machine Gun/Hurling a Bomb (35-47-5-9) 0 0 0 0 0 Overpass Mischief (35-42-2-5) 0 0 0 0 0 0 Pointing a Firearm (35-47-4-3) 0< | | | | 0 | |
| Neglect of a Dependent (35-46-1-4) 0 0 0 0 Operation of a Machine Gun/Hurling a Bomb (35-47-5-9) 0 0 0 0 Overpass Mischief (35-42-2-5) 0 0 0 0 0 Pointing a Firearm (35-47-4-3) 0 0 0 0 0 Possession of Firearm on School Property (35-47-9-2) 0 0 0 0 0 Possession of a Machine Gun or Bomb (35-47-5-9) 0 0 0 0 0 Rape (35-42-4-1) 0 0 0 0 0 Reckless Homicide (35-42-1-5) 0 0 0 0 Resisting Law Enforcement (35-44-3-3) 0 0 0 0 | | 0 | | 0 | |
| Operation of a Machine Gun/Hurling a Bomb (35-47-5-9) 0 0 0 0 Overpass Mischief (35-42-2-5) 0 0 0 0 0 Pointing a Firearm (35-47-4-3) 0 0 0 0 0 Possession of Firearm on School Property (35-47-9-2) 0 0 0 0 0 Possession of a Machine Gun or Bomb (35-47-5-9) 0 0 0 0 0 Rape (35-42-4-1) 0 0 0 0 0 Reckless Homicide (35-42-1-5) 0 0 0 0 Resisting Law Enforcement (35-44-3-3) 0 0 0 0 | | | | • | |
| Overpass Mischief (35-42-2-5) 0 0 0 0 Pointing a Firearm (35-47-4-3) 0 0 0 0 Possession of Firearm on School Property (35-47-9-2) 0 0 0 0 Possession of a Machine Gun or Bomb (35-47-5-9) 0 0 0 0 Rape (35-42-4-1) 0 0 0 0 Reckless Homicide (35-42-1-5) 0 0 0 0 Resisting Law Enforcement (35-44-3-3) 0 0 0 0 | | | | | |
| Pointing a Firearm (35-47-4-3) 0 0 0 0 Possession of Firearm on School Property (35-47-9-2) 0 0 0 0 Possession of a Machine Gun or Bomb (35-47-5-9) 0 0 0 0 0 Rape (35-42-4-1) 0 0 0 0 0 0 Reckless Homicide (35-42-1-5) 0 0 0 0 0 Resisting Law Enforcement (35-44-3-3) 0 0 0 0 0 | | | | | |
| Possession of Firearm on School Property (35-47-9-2) 0 0 0 0 Possession of a Machine Gun or Bomb (35-47-5-9) 0 0 0 0 0 Rape (35-42-4-1) 0 0 0 0 0 0 Reckless Homicide (35-42-1-5) 0 0 0 0 0 Resisting Law Enforcement (35-44-3-3) 0 0 0 0 0 | | | | | |
| Possession of a Machine Gun or Bomb (35-47-5-9) 0 0 0 0 Rape (35-42-4-1) 0 0 0 0 Reckless Homicide (35-42-1-5) 0 0 0 0 Resisting Law Enforcement (35-44-3-3) 0 0 0 0 | | | | | |
| Rape (35-42-4-1) 0 0 0 0 Reckless Homicide (35-42-1-5) 0 0 0 0 Resisting Law Enforcement (35-44-3-3) 0 0 0 0 | | | | | |
| Reckless Homicide (35-42-1-5) 0 0 0 0 Resisting Law Enforcement (35-44-3-3) 0 0 0 0 | ` | | | | |
| Resisting Law Enforcement (35-44-3-3) 0 0 0 | | | | | |
| | | | | | |
| | Robbery (35-42-5-1) | 0 | 4 | 0 | 4 |

THE NUMBER OF OFFENSES

| | This M | lonth | This Calend | dar Year |
|---|--------|-------|-------------|----------|
| | Female | Male | Female | Male |
| Sell, Manufacture, Possess, Purchase Explosive (35-47-5-1) | 0 | 0 | 0 | 0 |
| Sell, Transfer, HIV Blood (35-42-1-7) | 0 | 0 | 0 | 0 |
| Selling, Transferring, Giving Handgun to Under 18 (35-47-2-7) | 0 | 0 | 0 | 0 |
| Sexual Battery (35-42-4-8) | 0 | 2 | 0 | 2 |
| Sexual Misconduct (35-44-1-5) | 0 | 0 | 0 | 0 |
| Sexual Misconduct with a Minor (35-42-4-9) | 0 | 0 | 0 | 0 |
| Stalking (35-45-10-5) | 0 | 0 | 0 | 0 |
| Strangulation (35-42-2-9) | 0 | 0 | 0 | 0 |
| Unlawful Delivery of Confiscated Firearm (35-47-3-4) | 0 | 0 | 0 | 0 |
| Unlawful Use of Body Armor (35-47-5-13) | 0 | 0 | 0 | 0 |
| Unlawful Use of Stun Gun (35-47-8-5) | 0 | 0 | 0 | 0 |
| Vicarious Sexual Gratification (35-42-4-5) | 0 | 0 | 0 | 0 |
| Voluntary Manslaughter (35-42-1-3) | 0 | 0 | 0 | 0 |
| Sub-Tota | | 21 | 1 | 21 |
| Sub-100 | | 21 | 1 | 21 |
| LEVEL II | | | | |
| Assisting a Criminal (35-44-3-2) | 0 | 0 | 0 | 0 |
| Chinese Throwing Star (35-47-5-12) | 0 | 0 | 0 | 0 |
| Criminal Gang Activity (35-45-9-3) | 0 | 0 | 0 | 0 |
| Criminal Recklessness (35-42-2-2) | 0 | 0 | 0 | 0 |
| Dealing Anabolic Steroid (16-42-19-27) | 0 | 0 | 0 | 0 |
| Dealing in a Schedule I, II, or III Controlled | 0 | 1 | 0 | 1 |
| Substance (35-48-4-2) | Ü | • | Ŭ | • |
| Dealing in a Schedule IV Controlled Substance (35-48-4-3) | 0 | 0 | 0 | 0 |
| Dealing in a Schedule V Controlled Substance (35-48-4-4) | 0 | 0 | 0 | 0 |
| Dealing in a Substance Represented to be a | 0 | 0 | 0 | 0 |
| Controlled Substance (35-48-4-4.5) | O | O | · · | O |
| Dealing in Cocaine or Narcotic Drug (35-48-4-1) | 0 | 0 | 0 | 0 |
| Dealing in Marijuana, Hash Oil, or Hashish (35-48-4-10) | 0 | 2 | 0 | 2 |
| Dealing Methamphetamine (35-48-4-1.1) | 0 | 0 | 0 | 0 |
| Delivery of Weapon to Intoxicated Person (35-47-4-1) | 0 | 0 | 0 | 0 |
| Escape/Failure to Return to Lawful Detention (35-44-3-5) | 0 | 3 | 0 | 3 |
| Interference with Custody (35-42-3-4) | 0 | 0 | 0 | 0 |
| Intimidation (35-45-2-1) | 0 | 2 | 0 | 2 |
| Knife with Automatic Blade (35-47-5-2) | 0 | 0 | 0 | 0 |
| | | 0 | 0 | |
| Loan Sharking (35-45-7-2) Maintaining a Common Nuisance (35-48-4-13) | 0 | 0 | 0 | 0 |
| Manufacture, Distribution, Possession of a Substance | 0 | 0 | 0 | 0 |
| | U | U | U | U |
| Represented to be a Controlled Substance (35-48-4-4.6) | 0 | 0 | 0 | |
| Neglect of a Dependent (35-46-1-4) | | | 0 | 0 |
| Possession of a Controlled Substance (35-48-4-7) | 1 | 1 | 1 | 1 |
| Possession of a Knife on School Property (35-47-5-2.5) | 0 | 2 | 0 | 2 |
| Poss precursors w/intent to manufacture etc. (35-48-4-14.5) | 0 | 0 | 0 | 0 |
| Promoting Prostitution (35-45-4-4) | 0 | 0 | 0 | 0 |
| Purchase, Possession or Sale of Stun Gun (35-47-8-5) | 0 | 0 | 0 | 0 |
| Resisting Law Enforcement (35-44-3-3) | 0 | 0 | 0 | 0 |
| Rioting with a Deadly Weapon (35-45-1-2) | 0 | 0 | 0 | 0 |
| Sale, Possession, Use of Legend Drug (16-42-19-27) | 0 | 0 | 0 | 0 |
| Sexual Misconduct with a Minor (35-42-4-9) | 0 | 0 | 0 | 0 |
| Stalking (35-45-10-5) | 0 | 0 | 0 | 0 |
| Trafficking with an Inmate (35-44-3-9) | 0 | 0 | 0 | 0 |
| Use of Stun Gun in Commission of a Crime (35-47-8-5) | 0 | 0 | 0 | 0 |
| Sub-Total | al 1 | 11 | 1 | 11 |

THE NUMBER OF OFFENSES

| | THE NUMBER OF OFFENSES | | | | |
|---|------------------------|------|--------------------|------|--|
| | This M | onth | This Calendar Year | | |
| LEVEL III | Female | Male | Female | Male | |
| Accident/Failure to Stop (9-26-1-8) | 0 | 0 | 0 | 0 | |
| Accident, Property Damage with Injury (9-26-1-8) | 0 | 0 | 0 | 0 | |
| Altering or Damaging Computer (35-43-1-4) | 0 | 0 | 0 | 0 | |
| Auto Theft, Receiving Stolen Parts (35-43-4-2.5) | 1 | 1 | 1 | 1 | |
| Battery (35-42-2-1) | 2 | 5 | 2 | 5 | |
| Bribery (35-44-1-1) | 0 | 0 | 0 | 0 | |
| Burglary (35-43-2-1) | 0 | 15 | 0 | 15 | |
| Check Deception (35-43-5-5) | 0 | 0 | 0 | 0 | |
| Check Fraud (35-43-5-12) | 0 | 0 | 0 | 0 | |
| Child Exploitation (35-42-4-4) | 0 | 0 | 0 | 0 | |
| Controlled Substance Registration (35-48-4-14) | 0 | 0 | 0 | 0 | |
| Conversion (35-43-4-3) | 0 | 2 | 0 | 2 | |
| Criminal Mischief (35-43-1-2) | 0 | 7 | 0 | 7 | |
| Criminal Recklessness (35-42-2-2) | 0 | 0 | 0 | 0 | |
| Criminal Trespass (35-43-2-2) | 0 | 0 | 0 | 0 | |
| Dealing in Altered Property (35-43-4-2.3) | 0 | 0 | 0 | 0 | |
| Dealing in Marijuana, Hash Oil, or Hashish (35-48-4-10) | 0 | 0 | 0 | 0 | |
| Dealing in Paraphernalia (35-48-4-8.5) | 0 | 0 | 0 | 0 | |
| Distribution of Material Harmful to Minor (35-49-3-3) | 0 | 0 | 0 | 0 | |
| Escape/Failure to Return to Lawful Detention (35-44-3-5) | 1 | 1 | 1 | 1 | |
| Failure to Appear (35-44-3-6) | 0 | 0 | 0 | 0 | |
| False Reporting (35-44-2-2) | 0 | 0 | 0 | 0 | |
| Forgery (35-43-5-2) | 0 | 0 | 0 | 0 | |
| Fraud (35-43-5-4) | 0 | 0 | 0 | 0 | |
| Fraud on Financial Institution (35-45-5-8) | 0 | 0 | 0 | 0 | |
| Home Improvement Fraud (35-43-6-13) | 0 | 0 | 0 | 0 | |
| Identity Deception (35-43-5-3.5) | 0 | 0 | 0 | 0 | |
| Interference with Custody (35-42-3-4) | 0 | 0 | 0 | 0 | |
| Interference with Reporting Crime (35-42-2-5) | 0 | 0 | 0 | 0 | |
| Invasion of Privacy (35-46-1-15.1) | 0 | 0 | 0 | 0 | |
| Manufacture of Paraphernalia (35-48-4-8.1) | 0 | 0 | 0 | 0 | |
| Nonsupport of Child (35-46-1-5) | 0 | 0 | 0 | 0 | |
| Nonsupport of Spouse (35-46-1-6) | 0 | 0 | 0 | 0 | |
| Obscene Performance (35-49-3-1) | 0 | 0 | 0 | 0 | |
| Obstructing Fireman (35-44-3-8) | 0 | 0 | 0 | 0 | |
| Obstructing Traffic (35-42-2-4) | 0 | 0 | 0 | 0 | |
| Obstruction of Justice (35-44-3-4) | 0 | 0 | 0 | 0 | |
| Operating Vehicle After Lifetime Forfeiture (9-30-10-17) | 0 | 0 | 0 | 0 | |
| Operating Vehicle While Intoxicated (9-30-5-4) | 0 | 0 | 0 | 0 | |
| Operating Vehicle While Intoxicated with Prior (9-30-5-3) | 0 | 0 | 0 | 0 | |
| | | | | | |

| LEVEL III (Cont.) | THE NUMBER OF OFFE | | | ENSES | |
|--|--------------------|------|-------------|------------------|--|
| | This Month | | This Calend | | |
| | Female | Male | Female | Male | |
| Patronizing a Prostitute (35-45-4-3) | 0 | 0 | 0 | 0 | |
| Perjury (35-44-2-1) | 0 | 0 | 0 | 0 | |
| Possession of Cocaine or Narcotic Drug (35-48-4-6) | 0 | 0 | 0 | 0 | |
| Possession/Use of Legend Drug (16-42-19-13) | 0 | 0 | 0 | 0 | |
| Possession of Marijuana, Hash Oil, or Hashish (35-48-4-11) | 0 | 0 | 0 | 0 | |
| Possession of Methamphetamines (35-48-4-6.1) | 0 | 0 | 0 | 0 | |
| Possession of Paraphernalia (35-48-4-8.3) | 0 | 0 | 0 | 0 | |
| Possession of a Syringe (16-42-19-18) | 0 | 0 | 0 | 0 | |
| Professional Gambling (35-45-5-3) | 0 | 0 | 0 | 0 | |
| Profiting from Adoption (35-46-1-9) | 0 | 0 | 0 | 0 | |
| Promoting Professional Gambling (35-45-5-4) | 0 | 0 | 0 | 0 | |
| Promoting Prostitution (35-45-4-4) | 0 | 0 | 0 | 0 | |
| Prostitution (35-45-4-2) | 0 | 0 | 0 | 0 | |
| Public Indecency (35-45-4-1) | 0 | 0 | 0 | 0 | |
| Public Nudity (35-45-4-1.5) | 0 | 0 | 0 | 0 | |
| Receiving Stolen Auto Parts (35-43-4-2.5) | 0 | 0 | 0 | 0 | |
| Receiving Stolen Property (35-43-4-2) | 0 | 2 | 0 | 2 2 5 0 | |
| Residential Entry (35-43-2-1.5) | 0 | 2 | 0 | 2 | |
| Resisting Law Enforcement (35-44-3-3) | 1 | 5 | 1 | 5 | |
| Rioting (35-45-1-2) | 0 | 0 | 0 | 0 | |
| Sale, Possession, Use of Legend Drug (16-42-19-27) | 0 | 0 | 0 | 0 | |
| Selling, Distributing, Exhibiting Obscene Material (35-49-3-1) | 0 | 0 | 0 | 0 | |
| Stalking (35-45-10-5) | 0 | 0 | 0 | 0 | |
| Theft (35-43-4-2) | 4 | 27 | 4 | 27 | |
| Torture or Mutilation of Animal (35-46-3-12) | 0 | 0 | 0 | 0 | |
| Trafficking with an Inmate (35-44-3-9) | 0 | 0 | 0 | 0 | |
| Unauthorized Possession of Prescription Form (35-48-4-14) | 0 | 0 | 0 | 0 | |
| Voyeurism (35-45-4-5) | 0 | 0 | 0 | 0 | |
| Welfare Fraud (35-43-5-7) | 0 | 0 | 0 | 0 | |
| Sub-Total | 9 | 67 | 9 | 67 | |
| | | | | | |
| LEVEL IV | | | | | |
| Absence From Home Detention (35-38-2.5-10) | 0 | 0 | 0 | 0 | |
| Accident/Failure to Stop (9-26-1-8) | 0 | 0 | 0 | 0 | |
| Animal Cruelty (35-46-3-12) | 0 | 0 | 0 | 0 | |
| Assisting a Criminal (35-44-3-2) | 0 | 0 | 0 | 0 | |
| Check Deception (35-43-5-5) | 0 | 0 | 0 | 0 | |
| Common Nuisance (35-48-4-13) | 0 | 0 | 0 | 0 | |
| Computer Trespassing (35-43-2-3) | 0 | 0 | 0 | 0 | |
| Counterfeiting a Driver's License (9-24-18-7) | 0 | 0 | 0 | 0 | |
| Counterfeiting Auto Registration (9-18-2-42) | 0 | 0 | 0 | 0 | |
| Curfew Violation (31-37-2-5) | 0 | 0 | 0 | 0 | |
| Deception (35-43-5-3) | 0 | 0 | 0 | 0 | |
| Deer w/ Illegal Device (14-22-6-1) | 0 | 0 | 0 | 0 | |
| Deer Outside Hours (14-22-6-1) | 0 | 0 | 0 | 0 | |
| Disorderly Conduct (35-45-1-3) | 0 | 2 | 0 | 2 | |
| Dissemination of Material Harmful to Minor (35-49-3-3) | 0 | 0 | 0 | 0 | |
| Driving While Intoxicated (9-11-2-3) | 0 | 0 | 0 | 0 | |
| Driving with Suspended License (9-24-19-2) | 0 | 0 | 0 | 0 | |
| Exploitation of Dependent/Endangered Adult (35-46-1-12) | 0 | 0 | 0 | 0 | |
| Failure to Appear (35-44-3-6) | 0 | 0 | 0 | 0 | |
| Failure to Disclose Recruitment (35-46-4-4) | 0 | 0 | 0 | 0 | |
| Failure to Respond to Summons (35-44-3-6.5) | 0 | 0 | 0 | 0 | |
| False Auto Registration (9-18-2-44) | 0 | 0 | 0 | 0 | |
| False Informing (35-44-2-2) | 0 | 0 | 0 | 0 | |

(26.4)

Flag Desecration (35-45-1-4)

THE NUMBER OF OFFENSES

| | This Month | | This Calend | lar Year |
|--|------------|------|-------------|----------|
| | Female | Male | Female | Male |
| Glue Sniffing (35-46-6-2) | 0 | 0 | 0 | 0 |
| Habitual Disobedience of Parent, Guardian, or | 0 | 2 | 0 | 2 |
| Custodian (Incorrigible) (31-37-2-4) | | | | |
| Harassment (35-45-2-2) | 0 | 0 | 0 | 0 |
| Home Improvement Fraud (35-43-6-12) | 0 | 0 | 0 | 0 |
| Illegal Consumption of Alcohol (7.1-5-7-7) | 0 | 4 | 0 | 4 |
| Illegal Possession of Alcohol (7.1-5-7-7) | 0 | 0 | 0 | 0 |
| Impairment of ID Number (35-43-7-4) | 0 | 0 | 0 | 0 |
| Interference with Custody (35-42-3-4) | 0 | 0 | 0 | 0 |
| Interfering with Law Enforcement Animal (35-46-3-11) | 0 | 0 | 0 | 0 |
| Invasion of Privacy (35-46-1-15.1) | 0 | 0 | 0 | 0 |
| Leaving Home w/o Permission of Parent, Guardian or | 4 | 0 | 4 | 0 |
| Custodian (Runaway) (31-37-2-2) | | | | |
| Nitrous Oxide Distribution (35-46-6-3) | 0 | 0 | 0 | 0 |
| Obscene Performance (35-49-3-1) | 0 | 0 | 0 | 0 |
| Obstructing Medical Emergency (35-44-3-8.5) | 0 | 0 | 0 | 0 |
| Obstructing Traffic (35-42-2-4) | 0 | 0 | 0 | 0 |
| Official Misconduct (35-44.1-1-1) | 0 | 0 | 0 | 0 |
| Operating Vehicle While Intoxicated (9-30-5-2) | 0 | 0 | 0 | 0 |
| Operating Vehicle While Intoxicated/Cntrld Sub (9-30-5-1) | 0 | 0 | 0 | 0 |
| Operating Vehicle w/o License (9-24-18-1) | 0 | 0 | 0 | 0 |
| Operating Vehicle w/o Proof of Financial (9-25-8-2) | 0 | 0 | 0 | 0 |
| Operating Vehicle w/o Registration/Plates (9-18-2-43) | 0 | 0 | 0 | 0 |
| Possession of Marijuana, Hash Oil, or Hashish (35-48-4-11) | 0 | 7 | 0 | 7 |
| Possession of Paraphernalia (35-48-4-8.3) | 1 | 4 | 1 | 4 |
| Possession of Substance Represented to be a | 0 | 0 | 0 | 0 |
| Controlled Substance (35-48-4-4.6) | O | O | O | Ü |
| Possession, Purchase, Accepting Tobacco (35-46-1-10.5) | 0 | 0 | 0 | 0 |
| Probation Violation | 3 | 55 | 3 | 55 |
| Public Intoxication (7.1-5-1-3) | 0 | 0 | 0 | 0 |
| Receiving Unidentified Property (35-43-7-5) | 0 | 0 | 0 | 0 |
| Reckless Driving (9-21-8-52) | 0 | 0 | 0 | 0 |
| Refusal to Aid Officer (35-44-3-7) | 0 | 0 | 0 | 0 |
| Refusal to Identify Self (34-28-5-3.5) | 0 | 0 | 0 | 0 |
| Selling, Distributing, Exhibiting Obscene Material (35-49-3-1) | 0 | 0 | 0 | 0 |
| Taking Deer/Turkey (14-22-6-1) | 0 | 0 | 0 | |
| Tattooing a Minor (35-42-2-7) | 0 | 0 | 0 | 0 |
| Torture, Kill, Mutilate an Animal (35-46-3-12) | 0 | 0 | 0 | 0 |
| Unauthorized Possession of Prescription (35-48-4-14) | 0 | 0 | 0 | 0 |
| Unlawful Entry of Motor Vehicle (35-43-4-2.7) | 0 | 1 | 0 | 1 |
| • | 0 | 0 | | 0 |
| Unlawful Gambling (35-45-5-2) | 0 | | 0 | |
| Unlawful Use of Railroad Right of Way (8-3-15-3) | 0 | 0 | 0 | 0 |
| Vending Machine Vandalism (35-43-4-7) | | | | |
| Violation of Compulsory School | 1 | 0 | 1 | 0 |
| Attendence Law (Truancy) (31-37-2-3) | 0 | 0 | 0 | |
| Violation Home Detention Violation Supported Commitment to DOC | 0 | 0 | 0 | 0 |
| Violation Suspended Commitment to DOC | 0 | 4 | 0 | 4 |
| Voyeurism (35-45-4-5) | 0 | 0 | 0 | 0 |
| Welfare Fraud (35-45-5-7) | 0 | 0 | 0 | 0 |
| Sub-Total | 9 | 79 | 9 | 79 |
| GRAND TOTAL NUMBER OF OFFENSES | 20 | 178 | 20 | 178 |

Source: SAS - mnthadm4_by_offense.pgm

Indiana Department of Correction Table 17

Number of Juvenile Offenders by Most Serious Offense Committed to the Indiana Department of Correction

January 2014

MOST SERIOUS OFFENSE (Citation Code) THE NUMBER OF JUVENILES This Month This Calendar Year LEVEL I Female Male Female Male Aggravated Battery (35-42-2-1.5) Arson (35-43-1-1) Battery (35-42-2-1) Battery by Bodily Waste (35-42-2-6) Burglary (35-43-2-1) Carjacking (35-42-5-2) Carrying Handgun w/o License (35-47-2-1) Changing, Altering, Removing, Obliterating ID of Handgun (35-47-2-18) Child Exploitation (35-42-4-4) Child in Possession of Handgun (35-47-10-5) Child Molesting (35-42-4-3) Child Seduction (35-42-4-7) Child Selling (35-46-1-4) Child Solicitation (35-42-4-6) Consumer Product Tampering (35-45-8-3) Criminal Confinement (35-42-3-3) Criminal Gang Intimidation (35-45-9-4) Criminal Deviate Conduct (35-42-4-2) Criminal Recklessness (35-42-2-2) Dealing in a Sawed-Off Shotgun (35-47-5-4.1) Distribution of a Destructive Device (IC 35-47.5-5-5) Domestic Battery (35-42-2-1.3) Driving While Intoxicated Resulting in Death (9-30-5-5) False, Altering Handgun License (35-47-2-22) False Application for Handgun (35-47-2-8) Feticide (35-42-1-6) Handgun, False Information (35-47-2-17) Incest (35-46-1-3) Interference with Custody (35-42-3-4) Intimidation (35-45-2-1) Involuntary Manslaughter (35-42-1-4) Kidnapping (35-42-3-2) Murder (35-42-1-1) Neglect of a Dependent (35-46-1-4) Operation of a Machine Gun/Hurling a Bomb (35-47-5-9) Overpass Mischief (35-42-2-5) Pointing a Firearm (35-47-4-3) Possession of Firearm on School Property (35-47-9-2) Possession of a Machine Gun or Bomb (35-47-5-9) Rape (35-42-4-1) Reckless Homicide (35-42-1-5) Resisting Law Enforcement (35-44-3-3) Robbery (35-42-5-1)

THE NUMBER OF JUVENILES

| LEVELI (Cont.) | This Month | | This Calendar Year | |
|---|------------|------|--------------------|------|
| | Female | Male | Female | Male |
| Sell, Manufacture, Possess, Purchase Explosive (35-47-5-1) | 0 | 0 | 0 | 0 |
| Sell, Transfer, HIV Blood (35-42-1-7) | 0 | 0 | 0 | 0 |
| Selling, Transferring, Giving Handgun to Under 18 (35-47-2-7) | 0 | 0 | 0 | 0 |
| Sexual Battery (35-42-4-8) | 0 | 1 | 0 | 1 |
| Sexual Misconduct (35-44-1-5) | 0 | 0 | 0 | 0 |
| Sexual Misconduct with a Minor (35-42-4-9) | 0 | 0 | 0 | 0 |
| Stalking (35-45-10-5) | 0 | 0 | 0 | 0 |
| Strangulation (35-42-2-9) | 0 | 0 | 0 | 0 |
| Unlawful Delivery of Confiscated Firearm (35-47-3-4) | 0 | 0 | 0 | 0 |
| Unlawful Use of Body Armor (35-47-5-13) | 0 | 0 | 0 | 0 |
| Unlawful Use of Stun Gun (35-47-8-5) | 0 | 0 | 0 | 0 |
| Vicarious Sexual Gratification (35-42-4-5) | 0 | 0 | 0 | 0 |
| Voluntary Manslaughter (35-42-1-3) | 0 | 0 | 0 | 0 |
| Sub-Total | 1 | 17 | 1 | 17 |
| 200 | _ | | _ | |
| LEVEL II | | | | |
| Assisting a Criminal (35-44-3-2) | 0 | 0 | 0 | 0 |
| Chinese Throwing Star (35-47-5-12) | 0 | 0 | 0 | 0 |
| Criminal Gang Activity (35-45-9-3) | 0 | 0 | 0 | 0 |
| Criminal Recklessness (35-42-2-2) | 0 | 0 | 0 | 0 |
| Dealing Anabolic Steroid (16-42-19-27) | 0 | 0 | 0 | 0 |
| Dealing in a Schedule I, II, or III Controlled | 0 | 1 | 0 | 1 |
| Substance (35-48-4-2) | | | | |
| Dealing in a Schedule IV Controlled Substance (35-48-4-3) | 0 | 0 | 0 | 0 |
| Dealing in a Schedule V Controlled Substance (35-48-4-4) | 0 | 0 | 0 | 0 |
| Dealing in a Substance Represented to be a | 0 | 0 | 0 | 0 |
| Controlled Substance (35-48-4-4.5) | | | | |
| Dealing in Cocaine or Narcotic Drug (35-48-4-1) | 0 | 0 | 0 | 0 |
| Dealing in Marijuana, Hash Oil, or Hashish (35-48-4-10) | 0 | 1 | 0 | 1 |
| Dealing Methamphetamine (35-48-4-1.1) | 0 | 0 | 0 | 0 |
| Delivery of Weapon to Intoxicated Person (35-47-4-1) | 0 | 0 | 0 | 0 |
| Escape/Failure to Return to Lawful Detention (35-44-3-5) | 0 | 1 | 0 | 1 |
| Interference with Custody (35-42-3-4) | 0 | 0 | 0 | 0 |
| Intimidation (35-45-2-1) | 0 | 2 | 0 | 2 |
| Knife with Automatic Blade (35-47-5-2) | 0 | 0 | 0 | 0 |
| Loan Sharking (35-45-7-2) | 0 | 0 | 0 | 0 |
| Maintaining a Common Nuisance (35-48-4-13) | 0 | 0 | 0 | 0 |
| Manufacture, Distribution, Possession of a Substance | 0 | 0 | 0 | 0 |
| Represented to be a Controlled Substance (35-48-4-4.6) | | | | |
| Neglect of a Dependent (35-46-1-4) | 0 | 0 | 0 | 0 |
| Possession of a Controlled Substance (35-48-4-7) | 1 | 1 | 1 | 1 |
| Possession of a Knife on School Property (35-47-5-2.5) | 0 | 0 | 0 | 0 |
| Poss precursors w/intent to manufacture etc. (35-48-4-14.5) | 0 | 0 | 0 | 0 |
| Promoting Prostitution (35-45-4-4) | 0 | 0 | 0 | 0 |
| Purchase, Possession or Sale of Stun Gun (35-47-8-5) | 0 | 0 | 0 | 0 |
| Resisting Law Enforcement (35-44-3-3) | 0 | 0 | 0 | 0 |
| Rioting with a Deadly Weapon (35-45-1-2) | 0 | 0 | 0 | 0 |
| Sale, Possession, Use of Legend Drug (16-42-19-27) | 0 | 0 | 0 | 0 |
| Sexual Misconduct with a Minor (35-42-4-9) | 0 | 0 | 0 | 0 |
| Stalking (35-45-10-5) Trafficking with an Impact (25-44-2-0) | 0 | 0 | 0 | 0 |
| Trafficking with an Inmate (35-44-3-9) | 0 | 0 | 0 | 0 |
| Use of Stun Gun in Commission of a Crime (35-47-8-5) | | _ | 0 | |
| Sub-Total | 1 | 6 | 1 | 6 |

THE NUMBER OF JUVENILES

| | This Month | | This Calendar Year | | |
|---|------------|------|--------------------|------|--|
| LEVEL III | Female | Male | Female | Male | |
| Accident/Failure to Stop (9-26-1-8) | 0 | 0 | 0 | 0 | |
| Accident, Property Damage with Injury (9-26-1-8) | 0 | 0 | 0 | 0 | |
| Altering or Damaging Computer (35-43-1-4) | 0 | 0 | 0 | 0 | |
| Auto Theft, Receiving Stolen Parts (35-43-4-2.5) | 1 | 1 | 1 | 1 | |
| Battery (35-42-2-1) | 2 | 3 | 2 | 3 | |
| Bribery (35-44-1-1) | 0 | 0 | 0 | 0 | |
| Burglary (35-43-2-1) | 0 | 11 | 0 | 11 | |
| Check Deception (35-43-5-5) | 0 | 0 | 0 | 0 | |
| Check Fraud (35-43-5-12) | 0 | 0 | 0 | 0 | |
| Child Exploitation (35-42-4-4) | 0 | 0 | 0 | 0 | |
| Controlled Substance Registration (35-48-4-14) | 0 | 0 | 0 | 0 | |
| Conversion (35-43-4-3) | 0 | 2 | 0 | 2 | |
| Criminal Mischief (35-43-1-2) | 0 | 2 | 0 | 2 | |
| Criminal Recklessness (35-42-2-2) | 0 | 0 | 0 | 0 | |
| Criminal Trespass (35-43-2-2) | 0 | 0 | 0 | 0 | |
| Dealing in Altered Property (35-43-4-2.3) | 0 | 0 | 0 | 0 | |
| Dealing in Marijuana, Hash Oil, or Hashish (35-48-4-10) | 0 | 0 | 0 | 0 | |
| Dealing in Paraphernalia (35-48-4-8.5) | 0 | 0 | 0 | 0 | |
| Distribution of Material Harmful to Minor (35-49-3-3) | 0 | 0 | 0 | 0 | |
| Escape/Failure to Return to Lawful Detention (35-44-3-5) | 0 | 0 | 0 | 0 | |
| Failure to Appear (35-44-3-6) | 0 | 0 | 0 | 0 | |
| False Reporting (35-44-2-2) | 0 | 0 | 0 | 0 | |
| Forgery (35-43-5-2) | 0 | 0 | 0 | 0 | |
| Fraud (35-43-5-4) | 0 | 0 | 0 | 0 | |
| Fraud on Financial Institution (35-45-5-8) | 0 | 0 | 0 | 0 | |
| Home Improvement Fraud (35-43-6-13) | 0 | 0 | 0 | 0 | |
| Identity Deception (35-43-5-3.5) | 0 | 0 | 0 | 0 | |
| Interference with Custody (35-42-3-4) | 0 | 0 | 0 | 0 | |
| Interference with Reporting Crime (35-45-2-5) | 0 | 0 | 0 | 0 | |
| Invasion of Privacy (35-46-1-15.1) | 0 | 0 | 0 | 0 | |
| Manufacture of Paraphernalia (35-48-4-8.1) | 0 | 0 | 0 | 0 | |
| Nonsupport of Child (35-46-1-5) | 0 | 0 | 0 | 0 | |
| Nonsupport of Spouse (35-46-1-6) | 0 | 0 | 0 | 0 | |
| Obscene Performance (35-49-3-1) | 0 | 0 | 0 | 0 | |
| Obstructing Fireman (35-44-3-8) | 0 | 0 | 0 | 0 | |
| Obstructing Traffic (35-42-2-4) | 0 | 0 | 0 | 0 | |
| Obstruction of Justice (35-44-3-4) | 0 | 0 | 0 | 0 | |
| Operating Vehicle After Lifetime Forfeiture (9-30-10-17) | 0 | 0 | 0 | 0 | |
| Operating Vehicle While Intoxicated (9-30-5-4) | 0 | 0 | 0 | 0 | |
| Operating Vehicle While Intoxicated with Prior (9-30-5-3) | 0 | 0 | 0 | 0 | |

LEVEL III (Cont.)

THE NUMBER OF JUVENILES

| | This Month | | This Calendar Year | | |
|--|------------|------|--------------------|------|--|
| | Female | Male | Female | Male | |
| Patronizing a Prostitute (35-45-4-3) | 0 | 0 | 0 | 0 | |
| Perjury (35-44-2-1) | 0 | 0 | 0 | 0 | |
| Possession of Cocaine or Narcotic Drug (35-48-4-6) | 0 | 0 | 0 | 0 | |
| Possession of Marijuana, Hash Oil, or Hashish (35-48-4-11) | 0 | 0 | 0 | 0 | |
| Possession of Methamphetamine (35-48-4-6.1) | 0 | 0 | 0 | 0 | |
| Possession of Paraphernalia (35-48-4-8.3) | 0 | 0 | 0 | 0 | |
| Possession/Use of Legend Drug (16-42-19-13) | 0 | 0 | 0 | 0 | |
| Professional Gambling (35-45-5-3) | 0 | 0 | 0 | 0 | |
| Profiting from Adoption (35-46-1-9) | 0 | 0 | 0 | 0 | |
| Promoting Professional Gambling (35-45-5-4) | 0 | 0 | 0 | 0 | |
| Promoting Prostitution (35-45-4-4) | 0 | 0 | 0 | 0 | |
| Prostitution (35-45-4-2) | 0 | 0 | 0 | 0 | |
| Public Indecency (35-45-4-1) | 0 | 0 | 0 | 0 | |
| Public Nudity (35-45-4-1.5) | 0 | 0 | 0 | 0 | |
| Receiving Stolen Property (35-43-4-2) | 0 | 2 | 0 | 2 | |
| Residential Entry (35-43-2-1.5) | 0 | 0 | 0 | 0 | |
| Resisting Law Enforcement (35-44-3-3) | 1 | 1 | 1 | 1 | |
| Rioting (35-45-1-2) | 0 | 0 | 0 | 0 | |
| Sale, Possession, Use of Legend Drug (16-42-19-27) | 0 | 0 | 0 | 0 | |
| Selling, Distributing, Exhibiting Obscene Material (35-49-3-1) | 0 | 0 | 0 | 0 | |
| Stalking (35-45-10-5) | 0 | 0 | 0 | 0 | |
| Theft (35-43-4-2) | 2 | 12 | 2 | 12 | |
| Trafficking with an Inmate (35-44-3-9) | 0 | 0 | 0 | 0 | |
| Unauthorized Possession of Prescription Form (35-48-4-14) | 0 | 0 | 0 | 0 | |
| Voyeurism (35-45-4-5) | 0 | 0 | 0 | 0 | |
| Welfare Fraud (35-43-5-7) | 0 | 0 | 0 | 0 | |
| Sub-Total | 6 | 34 | 6 | 34 | |
| | | | | | |
| LEVEL IV | | | | | |
| Absence From Home Detention (35-38-2.5-10) | 0 | 0 | 0 | 0 | |
| Accident/Failure to Stop (9-26-1-8) | 0 | 0 | 0 | 0 | |
| Assisting a Criminal (35-44-3-2) | 0 | 0 | 0 | 0 | |
| Check Deception (35-43-5-5) | 0 | 0 | 0 | 0 | |
| Common Nuisance (35-48-4-13) | 0 | 0 | 0 | 0 | |
| Computer Trespassing (35-43-2-3) | 0 | 0 | 0 | 0 | |
| Counterfeiting a Driver's License (9-24-18-7) | 0 | 0 | 0 | 0 | |
| Counterfeiting Auto Registration (9-18-2-42) | 0 | 0 | 0 | 0 | |
| Curfew Violation (31-37-2-5) | 0 | 0 | 0 | 0 | |
| Deception (35-43-5-3) | 0 | 0 | 0 | 0 | |
| Disorderly Conduct (35-45-1-3) | 0 | 1 | 0 | 1 | |
| Dissemination of Material Harmful to Minor (35-49-3-3) | 0 | 0 | 0 | 0 | |
| Driving with Suspended License (9-24-19-2) | 0 | 0 | 0 | 0 | |
| Exploitation of Dependent/Endangered Adult (35-46-1-12) | 0 | 0 | 0 | 0 | |
| Failure to Appear (35-44-3-6) | 0 | 0 | 0 | 0 | |
| Failure to Disclose Recruitment (35-46-4-4) | 0 | 0 | 0 | 0 | |
| Failure to Respond to Summons (35-44-3-6.5) | 0 | 0 | 0 | 0 | |
| False Auto Registration (9-18-2-44) | 0 | 0 | 0 | 0 | |
| False Informing (35-44-2-2) | 0 | 0 | 0 | 0 | |
| Flag Desecration (35-45-1-4) | 0 | 0 | 0 | 0 | |
| | | | | | |

THE NUMBER OF JUVENILES

| | This Month | | This Calendar Year | |
|--|------------|------|--------------------|------|
| | Female | Male | Female | Male |
| Glue Sniffing (35-46-6-2) | 0 | 0 | 0 | 0 |
| Habitual Disobedience of Parent, Guardian, or | 0 | 0 | 0 | 0 |
| Custodian (Incorrigible) (31-37-2-4) | | | | |
| Harassment (35-45-2-2) | 0 | 0 | 0 | 0 |
| Home Improvement Fraud (35-43-6-12) | 0 | 0 | 0 | 0 |
| Illegal Consumption of Alcohol (7.1-5-7-7) | 0 | 0 | 0 | 0 |
| Illegal Possession of Alcohol (7.1-5-7-7) | 0 | 0 | 0 | 0 |
| Impairment of ID Number (35-43-7-4) | 0 | 0 | 0 | 0 |
| Interference with Custody (35-42-3-4) | 0 | 0 | 0 | 0 |
| Interfering with Law Enforcement Animal (35-46-3-11) | 0 | 0 | 0 | 0 |
| Invasion of Privacy (35-46-1-15.1) | 0 | 0 | 0 | 0 |
| Leaving Home w/o Permission of Parent, Guardian or | 0 | 0 | 0 | 0 |
| Custodian (Runaway) (31-37-2-2) | | | | |
| Nitrous Oxide Distribution (35-46-6-3) | 0 | 0 | 0 | 0 |
| Obscene Performance (35-49-3-1) | 0 | 0 | 0 | 0 |
| Obstructing Medical Emergency (35-44-3-8.5) | 0 | 0 | 0 | 0 |
| Obstructing Traffic (35-42-2-4) | 0 | 0 | 0 | 0 |
| Operating Vehicle While Intoxicated (9-30-5-2) | 0 | 0 | 0 | 0 |
| Operating Vehicle While Intoxicated/Cntrld Sub (9-30-5-1) | 0 | 0 | 0 | 0 |
| Operating Vehicle w/o License (9-24-18-1) | 0 | 0 | 0 | 0 |
| Operating Vehicle w/o Proof of Financial (9-25-8-2) | 0 | 0 | 0 | 0 |
| Operating Vehicle w/o Registration/Plates (9-18-2-43) | 0 | 0 | 0 | 0 |
| Possession of Marijuana, Hash Oil, or Hashish (35-48-4-11) | 0 | 5 | 0 | 5 |
| Possession of Paraphernalia (35-48-4-8.3) | 1 | 0 | 1 | 0 |
| Possession of Substance Represented to be a | 0 | 0 | 0 | 0 |
| Controlled Substance (35-48-4-4.6) | | | | |
| Possession, Purchase, Accepting Tobacco (35-46-1-10.5) | 0 | 0 | 0 | 0 |
| Probation Violation | 1 | 0 | 1 | 0 |
| Public Intoxication (7.1-5-1-3) | 0 | 0 | 0 | 0 |
| Receiving Unidentified Property (35-43-7-5) | 0 | 0 | 0 | 0 |
| Reckless Driving (9-21-8-52) | 0 | 0 | 0 | 0 |
| Refusal to Aid Officer (35-44-3-7) | 0 | 0 | 0 | 0 |
| Selling, Distributing, Exhibiting Obscene Material (35-49-3-1) | 0 | 0 | 0 | 0 |
| Torture, Kill, Mutilate an Animal (35-46-3-12) | 0 | 0 | 0 | 0 |
| Unauthorized Possession of Prescription (35-48-4-14) | 0 | 0 | 0 | 0 |
| Unlawful Entry of Motor Vehicle (35-43-4-2.7) | 0 | 0 | 0 | 0 |
| Unlawful Gambling (35-45-5-2) | 0 | 0 | 0 | 0 |
| Unlawful Use of Railroad Right of Way (8-3-15-3) | 0 | 0 | 0 | 0 |
| Vending Machine Vandalism (35-43-4-7) | 0 | 0 | 0 | 0 |
| Violation of Compulsory School | 0 | 0 | 0 | 0 |
| Attendance Law (Truancy) (31-37-2-3) | · · | Ü | Ŭ | Ü |
| Violation Home Detention | 0 | 0 | 0 | 0 |
| Violation Suspended Commitment to DOC | 0 | 0 | 0 | 0 |
| Voyeurism (35-45-4-5) | 0 | 0 | 0 | 0 |
| Welfare Fraud (35-45-5-7) | 0 | 0 | 0 | 0 |
| NO SENTENCE DATA | 0 | 0 | 0 | 0 |
| Sub-Total | | 6 | 2 | 6 |
| Enh Tata) | | | | |

Source: SAS - mnthadm4.mso

10

63

63

GRAND TOTAL NUMBER OF JUVENILES 10

Indiana Department of Correction
Table 18
Juvenile Female New Commitments

| Month January | 2010 16 | 2011 15 | 2012 10 | 2013 18 | 2014 10 |
|------------------|-------------------|----------------|-------------------|-------------------|-------------------|
| February | 22 | 15 | 13 | 13 | |
| March | 18 | 18 | 15 | 11 | |
| April | 13 | 10 | 12 | 13 | |
| May | 13 | 9 | 14 | 13 | |
| June | 9 | 23 | 9 | 13 | |
| July | 11 | 10 | 12 | 20 | |
| August | 5 | 11 | 16 | 23 | |
| September | 13 | 5 | 8 | 6 | |
| October | 13 | 12 | 18 | 10 | |
| November | 13 | 14 | 7 | 5 | |
| December | <u>7</u> | <u>9</u> | <u>7</u> | <u>12</u> | |
| TOTALS | 153 | 151 | 141 | 157 | 10 |

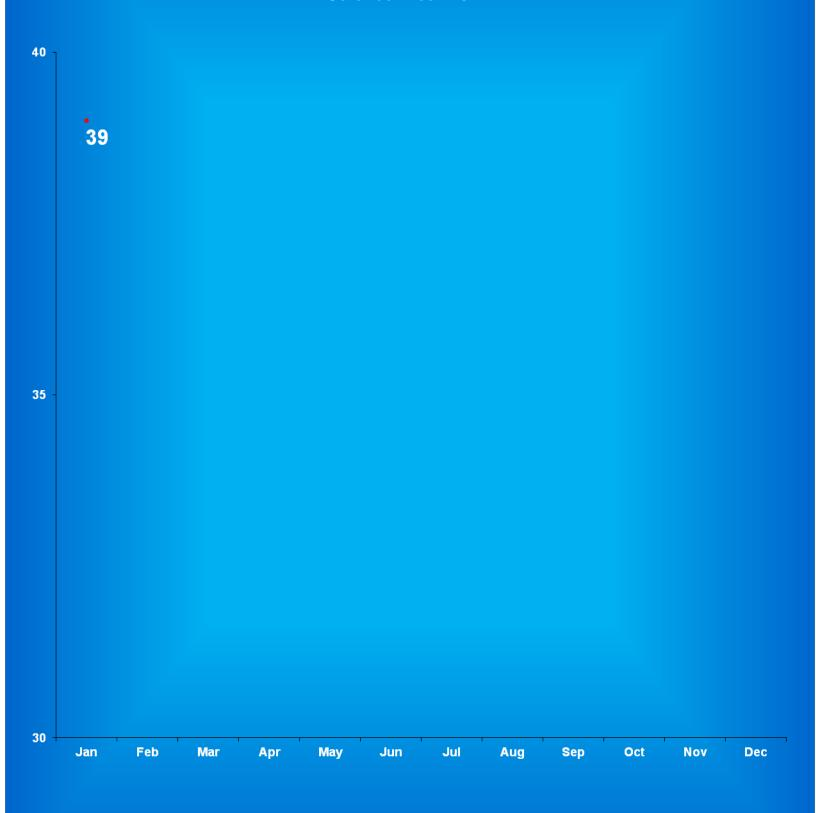
Source:

SAS - mnthadm4.pgm

Indiana Department of Correction

Graph G

Average Daily Juvenile Female Offender Populations
Calendar Year 2014



Indiana Department of Correction Table 19 Juvenile Male New Commitments

| Month January | 2010 88 | 2011 69 | 2012 63 | 2013 76 | 2014 58 |
|------------------|-------------------|----------------|----------------|----------------|------------|
| February | 71 | 62 | 71 | 45 | |
| March | 77 | 90 | 75 | 82 | |
| April | 60 | 72 | 56 | 47 | |
| May | 71 | 64 | 69 | 74 | |
| June | 67 | 64 | 77 | 45 | |
| July | 53 | 71 | 48 | 68 | |
| August | 74 | 94 | 90 | 44 | |
| September | 61 | 58 | 66 | 31 | |
| October | 73 | 65 | 85 | 74 | |
| November | 85 | 81 | 47 | 59 | |
| December | <u>75</u> | <u>52</u> | <u>44</u> | <u>40</u> | |
| TOTALS | 855 | 842 | 791 | 685 | 58 |

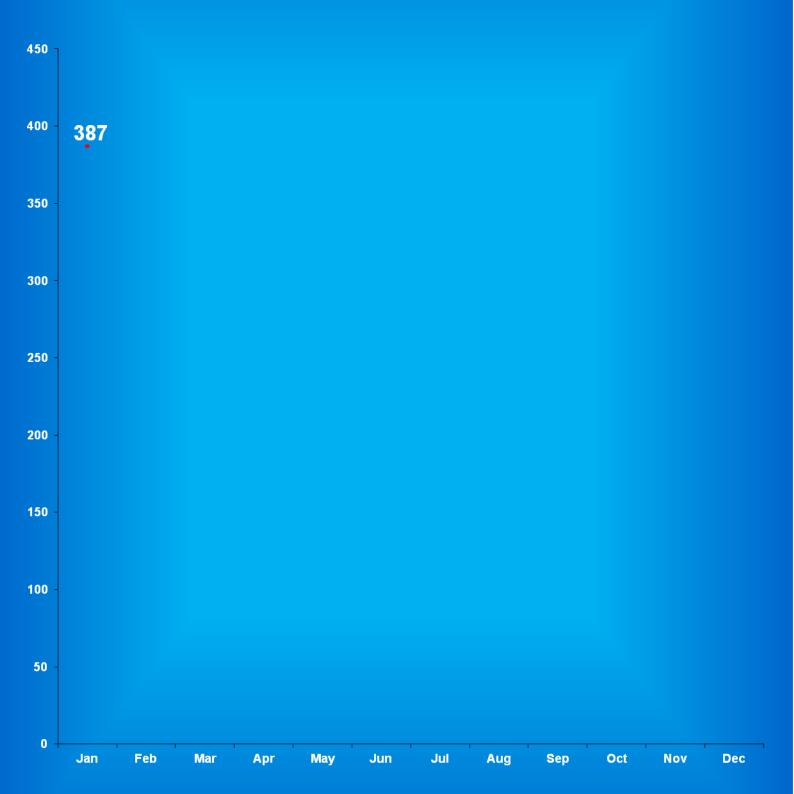
Source:

SAS - mnthadm4.pgm

Indiana Department of Correction

Graph H

Average Daily Juvenile Male Offender Populations Calendar Year 2014



Indiana Department of Correction Indiana Government Center South, Room E334 302 W. Washington Street Indianapolis, IN 46204

Prepared by: Sarah Schelle, Research Analyst (317) 232-2249 sschelle@idoc.IN.gov

This report and previous reports may be found at:

http://www.in.gov/idoc/2376.htm





The Indiana Department of Correction advances public safety and successful re-entry through dynamic supervision, programming, and partnerships.