

# Indiana Horse Racing Commission





Photos Courtesy of Dean Gillette

www.IN.gov/hrc



# able Of Contents

Indiana Racetracks & OTBs	3
Commissioners and Senior Staff	4
Commission Race Track Staff	4
Live Racing at Tracks	5
Simulcast Handle	5
Total In-State Handle	6
Distribution of the Wagering Dollar	7
State Revenues	7
Occupational Licensing	8
Equine and Human Drug Testing	9
Competitive Status Comparison - Standardbred	10
Competitive Status Comparison - Thoroughbred	11
Competitive Status Comparison - Quarter Horse	12
Breed Development Programs, Awards and Revenues	13
Breed Development Committees	13
Racino Slot Revenue Allocation	14
2015 Live Racing Calendar	15

# Indiana Racetracks & OTBs



a Centaur Gaming Destination

#### **Mailing Address**

4500 Dan Patch Circle, Anderson, Indiana 46013 Telephone: 765-642-RACE (7223) Fax: 765-683-2599

#### **Meet Period**

March 27 - November 14, 2015 (160 Standardbred race days)

#### **Track Stats**

Grandstand Seating Capacity: 1,750
Barn Area Stall Space: 980
Length of Track: 7/8 mile, Width: 90 feet

#### **Off Track Betting Parlor Locations**

**Ft Wayne OTB** - 1820 West Washington Center Rd, Ft. Wayne, IN 260-490-9006 **Winner's Circle OTB** - 20 N Pennsylvania St. Ste 2, Indianapolis, IN 317-656-7223 \***Merrillville OTB** - 7610 Broadway St., Merrillville, IN 219-755-0000



#### — A CENTAUR GAMING DESTINATION —

#### Mailing Address

4200 N Michigan Road, Shelbyville, Indiana 46176 Telephone: 317-421-0000 Fax: 317-421-0100

#### **Meet Period**

April 21 - October 31, 2015 120 race days (mixed meet) (114 Thoroughbred & Quarter Horse days; 6 Quarter Horse-Only days)

#### **Track Stats**

Grandstand Seating Capacity: 800
Barn Area Stall Space: 948
Length of Track: 1 mile, Width: 80 feet
7 furlong turf course, Width: 98 feet

#### **Off Track Betting Parlor Locations**

Clarksville OTB - 650 Eastern Blvd., Clarksville, IN 47129 812-473-8910

<sup>\*</sup>The Merrillville OTB location ceased operations March 15, 2015

# **Indiana Horse Racing Commission**

# Commissioners



Tom Weatherwax Chairman

Thomas Weatherwax	Chairman
Greg Schenkel	Vice Chairman
George Pillow	Member
Susie Lightle	Member
Bill McCarty	Member

#### Commission Senior Staff

Joe Gorajec	Executive Director
Deena Pitman	Assistant Executive Director
Lea Ellingwood	General Counsel
Wendi Samuelson-Dull	Controller
Terry Richwine	Director of Security
Holly Newell	Deputy General Counsel
Jessica Barnes	Director of Racing & Breed Development

# Coordinating Support Staff

Rachel Klotz	. Standardbred Breed Development Coordinator
Tabitha Saltzman	. TB and QH Breed Development Coordinator
Frankie Edmonds	. Standardbred Breed Developmnet Clerk
Debria Brown	. Administrative Assistant
Dawn Martin	. Indiana Grand Test Barn Administrator
Karen Rash	. Hoosier Park Test Barn Administrator

# Race Track Staff

Mike McKinley	Investigator
	Investigator
Toni Sperle	Investigator
Abi Meister	Licensing Supervisor
Erin Hardebeck	Indiana Downs Licensing Manager

#### Standardbred Judges

Mike Hall	Presiding Judge
	Associate Judge
Dave Magee	Associate Judge

#### **Commission Veterinarians**

Angie Yates, DVM Anthony Dalessandro, DVM Rick Lyons, DVM Brittany Hall, DVM

#### Veterinary Technicians

Stephanie Adams, RVT Yvonne Stephens, RVT
Abigail Whitaker, RVT

#### **Thoroughbred Stewards**

Stanley Bowker....Sr. State Steward Tim Day....... Associate Steward William Troilo... Associate Steward

#### **Laboratory Technicians**

Lou Ann Barnett Janet Curran Bobbi Hazelbaker

#### **Racing Inspectors**

Karla Vaughn Shelley McCracken-Rania

# Live Racing at Tracks

Live Ha	ndle		
Hoosier Park Standardbred	Number of Dates Total Handle Average Daily	160 \$3,665,833 \$22,911	
Indiana Grand Thoroughbred	Number of Dates Total Handle Average Daily	113 \$3,444,169 \$30,479	
Indiana Grand Quarter Horse	Number of Races Total Handle Average Per-Race	210 \$619,806 \$2,951	
Total Live Handle: \$7,729,798			

# Simulcast Handle

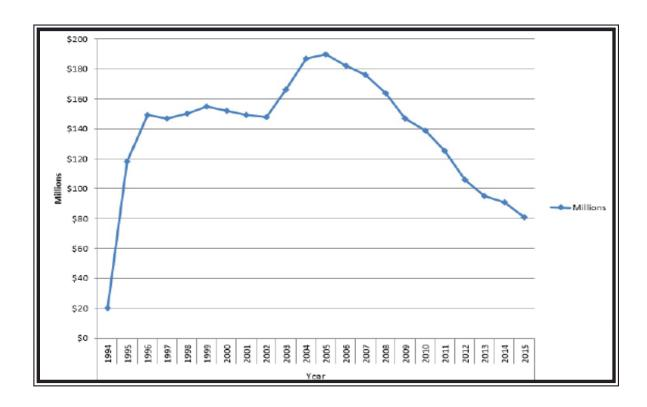
Export H	landle (1)	Average I Export Ha	
	Total		Total
Standardbred	\$76,357,097	Standardbred	\$477,232
Thoroughbred	\$105,096,662	Thoroughbred	\$930,059
Quarter Horse	\$13,679,797	Quarter Horse*	\$65,142
Total Simulcast Handle	\$195,133,556	* Quarter Horse handle is per race basis, not daily.	calculated on a

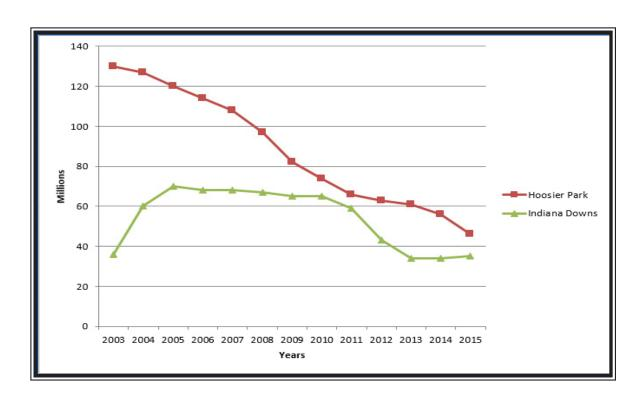
#### **In-State Handle (2)**

	Hoosier	Indiana	Total
Standardbred	\$8,799,090	\$4,763,423	\$13,562,513
TB/QH	\$33,196,681	\$26,344,328	\$59,541,009
Total In-State	\$41,995,771	\$31,107,751	\$73,103,522

- (1) Hoosier Park wagered \$994,085 on Indiana Grand's Thoroughbred and Quarter Horse simulcast signal. Indiana Grand wagered \$750,015 on Hoosier Park's Standardbred simulcast signal. These handle numbers are included in the "Export Handle" above by source of signal and in "In-State Handle" by location of wager.
- Handle at Indiana OTB's on racing originating in-state is accounted for in "In-State Handle" source of wager (i.e. Hooiser Park's OTB handle on Hoosier Park's live racing is attributed to Hoosier Park).

# Total In-State Handle

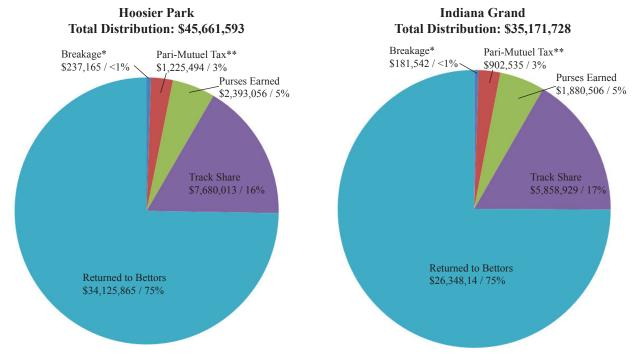




(Handle - money wagered by the betting public on pari-mutuel races.)

# Distribution of the Wagering Dollar

The following is a breakdown of the distribution of all monies wagered at both Hoosier Park and Indiana Grand and their satellite facilities:



<sup>\*</sup>Pari-Mutuel Tax - includes satellite facility tax.

\*Breakage - the difference in the rounding off of pari-mutuel payoffs.

# State Revenues

The following revenue is collected in accordance with pari-mutuel statute IC 4-31, and is directed to the general fund unless otherwise noted:

Hoosier Park	
Pari-Mutual Tax	\$1,069,363
Track Reimbursement for Officials	\$304,132
Occupational Liceanse Fees	\$107,663
Satellite Facility Tax* (1/2 on OTB Handle)	\$156,131
Fines and Civil Penalties Paid	\$44,270
Track Permit and License Fees	\$8,000
Total	\$1,688,559

\*50% to livestock industry promotion and development fund and 50% to State Fair Commission

# Pari-Mutual Tax \$802,985 Track Reimbursement for Officials \$246,243 Occupational Liceanse Fees \$190,154 Satellite Facility Tax\* (1/2 on OTB Handle) \$99,550 Fines and Civil Penalties Paid \$34,080 Track Permit and License Fees \$7,000 Total \$1,379,012

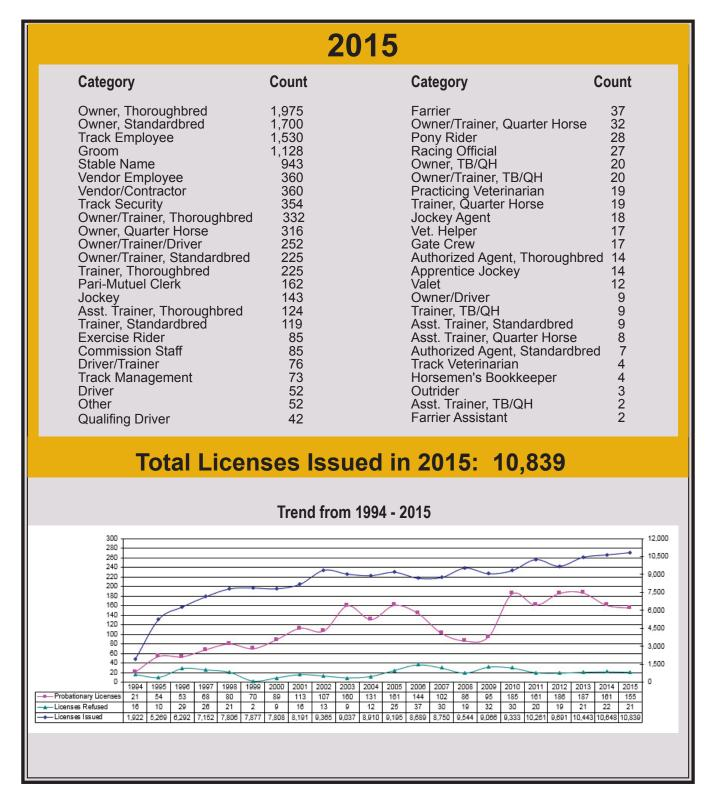
#### Total State Revenue \$ 3,067,571

The direct revenue received by the State of Indiana exceeded the cost of regulation. Indiana Horse Racing Commission operating expenditures for calendar year 2015 were \$1,539,777.

# Occupational Licensing

Pursuant to IC 4-31-6 and 71 IAC 5-1-1, all persons participating in pari-mutuel racing under the jurisdiction of the Commission are required to be licensed. The licensing process is the backbone of the Commission's regulatory efforts. Each prospective licensee is fingerprinted.

The Federal Bureau of Investigation (FBI) provides the Commission with criminal histories of all applicants. The Commission may refuse or deny the application for licensure of any person whose criminal or racing violation record is contrary to the public's best interest.



# **Equine Drug Testing**

Pari-mutuel horse racing can succeed as a legitimate major league sport only if its races are perceived by the wagering public to be honest, competitive contests, free from manipulation by man or drugs. The Commission's drug detection program is one of the nation's most comprehensive and its laboratory, one of the most respected in the racing industry.

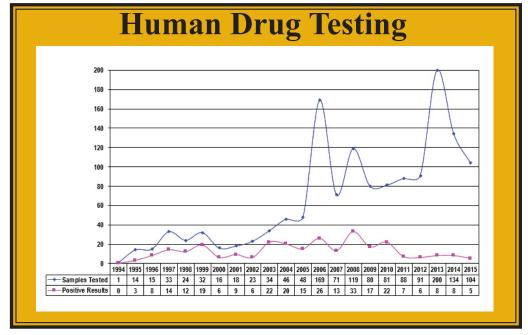
Truesdail Laboratory in Tustin, California, served as the primary testing laboratory for the Indiana Horse Racing Com-

Breed	Race Dates	Urine	Blood	Positive Tests
Standardbred	160	2,554	2,935	22
Thoroughbred/QH	113	1,714	1,794	19
Total	273	4,268	4,729	41

mission until May 13, 2015, at which time Industrial Laboratory in Denver, Colorado, took over as the Commission's primary laboratory. For each positive test, the offending horse was disqualified and placed last. In accordance with the pari-mutuel statute, all purse money earned is ordered returned and redistributed.

The following table represents a further breakdown, by breed, of the name and types of drugs reported by the laboratory.

	ber of				53.00	
SB	ТВ	QH	ARCI Drug Classification	Drug Type	Drug Class	Penalty Class
	1		Ritalinic Acid	stimulant	1	Α
	1		*Levamisole/Pemoline	anthelmintic-dewormer/stimulant	2	В
1			Albuterol	bronchodilator	3	В
3	2		Colbalt	n/a	3	В
		1	Clenbuterol	bronchodilator	3	В
1			Gabapentin	analgesic	3	В
	1		Terbutaline	bronchodilator	3	В
1	2		Xylazine	muscle relaxant	3	В
8	2	1	Dexamethasone	corticosteroid	4	С
	3		Bute (overage)	non-steroidal anti-inflammatory	4	С
1			Flunixin	non-steroidal anti-inflammatory	4	C
1			Isoflupredone	corticosteroid	4	С
2			Methylprednisolone	corticosteroid	4	С
1			Betamethasone	corticosteroid	4	С
1	1		Methocarbamol	muscle relaxant	4	С
1			Prednisolone	corticosteroid	4	С
	1		Triamcinolone Acetonide	corticosteroid	4	С
1	3		Omeprazole sulfide	antacid	5	D
22	17	2	*over the counter dewormer ingredient			



# Competitive Status

The competitive status of Indiana's horse racing industry can best be determined by comparing purses offered by Indiana tracks with tracks racing the same breed in adjacent states. The average daily purse distribution is the best indicator, followed by the track's total purse distribution. The average daily purse distribution is a better indicator because a track's total purse offerings can be diluted by an over abundance of race dates which can lead to inferior or low quality racing.

#### Comparison of Indiana with its Neighboring States

# **Standardbred Racing**

Indiana's Standardbred industry is a regional powerhouse. As shown below, in 2015 Hoosier Park ranked #1 among tracks in surrounding states in total purse distribution, and #2 in average daily purse distribution. Nationally, Hoosier Park is an elite track – ranking 5th in daily average purses and total purse distribution.

#### **Average Daily Purse Distribution Total Purse Money** 1. The Red Mile, KY (32)\* \$ 243,219 1. Hoosier Park, IN (160) \$27,976,180 2. Hoosier Park, IN (160) \$ 174,581 2. Northfield Park, OH (215) \$20,748,790 3. Scioto Downs, OH (95) \$ 165,373 3. Scioto Downs, OH (95) \$15,710,404 4. Northfield Park, OH (215) 96,506 4. Miami Valley Raceway, OH (89) \$ 8,367,079 5. Miami Valley Raceway, OH (89) \$ 94,012 5. The Red Mile, KY (32)\* \$ 7,782,998 6. Balmoral Park, IL (95) \$ 80,958 6. Balmoral Park, IL (95) \$ 7,690,977 7. Hollywood Gaming Dayton, OH (74) \$ 70,931 7. Hollywood Gaming Dayton, OH (74) \$ 5,248,917 8. Maywood Park, IL (74) \$ 42,022 8. Maywood Park, IL (74) \$ 3,109,658 9. Players Bluegrass Downs, KY (15) 13,021 9. Players Bluegrass Downs, KY (15) 195,322 10. Thunder Ridge Racing, KY (21) 8,942 10. Thunder Ridge Racing, KY (21) 187,790 Source: United States Trotting Association (USTA) \* Grand Circuit included The number of race days at each track are indicated in parentheses. Notes:

Race meets with fewer than 15 race dates are not included.

<sup>2015</sup> Indiana Horse Racing Commission Annual Report

# Competitive Status

# **Thoroughbred Racing**

#### Comparison of Indiana with its Neighboring States

Indiana's Thoroughbred industry is well respected, regionally. Indiana Grand is ranked #3 – behind only the prestigious Keeneland Race Course and Churchill Downs.

Average Daily Purse Distribution			Total Purse Money			
1. Keeneland, KY (35)	\$	1,329,884	1. Keenland, KY (35)	\$46,545,940		
2. Churchill Downs, KY (70)	\$	486,938	2. Churchill Downs, KY (70)	\$34,085,660		
3. Indiana Grand, IN (114)	\$	226,297	3. Indiana Grand, IN (114)	\$25,797,910		
4. Arlington Park, IL (77)	\$	174,984	4. Thistle Down, OH (100)	\$15,729,300		
5. Ellis Park, KY (31)	\$	159,064	5. Arlington Park, IL (77)	\$13,473,768		
6. Thistle Down, OH (100)	\$	157,293	6. Hawthorne, IL (82)	\$11,351,670		
7. Hawthorne, IL (82)	\$	138,435	7. Turfway Park, KY (52)	\$ 6,530,160		
8. Turfway Park, KY (52)	\$	125,580	8. Belterra Park, OH (93)	\$ 6,314,607		
9. Mahoning Valley, OH (100)	\$	99,805	9. Ellis Park, KY (31)	\$ 4,930,984		
0. Belterra Park, OH (93)	\$	67,899	10. Fairmount Park, IL (52)	\$ 2,846,792		
1. Hazel Park, MI (30)	\$	70,416	11. Hazel Park, MI (30)	\$ 2,112,480		

Notes: The number of race days at each track are indicated in parentheses.

Race meets with fewer than 15 race dates are not included.

# Yearlings Sold at Public Auction in 2015

State Bred	Horses Sold	Average Price	Total
Kentucky	3,714	\$92,027	\$341,788,135
Indiana	49	\$19,447	\$952,900
Ohio	84	\$25,180	\$2,115,100
Illinois	33	\$24,415	\$805,700
Michigan	0	\$0	\$0
	Source:	The Jockey Club	

# Competitive Status

# **Quarter Horse Racing**

#### Comparison of Indiana Nationally

Indiana's Quarter Horse racing industry is unique in both its size and location. Indiana Grand averages slightly under 200 races per year, which makes its Quarter Horse racing program relatively small. But it offers one of the most lucrative stakes and overnight purse programs in the country, which is why Indiana racing remains in the top 10. There are few racing opportunities in the Midwest, as Quarter Horse racing in the United States is concentrated primarily in the West and Southwest. Consequently, the comparisons made below are with all U.S. tracks.

Average Daily Purse Distr	ibution	Total Purse Money			
1. Ruidoso Downs, NM (64)	\$216,546	1. Los Alimitos R.C. (CA) (832)	\$15,766,409		
<ol> <li>Zia Park, NM (56)</li> <li>Los Alimintos R.C. (CA) (149)</li> </ol>	\$131,533 \$105,814	<ol> <li>Ruidoso Downs, NM (433)</li> <li>Remington Park, OK (483)</li> </ol>	\$13,858,963 \$13,613,063		
4. The Downs Albuquerque, NM (53)	\$83,332	4. Delta Downs, LA (470)	\$10,347,797		
5. Remington Park, OK (51)	\$27,875	5. Zia Park, NM (267)	\$ 7,365,841		
6. Sunland Park, NM (64)	\$23,661	6. Sunland Park, NM (249)	\$ 5,958,733		
7. Fair Grounds, LA (11)	\$22,982	7. Evangeline Downs, LA (409)	\$ 5,714,109		
8. Delta Downs, LA (46)	\$22,018	8. Indiana Grand, IN (209)	\$ 4,512,955		
9. Indiana Grand, IN (111)	\$21,441	9. Prairie Meadows, IA (218)	\$ 3,590,106		
10. Prairie Meadows, IA (26)	\$19,149	10. Lousiana Downs, LA (327)	\$ 3,445,335		
		Source: American Quarter Horse	Association (AQHA)		

Notes: Horsemen's contributions are not included.

Tracks with fewer than 100 races are not included.

The number of races at each track are indicated in parentheses in the right box.

# **Breed Development**

#### **Overview**

Pursuant to IC 4-31-11, breed development funds have been established to promote the breeding of horses while stimulating the agri-business sector of the state's economy.

Historically, breed development funds have consisted of breakage (the difference in the rounding off of pari-mutuel payoffs), outs (all uncashed tickets), and riverboat admissions tax allocation. This same funding mechanism has been in place until racinos opened at Indiana's two racetracks in June 2008.

At this time, riverboat allocation was replaced by an allocation from slot machine wagering at racinos in accordance with 71 IAC 4-35-7-12.

By visiting the commission website (www.in.gov/hrc), information can be obtained regarding eligibility requirements for racing awards such as those described in the charts below. There are detailed instructions on how to register a foal/horse, what applications to use and what type of deadlines apply.

#### **2015 Breed Development Committee Members**

# Standardbred Breed Development Advisory Committee

Michael Christner, Chair Don Eash Scott Snyder

#### **Standardbred Advisory Board**

Dwayne Rhule, Chair

Tim Graber Pam Cross Byron Hooley Faron Parr Jessica Barnes, ExOfficio Member Thoroughbred Breed Development Advisory Committee

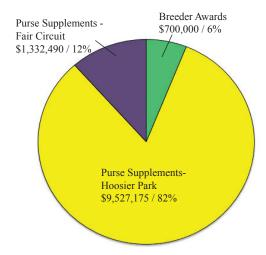
Wendy Brown, Chair Steve Stults Paul Tinkle

#### Quarter Horse Breed Development Advisory Committee

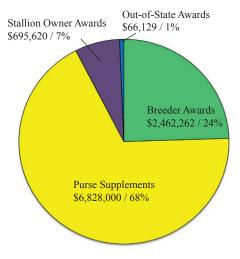
Mike Gross, Chair Randy Thompson

#### 2015 Award / Purse Distributions

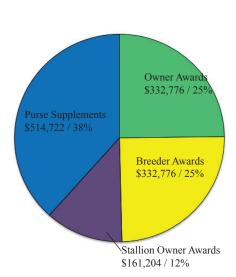
# Standardbred Awards / Purses Total Distributed: \$11,559,665



# Thoroughbred Awards / Purses Total Distributed: \$10,052,011



# Quarter Horse Awards / Purses Total Distributed: \$1,341,447



#### 2015 Breed Development Fund Revenues

Breed	Breakage	Outstanding Tickets *	Slot Revenue	Total
Standardbred	\$192,605	\$216,098	\$11,406,716	\$11,815,419
Thoroughbred	\$192,605	\$216,098	\$10,105,176	\$10,513,879
Quarter Horse	\$33,496	\$37,582	\$1,242,440	\$1,313,518
Total	\$418,706	\$469,778	\$23,996,772	\$24,885,256

<sup>\*</sup> Outstanding ticket revenue is based on tickets purchased in 2014 which expired in 2015.

# Racino Slot Revenue

The 2007 Indiana Legislature approved slot machine wagering at the State's two pari-mutuel racetracks in accordance with 71 IAC 4-35-7-12. Racino slot revenue began replacing riverboat revenue June 2008. These funds are distributed to various segments of the racing industry in accordance with Commission rule IC 4-35-7-12. Detailed racino slot revenue distribution is noted in the chart below. For detailed historical information on slot revenue, visit our website at www.in.gov/hrc/2443.htm.

#### **Racino Slot Revenue Allocation**

Slot Revenue	2012	2013	2014	2015	Total (2012-15)
15% or 12% of AGR*	\$70,150,163	\$66,880,617	\$51,906,456	\$53,519,416	\$242,456,652
Remaining distribution after funding the following: CAP, Tobacco Cessation Fund &/Or Integrity Fund	\$55,239,738	\$55,103,149	\$51,906,456	\$53,369,416	\$215,618,759
EQUINE PROMOTION WELFARE (.5%) To Association	\$276,198	\$275,515	\$259,532	\$266,847	\$1,078,092
ISA (46%)	\$127,051	\$126,737	\$119,384	\$122,749	\$459,921
HBPAI (46%)	\$127,051	\$126,737	\$119,384	\$122,749	\$459,921
IQHRA (08%)	\$22,095	\$22,041	\$20,762	\$21,347	\$86,245
BACKSIDE BENEVOLENCE (2.5%)	\$1,380,993	\$1,377,578	\$1,297,661	\$1,334,205	\$5,390,437
To Association					
SB (46%)	\$635,256	\$633,686	\$596,924	\$613,748	\$2,479,614
HBPAI (46 %)	\$635,256	\$633,686	\$596,924	\$613,748	\$2,479,614
IQHRA (8%)	\$110,479	\$110,206	\$103,812	\$106,738	\$431,235
97% TO RACING	\$53,582,545	\$53,450,054	\$50,349,263	\$51,768,333	\$209,150,159
THOROUGHBRED (46%)	\$24,647,970	\$24,587,025	\$23,160,661	\$23,813,433	\$96,209,089
OF 46%, 60% TO FOLLOWING	\$14,788,782	\$14,752,215	\$13,896,396	\$13,904,998	\$57,342,391
TB PURSES (97%)	\$14,345,119	\$14,309,648	\$13,479,504	\$13,678,687	\$55,812,958
HBPAI (2.4%)	\$354,930	\$354,053	\$333,513	\$338,441	\$1,380,937
ITOBA (.0%)	\$88,732	\$88,513	\$83,378	\$84,610	\$345,233
TB BREED DEVELOPMENT FUND - 40%	\$9,859,188	\$9,834,810	\$9,264,264	\$10,105,176	\$39,063,438
STANDARDBRED (46%)	\$24,647,970	\$24,587,025	\$23,160,661	\$23,813,433	\$96,209,089
(Minus State Fair Commission Funding)					
OF 46%, 50% TO FOLLOWING	\$11,698,985	\$11,793,512	\$11,080,330	\$11,406,716	\$45,979,543
SB PURSE (96.5%)	\$11,289,250	\$11,380,739	\$10,692,518	\$11,007,481	\$44,369,988
ISA (3.5%)	\$409,464	\$412,772	\$387,811	\$399,235	\$1,609,282
SB BREED DEVELOPMENT - 50%	\$11,698,985	\$11,793,512	\$11,080,330	\$11,406,716	\$45,979,543
QUARTER HORSE (8%)	\$4,286,603	\$4,276,004	\$4,027,941	\$4,141,466	\$16,732,014
OF 8%, 70% TO THE FOLLOWING	\$3,000,622	\$2,993,203	\$2,819,558	\$2,899,026	\$15,446,033
QH PURSES (95%)	\$2,850,591	\$2,843,542	\$2,678,580	\$2,754,075	\$11,126,788
QHRAI (5%)	\$150,031	\$149,660	\$140,997	\$144,951	\$585,639
QH BREED DEVELOPMENT - 30%	\$1,285,981	\$1,282,801	\$1,282,801	\$1,242,440	\$5,094,023


#### **Total Slot Revenue Disbursed to Horse Racing in 2015**

Slot revenue to purses	\$27,440,243
Slot revenue to breed development	\$22,754,332
Slot revenue to horsemen's associations	\$ 2,568,316

<sup>\*</sup> Per changes to IC 4-35-7-12, the percentage of AGR changed beginning with the January 2014 distribution recieved by the IHRC in February 2014.

# **Indiana Horse Racing Commission**

# 2015 Race Dates by Track





#### Standardbred Racing

#### **Post Times**

Tuesday - Saturday 5:15 pm

#### March

S	М	Т	w	TH	F	S
22	23	24	25	26	27	28
29	30	31				

J	un	е
---	----	---

S	М	Т	W	TH	F	S
	1	2	3	4	5	6
7	8	9	10	11	12	13
14	15	16	17	18	19	20
21	22	23	24	25	26	27
28	29	30				

#### September

S	M	Т	W	TH	F	S
		1	2	3	4	5
6	7	8	9	10	11	12
13	14	15	16	17	18	19
20	21	22	23	24	25	26
27	28	29	30			

#### **April**

s	М	Т	w	TH	F	s
			1	2	3	4
5	6	7	8	9	10	11
12	13	14	15	16	17	18
19	20	21	22	23	24	25
26	27	28	29	30		

#### July

S	М	Т	W	TH	F	s
			1	2	3	4
5	6	7	8	9	10	11
12	13	14	15	16	17	18
19	20	21	22	23	24	25
26	27	28	29	30	31	

#### October

S	М	Т	w	TH	F	S	
				1	2	3	
4	5	6	7	8	9	10	
11	12	13	14	15	16	17	
18	19	20	21	22	23	24	
25	26	27	28	29	30	31	

#### May

S	М	Т	w	TH	F	s
					1	2
3	4	5	6	7	8	9
10	11	12	13	14	15	16
17	18	19	20	21	22	23
24	25	26	27	28	29	30
31						

#### **August**

s	М	Т	W	TH	F	s
						1
2	3	4	5	6	7	8
9	10	11	12	13	14	15
16	17	18	19	20	21	22
23	24	25	26	27	28	29
30	31					

#### November

S	М	Т	W	TH	F	s
1	2	3	4	5	6	7
8	9	10	11	12	13	14

June

3

10

16 17

23

29 **30** 

TH

11

18

**24** 25 **26 27** 

19 20

s

7

14

М Т W

15

22



#### Lists

July								
S	М	M T W TH F						
			1	2	3	4		
5	6	7	8	9	10	11		
12	13	14	15	16	17	18		
19	20	21	22	23	24	25		
26	27	28	29	30	31			
	Ind	iana C	erby .	July 1	8th			

#### October

S	М	Т	W	TH	F	S
			1	2	3	
4	5	6	7	8	9	10
11	12	13	14	15	16	17
18	19	20	21	22	23	24
25	26	27	28	29	30	31

### May

S	М	Т	W	TH	F	S
					1	2
3	4	5	6	7	8	9
10	11	12	13	14	15	16
17	18	19	20	21	22	23
24	25	26	27	28	29	30
31						

August								
S	М	Т	W	F	S			
			1					
2	3	4	5	6	7	8		
9	10	11	12	13	14	15		
16	17	18	19	20	21	22		
23	24	25	26	27	28	29		
30	31							

August								
S	М	Т	W	TH	F	S		
			1					
2	3	4	5	6	7	8		
9	10	11	12	13	14	15		
16	17	18	19	20	21	22		
23	24	25	26	27	28	29		
30	31							

#### September

Coptonicon								
S	М	Т	W	TH	F	S		
		1	2	3	4	5		
6	7	8	9	10	11	12		
13	14	15	16	17	18	19		
20	21	22	23	24	25	26		
27	28	29	30					

#### **Thoroughbred & Quarter Horse**

#### **Post Times**

Tuesday - Friday 2:05 pm Saturday 6:05 pm

#### **All Quarter Horse Race Days**

June 20, 2015 July 4, 2015 August 1, 2015 August 29, 2015 October 10, 2015 October 24, 2015

All 2015 Race Dates approved by the Indiana Horse Racing Commission November 17, 2014

# Indianapolis Office

Indiana Horse Racing Commission 1302 N Meridian St., Suite 175 Indianapolis, IN 46202

Phone: 317-233-3119 Fax: 317-233-4470

www.in.gov/hrc

# Field Offices

Indiana Horse Racing Commission c/o Hoosier Park Racing & Casino 4500 Dan Patch Circle Anderson, IN 46013 Phone: 765-609-4855

Fax: 765-683-2568

Indiana Horse Racing Commission c/o Indiana Grand Casino & Racing 4425 N 200 W Shelbyville, IN 46176

> Phone: 317-713-3350 Fax: 317-713-3355