

INDIANA DEAF EDUCATION AND ASSESSMENTS OF LANGUAGE (IDEAL) ANNUAL REPORT (FY22)

CENTER FOR DEAF AND HARD OF HEARING EDUCATION



Center for Deaf and Hard of Hearing Education

#### OUR MISSION:

To Promote positive outcomes for all deaf and hard of hearing children through information, services and education.

#### OUR VISION:

Deaf and hard of hearing children will have the resources and support to reach their full potential.



#### **IDEAL- code and resources**

Center for Deaf and Hard of Hearing Education

IC-20-35-12 IDEAL Overview Flyer Tools & Assessment List Assessment Reporting Portal Assessment Portal How-To; Tips Technical Assistance Flyers & Videos Parent Document



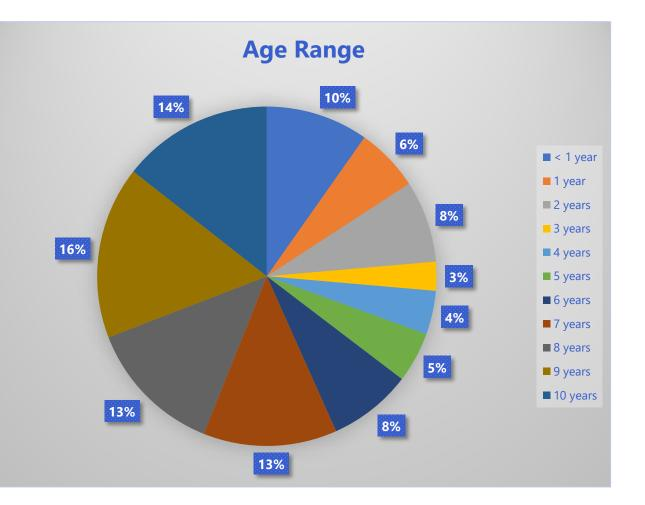




# **Overall demographics**

Center for Deaf and Hard of Hearing Education

- Total data points: 1316
- Age range: 1 month 10 years, 11 months
- Sex: male 427, female 368 (not provided: 521)
- Data of children in 80 school districts, nine First Steps clusters (not provided: 596)
- Programming: IFSP 109, IEP 363, 504 Plan - 27, none - 16 (not provided: 801)





## **Overall demographics**



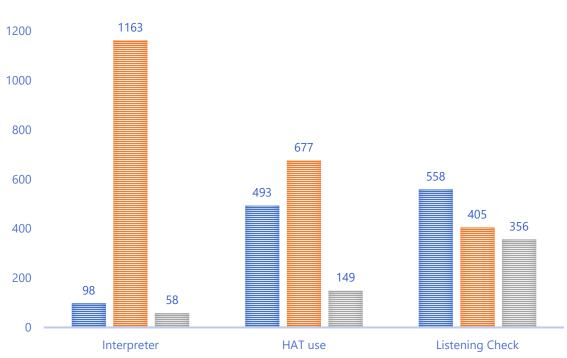
**Amplification** NONE 302 1400 HEARING AID (BILATERAL) 553 1200 HEARING AID (UNILATERAL) 155 1000 COCHLEAR IMPLANT + HEARING AID 35 800 COCHLEAR IMPLANT (BILATERAL) 136 600 COCHLEAR IMPLANT (UNILATERAL) BAHA 400 71 BAHA (BILATERAL) 200 0 100 200 300 400 500 600 0 **# of Children Reported** 

> Indiana Department

Health

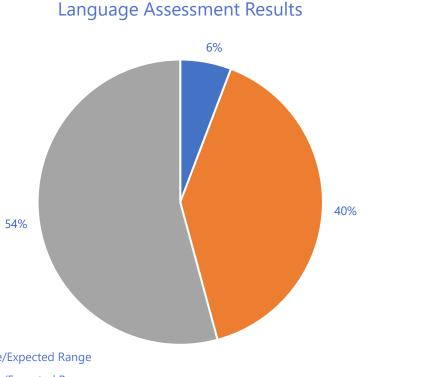
#### ACCOMODATIONS





## **Overall assessment results**

Center for Deaf and Hard of Hearing Education



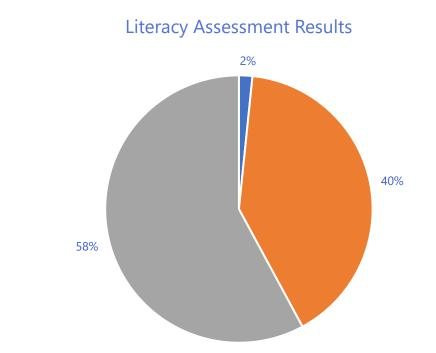
- Above Average/Expected Range
- Within Average/Expected Range
- Below Average/Expected Range

Indiana

Department

Health

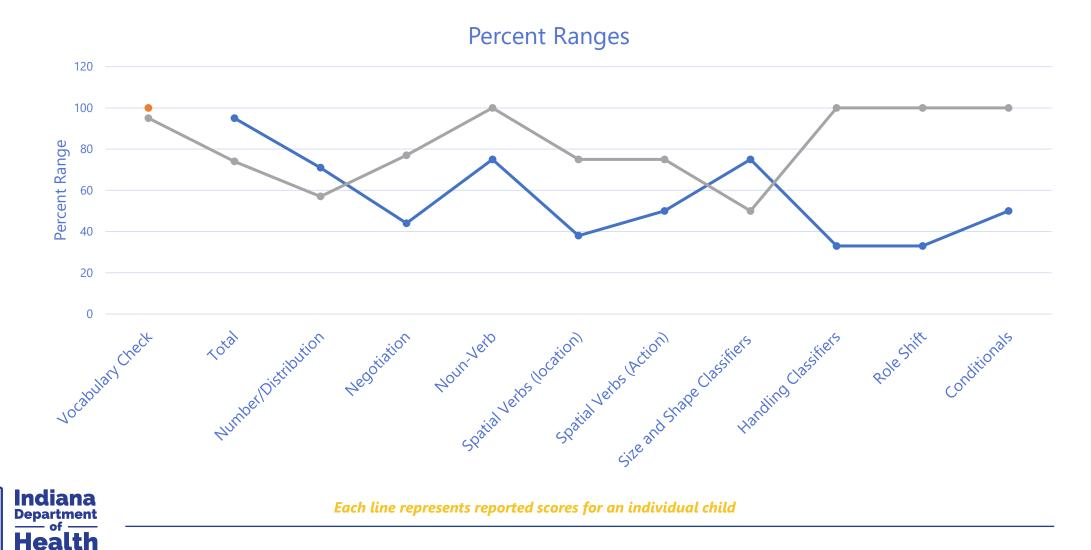
\*\*\*Based on 380 data points of core/composite/overall language scores on the following measures: AEPS (Communication), CASL CELF-5, CELF-P2&3, LDS, OWLS-II, PLS-5, TACL-4, TEXL, TOLDP-4, TNL, VCSL) See IDEAL List of Tools and Assessments for more information on included measures



- Above grade/expected range
- On grade/level/expectations/pass/fluent
- Below grade/expectations/did not pass/some or at risk

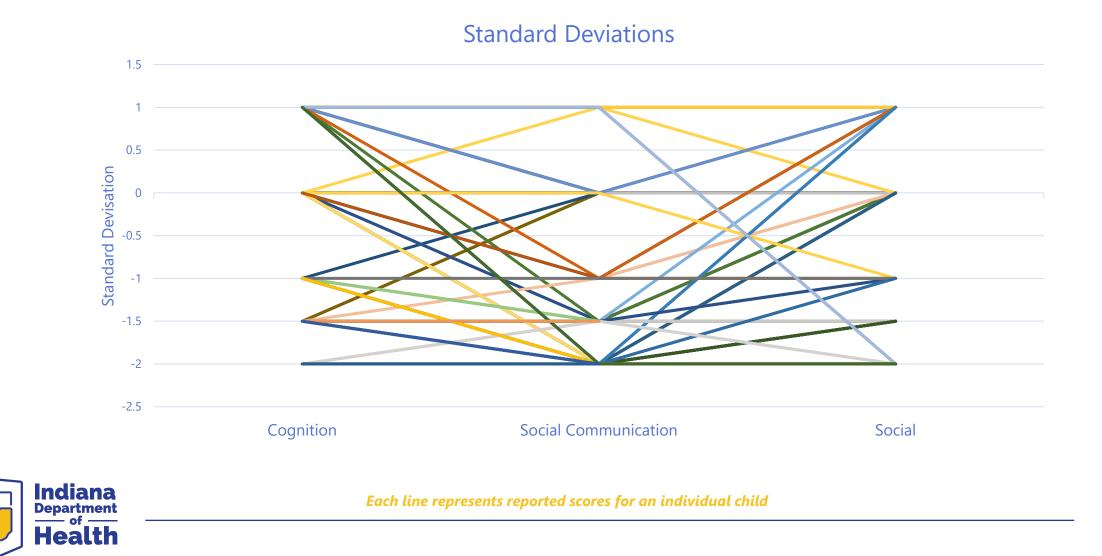
\*\*\*Based on 1477 data points of reading/writing/English Language Arts scores on the following measures: DIBELS, F&P, IAM, ILEARN, IREAD, ISPROUT, NWEA-MAP, Star, WIDA) See <u>IDEAL List of Tools and Assessments</u> for more information on included measures

#### American Sign Language – Receptive Skills Test (ASL-RST)



7

#### Assessment, Evaluation, and Programming System for Infants and Children (AEPS)



#### Comprehensive Assessment of Spoken Language, Second Edition (CASL-2)







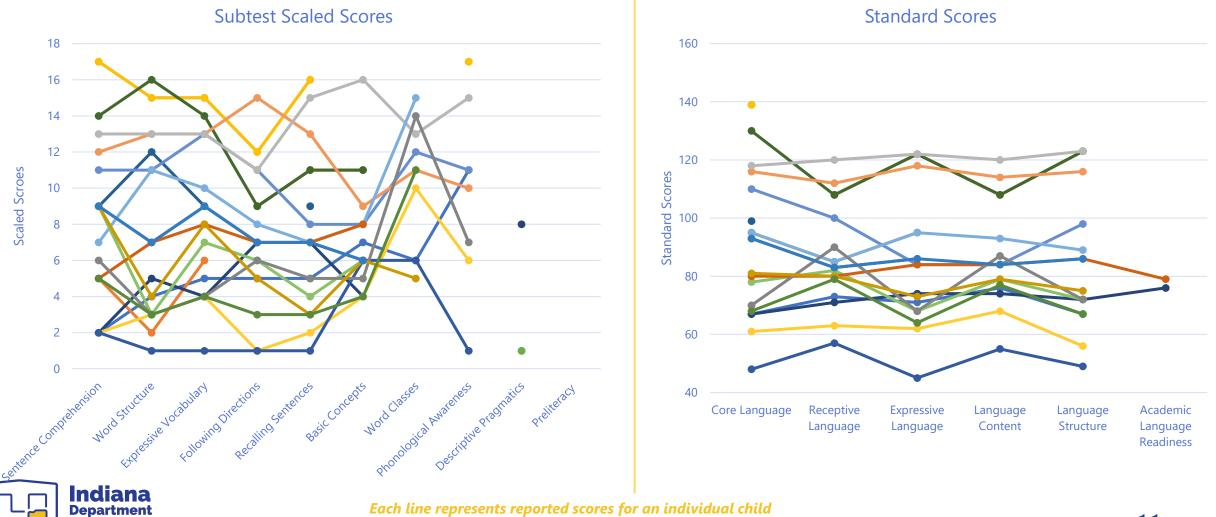
Each line represents reported scores for an individual child

#### Clinical Evaluation of Language Fundamentals—Preschool-2 (CELF-P2)



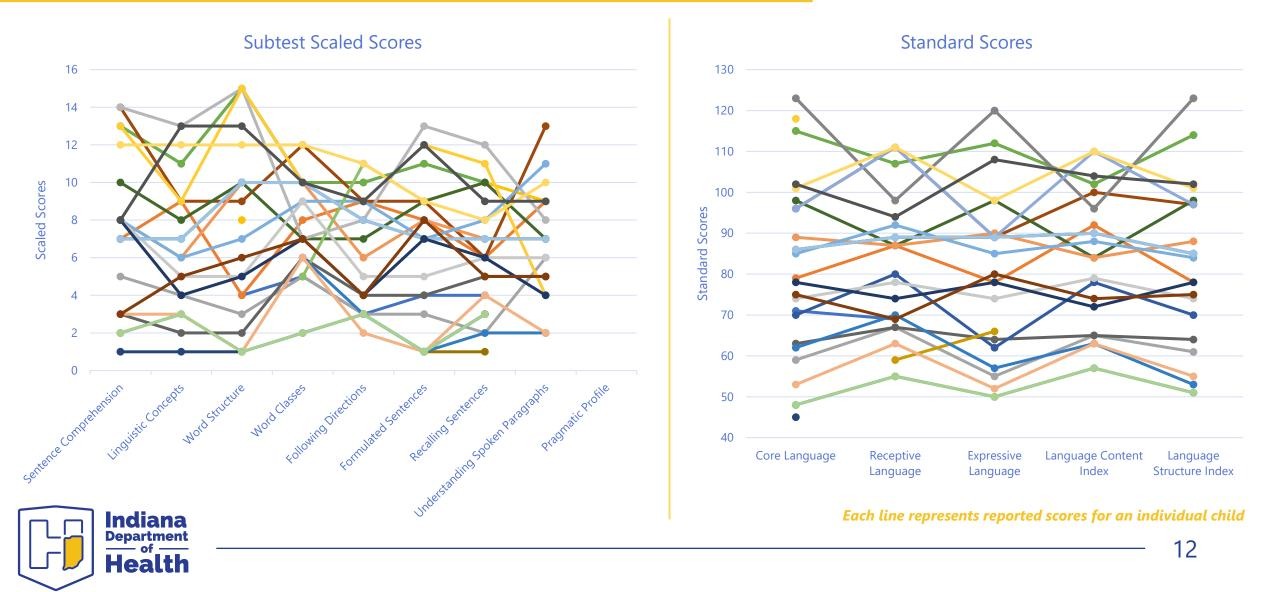
#### Clinical Evaluation of Language Fundamentals—Preschool-3 (CELF-P3)

Health

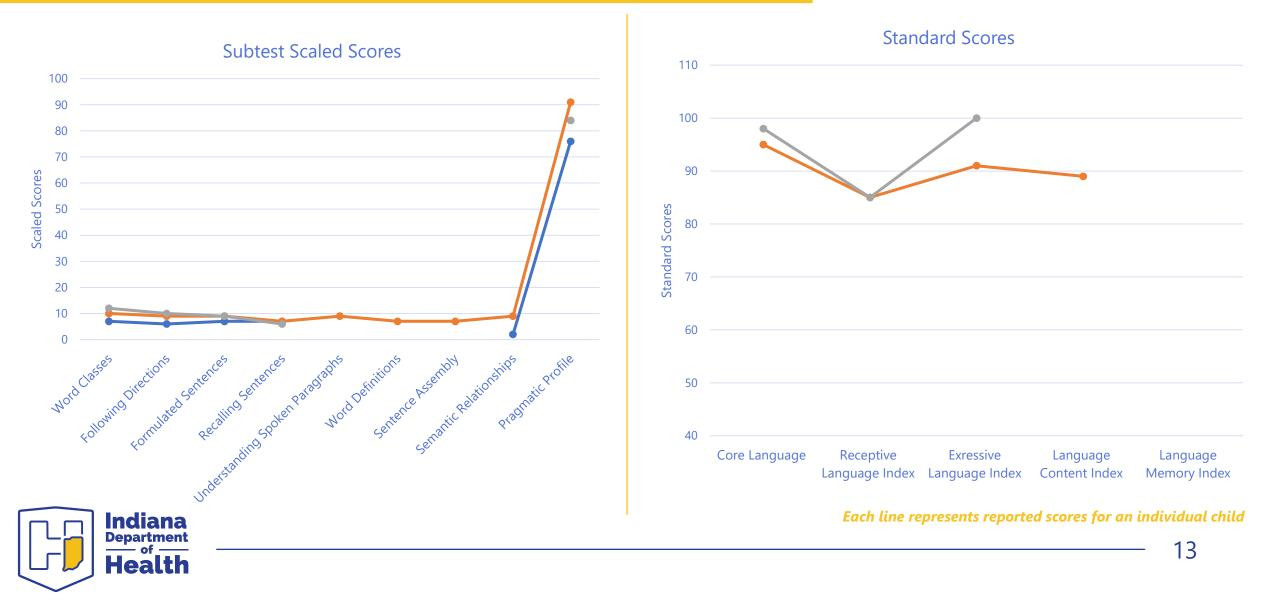


11

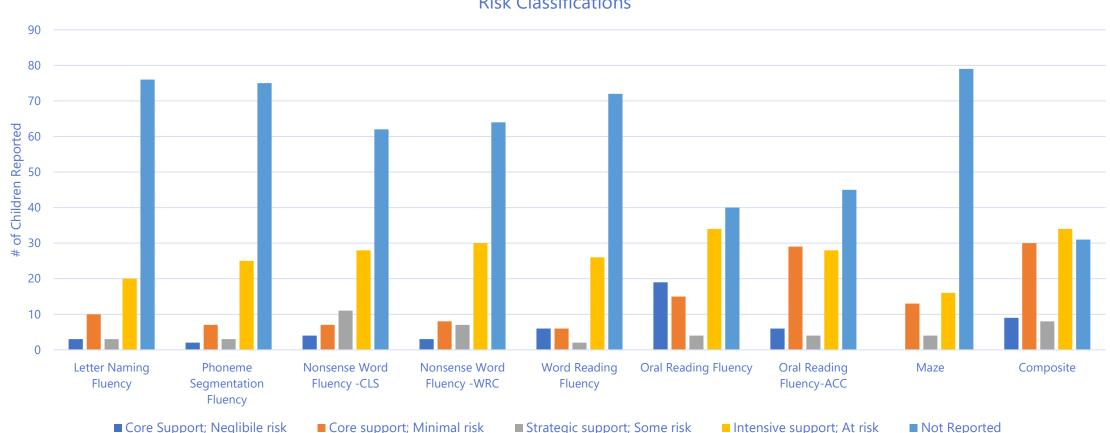
### Clinical Evaluation of Language Fundamentals—Fifth Edition; 5-8 years (CELF-5)



#### Clinical Evaluation of Language Fundamentals Fifth Edition, 9-21 years (CELF-5)



#### **Dynamic Indicators of Basic Early Literacy Skills (DIBELS)**

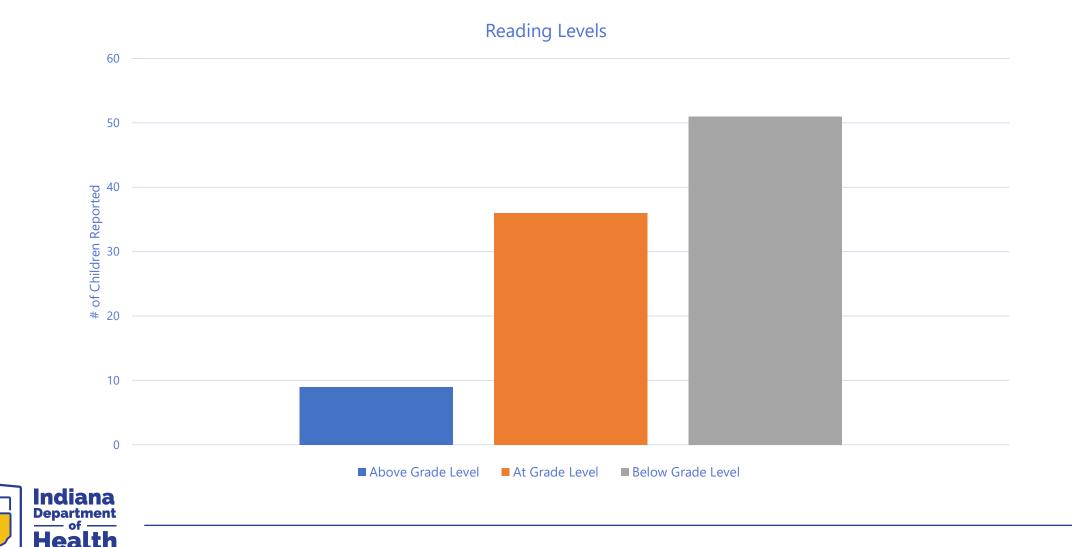


**Risk Classifications** 

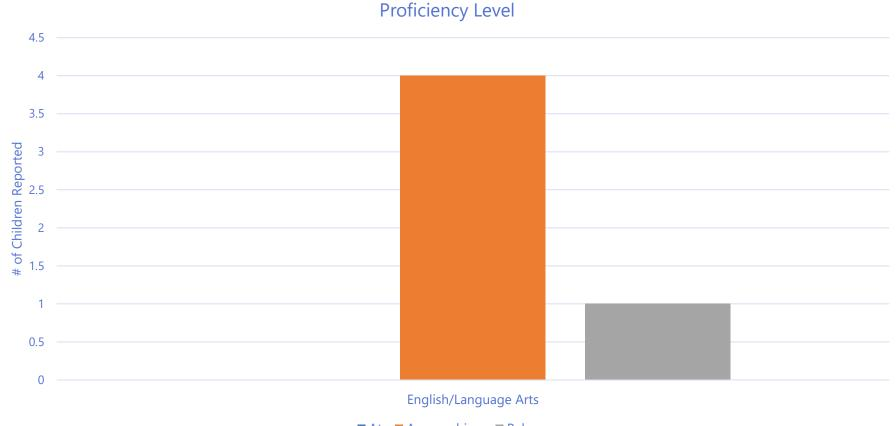


#### Fountas and Pinnell Benchmark Assessment Systems (F&P)





### Indiana's Alternative Measure (IAM)







Center for Deaf and Hard of Hearing Education

#### Indiana Learning Evaluation Readiness Network (ILEARN)



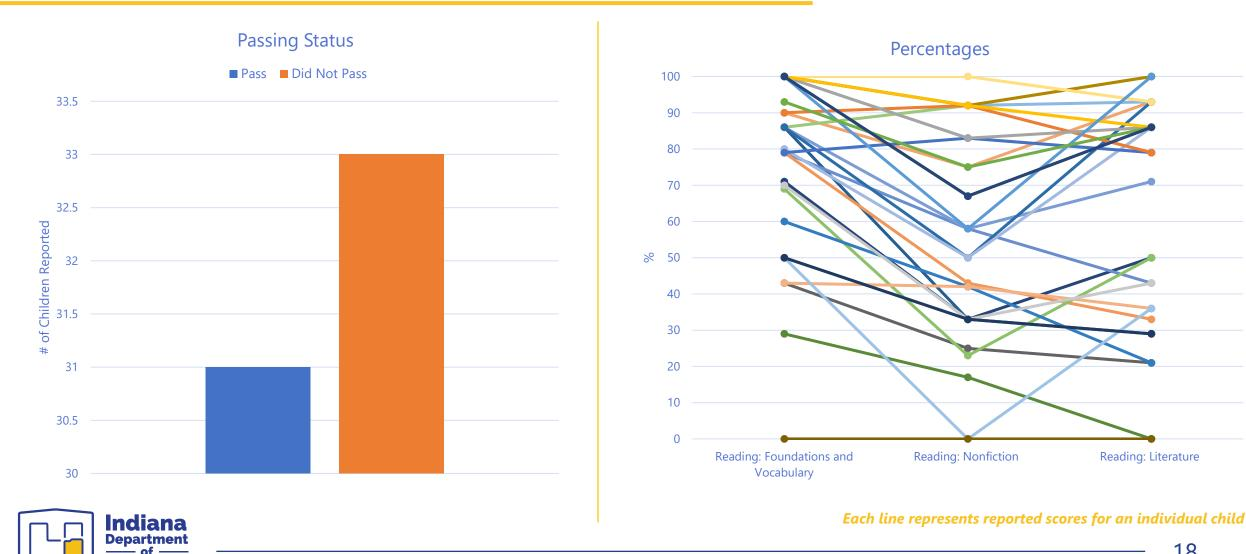
■ Above ■ At ■ Approaching ■ Below ■ Not Reported 35 30 # of Children Reported 10 10 5 0 English/Language Arts Structural Elements and Writing Key Ideas and Textual Support/Vocabulary Organization/Connection of Ideas/ Media Literacy

Proficiency Levels



#### **Indiana Reading Evaluation and Determination (IREAD-3)**

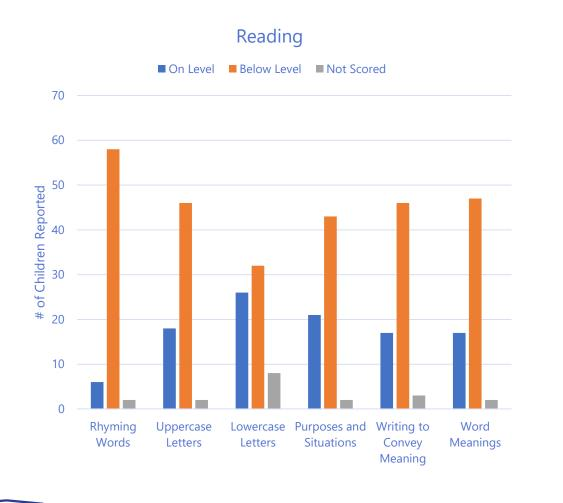




Health


**Reading: Literature** 

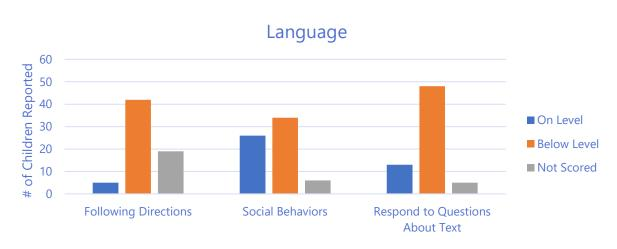
### Indiana Student Performance Readiness and Observation of Understanding Tool (ISPROUT)



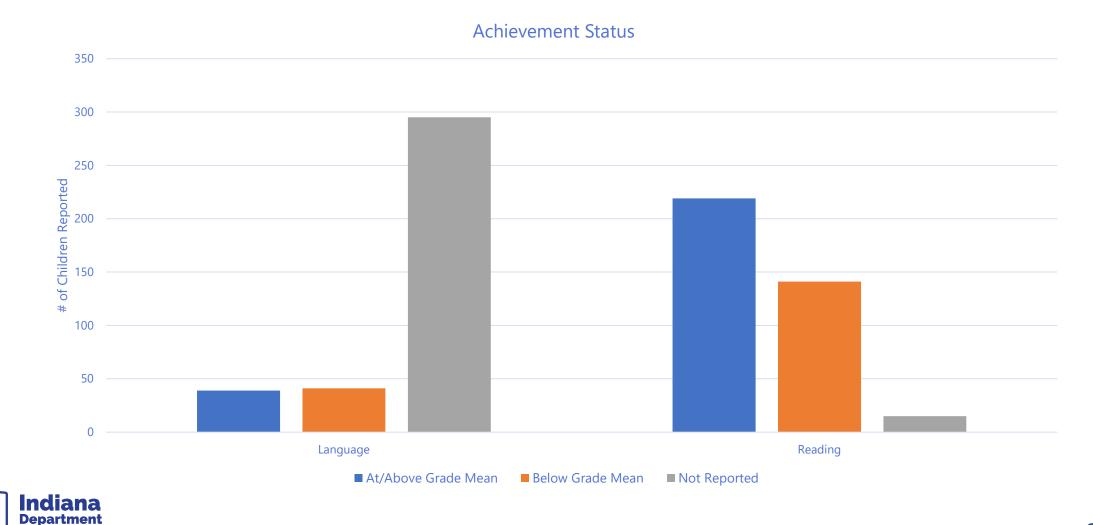
Indiana Department

Health





#### Northwest Evaluation Association Measures of Academic Progress (NWEA-MAP)



**Hea** 

20

#### Oral and Written Language Scales Second Edition (OWLS-II)







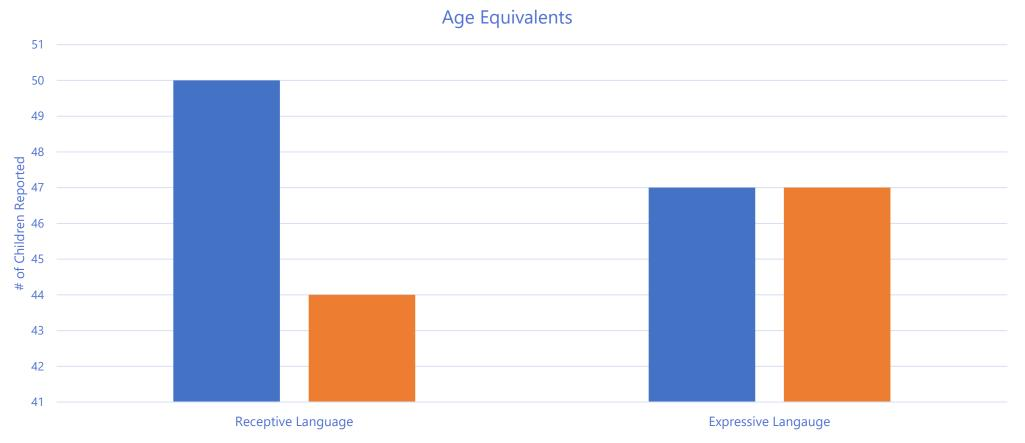
Each line represents reported scores for an individual child

# Preschool Language Scales, Fifth Edition (PLS-5)





#### SKI-HI Language Development Scales Center for Deaf and Hard of Hearing (LDS)



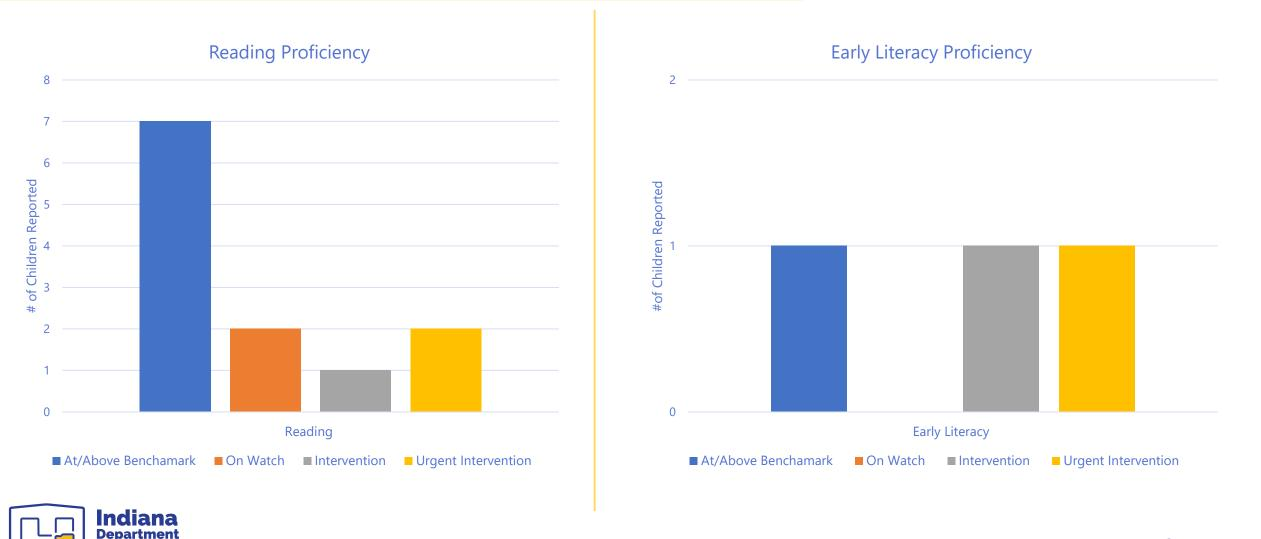




# **Star Early Literacy and Reading**

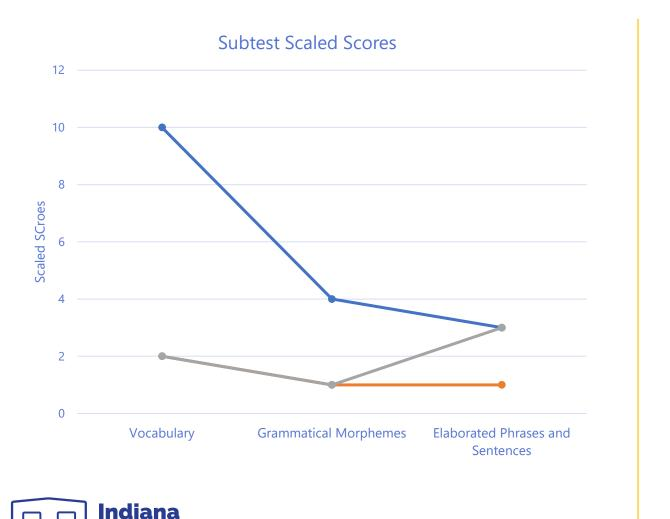
Health





24

# Test for Auditory Comprehension of Language—Fourth Edition (TACL-4)



Department

Health



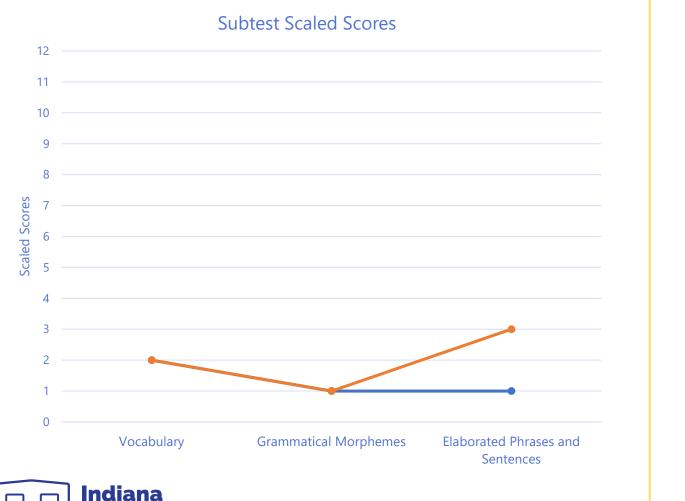
#### Each line represents reported scores for an individual child

Center for Deaf and Hard of Hearing

Education

# **Test of Expressive Language (TEXL)**

Center for Deaf and Hard of Hearing Education



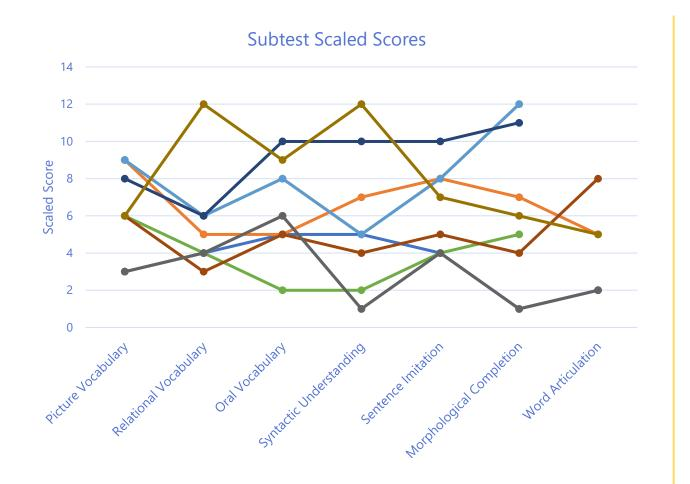
Department

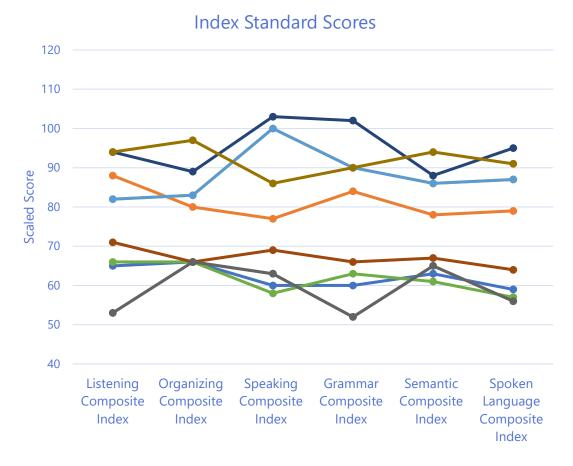
Health



#### Test of Language Development Primary— Fourth Edition (TOLDP-4)

Center for Deaf and Hard of Hearing Education

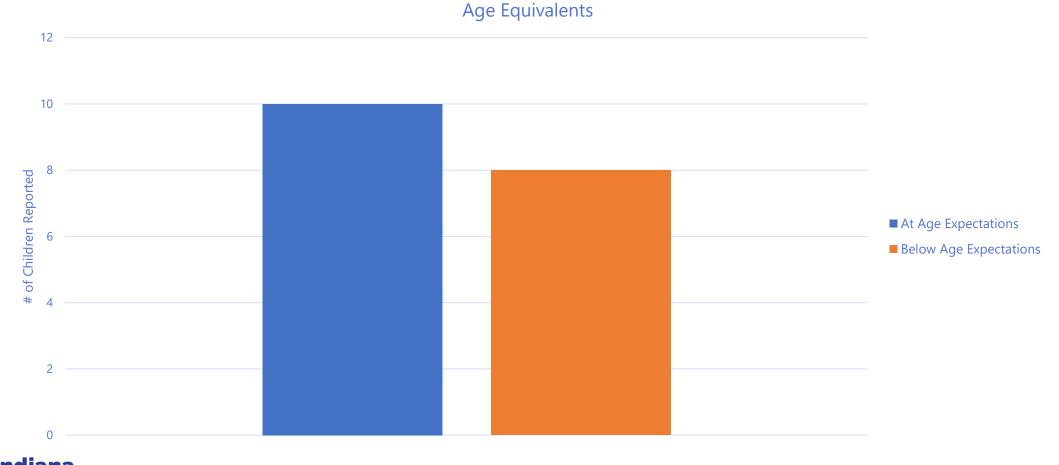






Each line represents reported scores for an individual child

#### Visual Communication and Sign Language Checklist (VCSL)



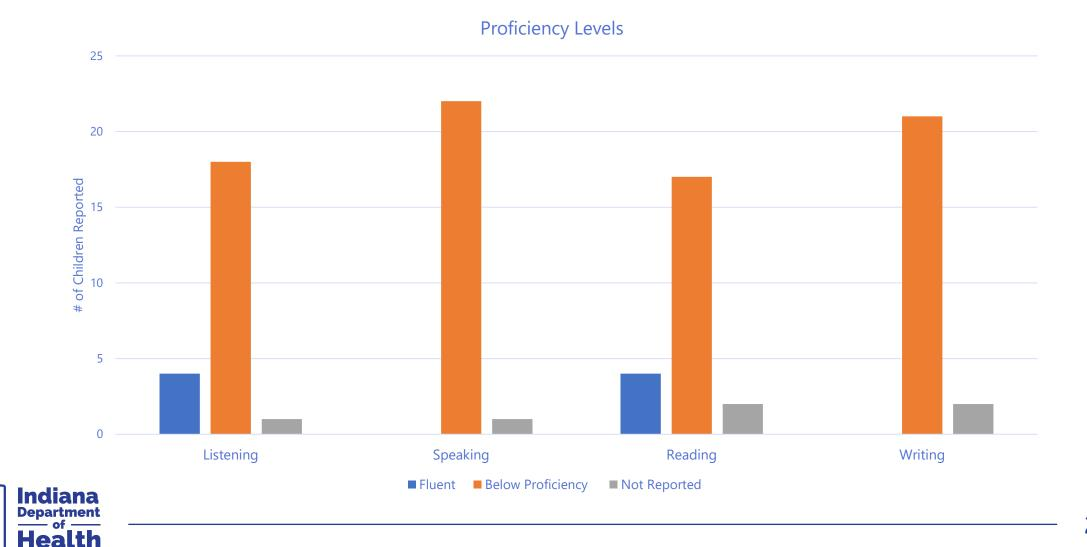


Center for Deaf and Hard of Hearing

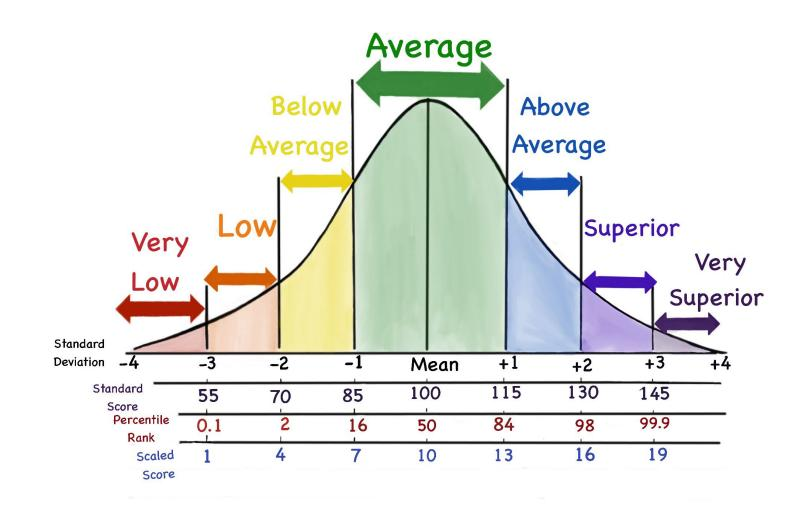
Education

#### World-Class Instructional Design and Assessment (WIDA)





#### **Reference for score ranges**





### **Reference for score ranges**

Scaled Score	Three-Category Descriptors	Five-Category Descriptors	Standard Scores
16-19	Above Average	Superior	<u>&gt;</u> 130
13-15		Above Average	115-129
8-12	Average	Average	86-114
5-7	Below Average	Below Average	71-85
1-4		Far Below Average	<u>&lt;</u> 70



Center for Deaf and Hard of Hearing Education

#### CONTACT:

Center for Deaf and Hard of Hearing Education

<u>cdhhe@isdh.in.gov</u> <u>www.in.gov/health/cdhhe/ideal/</u>

