HONORED TO SERVE 2008 INDIANA JUDICIAL SERVICE REPORT



JUDICIAL YEAR IN REVIEW

2008

INDIANA JUDICIAL SERVICE REPORT Volume I



The Supreme Court of Indiana

The Honorable Randall T. Shepard, Chief Justice The Honorable Brent E. Dickson, Assoc. Justice The Honorable Frank Sullivan, Jr., Assoc. Justice The Honorable Theodore R. Boehm, Assoc. Justice The Honorable Robert D. Rucker, Assoc. Justice

Lilia G. Judson, Executive Director
David Remondini, Chief Deputy Executive Director
Mary L. DePrez, Director and Counsel for Trial Court Technology
Division of State Court Administration

30 South Meridian, Suite 500 Indianapolis, IN 46204 Phone: (317) 232-2542 Fax: (317) 233-6586

www.in.gov/judiciary

DIVISION OF STATE COURT ADMINISTRATION

RANDALL T. SHEPARD, CHIEF JUSTICE

LILIA G. JUDSON, EXECUTIVE DIRECTOR
DAVID J. REMONDINI, CHIEF DEPUTY EXECUTIVE DIRECTOR



SUPREME COURT

30 SOUTH MERIDIAN STREET SUITE 500 INDIANAPOLIS, IN 46204-3568 (317) 232-2542 Fax (317) 233-6586 www.IN.gov/judiciary

Dear Fellow Hoosiers:

With great pride we are pleased to present the 2008 Indiana Judicial Service Report on behalf of the women and men of the Indiana judiciary. Inside is a well-organized, fact-filled compilation of the case work and finances of every Indiana court during 2008. You will also find an outline of our court structure, extensive data on our appellate courts and individual trial courts as well as information and charts about a host of court-related programs and projects.

The 2008 report represents our continuing effort to move from a paper-based effort to a streamlined web-based system. Our 2007 report represented the first time since reporting began in 1976 that our data collection was done totally on-line. This year's production continues that trend which we believe will accelerate as more and more courts link up with the Supreme Court's Odyssey Case Management System. The result of the on-line reporting system is a reduced burden on local court staff, more accurate statistics, and the opportunity for more detailed review and analysis.

This report was assembled by staff at the Supreme Court's Division of State Court Administration, especially its Trial Court Management Team and its Director James Walker, but it would not have been possible without the extensive cooperation of Indiana's judges, court staff, probation officers and others who helped transform this massive mountain of data into a useful format. Special thanks are also due to Elkhart Circuit Judge Terry C. Shewmaker for alerting us to the rare painting of Abraham Lincoln that graces Judge Shewmaker's Goshen chambers and the cover of this report.

Inside you will find that for the first time, more than two million cases entered Indiana's court system where they were processed and adjudicated by more than 575 judicial officers and 5,000 court employees. But what is easy to lose sight of in this tremendous assembly of data replete with statistics and dollar signs is that the real work of our courts is delivery of justice. This report tells a small part of that grand story.

Randall T. Shepard

Randall T. Shepard

Lilia G. Judson

2008 Indiana Judicial Service Report

VOLUME I / TABLE OF CONTENTS

Contents of Volume I of this annual report are available on the Internet at the Indiana Supreme Court website at www.in.gov/judiciary/admin

| Letter from the Chief Justice | |
|--|-------|
| Introduction to the 2008 Judicial Service Report | 1 |
| 2008 State of the Judiciary | 5 |
| 2008 Report of the Division of State Court Administration | 9 |
| Helpful Court Related Websites | 38 |
| State Court Administration Staff Roster | 39 |
| Indiana Judicial System | 41 |
| Organizational Chart | 42 |
| Indiana Supreme Court 2008 Annual Report | 49 |
| Case Inventories and Disposition Summary | 50 |
| 2008 Caseload Information | 51 |
| Total Dispositions, Majority Opinions and Published Dispositive Orders, and Total Opinions | s. 51 |
| Oral Arguments, Non-Dispositive Opinions and Certified Questions | 52 |
| Capital Cases, Petitions for Extensions of Time and Miscellaneous Orders | 53 |
| Disciplinary, Contempt and Related Matters | 54 |
| Analysis of Supreme Court Dispositions | 56 |
| Cases Pending as of June 30, 2008 | 58 |
| Indiana Court of Appeals 2008 Annual Report | 59 |
| 2008 Court Summary | 60 |
| Summary by Judge | 61 |
| 2008 Caseload Information | 62 |
| Caseload Statistics | 62 |
| Opinions Issued | 63 |
| Cases Handed Down | 64 |
| Oral Arguments Heard | 65 |
| Cases Pending as of December 31, 2008 | 66 |
| Successive Petitions for Post-Conviction Relief | 67 |
| Motions to Dismiss or Affirm | 67 |
| Statistics Regarding Disposition of Chief Judge Matters | 68 |
| Indiana Tax Court 2008 Annual Report | 69 |
| 2008 Court Summary | 70 |
| Analysis of Cases Filed in 2008 | 71 |
| Indiana Trial Courts 2008 Annual Report | 73 |

| Sui | mmary and Descriptions | 74 |
|-----|---|-------|
| | Total Cases Filed and Disposed from 1998 to 2008 | 80 |
| | Summary of 2008 New Filings by General Case Type | 81 |
| Co | mparison of Cases from 1998 to 2008 | 82 |
| | Cases Filed - All Courts | 82 |
| | Cases Filed - Circuit, Superior, County and Probate Courts | 83 |
| | Cases Filed - City, Town, and Small Claims Courts | 84 |
| | Cases Disposed - All Courts | 85 |
| | Cases Disposed - Circuit, Superior, County and Probate Courts | 86 |
| | Cases Disposed - City, Town, and Small Claims Courts | 87 |
| 200 | 08 Case Information | 88 |
| | Cases Pending on January 1, 2008 | 88 |
| | 2008 Total Cases Filed | 89 |
| | 2008 Total Cases Venued In | 90 |
| | 2008 Total Cases Transferred In | 91 |
| | 2008 Total Cases Venued Out | 92 |
| | 2008 Total Cases Transferred Out | 93 |
| | 2008 Total Cases Disposed | 94 |
| | Cases Pending on December 31, 2008 | 95 |
| 200 | 08 Method of Case Disposition | 96 |
| | Summary of All Disposition Types | 96 |
| | Dispositions by Jury Trial | 97 |
| | Dispositions by Bench Trial | 98 |
| | Dispositions by Bench Disposition | 99 |
| | Dispositions by Dismissed | 100 |
| | Dispositions by Guilty Plea/Admission | . 101 |
| | Dispositions by Default | 102 |
| | Dispositions by Deferred/Diverted | 103 |
| | Dispositions by Violations Bureau | 104 |
| | Dispositions by Closed | 105 |
| | Dispositions by Failure to Appear/Pay | 106 |
| | Dispositions by Other Methods | 107 |
| Sta | tistical Trends | 108 |
| | Total Cases Filed | 108 |
| | Misdemeanor and Felony Filings | 109 |
| | Murder Filings | 110 |
| | Mortgage Foreclosures Filings | . 111 |

| | Civil Collections and Small Claims Filings | 112 |
|-----|---|-----|
| | Domestic Relations and Protective Orders | 113 |
| | Domestic Relations and Paternity | 114 |
| | Total Juvenile Cases Filed | 115 |
| | Delinquency, Status and Miscellaneous Filings | 116 |
| | CHINS and Termination of Parental Rights Filings | 117 |
| | Adoptions and Termination of Parental Rights Filings | 118 |
| Со | urts in which Dispositions Exceeded New Cases | 119 |
| | ses in which Jurisdiction was Withdrawn from Trial Judge Failure to Rule within Proscribed Time | 123 |
| Са | ses Held Under Advisement | 124 |
| Ca | ses in Which Pauper Counsel was Appointed | 124 |
| 20 | 08 <i>Pro Se</i> Litigants | 125 |
| Са | ses in which Court Interpreters Services were Used | 126 |
| 20 | 08 GAL/CASA | 127 |
| | 2008 Program Statistics | 127 |
| | 2008 Case Statistics | 130 |
| Re | port on Indiana's Family Court Projects | 133 |
| | Children and Adults Served by County | 134 |
| | Case Types Involved in Family Court Proceedings | 135 |
| | Family Court Program Types | 136 |
| Ca | ses Referred to Alternative Dispute Resolution (ADR) | 137 |
| | Total Number of Cases Accepted by Category | 138 |
| | Cases Accepted and Children Affected | 139 |
| | Total \$20.00 Fees Generated and Co-Pays Ordered | 140 |
| | Statewide Total Case Outcomes | 141 |
| 20 | 08 Senior Judge Program | 142 |
| Se | nior Judge Comparison Table | 143 |
| Re | port on Public Defender Commission and Fund | 145 |
| Inc | liana CLEO Report | 147 |
| We | eighted Caseloads | 148 |
| | Description of Weighted Caseload Measures | 148 |
| | Weighted Caseload Summary | 150 |
| | Weighted Caseload by District | 151 |
| | 2008 Weighted Caseload Measures | 152 |
| | 2008 Temporary, Adjusted Weighted Caseload Report | 163 |
| Fis | cal Information | 175 |

| Fiscal Report of Indiana Trial Courts | 175 |
|--|-----|
| Financial Comparison Table for Indiana Judicial System | 184 |
| State Fund Expenditures on Judicial System (FY 2007-2008) | 186 |
| Expenditures by All Courts | 188 |
| Special Notes on Expenditures for Probation Services, | |
| Juvenile Detention Centers and Criminal Indigent Defense | 190 |
| Juvenile Detention Center Expenditures | 191 |
| Indigent Defense Services Chart | 193 |
| Revenues Generated by All Courts | 195 |
| Revenues Generated by Circuit, Superior, Probate and County Courts | 196 |
| Revenues Generated by City and Town Courts | 198 |
| Revenues Generated by Marion County Small Claims Courts | 200 |
| Revenue Reference Guide | 201 |
| Filing Fees/Costs by Case Type Collected by the Clerk | 206 |
| Trial Court Judicial Officers Paid by the State | 212 |
| Roster of Judicial Officers | 215 |

2008 Indiana Judicial Service Report

VOLUME II / TABLE OF CONTENTS

Contents of Volume II of this annual report are available on the Internet at the Indiana Supreme Court website at www.in.gov/judiciary/admin

| Introduction to Volume II | |
|---|-----|
| Caseload Information | 1 |
| Caseload Reports and Case Type Descriptions | 1 |
| Case Types and Abbreviations | 9 |
| Roster of All Judicial Officers | 11 |
| 2008 Caseload Statistics | |
| General Caseload Information | |
| Cases Pending on January 1, 2008 | 26 |
| New Filings | 58 |
| Cases Venued In | 90 |
| Cases Transferred In | 122 |
| Cases Disposed | 154 |
| Cases Venued Out | 186 |
| Cases Transferred Out | 218 |
| Cases Pending on December 31, 2008 | 250 |
| Method of Case Disposition | |
| Disposed by Jury Trial | 282 |
| Disposed by Bench Trial | 298 |
| Disposed by Bench Disposition | 330 |
| Dismissed | 362 |
| Guilty Plea/Admissions | 394 |
| Default | 410 |
| Deferred/Diverted | 426 |
| Violations Bureau | 442 |
| Closed | 458 |
| Disposed by FTA/FTP | 474 |
| Disposed by Other | 490 |
| Additional 2008 Caseload Information | |
| Special Judge Service by Reporting Judge in Other Courts | 522 |
| Service by Other Special Judge in Reporting Court | 554 |
| Pro Se Litigants | 586 |
| Cases Referred to ADR | 618 |
| Death Penalty, Life without Parole, Under Advisement, GAL/CASA and Court Business | 650 |
| Pauper | 668 |
| Court Interpreter Service | 684 |
| Alternate Judge Service | 721 |

2008 Indiana Judicial Service Report

VOLUME III / TABLE OF CONTENTS

Contents of Volume III of this annual report are available on the Internet at the Indiana Supreme Court website at www.in.gov/judiciary/admin

| Introduction to Volume III | 1 |
|---|-----|
| Court Expenditures | 15 |
| Personal Services – Salaries and Wages | 16 |
| Other Personal Expenses | 52 |
| Services and Charges Other than Personal | 88 |
| Capital Outlays | 124 |
| Travel | 142 |
| Summation of Expenses | 160 |
| Mandated Funds | 178 |
| Court Revenues | 181 |
| Revenue to State Funds | 182 |
| Revenue to County Funds | 210 |
| Revenue to Local Funds | 240 |
| Revenues, Marion County Small Claims Courts | 270 |
| Court Personnel (as reported on Budget & Expenditures Form) | |
| Court Reporter Information | 291 |
| 2008 Court Reporter Income (Listed by County) | 292 |
| 2008 Court Reporter Fees | 295 |

INTRODUCTION

2008

INDIANA JUDICIAL SERVICE REPORT

The Indiana Judicial Service Report is an annual publication that compiles statistical data on the workload and finances of the Indiana judicial system. This report covers calendar year 2008, with the exception of the Supreme Court data and certain state fiscal information, which is reported on a July 1 to June 30 fiscal year basis. The Indiana Supreme Court's Division of State Court Administration (the "Division") has published the Indiana Judicial Service Report every year since 1976.

Information is presented in three volumes:

- * Judicial Year in Review (Vol. I);
- * Caseload Statistics (Vol. II), and
- * Fiscal Report (Vol. III).

The Judicial Year in Review also includes data regarding the operation of Indiana's appellate courts. Excerpted statistical information and earlier reports are also found on the Indiana Judicial website at www.in.gov/judiciary/admin/courtmgmt.

The statistical information published in this report was compiled from Quarterly Case Status Reports (QCSR) filed with the Division by each trial court. All trial courts annually file a summary report on court revenue and a report on court expenditures and budget. Although the administrative offices of the appellate courts compile and publish their own caseload reports, Indiana law requires that appellate information also be included in this report. Fiscal data for the state is obtained from the annual report of the Auditor of the State of Indiana.

This report is not an exact accounting of funds or of every judicial decision. It is based on aggregate summary data and presents an overview of the workload and functioning of the Indiana judiciary. It is intended to be used by trial judges in evaluating their performance and monitoring the caseloads in their respective courts; by trial judges and county councils in the budgeting process; by the General Assembly and its committees in legislative deliberations; by the Division in its oversight of judicial administrative activities and by the Indiana Supreme Court in meeting its responsibility to supervise the administration of justice. Additionally, the information detailed in this report provides a factual basis for long-term judicial planning in the State of Indiana.

TRENDS AND HIGHLIGHTS IN THE 2008 NEW FILINGS

For the first time in history, more than two million new cases were filed in Indiana courts last year.

Courts of Record

The 2,001,731 new cases filed in 2008 represent an increase of 6.55% over the previous year, and is 28.94% greater than the number of cases filed ten years

ago, in 1999. Of the total new cases filed, 77.12% were filed in Courts of Record¹.

- Juvenile Parental Termination case filings increased 39.18%.
- Juvenile Miscellaneous case filings increased 31.97%.
- CHINS case filings increased 25.02%.
- Civil Collection case filings increased 23.71%.
- Ordinance Violation case filings increased 12.94%.
- Protective Order case filings increased 8.71%.
- Juvenile Status case filings decreased 12.87%.
- Miscellaneous Criminal case filings decreased 4.84%.
- Civil Tort case filings decreased 3.13%.
- Juvenile Delinquency case filings decreased 3.10%.
- Juvenile Paternity case filings decreased 2.44%.
- Plenary case filings decreased 2.21%.

Three case types represent the largest numbers in case filings:

- Infractions 930,004
- Small Claims 289,925
- Misdemeanors 195,551

The Criminal case category represents 66.54% of total cases filed in 2008.2 The Civil category revealed the most significant change over 2007 new filings, with a 9.77% increase.

The following statistics show the relationship between 2008 new filings and 2008 population figures:³

- a. One Felony case was filed for every 89.61 residents.
- b. One Misdemeanor case was filed for every 32.6 residents.
- c. The Infraction case type, which accounts for a large number of cases filed in Indiana courts, averaged one case filing for every 6.86 residents.

Historical comparisons show that in 1990, one felony case was filed for every 135 residents, one misdemeanor was filed for every 37 residents, and one infraction was filed for every 14 residents.

The following shows 2008 new filings statistics for City and Town Courts and Marion County Small Claims Courts:

City and Town Courts

- The 383,894 new cases filed in City and Town Courts represents an increase of 12.73% over the previous year.
- The number of new cases filed in City and Town Courts in 2008 is 6.43% more than the number filed in 1999.

2 | Vol. I: Judicial Year in Review

Circuit, Superior, Probate, and County Courts are considered Courts of Record in the state of Indiana.

² The Criminal category consists of the following case types: Murder, Felony, Class A Felony, Class B Felony, Class C Felony, Class D Felony, Misdemeanor, Post-Conviction Relief, Miscellaneous Criminal, Infractions, and Ordinance Violations.

Indiana's 2008 projected population figure is 6,376,792. This figure was provided by the U.S. Census Bureau and can be found at: www.census.gov/population/www/index.html.

Marion County Small Claims Courts

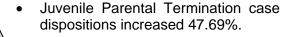
- The 73,911 new cases filed in Marion County Small Claims Courts represent an increase of 0.59% over the previous year.
- The number of new cases filed in Marion County Small Claims Courts in 2008 is 2.75% less than the number filed in 1999.

TRENDS AND HIGHLIGHTS IN THE 2008 DISPOSITIONS

Dispositions also increased for 2008.

Courts of Record

Indiana courts disposed of 1,876,529 cases in 2008, which represents a 2.80% increase over the previous year. Corresponding with the 2007 to 2008 increase, the number of cases disposed in all Indiana courts in 2008 is 22.85% greater than the number disposed in 1999. Of the total cases disposed, 76.67% were disposed in Courts of Record.



- Post Conviction Relief case dispositions increased 29.74%.
- CHINS case dispositions increased 29.10%.
- Adoption case dispositions increased 23.49%.
- Juvenile Miscellaneous case dispositions increased 21.20%.
- Civil Collection case dispositions increased 20.15%.

- Adoption History case dispositions decreased 93.94%.
- Criminal Felony case dispositions decreased 77.80%.
- Trust case dispositions decreased 30.57%.
- Guardianship case dispositions
 decreased 28.22%.
- Estate case dispositions decreased 20.88%.

Three case types represent the largest number of dispositions:

- Infractions 864,449
- Small Claims 288,586
- Misdemeanors 187,139

The Criminal category represents 66.06% of total cases disposed in 2008. The most significant change with an increase in dispositions was the Probate/Adoption category with an 18.54% decrease from 2007 dispositions.

2008 WEIGHTED CASELOAD

Several years ago Indiana began evaluating caseloads in trial courts with a weighted caseload measurement system. This system, which is highlighted further in other parts of this report, revealed a shortage of judicial officers statewide. In 2008, the overall state utilization average for courts is 1.25, suggesting that Indiana courts are operating at 25% above optimal capacity. Put another way, each Indiana judicial office would need another one-fourth person just to operate at capacity. Despite its many benefits, however, the weighted caseload measurement system addresses only available judicial officers and does not evaluate the vital role that support staff plays in the efficient operation of the court system. Many courts that reflect a need for additional judicial officers may operate efficiently as a result of the efforts of the support staff and the effective use of

technology to maintain records and process cases.

During 2007, the Judicial Administration Committee of the Indiana Judicial Conference began a major academic study of the Weighted Caseload process. It involved a detailed study of thousands of judicial actions in a new time study. In total, 32,627 actions were reported in 149 courts in 47 counties, including 20 Drug Courts. The results are expected to enhance the Weighted Caseload system and will be released in early 2009.

2008 FISCAL HIGHLIGHTS

Indiana's trial courts are financed primarily through county general revenue and a substantial portion of it comes from local property taxes. State General Fund revenues pay judicial salaries, appellate level courts, defray some of the expenses associated with indigent criminal defense and guardian ad litem services for abused and neglected children, court interpreter services, pro se support, civil legal aid, Family Courts and Drug Courts. City and town funds pay for the respective city and town courts, while the townships in Marion County (the most populous Indiana County) fund the Marion County Small Claims Courts.

Property taxes have been a stable source of funding for the operation of the state's trial courts for many years. However, significant taxpayer angst recently has prompted some legislative changes to the property tax system. In response in part to taxpayer concern, Governor Mitchell E. Daniels appointed former Governor Joseph E. Kernan and Chief Justice Randall T. Shepard to a task force to examine ways to streamline government in order to lessen the property tax burden. One of the 27 recommendations of what has become known as the "Kernan-Shepard" report was to shift the cost of trial courts from the county to the state. Whether any changes

are made is up to the legislature and the executive.

The fiscal data shows an overall increase in 2008 expenditures and revenues. Total expenditures by the state, county and local governmental units on the operation of the judicial system increased 7% from 2007.

All courts in the state, including city courts, town courts, and Marion County Small Claims courts, generated a total of \$282,342,183 in revenue. Of that amount, \$139,014,402 (49%) went to state level funds and \$124,412,093 (44%) went to a variety of county level funds. The remaining \$18,915,688 (7%) went to various local funds. An additional \$2,091,704 was generated by Marion County Small Claims Courts and paid to constables for service of process.

The state of Indiana spent \$130,632,111 during fiscal year 2007/2008 on the operation of the judicial system. The counties, which report on a calendar year basis, spent \$240,954,228; the cities, towns, and townships spent \$16,547,247 on their respective courts, for a total annual expenditure of \$388,133,586. the total revenues generated by the courts from the total expenditures results in a net cost of \$16.59 per Hoosier to operate the judicial system.

FINAL NOTE

The production of this report would not be possible without the diligent work of hundreds of Indiana judges, court employees, and clerks who ensure access to justice and provide exceptional service to the citizens of Indiana. The Division is grateful to them for all of their assistance and to our own staff who coordinate the entire production of the Indiana Judicial Service Report each year.

STATE OF THE JUDICIARY

"A Court System for Tough Times"

State of the Judiciary Address to a Joint Session of the Indiana General Assembly by Chief Justice Randall T. Shepard January 14, 2009

Governor Daniels and Members of the General Assembly:

There was a time when people who worked in the judiciary thought of their task solely in terms of the rulings – guilty/not guilty, liable or not liable, sustained or overruled. Judges were people who waited for what walked in the door, listened to the evidence and considered the law, and then ruled for one side or the other. The courtroom was thought of as a place of relative detachment from the hub-bub in the rest of life.

In fact, the work courts do is intimately connected to all of society. When the inevitable disputes of daily life arise, people rely on courts to resolve disputes as quickly and cheaply as possible, providing confidence that laws are actually enforced, on some reasonable timetable, at some reasonable expense. Can contracts be enforced, family disputes resolved, criminal violators held accountable? Society runs on the trust that the answer to all these will mostly be yes. Just as trust in the mechanics of finance empowers the real economy, effective and reliable courts are a key part of the engine that keeps America going.

Effective and reliable courts are especially important in times when the public and private sectors are so pressed. My speech today focuses on how the fallout of the recession shows up in courts, and how Indiana's courts are doing our part to contribute toward recovery.

THE PRESSURE ON FAMILIES

It but speaks the obvious to say that a bad economy puts pressures on families - many times in ways that affect children. We see this in a rising number of new cases about abused and neglected children.

This development renders all the more important and timely the decision of the 2008 General Assembly to reorganize Indiana's effort to protect children in need of services and children in the delinquency system. The decision to transfer finance for the care of such children from the counties to the state was partly a matter of property tax relief, but it is also giving Indiana the chance to create a safety net for children that is better staffed, better coordinated, and more purposeful than ever. Governor Daniels signed this legislation in March. The executive and judicial branches have acted with remarkable cooperation and a sense of urgency to make ready for this opportunity. A host of joint committees worked out the details for this new initiative. Hundreds of court and Department of Child Services staff went through training before year's end and we were ready when the launch occurred a week ago last Friday. House Bill 1001 was the single largest financial commitment to the needs of troubled children in state history, and we are determined that it will make a difference in their lives.

Wrapped inside this initiative is a small story about efficient government. Among the features of this new world is the electronic exchange of information on

iuvenile cases between iuvenile probation officers. the courts. and the DCS caseworkers. Our trial court technology staff, led by Mary DePrez, collaborated with DCS to construct on very short order the computer technology to make this happen. They did it in-house, without General Fund money, and it too was up and running by last week. The internal design of this system saved time and money, but more to the point it will permit services and placement for threatened or troubled children more quickly and more effectively. And it will allow Indiana to maximize the amount of federal reimbursement for providing services to children. Indiana has over time left tens of millions of dollars on the sidewalk. No more!

With abuse and neglect on the rise, it is all the more urgent that we provide threatened children with an advocate, a guardian ad litem or a court appointed special advocate. These advocates do speak up for children, but they frequently do more than that. They are often the only point of stability in a child's world. A recent session of the General Assembly enacted Governor Daniels' proposal that all abused and neglected children should have such an advocate. Indiana has approached this need in a way that is both humane and costefficient, by recruiting community volunteers. Thousands of citizens have volunteered their time. You gave us the money to recruit and train an even larger corps of volunteers. Last vear new volunteers signed up at record levels - up 50% in one year, thanks in part to a large cadre from the Indiana Retired Teachers Association.

Some of the family stress that creates more cases of abuse manifests itself as domestic violence. We have created an electronic system that notifies law enforcement as soon as a domestic violence protective order is issued. We now have this system up and running in 72 counties, including Lake and Marion. Jackson County and Ohio County began

using it last week, and the day before yesterday it went online in South Bend. It is a line of defense which we have financed with federal funds and it is literally saving lives. Building better protection against domestic violence is not something you postpone in hard times, it's something you race to accomplish.

You can certainly see hard times in a criminal court. The defendants we see there run the gamut from hardened felons to people who commit a misdemeanor and find themselves so embarrassed that they sit up and fly right and we never see them again. Most of the people fall in between, and most serve their time on probation or in community corrections. About six times as many people are on probation or community corrections as there are at the Department of Correction. We have to be as smart as possible at matching sanctions to fit the offense and the offender. And we are trying to do this in multiple ways.

First, challenging as it is to find funds to launch new ventures, we have strengthening local correctional been programs. We created new drug courts last year in Valparaiso, Kokomo, and Tell City, bringing the total to 29. Independent research on Indiana's drug courts demonstrated that they produce a lower reoffense rate, and drug courts produce a better employment rate for offenders, all at lower expense than other more traditional penalties. We began two new drug and alcohol programs, and three new re-entry courts for returning offenders, based on the successful model started in Ft. Wayne. We devised a system for safely transferring probation supervision across county lines, a system that should promote both public safety and the employment of offenders. And we are at work on a new risk assessment system that will help courts and law enforcement sort out the errant sheep from the truly dangerous. This is good for public safety, and good for the state's economy.

THE FORECLOSURE CRISIS

As you know, Indiana's courts and Indiana's lawyers have created a system – now emulated by several other states – to organize and support attorneys who are willing to volunteer their time to citizens with civil legal problems who cannot afford to hire a lawyer. In addition to these pro bono lawyers, Indiana has over a thousand trained and certified mediators who help people resolve disputes on their own and avoid the time and cost of trial.

We believe that these lawyers and mediators and judges can help with one of the growing challenges people face: mortgage foreclosure. Indiana is no longer number one on the national list of hurt, but foreclosures in our state have risen fifty percent in five years. Law and policy on these subjects is made in the General Assembly and in the Congress, but whether courts are adroit at carrying out these policies in individual cases is crucial to homeowners, to landlords and tenants, and lenders. Sorting out when loan modification may be feasible and when it is not and whether there's a way that people may manage to stay in their homes, or not, and doing that as promptly as possible, takes knowledge, skill, and commitment.

As you know, Indiana's effort on the foreclosure problem is being led by Lieutenant Governor Skillman. She and the Indiana Housing and Community Development Authority have created the Indiana Foreclosure Prevention Network, which includes lenders. government agencies, housing counselors, and community non-profits. I have told the Lieutenant Governor that the judicial branch would like to join this campaign, and she has readily agreed. Whatever else we are able to contribute. I promise you this: by summer Indiana will have trained more judges and pro bono lawyers and mediators to help people facing foreclosure than any other court system in America.

INTERNAL COST-SAVINGS

I want you to know that we will manage our own work in ways that contribute to making budget. As you know, we joined in the decision by Governor Daniels and the leadership of the General Assembly that froze our own pay and that of our staff. But, we are engaged in helping the state's finances in other ways.

First, this time last year we had just launched a new electronic traffic citation Gone are handwritten traffic svstem. tickets: the offender's license registration are scanned instead, and a legible ticket printed. Gone too is all the time needed to enter and re-enter the information generated by Indiana's 600 law enforcement agencies. That new system, eCWS, is now in the hands of the State Police and 57 other police and sheriffs' departments (this month Floyd County, Griffith, New Albany, and Pulaski County will start using it.) It saves time and money wherever we deploy it.

Second, since this time last year we have achieved universal use of our system to enable Indiana's courts to send information about traffic cases to the BMV electronically, saving thousands of dollars in paper and data re-entry. And, this achievement will protect for Indiana some \$34 million in federal highway funds.

Third, on the revenue side, how much the State can collect in delinquent tax - and how quickly the collections come in depends in part on how promptly the Department of Revenue can process tax warrants through the trial courts. worked with Revenue to construct computer technology that sends tax warrant information electronically to county clerks for free. This will produce not a massive but a tangible contribution to the revenue forecast. We'll keep looking for other such opportunities.

PLANNING FOR TOMORROW

Moments like the present, when great leaps forward are not in the cards, are a good occasion to map out the future. The Board of the Judicial Conference of Indiana has spent the last few months planning for the long-range future of our state's courts. The Board consists of judges elected by our trial judges. A committee of the Board led by Judge Terry Shewmaker of Elkhart and Judge Mark Stoner of Indianapolis has issued a working document, now being discussed in local meetings. It focuses on upgrading judicial and staff education, on building collaboration among judges in counties and between counties, accelerating state support for trial court operation, and on sorting out the multiple selection systems by which Indiana chooses judges. We believe that the end product will be a blueprint for an even stronger court system, a blueprint drawn by trial court judges.

AN ANNIVERSARY THAT PROMPTS HOPE

Governor Daniels quoted Abraham Lincoln in his speech on Monday, and I want to close by telling you about the judiciary's own way of observing the two hundredth anniversary of Lincoln's birth. Abraham Lincoln was many things: a great President, the Great Emancipator, a great Hoosier. He was perhaps Indiana's greatest contribution to American history.

He was also a first-rate lawyer and energetic public citizen, whose an experience as a lawyer gave him special insight into why making law, executing law, and adjudicating law have been so important to the success of what Washington called "the American experiment." These are lessons about our national life and about citizenship that are worth celebrating and re-telling. And so, on Lincoln's birthday, February 12th, with the help of teachers and the State Bar and local bars, and others, hundreds of judges and lawyers will go to Indiana's classrooms to talk with tens of thousands of students about Lincoln the President, Lincoln the lawyer, Lincoln the citizen, and about the kind of engaged citizens we want those students to become.

In the midst of so much gloom, this will be a message that conveys hope about the future of our nation and our state.

2008 Report of the Division of State Court Administration TABLE OF CONTENTS

Contents of this subsection of the annual report are available on the Internet at the Indiana Supreme Court website at www.in.gov/judiciary/admin

| Inti | rodu | ıction | 11 |
|------|-------|---|----|
| Tria | al C | ourt Management | |
| | 1) | Judicial Service Reports | 13 |
| | 2) | Weighted Caseload Measures and Caseload Allocation Plans | 13 |
| | 3) | Access to Court Records and Requests for Bulk Distribution of Court Records | 15 |
| | 4) | Deployment of Trial Court Information on the Internet | 16 |
| | 5) | State Office of Guardian Ad Litem/Court Appointed Special Advocate | 16 |
| | 6) | Family Court Project | 17 |
| | 7) | Approval of Local Alternative Dispute Resolution Plans for Domestic Relations Cases | 18 |
| | 8) | Electronic Filing and Electronic Service Pilot Projects | 19 |
| | 9) | Information Management | 19 |
| | 10) | Certified Court Interpreter Program | 20 |
| | 11) | Protection Order Proceedings | 21 |
| | 12) | Continuity of Operations Planning for the Trial Courts | 21 |
| | 13) | Court Reform Grant Program and Education Grant Program | 22 |
| Со | urt S | Services | |
| | 1) | Accounts Management, Payroll and Claims, Judicial Benefits Coordination | 23 |
| | 2) | Employment Law Services | |
| | 3) | Special Judges and Review of Disciplinary Grievances | 24 |
| | 4) | Senior Judge Program | |
| | 5) | Providing Assistance with Local Court Rules | 25 |
| | 6) | Temporary Judicial Service | 25 |
| | 7) | Civil Legal Aid Fund | 26 |
| | 8) | Court Improvement Program Grant | 27 |
| | 9) | Communication Link with Judges and Clerks | 28 |
| | 10) | The Court and the Press | |
| Tec | chno | ology | |
| | 1) | Trial Court Technology and Automation | 29 |
| | 2) | Appellate Court Automation and Technical Services | 32 |
| Co | mmi | issions and Committees – Staff Support | |
| | 1) | Judicial Nominating Commission/Indiana Commission on Judicial Qualifications | 33 |
| | 2) | Rule Amendments and the Supreme Court Committee on Rules of Practice and Procedure | 34 |
| | 3) | Public Defender Commission | 34 |
| | 4) | Indiana Conference for Legal Education Opportunity (CLEO) | 35 |
| | 5) | Commission on Race and Gender Fairness | |
| | 6) | Committee on Self Represented Litigants | 36 |
| | 7) | Supreme Court Records Management Committee | 37 |

2008 REPORT

DIVISION OF STATE COURT ADMINISTRATION

In 2008 the Division of State Court Administration continued to work to improve the level of service it provides to Indiana's trial courts and the citizens of Indiana who depend on our judicial system for the resolution of disputes.

Great strides forward were made in specific areas of assistance for local trial courts including media relations, expanding automation of the trial courts, a new cash grant program and interactive online products to address *pro* se matters.

In regard to media relations, the Division assisted in the hiring of the Supreme Court's first full-time Public Information Officer. Former television news anchor Kathryn Dolan is now providing media advice and high profile case assistance to Indiana's judiciary, developing positive relationships with the media and working closely with the Community Relations Committee of the Indiana Judicial Conference.

In addition, the Division continued its efforts to make sure that Indiana's trial courts were prepared for an emergency or disaster that threatened their operations. When a powerful storm blew a large portion the roof from Morgan County's of courthouse in February 2008, the Division dispatched senior staff to provide on-site assistance and help the courts file a petition with the Supreme Court Administrative Rule 17, requesting the tolling of certain time limits. In early 2008, the Division engaged a consultant to assist counties with developing Continuity of Operations Plans and who provided service to court systems in Lake, Clark, Howard, and Allen counties. In late 2008, the Division began taking steps to hire a fulltime employee to assist with Continuity of Operations Planning.

With the help of the Division, the Supreme Court Judicial Technology and Automation Committee (JTAC) in 2008 continued its massive roll-out of its multifaced case management system known as Odvssev. Following deployment activation of Odyssey in Monroe County and Marion County's Washington Township Small Claims Court in December 2007. deployment of Odyssey continued to seven other courts. In 2008, Odyssey went "live" in DeKalb, Warren, and Tipton counties, and in Marion County's Franklin Township Small Claims Court and Center Township Small Claims Court, the busiest small claims court in Marion County. In addition to the expansion of the case management system, JTAC continued to develop and implement an array of related court services that, like the case management system, are provided at no cost to the counties. Cutting edge technology projects that save courts time and money, provide better service to the citizens and enhance public safety, such as online Protective Order Registry, electronic transmission of driving offense data from the court to the Bureau of Motor Vehicles, and the Electronic Citation and Warning System (commonly known as "eticketing") were also expanded. Division staff also continued development of the Indiana Courts website, which was visited nearly 1.9 million times in 2008, providing visitors with news, information, video and documents about Indiana's appellate and trial courts.

The Division was also central in a new effort to provide cash grants to the Indiana trial courts that are interested in trying new and innovative ways to improve

the delivery of justice to their constituents. The Court Reform Grant program is funded by capturing federal reimbursements for Title IV-D child support work. In 2008, the Division awarded a total of \$160,000 to six courts to study specific problems with a promise of an additional \$40,000 for each project if the studies yield tangible results needing implementation. The topics range from improving court caseload performance, a unified court administration for a multicourt county, a multi-county drug court, and enhanced court reporting technology.

As part of the Court Reform Grant initiative, the Division and the Indiana Judicial Center collaborated with the Indiana Judicial Conference in a wide-ranging strategic planning effort. Topics investigated during the continuing inquiry included statefunding for trial courts, a consolidated statewide court system, uniform judicial selection, enhanced educational requirements for judicial officers, and an examination of the current makeup of Indiana's 14 judicial districts.

While assisting with this overarching effort, the Division also worked to alleviate the burdens that trial courts face on a dayto-day basis. Using state Family Court Project funds, the Division developed and produced an interactive video on DVD that is designed to assist litigants without lawyers navigate their domestic relations cases. The video, Family Matters, is broken up into small segments, some as short as seconds. to provide meaningful information regarding the issues they will face in the course of their case. It is on the iudicial system's website and on YouTube.

Along with this brief introduction, the following pages will provide additional information on the many ways the Division is working to help Indiana's judiciary become more productive and efficient.

TRIAL COURT MANAGEMENT

1) JUDICIAL SERVICE REPORTS

As required by Indiana Code § 33and Indiana Supreme Court Administrative Rules 1 and 2, the Division collects and publishes information on the caseload and fiscal activities of all courts and probation departments throughout the state. The collection of statistical data concerning the operation of Indiana's courts and their offices is one of the essential functions of the Division. The information is published annually in The Indiana Judicial Service Report and The Indiana Probation Report. This data provides the empirical basis for policy decisions by both the Indiana Supreme Court and the Indiana General Assembly, and also provides important management information for individual courts.

Indiana trial courts and probation departments submit statistical reports. including quarterly statistical reports (caseload, probation supervisions and Juvenile Law Services information) and financial reports to the Division online using the Indiana Courts Online Reports (ICOR) system. Originally launched by the Division with the cooperation of its Judicial Technology and Automation Committee (JTAC) section in 2006 to enable courts to file Quarterly Case Status Reports (QCSR) online, the use of ICOR to file all required statistical reports electronically became mandatory in 2007. The electronic filing of statistical reports not only expedites the Division's publication of the annual reports. but also provides greater ability to analyze the data when reviewing court services.

2) WEIGHTED CASELOAD MEASURES AND CASELOAD ALLOCATION PLANS

Indiana uses a weighted caseload (WCL) measurement system to analyze the statistical caseload data collected from the courts and report on judicial resource needs. The WCL measurement system is designed to provide a uniform, statewide method for comparing trial court caseloads, and each April, the Division publishes on the Indiana Judicial website a Weighted Caseload Report for the previous calendar.

Indiana Supreme Court Administrative Rule 1(E) requires the courts of record in a county to implement caseload allocation plans to reduce disparity in the distribution of cases among the courts of record in the county. Based on the weighted caseload measures, the difference in utilization between any two courts of record within a county should not exceed a variance of 0.40. Courts of record in a county must submit plans, or revalidate their current plans, not less than once every two years.

Indiana's WCL system was first developed in 1993-1994 by a committee of the Indiana Judicial Conference and the Division, with the help of a consultant with nationally recognized expertise in weighted caseload measurement systems. system was updated in 2002 and another update began in the fall of 2007. The committee and the Division, along with statistical consultants, throughout 2008 on the update, with a final report to be released in early 2009. Indiana's caseload measurement system is based on time studies and actual case file audits and ascribes relative "weights" or "counts" to the different types of cases.

The Indiana Supreme Court has defined 34 different case types that are assigned different weights for the weighted caseload measurement system.

(Administrative Rule 8 identifies 35 case types but CB—Court Business does not receive a weight). Without a weighted system, each of these case types, whether murders or infractions, such as speeding tickets, would receive a weight or count of "one." A WCL system provides a relative comparison between the different case types and allows courts and court policy makers to determine the sort of resources that would be necessary to handle the courts' caseloads.

The original study involved more than 200 judicial officers who maintained time sheets for specific periods. During the first phase of the study, the committee developed a list of specific case actions that occur before, during and after a case, such as prejudgment hearings, trial preparation, motion practice, plea/admissions hearings, bench trials, settlements, jury trials, opinion drafting, order issuing, sentencing, post judgment hearings (for example, probation revocations, petitions for support and custody modifications), and research. During the second phase, the participating iudicial officers then maintained time sheets detailing how much time each of these particular actions required. The third phase involved the audit by the committee and its consultants of thousands of randomly selected case files, some already closed for many years, and other still active. This audit revealed how frequently each of the specific case actions occurred in a particular case type. The consultant then analyzed this data to determine the statewide average of how frequently these actions occurred in particular case types and how long they took. The analysis resulted in the establishment of a relative time, in minutes. for handling each of the 34 case types.

The committee also derived an average number of minutes available to every judicial officer in a calendar year for handling case-related activities. This number represents an average 40-hour workweek, reduced by time for events or obligations such as vacations, illness,

administrative responsibilities, continuing legal education, community activities, and public outreach.

The WCL system is used to evaluate new filings. It allows courts to forecast the amount of judicial time that would be necessary to process the cases being filed in a particular court or county.

The weighted caseload measures system is intended to apply only to new case filings. However, each year the WCL baseline shifts somewhat during the year due to the transfer of cases among the courts, because of change of venue from the county or the judge, judicial recusals, special judge service, and other shifts of judicial time or cases. These shifts result in a temporary change of utilization. These temporary, adjusted utilization figures are reported in the "Temporary Adjusted Weighted Caseload" report charts.

The information in the "Temporary Adjusted Weighted Caseload Report" does not change the fundamental filing patterns in the trial courts. It reflects some of the ways that courts shift caseloads and resources, sometimes in order to deal with uneven caseloads. Because these shifts are temporary, they should be used only as an additional reference and not as the baseline of the weighted caseload statistics. This temporary adjusted WCL data lets courts see how the shifting of caseloads and judicial resources affects utilization and allows them to develop caseload plans that keep utilization disparity to a minimum.

Because the WCL system is based on statewide averages, it is important to recognize that it encompasses cases that are dismissed before any action is ever taken by a court, cases that are settled, cases that are reopened numerous times, and cases that require weeks to try. In addition, averages do not reflect specific local differences that may affect a particular county or court.

The 2007-2008 WCL update and revalidation study procedure mirrors the original study, but this most recent study by the Judicial Administration Committee and the Division examined only selected case types. Among the case types studied were all criminal felony case types, Juvenile Child in Need of Services (JC), and Termination of Parental Rights (JT) case types. Post Conviction Relief (PC) cases were reviewed for the first time. Also for the first time, a study of Drug Courts was conducted using the same protocols.

In total, 32,627 actions were reported in 149 courts in 47 counties, including 20 Drug Courts. Nearly 3,200 case files were audited by the researchers and consultants who assisted with the study. The results are expected to enhance the Weighted Caseload system and will be released in early 2009.

In order to assist policy makers in accurately assessing a county's need for additional judicial officers, the Division also publishes a report on the relative severity of judicial resource need. While the WCL system provides a tool for assessing the need for additional judges within a county based on the number of cases being filed in the county, the "relative severity of need" concept provides a relative comparison of the need for new judges in each county.

This concept is best illustrated by an example. If the report indicates that County A and County B each need 2 additional judges, it may seem that their need is identical. However, if County A already has 10 judges and needs 2 judges, it means that each of the 10 judges has to carry 120% of the expected caseload. On the other hand, if County B only has 2 judges and needs 2 more, it means that each of its existing judges is already handling double the expected caseload. Obviously, the "relative severity" of County B's need for new judges is far greater than the need of County A.

The Weighted Caseload Measures report appears in this Volume in the Indiana

Trial Courts Annual Report section and also is available at www.in.gov/judiciary/admin/courtmgmt.

3) ACCESS TO COURT RECORDS AND REQUESTS FOR BULK DISTRIBUTION OF COURT RECORDS

Administrative Rule 9 addresses public access to court records. The rule governs all case and administrative court records maintained and generated by every court and court agency in the state court system. The most novel concept in the rule is the requirement that information not available for public access must be filed on light green paper. One significant provision in the rule requires that the Division review and grant or deny requests for nonconfidential bulk compiled or court information under parameters set out in the rule. Administrative Rule 9 defines "bulk distribution" as "the distribution of all, or a significant subset of the information in court records in electronic form, as is, and without modification or compilation." This duty also involves the development and execution of user agreements between the Division and the requesting parties. The agreements expire annually, but may be renewed. During 2008, the Division received 15 renewal requests for bulk records and executed the requisite user agreements. A list of the approved bulk records requesters, along with copies of their user agreements, found be www.in.gov/judiciary/admin/courtmgmt/bulkdata. Many trial courts post court information on the Internet as permitted by Trial Rule 77(K). If a court contracts with a third party vendor to do so, the vendor must also execute a bulk data user agreement with the Division.

Education about and assistance with the application of the provisions of Administrative Rule 9 on public access to court records continues to be a significant Division function.

4) DEPLOYMENT OF TRIAL COURT INFORMATION ON THE INTERNET

Rapid advancements in technology and the efficiency it affords have prompted some of Indiana's courts to seek ways to post docket information on the internet. In an effort to both encourage and ensure that only the public court information is deployed and deployed appropriately, the Court promulgated Trial Rule 77(K). This rule provides that before any court or clerk deploys any court information on the it must Internet, seek and receive authorization from the Division.

During 2008, Division staff reviewed and approved many such requests. The list of approved counties can be viewed at www.in.gov/judiciary/trialcourts/tr77-

approval.html. Of the 92 counties in Indiana, 52 have been approved to post their docket information. In addition, 5 city post their docket information courts pursuant to Trial Rule 77(K). Most courts post chronological case summaries (CCS), parties and calendar information. Late in 2007, Monroe County and Marion County Small Claims Division, Washington Township, began posting the CCS, parties and calendar information online through the Odyssey case management system.

The Division's Judicial Technology and Automation Committee (JTAC) staff, which is responsible for the development and maintenance of the Indiana Judicial website, developed individual web pages for each of Indiana's counties, listing contact information for all clerks and courts. The county websites also contain other useful information such as the local court rules, directions to the county courts, and photographs of the often architecturally unique courthouses. The local websites are

listed at www.in.gov/judiciary/trialcourts/. The websites are continually updated when the Division receives or approves additional rule related information.

5) STATE OFFICE OF GUARDIAN AD LITEM/COURT APPOINTED SPECIAL ADVOCATE

Guardian ad Litem and Court Appointed Special Advocates serve as representatives of abused and neglected children in Child in Need of Services, or "CHINS," cases. In 1989, the General Assembly first funded a program for Guardian Ad Litem and Court Appointed Special Advocate ("GAL/CASA") services, to be administered by the Division.

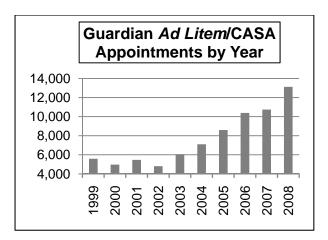
Through this program, counties that operate a certified GAL/CASA program receive matching state grants based on a statutory formula. To be certified, programs must comply with the Supreme Court's GAL/CASA Program Standards and Code of Ethics, and provide annual statistics, a budget and a financial statement regarding the use of the grant funds. The Division's State Office of GAL/CASA ("State Office"), through its State Director and Program Coordinator, oversee the certification process and ensure compliance with the program standards. The State Office also holds an annual conference and provides training and support services for local GAL/CASA programs.

Sixty-five of Indiana's 92 counties were certified and received state GAL/CASA matching funds in 2008. These programs were staffed by 211 paid personnel. Of the 65 counties with volunteer-based programs, 33 counties had court-based programs, 21 counties had programs that were separate non-profit entities, and 11 counties had programs that were operated under the umbrella of another non-profit entity. The remaining 27 counties appointed either attorney GALs or

utilized other, paid GALs. The State Office also began developing volunteer based CASA programs in four new counties in 2008; these programs will hopefully be certified and received state funding in 2009.

There were at least 2,498 active GAL/CASA volunteers statewide in 2008 including 911 newly trained volunteers. Due to additional funding, GAL/CASA programs increased the number of new volunteers by 50% in 2008. GAL/CASA volunteers advocated for 6,737 children in CHINS cases and 2,011 children in termination of parental right cases that were filed in 2008. During 2008, GAL/CASA volunteers donated an estimated 422,841 hours. If the contribution of GAL/CASA volunteers is calculated using the estimated average rate paid to non-volunteer appointed GALs (\$50 hourly), the volunteers contributed an estimated \$21 million dollars to the State of Indiana.

On November 21, 2008, the State Office held its annual meeting GAL/CASA directors and staff, and on November 22, sponsored the Twelfth Annual Indiana GAL/CASA State GAL/CASA Conference. Over 600 volunteers. local program staff directors, service providers and other child welfare personnel attended the conference. The State Office also provided training for new GAL/CASA program directors and held a mandatory grantees meeting in the spring for all program directors. The State Office also continued its partnership with the Retired Teachers Association Indiana ("IRTA"). A retired teacher/CASA volunteer won IRTA's 2008 Volunteer of the Year Award, which was presented to her by Chief Justice Randall Shepard at a ceremony at the Statehouse.



For more information, see the GAL/CASA statistical reports in the Indiana Trial Courts Annual Reports section in this volume.

6) FAMILY COURT PROJECT

The Family Court Project was initiated in 1999 as a cooperative effort between the General Assembly and the Indiana Supreme Court to develop models that serve children and families in our courts. The initial emphasis of the Family Court Project was to coordinate families who have multiple cases pending before multiple courts and judges.

Beginning in 2000, three pilot counties developed family court models under the administration of the Division of State Court Administration, with guidance from a statewide Family Court Task Force.

The Supreme Court established 4 Family Court Rules exclusively for the use of the family court projects. These rules address judicial notice, jurisdiction, and confidentiality issues to promote information sharing on troubled families. These rules may be found online at www.in.gov/judiciary/rules/.

The Supreme Court selects new counties to join the project every two years, and in 2008, Clark County and Vanderburgh County became the most recent additions to

the project. During calendar year 2008, twenty-three counties participated in the Family Court Project. These projects served 3,044 families and a total of 4,168 children. These projects receive assistance from the Family Court Program manager under the direction of the Division of State Court Administration.

While all projects must include some type of judicial coordination of multiple case families, programming has expanded to include non-adversarial dispute resolution and other programming for high-risk, low-income, and/or *pro se* families. The original counties remain actively involved in the Project and continue to share ideas and mentor new pilot counties.

In September, 2008, the Family Court Project unveiled Family Matters: Choosing to Represent Yourself in Court, an informational video to help litigants make an informed decision regarding provide resources for representation, securing representation if they so desire, and provide important information about the legal process and the responsibilities they will be expected to fulfill if they choose to represent themselves. The initial phase of the project created a statewide version of the video that provides general information applicable to litigants in any Indiana county. This version is posted on the Supreme Court web site www.in.gov/judiciary/webcast/ prose.html, as well as on YouTube. In addition, the video has been customized with county specific information for local use in three Indiana counties: Johnson, Lake, and Monroe. Each county has developed a local plan for using the video and integrating it into their current programming for selfrepresented litigants.

In the first six months the video was posted online it was viewed almost 1,800 times. The majority of viewers watched the video from the Supreme Court website. However, almost one-fourth of the viewers found the video through YouTube, either as

a search or as a related video to another video they were watching. The remainder of viewers found the video through other sources such as email or a Google search. Several of the chapters/sections of the video have received one or more ratings on YouTube, all of which are 5 stars.

For more information, see the Family Courts statistical reports in the Indiana Trial Courts Annual Reports section in this volume.

7) APPROVAL OF LOCAL ALTERNATIVE DISPUTE RESOLUTION PLANS FOR DOMESTIC RELATIONS CASES

In 2003, The Indiana General Assembly passed legislation authorizing the creation of alternative dispute resolution programs in domestic relations cases in each of Indiana's 92 counties. The statute was modeled after a pilot program first implemented in Allen County by Judge Thomas Felts. Indiana Code §33-23-6 permits a county to collect a \$20.00 fee from a party filing for a legal separation, paternity or dissolution case. This fee is placed in a separate fund and may be used for mediation, reconciliation, nonbinding arbitration and parental counseling in the county in which it is collected. Money in the fund must primarily benefit litigants who have the least ability to pay. Litigants with current criminal charges or convictions of certain crimes relating to domestic violence are excluded from participating.

Courts wishing to participate in this ADR program must develop an ADR plan that is consistent with the statute and is approved by a majority of the county's judges with jurisdiction over domestic relations and paternity cases. The Executive Director of the Division of State Court Administration must approve the plan, in accordance with ADR Rule 1.11. The

counties are required to file an annual report summarizing the ADR program each year. Currently there are twenty-five counties with approved ADR plans (Allen, Boone, Brown, Clark, Crawford, DeKalb, Henry, Jackson, Johnson, Lake, Lawrence, Marion, Martin, Monroe, Montgomery, Orange, Owen, Perry, Pike, Porter, Putnam, St. Joseph, Shelby, Starke, and Tippecanoe). Beginning January 2009, Delaware County will become the twenty-sixth county to begin a program.

The Division has approved plans in the following areas: mediation services for litigants; free mediation days; payment for training of attorneys and others in exchange for handling a number of mediation cases in a set period of time; parental counseling and other ADR services. Courts in various counties are creative in the use of the ADR funds to provide a wide range of alternative dispute resolution services under the statute including facilitation, conflict resolution anger management classes, classes. parenting coordination, and intensive inhome case management, all of which fall under the general categories of parental counseling and reconciliation listed in the ADR statute.

The twenty-five counties participating in the program during calendar year 2008 provided alternative dispute resolution services in 2,213 cases, which affected 2,958 children.

For more information, see the ADR statistical reports in the Indiana Trial Courts Annual Reports section in this volume.

8) ELECTRONIC FILING AND ELECTRONIC SERVICE PILOT PROJECTS

The Supreme Court approved Administrative Rule 16 to provide guidance to courts seeking to implement systems for electronic filing. The rule, which took effect

in 2006, requires trial courts that are interested in establishing an electronic filing project to submit a plan to the Division of State Court Administration. An Appendix to the rule was subsequently published to identify the necessary elements that must be included in an e-filing pilot project plan. Prior to the implementation of Administrative Rule 16, the Division, with Supreme Court approval, had approved only one e-filing plan. That project allows e-filing of probate cases only in the St. Joseph Probate Court. To date, no other trial courts have implemented e-filing under Administrative Rule 16, but Lake County has submitted a proposal.

Courts interested in implementing pilot e-filing systems must submit proposed plans to the Division, preferably following the format used in the Appendix. Pilot projects must deal with various legal issues, including compatibility with not only existing case management systems but also with Odyssey, the statewide system; fees; the archival quality of the filed information; document retention; case types included; security; accessibility by self-represented litigants; proof of service and technical issues.

9) INFORMATION MANAGEMENT

The Information Management Section assists trial courts and clerks with the application of many of the administrative rules and Trial Rule 77. The administrative rules set standards for records creation, maintenance, access, and disposal. Trial Rule 77 sets standards for case files, indexes, chronological case summaries (CCS), and records of judgments and orders (RJO).

Administrative Rule 6, which sets standards for microfilming and scanning programs, and Administrative Rule 7, which contains retention schedules concerning the disposal and the long-term retention of records, create several duties that courts and clerks must execute in order to maintain

appropriate court records. Division staff travels to Indiana courthouses and assists clerks and judges with records preservation and disposal. In 2008, staff made twenty-one (21) visits to fourteen (14) different counties.

The Information Management Section provides staff support to the Indiana Supreme Court's Records Management Committee, which in September 2008 celebrated its twenty-fifth (25th) anniversary.

10) CERTIFIED COURT INTERPRETER PROGRAM

Following the study of language and cultural barriers in Indiana courts, the Indiana Supreme Court Commission on Race and Gender Fairness recommended to the Supreme Court that a certified court interpreter program be developed for Indiana. In response, Indiana joined the National Center for State Courts Consortium, and Indiana's Court Interpreter Certification Program was officially launched in January 2003.

The Court adopted a five-part process for foreign language interpreter certification. The process starts with a two-day orientation instructing candidates on judicial procedure, protocol and courtroom decorum; the role of an interpreter; ethical issues; skills and modes of interpreting and terminology. Indiana-specific laws and rules are presented at orientation. Candidates also may practice interpreting skills and receive feedback from instructors.

The second phase is a written exam, comprised of two components. The first component, a multiple choice exam in English, tests candidates on general English vocabulary, court-related terms and usage, common English idioms, and court interpreter ethics and professional conduct. Candidates must receive at least a score of 70 percent to go on to the next phase. The second component requires candidates to

translate several sentences with legal terms from English into Spanish.

The third phase of the certification process is a two-day skills building workshop in which candidates practice skills for various interpreting scenarios and are given constructive feedback by instructors. Once a candidate completes the skills building workshop, the candidate is eligible to take the oral foreign language proficiency examination. The oral exam covers the following modes of interpretation: translation, consecutive interpreting, and simultaneous interpreting. Candidates must score at least 70 percent on all three sections in order to pass. Finally, a candidate must successfully undergo a criminal background check before becoming certified by the Indiana Supreme Court.

During 2008, Indiana tested only in the Spanish language. Fifty-one (51) candidates took the oral exam with thirteen (13) candidates passing the oral exam in its Twelve (12) other candidates entirety. passed sections of the exam. To date, Indiana has increased the pool of certified interpreters to sixty-five (65) for the state. Indiana continues to be a state leader with a passage rate on the interpreter oral proficiency examination nearly two times higher than the national average. Indiana Supreme Court continued its commitment to quality interpretation by adopting last year an Interpreter Code of Conduct which reinforces the high ethical standards expected of court interpreters in this state.

The Indiana Supreme Court also awarded \$239,250 in foreign language interpreter grants last year to 40 county court systems to encourage trial courts to use certified interpreters and to help trial courts defray the costs of interpretation. Additionally, thirty-four (34) county court systems used the Language Line Program last year for telephone interpreter services for languages ranging from Amharic to Yoruba.

Implemented in 2005, the Language Line Program allows trial courts to utilize the Supreme Court's Language Line account for telephonic interpreter services, particularly for less-regionally-familiar languages. Language Line Services is a California-based company that provides interpretation services, by telephone, in more than 140 languages. Interpreters are required to be familiar with police and 911 procedures and have hundreds of hours experience interpreting. In most instances, Language Line can provide an interpreter within minutes of initiating the telephone call.

11) PROTECTION ORDER PROCEEDINGS

The Indiana General Assembly has charged the Division with the responsibility of developing the forms used in protection order proceedings. To fulfill this duty, the Division has been working closely with the Indiana Judicial Conference Protection Order Committee since 2000 when the Indiana Supreme Court established the committee to explore ways to improve the protection order process.

The work has resulted in a comprehensive set of forms that fall into three main categories: (1) protective orders, (2) no-contact orders, and (3) workplace violence restraining orders. All forms are located on the Protection Order Forms web site that is maintained by the Division. http://www.in.gov/judiciary/forms/po.html.

Under the auspices of the Supreme Court Judicial Technology and Automation Committee (JTAC), Division staff developed and has deployed an internet based registry for protection orders (POR). For more details about the POR, see the report section on Technology in this volume. In 2008, the committee focused on three projects: revising the Protection Order Deskbook, creating and modifying the forms that are on the Protection Order website,

and working closely with the online Protection Order Registry that is run by JTAC.

12) CONTINUITY OF OPERATIONS PLANNING FOR THE TRIAL COURTS

On January 1, 2008, Administrative Rule 17 went into effect. This rule provides a procedure for the issuance of emergency orders by the Supreme Court to ensure the orderly and fair administration of justice upon petition from any trial court, or sua sponte, in the event that a natural disaster, civil disobedience, widespread disease outbreak, or other exigent circumstance requires closure of the courts or inhibits the ability of courts and litigants to comply with deadlines. Four weeks later, a severe storm caused extensive damage to the Morgan County Courthouse rendering court and clerk facilities largely unusable. The judges of the Morgan Circuit Court and the Morgan Superior Courts worked together to come up with a plan and filed the first petition requesting relief under Administrative Rule 17, which was promptly granted.

Administrative Rule 17 was invoked again several months later to address the temporary relocation of Grant Superior Court 2 due to illness of the judge and court staff related to the courthouse.

Because the Court has long recognized the importance of the continued operation of judicial institutions in the aftermath of natural or other disasters, the Chief Justice had charged the Division in 2006 to work with the Judicial Conference Court Management Committee to help Indiana's trial courts plan for disasters. The Court Management Committee designed a Continuity of Operations Plan (COOP) template that was distributed to judges at the Judicial Conference in the fall of 2006.

To further assist the trial courts, in March 2008, the Court hired a consultant to

assist pilot counties in developing their plans, building on the COOP template that had been developed by the committee. The consultant worked extensively with the first pilot county, Howard County, to help the Howard County judiciary to develop its COOP and pandemic plans for the courts. The consultant revised and built upon the templates drafted by the committee, gathered information and worked with Howard County officials to help adapt the plan for that county. He also began working with the courts in Warren, Morgan, and Allen County to help them with the development of their COOP plans.

13) COURT REFORM GRANT PROGRAM AND EDUCATION GRANT PROGRAM

In the spring of 2008, the Supreme Court launched two new grant programs, a Court Reform Grant Program administered bv the Division of State Administration. and an Education Scholarship Program administered by the Indiana Judicial Center. Both of these programs are funded from federal reimbursements for previously uncollected expenses associated with Title IV-D enforcement actions.

The Court Reform Grants are intended to assist courts in a district or county in assessing their organization and also for helping implement recommended improvements. The Division identified five project categories that would receive priority consideration:

- Development of multi-jurisdictional drug court or other Problem-solving court;
- Measuring court performance through use of CourTools, a set of ten trial court performance measures developed by the National Center for State Courts:

- Unified court administration;
- Modern jury management systems, and
- Modern court reporting technology.

Grants were awarded in 2008 to Fountain and Warren Counties to study the feasibility and logistics for developing a shared drug court for these two rural counties. Marion and Allen Counties received funding to study the use of CourTools. Marion County studied three of the CourTools measures: clearance rate, time to disposition and age of active pending caseload. In addition to these three performance measures. Allen County studied the implementation of the access and fairness and effective use of jurors tools. Clark County studied the feasibility of unifying probation services and combining core administrative functions of the four courts. A study of ways to improve criminal case processing in Hamilton County was funded as was the purchase of a Computer Assisted Translation court reporting system in Elkhart County.

The Education Scholarship Program is designed to help judges and magistrates expand their professional development by attending seminars, conferences, or other programs that are not provided by the Indiana Judicial Center. Grants awarded through the scholarship application process enable judges to attend sessions sponsored by pre-approved providers such as the National Judicial College, the National Council of Juvenile and Family Court Judges, and the American Bar Association, just to name a few, or sponsored by other providers if the programs would enhance the professional development of the judicial officer. Grants of up to \$3,000 are awarded for a session.

COURT SERVICES

1) ACCOUNTS MANAGEMENT, PAYROLL AND CLAIMS, JUDICIAL BENEFITS COORDINATION

The Division maintains and administers 21 accounts, totaling approximately \$115 million. This fiscal responsibility includes the administration of payroll and benefit programs for all state trial court judges, prosecuting attorneys, and other judicial officials paid with state funds. The annual payroll accounting for these purposes total approximately \$82 million, and cover approximately 700 As part of this "paymaster" individuals. function, the Division processes and pays more than 1,300 claims per year for special and senior judge services.

During 2008, the Division worked in concert with the Indiana Judicial Center and conducted а number of educational sessions on judicial benefits, retirement, and payroll. It updated and published, as requested by Administrative Rule 5 (A), a schedule for payment of senior judges and continued its efforts to inform constituents about the payroll and benefit In addition, the Division processes. assisted individuals with the process of navigating through the web-based benefit management system People Soft during Open Enrollment and answered questions relating to the various benefit offerings.

2) EMPLOYMENT LAW SERVICES

As well as being adjudicators, most trial court judges have the additional responsibility of being employers and office managers. Few attorneys come to the bench with the training and experience to easily take on the role of a government

employer. Trial judges have the potential for legal liability in their administrative functions, particularly employment and management decisions. Since 1996, the Division has provided an attorney who has concentrated her practice in employment law to serve as counsel to the judges on any employment-related matter. Any judge may call the employment law counsel to request any assistance desired on any issue related to the judge's role as employer. Advice given to the judges by the employment law counsel is considered privileged so that the judge may freely give information and receive the best advice. The Indiana Attorney General represents the judges if a suit is filed in court. However, the Attorney General does not represent the judges before administrative agencies, such as the EEOC or Workforce Development. The employment fill this counsel serves to gap representation. She acts as counsel for the trial courts before employment-related tribunals, administrative including EEOC, Workforce Development, and local and state civil rights agencies. If litigation is brought, the employment law counsel may also serve as a liaison for the courts with the Attorney General's office. All judges are strongly encouraged to call the employment law counsel for a consultation before terminating any employee's position. It is helpful to get advice from an objective source that understands the pitfalls for liability.

To assist the trial courts with their office management, the employment law counsel writes a regular column employment law in the Indiana Court Times. Topics are selected to reflect the questions that arise most often for the judges, both regarding current law on employment issues and management of an office. Other assistance includes templates for personnel manuals, review of personnel manuals or employee handbooks, and presentations to court staff on a variety of issues as requested by a court. Legal counsel is also provided when there are conflicts between the courts and the counties on employment issues. Training topics include the higher standard required for court employment, review with employees of the individual court's own policies, how to handle common issues that arise for employees, and sexual harassment training. If a judge has a particular subject that he or she wishes taught to the court's staff, the employment law attorney will work with the judge to create and present an appropriate training. The attorney serves as faculty for the Indiana Judicial Center education sessions.

Since 2000, a Division attorney has served as legal counsel for the Indiana Board of Law Examiners, including representing the interests of the Board in appeal hearings brought by bar applicants who have been denied permission to practice law.

3) SPECIAL JUDGES AND REVIEW OF DISCIPLINARY GRIEVANCES

The Division's legal staff serves as counsel to the Supreme Court in matters involving requests for the appointment of special judges, special masters, and senior judges. The Division staff also conducts preliminary investigations of disciplinary grievances filed against members and staff of the Indiana Supreme Court Disciplinary Commission and attorneys who are serving as hearing officers in disciplinary cases.

Supreme Court rules governing the method of special judge selection call for the establishment of local rules for selection and certification to the Supreme Court in certain circumstances. The Division monitors local rules establishing plans for special judge selection and processes requests for the appointment of special judges by the Supreme Court. In 2008, the Division received 85 new requests for special judge appointments.

4) SENIOR JUDGE PROGRAM

Since 1989, Indiana has been able to tap into an experienced pool of former judges to help alleviate the pressure of increasing caseloads. Enabling legislation provides that a former judge may apply to Indiana Judicial **Nominating** the Commission for certification as a senior judge under rules adopted by the Indiana The legislation further Supreme Court. provides that any trial court and the Indiana Court of Appeals may request that the Indiana Supreme Court appoint a senior judge to assist that court. The Division administers the senior judge program.

In 2003, the Indiana Supreme Court developed a comprehensive set of standards for the certification, service, appointment, and payment of senior judges. This rule enables the Supreme Court to allocate senior judge time to courts with the heaviest caseloads while still allowing all courts to have sufficient senior judge help (a minimum of 10 days per year) to relieve trial judges during necessary absences from the bench.

The Division's administration of the senior judge program includes processing certification applications and orders of certification, requests for appointments, weighted caseload comparisons, and orders of appointment. The Division also administers senior judge benefits and processes claims for payment of per diem expenses.

Small at first, the Indiana senior judge program has grown into an invaluable resource of seasoned judicial officers who serve at minimal cost to the state and no cost to the counties. In 2008, Indiana had 92 certified senior judges who served a total of 3,636 days. These days are equivalent to approximately 20 full-time judicial officers.

For more information, see the Senior Judge statistical reports in the Indiana Trial

Courts Annual Reports section in this volume.

5) PROVIDING ASSISTANCE WITH LOCAL COURT RULES

In 2004, at the request of its Committee on Rules of Practice and Procedure, the Indiana Supreme Court initiated a project designed to ensure that local court rules are readily available to practitioners, litigants, and the public. The Supreme Court also sought to bring uniformity to the numbering of local rules and in the process whereby local rules are amended. The result was an amendment to Trial Rule 81 which took effect on January 1, 2005 and provided for a two-year transition period.

This rule requires local courts to post their rules on the Indiana Judicial Website and to post them locally on the county website, if available, or with the county court clerk. Any proposed amendments to the local court rules must also be transparent under TR 81. Local courts must transmit in digital format proposed rules, or changes to existing rules, to the Division for posting on the official court website. They must also transmit them to local court clerks for posting on their respective websites. Finally, local courts must give notice to the officers of any local county bar association of any proposed or amended local court rule.

Trial Rule 81 gave certain duties to the Division of State Court Administration, including establishing a schedule and a format for adopting or amending local court rules. The Division has published on the Indiana Judicial Website an annual schedule and standard format for drafting, amending, and numbering local court rules.

All courts of record in the county use one set of renumbered local rules. Local court rules, historically available mainly on courthouse bulletin boards, are now published on the Internet at the official

website of the Indiana Judiciary, www.in.gov/judiciary.

The Division legal staff provides ongoing assistance to Indiana's trial courts in their efforts to propose new rules, amend existing local rules, and keep the bar and the public informed about these activities. JTAC maintains the website where these local court rules are posted. However, the primary responsibility remains with the local courts to see that their court rules are kept up-to-date and in conformity with the Indiana Rules of Court.

6) TEMPORARY JUDICIAL SERVICE

The Division oversees several programs for temporary judicial services.

Private Judges. The Indiana General Assembly has provided by statute that, in certain circumstances, litigants can agree to try certain civil cases before a private judge who is compensated by the litigants (I.C. § 33-13-15-1 *et seq.*). The Division maintains a roster of private judges and administers requests and appointments of private judges.

A person who is not currently a judge of a circuit, superior, criminal, probate, municipal, or county court, but who has served as a judge for at least four (4) consecutive years may serve as a private judge. A private judge must be admitted to practice law in Indiana and be an Indiana resident. A former judge who wishes to serve as a private judge must register with the Executive Director of the Division. The Executive Director compiles and periodically updates a list of registered private judges that is made available to the public.

Parties to an action that qualifies, who wish to have it heard by a private judge, must submit a written petition to the Executive Director requesting a private judge and naming the judge. The Executive

Director verifies that the former judge is qualified as required by the statutory provisions and then forwards the petition to the selected private judge.

The parties then obtain and file the written consent of the private judge in the court where the case is filed. The parties may present the petition and consent either contemporaneously with the filing of the case in the trial court or after the case has been filed. The regular judge of the court in which the case is filed actually appoints the private judge.

The parties pay a private judge. The compensation contract must include terms for compensation of all personnel and the costs of facilities and materials determined by the Clerk of the Circuit Court. Requests for private judges are rare, with the first one taking place in 2004 and one each in 2005 and 2006, two in 2007, and none in 2008. For the most current list of registered private judges, look on the judicial website at www.in.gov/judiciary/admin/privateiudaes/roster.html

Judge Pro Tempore. Indiana law allows a judge pro tempore (temporary judge) to sit in the place of a regular judge who is unavailable. Indiana Trial Rule 63 makes provisions for local appointments and also for appointments of such judges by the Supreme Court in cases where the sitting judge is either disabled or unavailable to serve as judge. In 2006, the Court amended Trial Rule 63 to clarify the process pro seeking for judges tempore appointments due to illness and military duty as two examples. The Division is responsible for administering requests for judges pro tempore and preparing the orders appointing them. In 2008, the Supreme Court made four pro tem appointments. The circumstances surrounding these appointments range from absences due to military service, temporary medical conditions, and vacancies created

by retirement or death that exist until the Governor fills the vacancy.

To be appointed a judge *pro tempore* the individual must be an attorney in good standing with the bar of the Indiana Supreme Court. The judge *pro tempore* has the authority of the judge that is being temporarily replaced, subject to the continuing jurisdiction of the Supreme Court.

7) CIVIL LEGAL AID FUND

Since 1997. the Division has administered the distribution \$1,000,000 annual appropriation from the Indiana General Assembly to aid qualified organizations providing legal assistance to indigent persons in civil cases. In 2007, the General Assembly increased the annual appropriation for the Fund to \$1.5 million. For calendar year 2008, the Division made distributions to 12 organizations providing civil legal aid services to Indiana's poor as follows:

| Bartholomew Area Legal Aid, Inc. | \$19,643.79 |
|---|--------------|
| Community Organizations Legal Assistance Program | \$50,830.75 |
| Elkhart Legal Aid Service, Inc. | \$24,595.28 |
| Indiana Legal Services, Inc. | \$945,516.83 |
| Indianapolis Legal Aid Society, Inc. | \$95,663.76 |
| Law School Legal Service, Inc. | \$50,830.75 |
| Legal Aid Corporation of Tippecanoe County | \$10,638.54 |
| Legal Aid Society of Evansville, Inc. | \$25,149.36 |
| Legal Services of Maumee Valley, Inc. | \$49,100.46 |
| Neighborhood Christian Legal Clinic | \$128,099.27 |
| Protective Order Pro Bono Project | \$50,830.75 |
| Volunteer Lawyer Program of Northeast Indiana, Inc. | \$49,100.46 |

These 12 organizations provided services to over 23,000 clients. Distributions are based upon an analysis of each county's civil caseload as it relates to the civil caseload for the entire state, and the number of organizations serving each county.

Data indicates that the vast majority of cases handled by these providers continue to involve domestic relations matters such as divorce, separation, custody, visitation, paternity, termination of parental rights, and spousal abuse.

Since the inception of this program through 2008, the Division has distributed \$12,250,000 in civil legal aid funds.

8) COURT IMPROVEMENT PROGRAM GRANT

The Indiana Supreme Court continued its Court Improvement Program (CIP) in 2008 under the leadership of its Court Improvement Program Executive Committee. The CIP was awarded three Court Improvement Program grants from the U.S. Department of Health and Human Services, Administration on Children, Youth and Families for basic court improvements. training and data collection and analysis. The grant funds are earmarked to improve the judicial system for abused and neglected children in foster care. Division serves as the fiscal administrator of the federal grant funds, while the Indiana Judicial Center provides substantive program administration.

Although the purpose and overall framework of the CIP are set by the U.S. Department of Health and Human Services, Administration on Children, Youth and Families, the Supreme Court and the members of the Executive Committee guide the direction of the Indiana Program with input and assistance from the CIP multidisciplinary task force.

CIP staff has been involved in the development of the Program Improvement Plan that resulted from the Child and Family Services Review conducted by the federal government in Indiana in July 2007. CIP funds continue to support the Family Court Project, the portion of JTAC's work that

affects the processing of child welfare cases, Children in Need of Services (CHINS) Drug Courts in Vanderburgh and Henry Counties, a Mental Health Court in Allen County, a Mediation and Facilitation Program in Tippecanoe County, and the Workplace Spanish® Training Program developed through a partnership with the Indiana Supreme Court and IVY Tech Community College.

In 2008, through Indiana's CIP Basic and Training grants, the CIP Executive Committee awarded sub-grants to counties and local organizations for projects and initiatives aimed at improving the child welfare system. The recipients of the subgrants include: Delaware County for a volunteer mentor and job training program for children transitioning from the child welfare system; Elkhart County for a family resource center and a system of care coordinator; Johnson, Sullivan and Marion Counties for mediation and facilitation programs; Noble County for a summer camp for youth adjudicated to be CHINS; Lake County for the production of a video to inform parents about paternity affidavits; Jasper County to establish a CASA program; IARCCA Institute for Excellence, Inc. to update and distribute two resource guides, "In the Child's Best Interest: Practical Guide to Assist Parents Through the Children in Need of Services (CHINS) Process." and In The Child's Best Interest: A Practical Guide to Assist Professionals Through the CHINS process"; Youth Law T.E.A.M. of Indiana for an Educational Advocacy Project to help address the educational needs of children involved in CHINS proceedings and to a Juvenile Court Judge to participate in the People to People Ambassador Program sponsored by the National Council of Juvenile and Family Court Judges.

Also, in 2008, training grant funds were used to sponsor a collaborative meeting on the state of affairs in child welfare. The meeting was held in conjunction with the annual meeting of

juvenile court judicial officers in June 2008. Training grant funds were also used to provide regional multi-disciplinary trainings and for the production of DVD of a Simulated Termination of Parental Rights Fact-Finding that will be available as a training tool for courts and other child welfare partners.

As required for re-application of the CIP basic grant, a data collection project was completed to survey the effectiveness of the Interstate Compact on the Placement of Children with the desired outcomes of assessing the current use and desired modifications. In accordance with the CIP Data Grant 5-Year Strategic Plan a detailed data collection and analysis project reviewing all Termination of Parental Rights (TPR) appeals in the State of Indiana from 2003 through 2007 was conducted during fiscal year 2008. The result, a forty-two page final report entitled "A Statistical Analysis of Termination of Parental Rights Cases 2003 - 2007" was presented to the Indiana CIP Executive Committee, and upon its recommendation, to the Indiana Supreme Court for review. Additionally, data collection survey tools have been developed for the Indiana Family Court Project to facilitate self-assessment of the various county programs participating in the project. and for the collection of information relating to services currently available to elderly citizens of the state in cases involving children.

The Indiana Supreme Court anticipates that the innovative programs developed through this multiple grant funding will continue to improve the delivery of services to Indiana's children.

9) COMMUNICATION LINK WITH JUDGES AND CLERKS

The Division staff continues to provide a communication link with the trial courts, clerks and their staffs through its

newsletter, the *Indiana Court Times*. In the waning months of 2007, the Division revamped the "look and feel" of the *Court Times* and moved it to its current production schedule of six issues per year. Although still called a newsletter, the *Indiana Court Times* has evolved into a colorful magazine that is published on the Indiana Judicial Website at http://www.in.gov/judiciary/admin/pubs.html as well as in hard copy.

Following the Division's successful launch in 2007 of a judicial "listserv" that enables all Indiana judicial officers to communicate and share ideas in a convenient and accessible online forum, the Division established a similar listserv for local trial court administrators in Indiana counties in the summer of 2008.

In addition, routine e-mail communications are a regular part of the Division's contact with the judiciary. The Division maintains an updated e-mail directory for all judges, magistrates, and clerks and provides JTAC-funded email service for courts and clerks who cannot fund it.

The Division also communicates with the courts and clerks via the ICOR program in relation to online statistical reporting.

10) THE COURT AND THE PRESS

The Indiana Supreme Court remains committed to encouraging the press to report on the Court and its programming. In 2008, a former television news journalist, Kathryn Dolan, was hired as the first full-time Supreme Court Public Information Officer.

During the year, there were a number of programs and cases that attracted the attention of the fourth estate. In July, the Supreme Court announced it would allow a documentary filmmaker

access to the Lake County juvenile court. Karen Grau, of Calamari Productions, said the goal of filming was to shed light on the issues facing the court and the children served by the court. Grau plans to produce six, one-hour documentary programs that are scheduled to air on MSNBC in 2009.

In September, WRTV 6 News Anchor Dan Spehler spoke about the importance of the first amendment during the Court's Constitution Day program. Students signed a replica U.S. Constitution as part of the program. The event was briefly featured on the WRTV nightly newscast.

Lilia Judson, Executive Director of the Division of State Court Administration. was featured in the Indianapolis Star in the "My Big Break" section with the headline, "US Education Was Pathway To Helping Others." The autobiographical piece detailed Judson's responsibilities with the Court and highlighted her personal and professional achievements including her Vice-President election as of the Conference of State Court Administrators (COSCA).

Also in October, Leslie Rogers Dunn, Indiana State Director of Guardian *ad Litem*/Court Appointed Special Advocates (GAL/CASA), authored an op-ed piece in the Indianapolis Star entitled "Lend Your Voice To A Child In Need." The piece generated about 60 inquiries from citizens interested in learning more about volunteer opportunities.

In addition to working with the press to disseminate information, the Court also developed methods to speak directly to the public. The Court launched a retention website to allow voters to learn about judges on the November retention ballot. The user-friendly website gave voters access to biographical information and allowed readers to learn about the decisions judges made while serving on the bench.

The Indiana Supreme Court's Division of State Court Administration released an informational video through the Family Court Project for people considering representing themselves in family law "Family Matters: Choosing to cases. Represent Yourself in Court" was designed to help people make informed decisions regarding legal representation. It provides information about the legal process and the responsibilities a person takes on when they decide to appear in court without an attorney. The video is available online and is being distributed in DVD format across the state.

In 2008, the Supreme Court worked with the media and took advantage of opportunities to directly provide information to the public in an effort to allow citizens insight about the Court and its work.

TECHNOLOGY

1) TRIAL COURT TECHNOLOGY AND AUTOMATION

Progress continued in 2008 toward improving trial court technology in Indiana when 3 more counties and 2 additional Marion County Small Claims Courts began using "Odyssey," a computer system that courts and clerks use to record and manage information on pending cases. Odyssey was installed in Warren, Tipton, and DeKalb counties and in the Center and Franklin Township Small Claims Courts in Marion County. These two small claims courts handle over 18,000 new cases each year. The Supreme Court's Judicial Technology Committee and Automation continues toward its goal to equip all Indiana courts with a 21stcentury case management system and connect the courts' case management systems with each other and with those who use and need court information. Included in the

Odyssey installation was free public access to information about the cases via the Supreme Court's website (www.courts.in.gov). Over 71,200 unique visitors used this site in 2008.

Work on developing such statewide case management system began in earnest in 2002 following authorization by the Indiana General Assembly and its dedication of a portion of court filing fees to fund the project. The project suffered a substantial setback in 2005 when JTAC and the primary project vendor terminated their relationship. Following a new, ten-month procurement process, JTAC selected Tyler Technologies, Inc., a firm with significant experience in court and government operations, to provide Indiana courts and clerks with its Odyssey product. addition to the installation of Odvssev in courts mentioned above, intensive work continued to enhance the Odyssey software to incorporate additional Indiana specific functionality for courts and clerks. In 2008, the Supreme Court contracted with Tyler Technologies to build a 'supervision' product center within the application. The supervision functionality is aimed at enhancing the unique needs of probation, community corrections and specialty courts such as drug, re-entry and family courts.

In addition to the major efforts to upgrade the Odyssey product throughout 2008, work began in additional counties and in the court with the highest volume of cases, Marion County's Traffic Court Division.

As work continued on the implementation of the Odyssey case management system, JTAC had an array of exciting developments other in 2008 involving critical interfaces between courts, law enforcement and state agencies. These interfaces reside on a secure "extranet" called INcite (Indiana Court Information Transmission Extranet), a website that is

used to exchange important information with external and disconnected user groups.

Here are the principal ways in which INcite is being used to transmit and receive critical information between courts, law enforcement and state agencies.

Electronic Tax Warrants - JTAC and the State Department of Revenue (DOR) collaborated to create a Tax Warrant interface that allows Clerks of Court to warrants electronically, process tax reducing manual data entry, making public records easily searchable and providing accurate records in a more timely manner. Almost one third of Indiana counties were processing tax warrants manually when this For counties using project started. Odyssey, the tax warrant case number, iudament and disposition is also recorded in Odyssey. The benefits of e-Tax Warrants include eliminating manual data entry, saving significant time for clerks; timely filing and elimination of "snail mail," saving both time and money by clerks and DOR; processing satisfactions immediately upon receipt: making records more accurate and up to date; public access to e-tax warrants made available through INcite; interface with Odyssey eliminates duplicate data entry; interface with Odyssey allows public records searching of data. Use of the system was launched in Monroe County in late 2007, and an additional 25 counties began using the e-Tax Warrant system in 2008.

Department of Child Services Included in the sweeping changes of House Enrolled Act 1001 signed by Governor Daniels in 2008, probation officers acquired new responsibilities related to the reporting of Title IV-E eligibility for individuals involved in juvenile delinquency cases. obligation to reimburse third-party providers shifted from the county to the Department of Child Services (DCS); however this new payment model required a process whereby data could be exchanged between probation officers in 92 counties and DCS.

JTAC and DCS began work in September and during the final months of 2008, a system was developed within INcite. The system was fully tested and poised for implementation on January 1, 2009.

Protection Order Registry (POR) Indiana trial courts regularly issue orders to protect potential victims of domestic Getting those orders into the violence. hands of law enforcement and others who need them as soon as possible after they are issued enhances the safety of those involved in domestic violence disputes. With the assistance of federal funds and a number of state and local agencies, the electronic "Protection Order Registry" (POR) notifies local, state and national law enforcement databases within minutes of a judge's order. The POR began operation in 2007, and by the end of 2008, 72 counties were using it. In 2008, 15,660 Orders of Protection, 21,728 No Contact Orders and 53 Workplace Violence Orders were created within the POR. Work is underway to deploy the POR in all Indiana counties by July 1, 2009.

Electronic Citation and Warning System (eCWS) - With federal funding and the help of law enforcement partners, JTAC developed the "electronic Citation and Warning System" (eCWS) to use scanners and other technology to increase greatly the speed at which traffic tickets are issued. The Indiana State Police implemented the system in 2007, and 48 local law enforcement agencies began using eCWS in 2008. A scanner reads the barcode on the driver license and registration, populating the e-ticket to save valuable time during stops and reduce data errors. Used in conjunction with Odyssey, thousands of traffic tickets have already been filed electronically using eCWS that previously would have been processed by hand. Work continued on the design and development of the eCWS application for the portable, handheld computers with officers from 3 agencies piloting the new system beginning in September, 2008. These efforts will put eCWS in the hands of motorcycle officers whose primary responsibility is the enforcement of traffic laws.

Marriage License e-File - More than 5,000 Indiana marriage licenses were issued through JTAC's new Marriage License e-File system in 2007. In 2008, over 13,000 new licenses were issued by 49 counties using the system. The system the handwrite eliminates need to applications and record data in paper record books. The system transfers appropriate data electronically to the Indiana State Department of Health (ISDH) and Indiana State Library. The Department of Child Services (DCS) and the Indiana Prosecuting Attorney's Council began discussions with JTAC and ISDH in order to share marriage license information in order to enhance Title IV-D child support enforcement efforts throughout Indiana.

Jury Management System – The Jury Management System project builds on the success of JTAC's nationally recognized Jury Pool Project that generates the most inclusive Jury Pool List ever available. The Jury Management System helps courts and clerks create jury lists, labels, summonses, and reimbursement records. It was piloted in 2007 in 19 Indiana counties and 19 additional counties began using it in 2008.

JTAC-BMV Project – In 2005, JTAC and the Indiana Bureau of Motor Vehicles (BMV) launched a joint initiative to help courts comply with federal requirements that demanded faster reporting to the BMV of serious violations committed by commercial drivers. By 2008, the average transmission time from courts to the BMV of certain traffic infraction information dropped from 53 to eight days. JTAC continued to work with the BMV so that SR 16s (the court abstract form) for all criminal traffic cases could be sent electronically from the courts to the BMV. By November, this work was successfully completed and today all SR 16s can be submitted electronically making it possible for an order suspending a driver's

license in a serious criminal traffic case to be placed on the individual's official driving record at the BMV by the next day!

ICOR Project — The "Indiana Courts Online Reports" (ICOR) project enables courts and probation departments to file their statistical reports with the Indiana Supreme Court over the Internet, rather than by mail or fax. These reports provide quarterly information on such matters as the filing and disposition of cases and annual fiscal information. Using this information, the Supreme Court publishes Judicial this annual Service Report, providing vital information for long-range planning and other policy decisions by the Supreme Court, the General Assembly, and others.

Indiana Courts Website (http://courts.IN.gov) - JTAC develops and maintains the Internet website for Indiana courts, containing information about Indiana trial courts, city and town courts, and county clerks, including contact information, local rules, and online tours. The website has extensive sections on Indiana appellate courts and their agencies. iudicial initiatives committees, programs and discussed in this report. Visitors can also access public court records from Odyssev and webcasts of oral arguments. Appellate opinions and the Child Support Calculator are the two most popular features of the website.

JTAC received a number of national awards in 2008 from such entities as the Center for Digital Government, the Information Integrity Coalition, and the Cygnus Law Enforcement Group.

JTAC was created by administrative rule in 1999 with a mission to assess information technology needs, and develop a long-range strategy and implementation plan for Indiana courts.

2) APPELLATE COURT AUTOMATION AND TECHNICAL SERVICES

In 2008, the Technical Services Section of State Court Administration completed three very large projects. The first was the movement of the Division's offices, as well as those of the Indiana Judicial Center, the Disciplinary Commission, the Board of Law Examiners, and the Commission for Continuing Legal Education from their old location in the National City Building to the new location at 30 South Meridian.

This expanded the courts computer network infrastructure from a two building set up with no redundant communications circuits to a three building campus infrastructure with redundant internet and mail connections.

The move to a three building campus and necessary redundancy required new switching equipment to be installed where none had existed before. It all had to be done in one weekend along with moving 100 PCs from three different floors of the prior location to three floors of the new location. The moving of the equipment began on a Friday afternoon, and by late Saturday evening the network was fully functional. By Monday the individual PCs were set up and working at each new desk.

The second major project was the incorporation of both a public and private wireless network on the three floors occupied by Court offices in the new location.

The Supreme Court agencies have a great deal of interaction with numerous judicial committees and other bar and public groups. In order to help visiting judges and others stay connected with their offices, Division staff installed a public wireless network at the new office location. The

network allows a visitor to gain access to the internet and check his mail and court network while still attending meetings. This public network is completely separate from the Court's network and provides separation and security to the internal network.

A private wireless network was also installed to provide continuous access and connectivity to all staff anywhere on the premises. This allows staff to use their laptop to connect to the Court network and have access to all computer resources just as if they were at their desk.

The third major project involved the replacement of all the Court's PCs. Every PC in four of the five agencies, all Supreme Court Chambers and Administrative offices, Court of Appeals, and Tax Court were replaced with a new PC loaded with Microsoft Vista operating system and Microsoft Office 2007.

The new versions of Vista and Office have a completely redesigned user interface. In order to provide a smooth transition to the new software several training classes were developed. While people were in training the new equipment was being setup on their desks in an effort to be as efficient as possible and have minimal downtime.

The equipment that became surplus was refurbished and provided to trial courts.

COMMISSIONS AND COMMITTEES – STAFF SUPPORT

1) JUDICIAL NOMINATING COMMISSION/INDIANA COMMISSION ON JUDICIAL QUALIFICATIONS

As required by I.C.§ 33-24-6-3(4), the Division provides legal and administrative staff support to the Indiana Commission on Judicial Qualifications and the Indiana Judicial Nominating Commission.

The Indiana Judicial Nominating Commission and the Indiana Commission on Judicial Qualifications are established by Article VII, Section 9, of the Indiana Constitution. The Chief Justice of Indiana. Randall T. Shepard, is the ex officio Chairman of both Commissions. The other six members, who serve three-year terms, are three lawyers elected by other lawyers in their districts and three non-lawyers appointed by the Governor. The Nominating Commission and the Qualifications Commission met on five occasions during 2008.

The Qualifications Commission investigates and prosecutes allegations of ethical misconduct by Indiana judges, judicial officers, and candidates for judicial office. Commission staff is available to advise judges and others about the Code of Judicial Conduct, and the Commission periodically issues formal advisory opinions about judicial ethics.

The Nominating Commission selects the Chief Justice of Indiana from among the five Justices, and it solicits and interviews candidates for vacancies on the Indiana Supreme Court, the Indiana Court of Appeals, and the Indiana Tax Court. The

Nominating Commission also certifies former judges as senior judges.

Information for Calendar Year 2008

| Senior Judge Certifications | 28 |
|------------------------------------|----|
| Senior Judge Recertifications | 82 |
| Senior Judge Certifications Denied | 2 |

| Complaints Received Alleging Code of Judicial Conduct Violations | 326 |
|--|-----|
| Complaints Dismissed | 305 |
| Inquiries or Investigations | 21 |
| Commission Concluded No Misconduct Occurred | 4 |
| Private Cautions Issued | 3 |
| Commission Admonition Issued With Judge's Consent | 2 |
| Formal Disciplinary Charges Filed | 2 |
| Resolved by the Supreme Court of Indiana | 1 |
| Public Hearings | 1 |
| Pending Matters 12/31/08 | 7 |

A more detailed report about the Commission, its members and activities is published in the Indiana Supreme Court Annual Report, and may be found at www.IN.gov/judiciary/jud-qual.

2) RULE AMENDMENTS AND THE SUPREME COURT COMMITTEE ON RULES OF PRACTICE AND PROCEDURE

The Executive Director of the Division serves as Executive Secretary of the Indiana Supreme Court Committee on Rules of Practice and Procedure and, together with Division legal staff, assists the Committee and the Supreme Court in drafting and promulgating amendments to the Indiana Rules of Court.

The most prominent rule amendments adopted by the Court in 2008 dealt with: 1) a revision of the Code of Judicial Conduct; 2) amending the Rules of Evidence relating to the admission of

hearsay testimony against a party who has engaged in or encouraged wrongdoing that procured the unavailability of a witness, and establishing a preponderance of the evidence as the standard for resolving questions of fact in determining the admissibility of evidence; 3) amending the Administrative Rules concerning the use of telephonic and audiovisual telecommunications; 4) amending the Rules Criminal Procedure to establish procedures for transferring probation supervision between counties; 5) amending the Tax Court Rules to provide for use of mediation and 6) amending the Appellate Rules to direct interlocutory appeals in death penalty and certain life without parole cases directly to the Supreme Court.

During 2008, among other issues, the Committee also devoted substantial time to studying proposals regarding: 1) recording of custodial police interrogations; 2) judge's failure to timely rule in cases; 3) residual hearsay; 4) change of venue in paternity cases; 5) refining the definition of pro bono services; 6) judicial notice and 7) the role of mediators in mediations involving pro se litigants.

3) PUBLIC DEFENDER COMMISSION

The Division is responsible for providing staff support to the Indiana Public Defender Commission. In 1989, the Indiana Legislature created a public defense fund to reimburse counties for the costs associated with indigent defense legal representation in capital cases, and in 1995 for non-capital The Indiana Public Defender Commission, consisting of eleven members, was formed to distribute money from the fund to the counties, and to create standards that encourage counties to provide quality defense in criminal cases. The United States and Indiana Constitutions mandate public defense services to indigent persons.

State law authorizes counties to reimbursements receive of 50% of expenditures for indigent defense services in capital cases and up to 40% in noncapital cases from this state fund. There are two sources of money for the public defense fund: The State Auditor distributes \$5.4 million yearly to the fund from court fees, under IC 33-37-7-9(c)(2), and the legislature appropriates money for a public defense budget from the state general fund. 2008, the public defense fund received \$14.8 million.

All 92 counties are eligible for reimbursements of indigent defense costs in capital cases, provided they comply with Indiana Supreme Court Criminal Rule 24. The Commission is required by IC 33-40-6-6 to give priority to requests for reimbursement of expenses in capital cases. In 2008, \$606,705 was distributed to the counties for death penalty defense. From 1990 to date, over \$9 million went to Indiana counties from the public defense fund to assist in defense costs of capital cases.

Currently, fifty counties qualify for reimbursement from the public defense fund for non-capital public defense expenses. These counties comprise over 65% of Indiana's population. In 2008, counties participating in the reimbursement program of the public defense fund handled 90,144 indigent defense cases — a significant increase of the 84,118 cases assigned in 2007.

The Indiana Public Defender Commission meets four times during each fiscal year to audit and approve claims by the counties. In 2008, the Commission distributed \$13.9 million to the counties on their non-capital defense requests. From 1995 to date, over \$78 million has been reimbursed to the counties from the public defense fund to assist in non-capital public defense expenses.

For more information, see the Public Defender Commission statistical report in the Indiana Trial Courts Annual Reports section in this volume.

4) INDIANA CONFERENCE FOR LEGAL EDUCATION OPPORTUNITY (CLEO)

The Indiana Conference for Legal Education Opportunity continues to forge ahead in its goal to increase diversity in the Indiana legal community. In May 2008, twenty-five CLEO Fellows graduated from the four Indiana law schools. On October 17, 2008, sixteen Fellows were sworn in as members of the Indiana Bar.

In June 2008, 26 students began the mandatory Summer Institute hosted on the campus of Indiana University Maurer School of Law-Bloomington. This diverse group consisted of seven African American males, nine African American females, two Hispanic males, three Hispanic females, three Pacific Islanders, and one Caucasian male. All twenty six students successfully completed the Institute and were certified at the program's closing banquet.

CLEO Fellows continue to make lasting impressions on the Indiana legal community. Two Indiana University School of Law at Indianapolis 2008 graduates secured law clerk positions with the Indiana Supreme Court. Finis Tatum is a clerk in Chief Justice Randall Т. Shepard's chambers, and Oni Sharp is a clerk in Justice Frank Sullivan's chambers. Chasity Thompson, CLEO 1999, Assistant Dean of Professional Development at University School of Law-Indianapolis was honored in the 2008 Edition of Who's Who In Black Indianapolis. Finally, Robyn Rucker, CLEO 1999, Coordinator of the Indiana CLEO program, was the inaugural recipient of the Early Career Achievement Award from Indiana University School of Law-Indianapolis.

5) COMMISSION ON RACE AND GENDER FAIRNESS

The Commission on Race and Gender Fairness was created by the Supreme Court in 1999 to study race and gender fairness in Indiana's justice system, among legal service providers and public organizations. The Commission is composed of members of the judiciary, bar, state and local governments, academia, law enforcement and corrections, and public Under the leadership of organizations. former Indiana Supreme Court justice Myra Selby as chair and Lake County Circuit Court Judge Lorenzo Arrendondo as cochair, the Commission makes recommendations to the Court to advance the issues of race and gender fairness for the improvement of our courts. The Division of State Court Administration provides the necessary staff support to the Commission.

In 2003, the Commission submitted its Executive Report and Recommendations to the Indiana Supreme Court. The Report, found on the Indiana Judicial Website at http://www.in.gov/judiciary/fairness, was the culmination of three years of research, public forums and focus groups all designed to assess where Indiana's courts stood on the issue of race and gender fairness. The Report contains 30 recommendations in five subject areas: Makeup of the Profession, Language and Cultural Barriers, Criminal and Juvenile Justice, Civil, Domestic, and Family Law, and Employment. recommendations continue to serve as a guide to enable to Commission to fulfill its mission to promote justice for all who enter Indiana's courts.

Notable among the Commission's achievements since its inception are the establishment of the Certified Court Interpreter Program which now boasts more than 60 certified interpreters on its registry, the 2005 Diversity Summit, the reproduction of public service posters in English and Spanish on display in Indiana's courts and

clerks offices that explain what the court "can and cannot do" for self represented litigants, and the translation of the child support worksheet, Parenting Time Guidelines and portions of the Indiana Criminal Code into Spanish

The Commission's continuing work demonstrates the Court's commitment to the principle that every litigant is entitled to equal access to justice in Indiana courts.

6) COMMITTEE ON SELF REPRESENTED LITIGANTS

The Pro Se Committee originally formed to address the needs of individuals who entered Indiana's courts without the assistance of an attorney. In 2000, the Committee launched the Citizens Self Service Center on the Supreme Court's website (www.in.gov/judiciary/selfservice). The Center is an online repository of information, resources and forms that enable an individual to navigate in our courts in relatively simple matters without an attornev's assistance. Included are forms packages for dissolution of marriage, modification of child support, and contempt pertaining to parenting time, to name a few. The Division maintains the site, and a Division staff attorney responds to inquiries and provides additional referrals and resources.

As the number of self represented litigants appearing in court continued to rise. the Supreme Court amended Administrative Rule 4(D), effective January 1, 2008, and reconstituted the Pro Se Committee as the Indiana Supreme Court Committee on Self Represented Litigants. Composed of judges, court clerks, community members, librarians, attorneys, and legal service providers, the Committee's mission is to study and recommend to the Court improvement of the practice, procedures systems for serving the self represented litigants in Indiana's courts. The Court also understands that resources for self represented litigants are not only necessary for our courts, but for its staff as well. The Division has conducted in-house training on enhanced customer service for informed referrals to individuals who call the Division, the Indiana Judicial Center and the Supreme Court seeking information and resources on self representation.

For more information on the number of self represented litigants in Indiana's courts, see the *Pro Se* Litigants statistical report in the Indiana Trial Courts Annual Reports section in this volume.

7) SUPREME COURT RECORDS MANAGEMENT COMMITTEE

The Supreme Court Records Management Committee, established by the Supreme Court through Administrative Rule 4, celebrated its 25th anniversary in 2008. Chaired by Supreme Court Justice Brent Dickson, the committee is charged with the responsibility to study the practices. procedures and systems for maintenance, management and retention of court records used by the courts and court agencies and make recommendations to the Supreme Court for modernization, improvement and standardization.

The committee's membership includes trial court judges, court clerks, court administrators, staff of the administrative agencies of the Supreme Court and the Court of Appeals, attorneys in private practice, as well as the Public Defender of Indiana, and the Executive Director of the Prosecuting Attorneys Council. Staff assistance to the committee is provided by the Division's Trial Court Management Section.

The Records Management Committee met twice in 2008 and discussed a variety of issues affecting court records

and procedures. Among the recommendations the committee made to the Supreme Court was an amendment to Administrative Rule 9 that clarifies the court's authority to manage access to audio and video recordings of proceedings, and further, sets out the protocol for handling confidential records in appellate proceedings. The committee recommended expanding the scope of Administrative Rule 14 to authorize a broader range of hearings that may be conducted with the use of telephone or audiovisual telecommunication. In addition, committee considered whether the Administrative Rule 7 should be amended to modify the retention schedule for Search Warrants and to establish a retention schedule for recordings of grand jury proceedings.

CONCLUSION

While this section highlights the many projects, projects and activities of the Division, the Division's primary focus continues to be providing first-rate service to the Indiana judiciary.

HELPFUL COURT RELATED WEBSITES

| | | Indiana Supreme Court | www.in.gov/judiciary/supreme |
|---------|------|-----------------------|-----------------------------------|
| | ırts | Court of Appeals | www.in.gov/judiciary/appeals |
| رة ا | Col | Tax Court | www.in.gov/judiciary/tax |
| | | Trial Courts | www.in.gov/judiciary/trialcourts/ |

| | = | |
|----------------------|--|---|
| | Administrative Forms | www.in.gov/judiciary/admin/forms.html |
| | Administrative Statistics | www.in.gov/judiciary/admin/courtmgmt/ |
| | Board of Law Examiners | www.in.gov/judiciary/ble |
| | Commission on Race and Gender Fairness | www.in.gov/judiciary/fairness |
| | Conference for Legal Education Opportunity (CLEO) | www.in.gov/judiciary/cleo |
| | Continuing Legal Education | www.in.gov/judiciary/cle |
| | Courts in the Classroom | www.in.gov/judiciary/citc |
| | Court Interpreter Program | www.in.gov/judiciary/interpreter |
| | Court Publications and Reports | www.in.gov/judiciary/pubs/ |
| | Disciplinary Commission | www.in.gov/judiciary/discipline |
| | Division of State Court Administration | www.in.gov/judiciary/admin/ |
| S | Drug Court Programs | www.in.gov/judiciary/pscourts/drugcourts/ |
| l se | Family Court | www.in.gov/judiciary/family-court |
| Additional Resources | Guardian Ad Litem/Court Appointed Special Advocate (GAL/CASA) | www.in.gov/judiciary/galcasa |
| tional | Indiana Court Information Technology Extranet (INcite) | https://incite.in.gov |
| ddi | Indiana Judicial Center | www.in.gov/judiciary/center |
| ⋖ | Judicial Opinions | www.in.gov/judiciary/opinions |
| | Judicial Qualifications | www.in.gov/judiciary/jud-qual |
| | Judicial Technology and Automation Committee (JTAC) including Odyssey/Case Management System | www.in.gov/judiciary/jtac |
| | Judiciary Forms (Court Forms) | www.in.gov/judiciary/forms |
| | Pro Bono Commission | www.in.gov/judiciary/probono |
| | Protective Orders | www.in.gov/judiciary/forms/po.html |
| | Public Defender | www.in.gov/judiciary/defender/ |
| | Rules of Court | www.in.gov/judiciary/rules |
| | Self Service Legal Center | www.in.gov/judiciary/selfservice |
| | Senior Judges | www.in.gov/judiciary/admin/senior-judges |
| | Weighted Caseload Study | www.in.gov/judiciary/admin/courtmgmt/wcm |

STATE COURT ADMINISTRATION STAFF ROSTER

| Abeltins | Dace | JTAC Administrative Assistant |
|----------------|-----------|---|
| Babcock | Meg | Staff Attorney |
| Beasley | Robin | JTAC Court Reporter Subject Matter Expert |
| Borschel | Lindsey | JTAC Web Coordinator/Documentation Specialist |
| Brooks | Valerie | Benefits Manager |
| Brown | Dawn | Administrative Assistant |
| Cain | Andrew | JTAC Director, MIS |
| Carey | Mary | Administrative Assistant |
| Carusillo | Tom | Director, Trial Court Services |
| Chiplis | Tim | Desktop Support Analyst |
| Christopher | Teresa | GAL/CASA Program Coordinator |
| Collins | Yolanda | Administrative Assistant |
| Cowan | Carlos | JTAC Field Support Specialist (POR) |
| DePrez | Mary | JTAC Director and Counsel of Trial Court Technology |
| Diefenderfer | Aaron | JTAC Configuration & Modification Analyst |
| Diller | James | Court Analyst |
| Dolan | Kathryn | Public Information Officer |
| Edgar | Donna | JTAC Project Manager |
| Epperson | LaJuan | JTAC Grants Manager |
| Fortwengler | John | Programmer |
| Foster | Kevin | Systems Analyst |
| Frazier | Steve | Systems Analyst |
| Genovese | Mark | JTAC Field Support Specialist |
| Gilyan | Kimberly | JTAC Business Analyst |
| Griffith | David | JTAC Staff Attorney & Project Manager |
| Grimes | Krystal | Administrative Assistant |
| Guthrie-Jones | Debbie | Administrative Assistant |
| Hammond | Bethany | JTAC Clerk & Court Subject Matter Expert |
| Harter | Justin | JTAC Senior Web Developer |
| Harvey | Mark | JTAC Business Analyst |
| Hassebroek | Ryan | JTAC Business Analyst |
| Holland | Amber | Administrative Assistant |
| Hunter | Linda | Administrative Assistant, Office Management |
| James | Angela | Court Analyst |
| Johnson | John | JTAC Business Analyst |
| Jonas Berry | Heather | JTAC Associate Project Manager |
| Jones | Tom | Records Manager |
| Judson | Lilia | Executive Director |
| Kellam | Hon. John | JTAC Senior Judge |
| Kincaid | Laura | JTAC Serior Judge JTAC Field Support Specialist |
| Kronoshek | Mary | JTAC Administrative Assistant |
| | Stephanie | Accounts/Payroll Assistant |
| Lalani Lile | | |
| | Brad | Help Desk Analyst |
| Lowe | Rusty | Director, Appellate IT Operations |
| Maguire | James | Staff Attorney |
| Meiring | Adrienne | Staff Attorney |
| Meyers | Robin | JTAC Field Support Specialist |
| Mikesell | Paula | JTAC Field Support Specialist |
| Moore | Trevor | COOP Continuity Planner |

| Moore | Robert | JTAC Deputy Director, MIS |
|-------------------|--------------|--|
| Moscrip | Lindy | JTAC Court Reporter Subject Matter Expert |
| Murphy | Michael | Staff Attorney, CIP Statistical Analyst |
| Nahmens | Gregory | JTAC End User Trainer |
| Neal | Deborah | Staff Attorney, Public Defender Commission |
| Oleksy | Loretta | Family Court Project Manager |
| Payne | Teresa | Business Analyst |
| Payne | Hon. Richard | JTAC Senior Judge |
| Perkins | Maurice | JTAC Field Support Specialist |
| Powers-Richardson | Farrah | JTAC Business Analyst |
| Rath | Robert | Director, Appellate Court Technology |
| Reeves | Erskine | JTAC Field Trainer (POR) |
| Remondini | David | Chief Deputy Executive Director |
| Robbins | Ginalee | JTAC Business Analyst |
| Rodeheffer | Brenda | Director, Office & Employment Law Services |
| Rogers-Dunn | Leslie | Director, Guardian Ad Litem/ GAL/CASA |
| Roth | Mark | Deputy Director, Appellate IT Operations |
| Rucker | Robyn | Staff Attorney/ICLEO Coordinator |
| Ruivo | Armindo | JTAC Senior Support Specialist |
| Rusk | Andrea | JTAC Web Content Specialist |
| Russell | Jill | JTAC Support Specialist |
| Scott | Marci | JTAC Court Reporter Subject Matter Expert |
| Shields | Jeff | JTAC Clerk Subject Matter Expert/Field Trainer |
| Smith | Jan | Accounts Payroll Manager |
| Steinke | Brian | JTAC Interface Manager |
| Steward | David | JTAC Field Trainer (eCWS) |
| Stites | Daryl | JTAC Web Application Developer |
| Strickland | Gaye Lynn | JTAC Business Analyst |
| Vester | Dylan | JTAC Software Developer |
| Walker | James | Director, Trial Court Management |
| Warfield | Anthony | JTAC Office/Fiscal Manager |
| Wasson | Kathy | JTAC Field Support Specialist |
| Wiese | Jeffrey | Staff Attorney, Public Defender Commission |
| Wiggins | Camille | Staff Attorney |
| Williams | ChiQuita | JTAC Associate Field Support Specialist |
| Wilson | Mary | JTAC Project Manager Deployment |

INDIANA JUDICIAL SYSTEM

INTRODUCTION

The Constitution of Indiana sets out three branches of state government: Legislative, Executive, and Judicial. Indiana judicial power is vested in a Supreme Court, a Court of Appeals, Circuit Courts and such other courts as the General Assembly may establish. The Supreme Court and the Court of Appeals are appellate-level courts, while the Circuit and Superior Courts are the county level courts of general jurisdiction. The Tax Court is a legislatively created court with appellate level and trial jurisdiction.

Traditionally, Indiana's trial court system has been organized on a county through enabling legislation basis establishing courts in specific counties. As provided in the Constitution, the state has been divided into judicial circuits, and the General Assembly has predominantly chosen to base these circuits on county lines. Some of the less populous counties have been joined together into one circuit, although in 2008 there remain only two such circuits each comprised of two counties. Beginning in January 2009, only one such joint circuit will exist

As local needs have grown and more trial courts have become necessary, the General Assembly has created additional courts. Such courts are funded on a county basis with the county bearing all expenses for court operations, except judges' salaries. Superior and county courts are examples of these legislatively created courts.

Superior courts have general jurisdiction similar to the circuit courts,

while the county courts are courts of limited jurisdiction handling Class D felonies, misdemeanors, small claims, traffic cases, and selected civil matters.

Two counties, Floyd and Madison, have county courts, but these courts will be converted to superior courts in January, 2009. Marion County is the only county with distinct small claims courts. St. Joseph County is the only county with a specialized probate court, which also has juvenile jurisdiction.

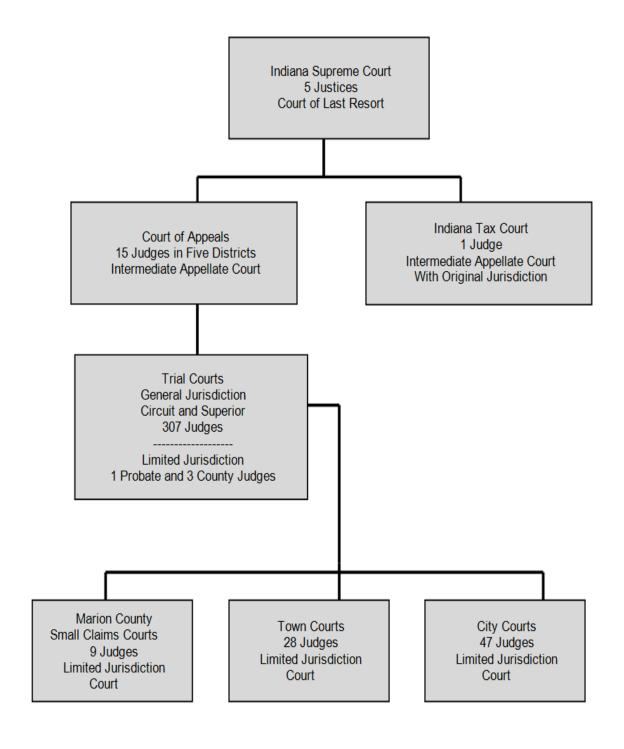
The General Assembly authorized cities and towns to create city and town courts to handle traffic matters and local ordinance violations. In most instances, city and town court judges are not required to be attorneys.

The Indiana Supreme Court has implemented significant, unified administrative and record keeping procedures in the last several years. As a result, Indiana now has a uniform case numbering system for every case filed in the state, a uniform schedule for retention of court records, uniform microfilming standards, a uniform record keeping process, a uniform process for local rules, and a number of other standardized practices. In 2007, the Supreme Court, through its Judicial Automation and Technology Committee, began deployment statewide of а management system that will result in efficient sharing of information between courts, law enforcement, other governmental entities, and the public.

For a specific list of courts in each county, see the Judicial Officer Roster at the end of this volume. A roster of the names of judges and judicial officers also appears in Volume II.

⁴ Indiana Constitution, Article 7, § 1

Organizational Chart



THE INDIANA SUPREME COURT

The Supreme Court has five justices, one of whom is the Chief Justice of Indiana (selected by the Indiana Judicial Nominating Commission).⁵

The Supreme Court has original exclusive jurisdiction in (1) admission to the practice of law; (2) discipline and disbarment of those admitted; unauthorized practice of law; (4) discipline, removal, and retirement of judges; (5) supervision of the exercise of jurisdiction by other courts; (6) issuance of writs necessary in aid of its jurisdiction; (7) appeals from judgments imposing a sentence of death; (8) appeals from the denial of post-conviction relief in which the sentence was death; (9) appealable cases where a state or federal statute has been declared unconstitutional; and, (10) on petition, cases involving substantial questions of law, great public importance, or emergency. The Supreme Court has the power to review all questions of law and to review and revise sentences imposed by lower courts.⁶

The Governor appoints the Justices of the Supreme Court after nomination by the Judicial Nominating After an initial two-year Commission. term, justices run on a "Yes—No" retention ballot, and, if successful, they then serve ten-year terms.⁷

THE INDIANA COURT OF APPEALS

The Court of Appeals became a constitutional court under a 1970 revision of the Indiana Constitution. Article 7 of the Constitution provides that the state be divided into geographic districts by the

⁵ Indiana Constitution, Article 7, § 2; Indiana Code 33-24-

1-1 $^{\rm 6}$ Indiana Constitution, Article 7, § 4; Indiana Rules of Court, Appellate Rule 4

Indiana Constitution, Article 7, § 11; Indiana Code 33-24-

General Assembly, and that each district has three judges.8 The Court of Appeals has five districts, with a total of 15 judges.9 The judges select one of their number as chief judge, and each district elects a presiding judge. 10 The Court of Appeals has no original jurisdiction except as authorized by Supreme Court rules to review directly final decisions of certain administrative agencies. 11 It exercises appellate jurisdiction over all appeals not taken to the Supreme Court.

The judges of the Court of Appeals are selected in the same manner and serve the same terms as the Supreme Court justices.

THE INDIANA TAX COURT

The Tax Court came into existence on July 1, 1986. The Tax Court is an appellate level court with one judge who is selected in the same manner as are Justices of the Supreme Court. 12 The Tax Court is a court of limited jurisdiction that exercises exclusive jurisdiction in original tax appeals, which are defined as cases that arise under the tax laws of this state and which are initial appeals of a final determination made by (1) the Department of State Revenue, or (2) the State Board of Tax Review. 13 The principal office of the Tax Court is located in Indianapolis although a taxpayer may select to have all evidentiary hearings conducted in one of six other specifically designated counties that are spread throughout the state.

The Tax Court must also maintain a small claims docket for processing (1) claims for refunds from the Department of Revenue that do not exceed \$5,000 for any year, and (2) appeals of final

⁸ Indiana Constitution, Article 7, § 5

⁹ Indiana Code 33-25-1-1

¹⁰ Indiana Code 33-25-3-1

¹¹ Indiana Constitution, Article 7, § 6; Indiana Rules of Court, Appellate Rule 5(C)

12 Indiana Code 33-26-1-1; 33-26-2-3

¹³ Indiana Tax Court Rule 2B; Indiana Code 33-26-3-1

determinations of assessed value made by the State Board of Tax Review that do not exceed \$45,000 for any year. 4 Appeals from the Tax Court are taken directly to the Supreme Court. 15

CIRCUIT COURTS

The Indiana Constitution directs the General Assembly divide the state into judicial circuits. 16 Eighty-eight of Indiana's 92 counties constitute 88 circuits, while the remaining four counties are in two "joint" circuits of two counties each. In January 2009, the joint Fifth Judicial Circuit comprised of Jefferson and Switzerland counties will be split into two separate circuits. Jefferson County will become the sole county in the Fifth Judicial Circuit, and Switzerland County will constitute a new Ninety-first Judicial Circuit. Some circuit courts have more than one circuit court judge. As of December 31, 2008, there were 102 circuit court judges. 17 The Constitution vested the circuit courts with unlimited trial jurisdiction in all cases, except when exclusive or concurrent iurisdiction is conferred upon other courts. They also have appellate jurisdiction over appeals from city and town courts.¹⁸ Generally, the circuit courts in counties without superior or county courts maintain small claims and minor offenses divisions. Civil actions, in which the amount sought to be recovered is less than \$6,000, and landlord and tenant actions, in which the rent due at the time of the action does not exceed \$6,000, may be filed on the small claims docket. The minor offenses division hears Class D felonies, all misdemeanors, infractions, and ordinance violations.¹⁹ Cases in the small claims division are

heard in a more informal atmosphere and without a jury.²⁰ In the remaining counties, the superior or county courts have incorporated the small claims division and minor offenses division.

The voters of each respective circuit elect the judges of the circuit courts in partisan elections every six years.²¹ The only exception is Vanderburgh County where the election is non-partisan.²²

SUPERIOR COURTS

The General Assembly enacts statutes to create superior courts as needed. Though their organization and jurisdiction may vary from county to county, they are typically courts of general jurisdiction. They have the same appellate jurisdiction as circuit courts over appeals from city and town courts.23 As of December 31, 2008, there were 205 superior court judges. In some counties, statutory language sets up one unified superior court with two or more judges, while in others, the courts operate as unified county systems through the internal rules.

In counties that have superior courts but no county courts, the small claims and minor offenses divisions are generally established in the superior courts. These divisions have the same small claims and minor offenses dockets as the circuit courts.

With the exception of four counties, the superior court judges are elected at a general election for six-year terms. In Lake and St. Joseph Counties, superior court judges are nominated by local nominating commissions and then appointed by the

¹⁴ Indiana Code 33-26-5-1

¹⁵ Indiana Code 33-26-6-7(d)

¹⁶ Indiana Constitution, Article 7, § 7

¹⁷ As of January 2009, only Ohio and Dearborn Counties will share a circuit judge. Monroe County has 9 circuit judges. Delaware County has 5 circuit judges. All other counties have one circuit judge.

Indiana Code 33-28-1-2: 33-35-5-9

¹⁹ Indiana Code 33-28-3-8

²⁰ Indiana Code 33-28-3-7

Indiana Constitution, Article 7, § 7; Indiana Code 33-28-

²⁻¹ Indiana Code 33-33-82-31

²³ Indiana Code 33-35-5-9

Governor for six-year terms²⁴. Thereafter, they run on a "yes — no" retention ballot. The judges of the Vanderburgh Superior Court are elected in non-partisan elections. In Allen County, superior court judges are elected at the general election on a separate ballot without party designation. Vacancies are filled by the governor from a list of three candidates nominated by the Allen County Judicial Nominating Commission.

PROBATE COURT

St. Joseph Probate Court is the only distinct probate court remaining in Indiana. One judge exercises original jurisdiction in all matters pertaining to the probate of wills, appointment of guardians, assignees, executors, administrators and trustees, settlements of incompetents' estates, and adoptions.²⁵ The court also has exclusive juvenile jurisdiction.²⁶

The Probate Court Judge is elected for a six-year term at a general election.

COUNTY COURTS

County courts began operating on January 1, 1976, when the Justice of the Peace courts were abolished. Since their establishment, there has been a steady movement toward restructuring county courts into superior courts with small claims and misdemeanor divisions. The majority of the county courts have been converted to superior courts over time. As of December 31, 2008, there were only three county courts in the state of Indiana, and on January 1, 2009, the county courts will become superior courts.

²⁴ Indiana Code 33-33-45-43 the judges of the County Court Division of the Lake Superior Court continue to be elected in a political election.

The county courts have original and concurrent jurisdiction in all civil cases founded in contract or tort where the damages do not exceed \$10,000, possessory actions between landlord and tenant, and all actions for the possession of property where the value of the property sought to be recovered does not exceed \$10,000, Class D felonies, misdemeanor and infraction cases, and violations of local ordinances.²⁷ The county courts also have small claims dockets similar to those of the circuit courts. Civil cases of up to \$6,000 and possessory actions between landlord and tenant, in which the rent due does not exceed \$6.000, are filed on the small claims dockets.²⁸

The county courts are specifically precluded from exercising any jurisdiction over cases involving injunctive relief, partition of or liens on real estate, paternity, juvenile, probate, receivership or dissolution of marriage matters. The county courts may conduct preliminary hearings in felony cases. ²⁹ Appeals from the county courts, including their small claims dockets, go to the Indiana Court of Appeals in the same manner as appeals from the circuit and superior courts.

The county court judges run for election in the respective county (or counties) and serve six-year terms.³⁰

LOCAL COURTS

City and town courts may be created by local ordinance. A city or town that establishes or abolishes its court must give notice to the Division of State Court Administration. ³¹ Currently there are forty-seven city courts and twenty-eight town courts.

²⁵ Indiana Code 33-31-1-9

²⁶ Indiana Code 33-31-1-9(b); 33-31-1-10

²⁷ Indiana Code 33-30-4-1

²⁸ Indiana Code 33-30-5-2

²⁹ Indiana Code 33-30-4-2

³⁰ Indiana Code 33-30-3-3

³¹ Indiana Code 33-35-1-1

Jurisdiction of city courts varies depending upon the size of the city. All city courts have jurisdiction over city ordinance violations, misdemeanors, infractions.³² City courts also have civil jurisdiction over cases where the amount in controversy does not exceed \$500. They have no jurisdiction in actions for libel, slander, real estate foreclosure, where title to real estate is at issue, matters relating to decedents' estates, actions in equity and actions involving the appointment of guardians.33 The civil jurisdiction of city courts in Lake County extends to cases where the amount in controversy does not exceed \$3.000.34 A city court in a third class city, which is not a county seat, also has civil jurisdiction of cases up to \$3,000. Because city and town courts are not courts of record, appeals are tried de novo in the circuit or superior court of the county.³⁵ Town courts have exclusive jurisdiction over of town ordinances violations and jurisdiction over all misdemeanors and infractions.³⁶ Like city courts, appeals from judgments of a town court are also taken to the circuit or superior court of the county.37

The voters of the city or town elect city and town court judges to four-year terms. The judges of Anderson City Court, Avon Town Court, Brownsburg Town Court, Carmel City Court, Crown Point City Court, East Chicago City Court, Gary City Court, Greenwood City Court, Hammond City Court, Hobart City Court, Lake Station City Court, Lowell Town Court, Martinsville City Court, Merrillville Town Court, Muncie City Court, Noblesville City Court, Plainfield Town Court, Schererville Town Court, and Whiting City Court must be attorneys.

20

| ALLEN New Haven BOONE Lebanon Jamestown Thorntown Whitestown Zionsville CLARK Charlestown Jeffersonville CLINTON Frankfort DEARBORN Aurora Lawrenceburg DEKALB Butler DELAWARE Muncie Yorktown ELKHART Goshen Nappanee FOUNTAIN Attica GRANT Gas City Marion HAMILTON Carmel Noblesville HENDRICKS Avon Brownsburg Plainfield HENRY New Castle Knightstown HUNTINGTON Roanoke JASPER DeMotte JAY Dunkirk Portland JOHNSON Franklin Greenwood KNOX Bicknell LAKE Crown Point East Chicago Gary Hammond Hobart Lake Station Whiting MADISON Alexandria Anderson Elwood MARION Beech Grove MIAMI Peru Bunker Hill MORGAN Martinsville MORGAN Martinsville RANDOLPH Union Winchester RIPLEY Batesville Versailles ST. JOSEPH STARKE STEUBEN TIPPON West Lafayette TIPTON VERMILLION Clinton VIGO Terre Haute WABASH WAPNE WELLS Bluffton Whiting MOnon | | | |
|--|------------|----------------|------------------|
| BOONE Lebanon Jamestown Thorntown Whitestown Zionsville CARROLL Delphi Burlington CLARK Charlestown Jeffersonville Sellersburg CLINTON Frankfort DEARBORN Aurora Lawrenceburg DEKALB Butler DELAWARE Muncie ELKHART Goshen Nappanee FOUNTAIN Attica GRANT Gas City Marion HAMILTON Carmel Noblesville HENDRICKS Avon Brownsburg Plainfield HENRY New Castle Knightstown HUNTINGTON Roanoke JASPER DeMotte JAY Dunkirk Portland JOHNSON Franklin Greenwood KNOX Bicknell Crown Point East Chicago Gary Hammond Hobart Lake Station Whiting MADISON Alexandria Anderson Elwood MARION Beech Grove MIAMI Peru Bunker Hill MORGAN Martinsville Mooresville RANDOLPH Union Winchester RIPLEY Batesville Versailles ST. JOSEPH STARKE Knox STEUBEN Fremont VIGO Terre Haute WABASH Wabash Worth Manchester WELLS Bluffton WHITE MORGON Clarkey Internation Province Manchester Hagerstown Monon | County | City Courts | Town Courts |
| CARROLL Delphi Burlington CLARK Charlestown Jeffersonville CLINTON Frankfort DEARBORN Aurora Lawrenceburg DEKALB Butler DELAWARE Muncie Yorktown ELKHART Elkhart Goshen Nappanee FOUNTAIN Attica GRANT Gas City Marion HAMILTON Carmel Noblesville HENDRICKS HENRY New Castle HUNTINGTON Roanoke JASPER DeMotte JAY Dunkirk Portland JOHNSON Franklin Greenwood KNOX Bicknell LAKE Crown Point East Chicago Gary Hammond Hobart Lake Station Whiting MADISON Alexandria Anderson Elwood MARION Beech Grove MIAMI Peru Bunker Hill MORGAN Martinsville RANDOLPH Union Winchester RIPLEY Batesville Versailles ST. JOSEPH STARKE Knox STEUBEN TIPTON West Lafayette TIPTON Tipton Sharpsville WABASH Wabash WANNE WELLS Bluffton WHITE WICHORION VIGO Terre Haute WABASH Wabash WADISON North Manchester Hagerstown Monon | | | I t |
| CARROLL Delphi Burlington CLARK Charlestown Jeffersonville Sellersburg CLINTON Frankfort DEARBORN Aurora Lawrenceburg DEKALB Butler DELAWARE Muncie Yorktown ELKHART Elkhart Goshen Nappanee FOUNTAIN Attica GRANT Gas City Marion HAMILTON Carmel Noblesville HENDRICKS Avon Brownsburg Plainfield HENRY New Castle Knightstown HUNTINGTON Roanoke JASPER JAY Dunkirk Portland JOHNSON Franklin Greenwood KNOX Bicknell LAKE Crown Point East Chicago Gary Hammond Hobart Lake Station Whiting MADISON Alexandria Anderson Elwood MARION Beech Grove MIAMI Peru Bunker Hill MORGAN Martinsville Mooresville RANDOLPH Union Winchester RIPLEY Batesville Versailles ST. JOSEPH STARKE Knox STEUBEN Fremont VERMILLION Clinton VIGO Terre Haute WABASH WADASH WADISON WHITE MORON | BOONE | Lebanon | |
| CARROLL Delphi Burlington CLARK Charlestown Jeffersonville CLINTON Frankfort DEARBORN Aurora Lawrenceburg DEKALB Butler DELAWARE Muncie ELKHART Elkhart Goshen Nappanee FOUNTAIN Attica GRANT Gas City Marion HAMILTON Carmel Noblesville HENDRICKS Avon Brownsburg Plainfield HENRY New Castle Knightstown HUNTINGTON Roanoke JAY Dunkirk Portland JOHNSON Franklin Greenwood KNOX Bicknell LAKE Crown Point East Chicago Gary Hammond Hobart Lake Station Whiting MADISON Alexandria Anderson Elwood MARION Beech Grove MIAMI Peru Bunker Hill MORGAN Martinsville Mooresville RANDOLPH Union Winchester RIPLEY Batesville Versailles ST. JOSEPH Walkerton STARKE Knox STEUBEN TIPTON Tipton Sharpsville WABASH WADASH WADNEN WHITE Monon | | | |
| CARROLL CLARK Charlestown Jeffersonville CLINTON Frankfort DEARBORN Aurora Lawrenceburg DEKALB Butler DELAWARE ELKHART Goshen Nappanee FOUNTAIN HAMILTON Carmel Noblesville HENDRICKS HENDRICKS JAY Dunkirk Portland JOHNSON Franklin Greenwood KNOX Bicknell LAKE Crown Point East Chicago Gary Hammond Hobart Lake Station Whiting MADISON MARION Beech Grove MIAMI MORGAN MARION RORGAN RORGAN MARION RORGAN MARION Beech Grove MIAMI MORGAN MARION KNOX Bicknell Cown MORGAN MORGAN MORGAN MORGAN MORGAN MORGAN MORGAN MORGAN STEUBEN TIPPOCANOE WEST Lafayette TIPTON Tipton VERMILLION VIGO Terre Haute WABASH WADSN WHITE WHITE MORON WICH WICH WICH WASH WADISON WIST WIST Clarksville Sellersburg Clarksville Sellersburg Sellersburg Sellersburg Vorktown Clarksville Sellersburg Sellersburg Vorktown Avon Brownsburg Plainfield Knightstown Knophotic Knophotic Knightstown Rovon Brownsburg Plainfield Knightstown Rovon Brownsburg Plainfield Knightstown Moresville Avon Brownsburg Plainfield Knightstown Moresville Avon Brownsburg Plainfield Knightstown Moresville Lowell Schererville Lowell Schererville Lowell Schererville Lowell Sellersburg Merrillville Lowell Schererville Lowell | | | |
| CLARK Charlestown Jeffersonville Sellersburg CLINTON Frankfort DEARBORN Aurora Lawrenceburg DEKALB Butler DELAWARE Muncie Yorktown ELKHART Elkhart Goshen Nappanee FOUNTAIN Attica GRANT Gas City Marion HAMILTON Carmel Noblesville HENDRICKS Avon Brownsburg Plainfield HENRY New Castle Knightstown HUNTINGTON Roanoke JASPER DeMotte JAY Dunkirk Portland JOHNSON Franklin Greenwood KNOX Bicknell LAKE Crown Point Lake Station Whiting MADISON Alexandria Anderson Elwood MARION Beech Grove MIAMI Peru Bunker Hill MORGAN Martinsville Mooresville RANDOLPH Union Winchester RIPLEY Batesville Versailles ST. JOSEPH Walkerton STEUBEN Fremont TIPPECANOE West Lafayette TIPTON Tipton Sharpsville WABASH Wabash North Manchester Hagerstown WHITE Moncie Sellersburg Clarksville Sellersburg Avon Brownsburg Plainfield Knightstown From Brownsburg Plainfield Knightstown Moresville Knightstown Moresville Sellersburg Worktown Merrillville Lowell Sellersburg Sellersburg Worktown Merrillville Lowell Sellersburg Sellersburg Worktown Merrillville Sellersburg Merrillville Lowell Sellersburg Merrillville Sellersburg Worktown Merrillville Sellersburg Merrillville Moresville Merrillville Sellersburg Merrillville Sellersburg Merrillville Moresville Merrillville Sellersburg Merrillville Moresville Merrillville Sellersburg Merrillville Moresville Newlite Merrillville Merri | CARROLL | Delphi | |
| CLINTON DEARBORN DEARBORN Aurora Lawrenceburg DEKALB DELAWARE Butler DELAWARE Goshen Nappanee FOUNTAIN Attica GRANT Gas City Marion HAMILTON Carmel Noblesville HENDRICKS HENDRICKS HENDRICKS Avon Brownsburg Plainfield HENRY New Castle HUNTINGTON JASPER JAY Dunkirk Portland JOHNSON Franklin Greenwood KNOX Bicknell LAKE Crown Point East Chicago Gary Hammond Hobart Lake Station Whiting MADISON Alexandria Anderson Elwood MARION Beech Grove MIAMI MORGAN RANDOLPH Union Winchester RIPLEY Batesville ST. JOSEPH STARKE STEUBEN TIPPECANOE TIPPECANOE TIPPECANOE VERMILLION VIGO Terre Haute WABASH WABASH WABASH WELLS Bluffton WHITE Worktown Yorktown Yorktown Yorktown Aution Worktown Yorktown Avon Brownsburg Avon Brownsburg Plainfield Knightstown Roanoke DeMotte Avon Brownsburg Plainfield Knightstown Roanoke DeMotte Avon Brownsburg Plainfield Knightstown Hobart Lowell Schererville Lowell Schererville Merrillville Lowell Schererville Merrillville Lowell Schererville Merrillville Lowell Schererville Vergailles Schererville Merrillville Lowell Schererville Vergailles Schererville Nooresville Versailles Fremont Tippecanoe Walkerton Sharpsville Walkerton Whonon | | | |
| DEARBORN DEKALB DELAWARE DELAWARE ELKHART Elkhart Goshen Nappanee FOUNTAIN HAMILTON HENDRICKS HENDRICKS Avon Brownsburg Plainfield HENRY HUNTINGTON JASPER JAY Dunkirk Portland JOHNSON Franklin Greenwood KNOX Bicknell LAKE Crown Point East Chicago Gary Hammond Hobart Lake Station Whiting MADISON Alexandria Anderson Elwood MARION Beech Grove MIAMI MORGAN MARION RORGAN RORGAN MARTINSVIII MORGAN RORGAN | | | Sellersburg |
| DEKALB Butler DELAWARE Muncie Yorktown ELKHART EIkhart Goshen Nappanee FOUNTAIN Attica GRANT Gas City Marion HAMILTON Carmel Noblesville HENDRICKS Avon Brownsburg Plainfield HENRY New Castle Knightstown HUNTINGTON JASPER DeMotte JAY Dunkirk Portland JOHNSON Franklin Greenwood KNOX Bicknell LAKE Crown Point East Chicago Gary Hammond Hobart Lake Station Whiting MADISON Alexandria Anderson Elwood MARION Beech Grove MIAMI Peru Bunker Hill MORGAN Martinsville Mooresville RANDOLPH Union Winchester RIPLEY Batesville Versailles ST. JOSEPH STARKE ST. JOSEPH STARKE STEUBEN TIPPON Tipton Sharpsville VERMILLION Clinton VIGO Terre Haute WABASH Wabash North Manchester WAYNE WELLS Bluffton WHITE Wells Bluffton WHITE Moras Vorktown Avon Avon Brownsburg Avon Brownsburg Plainfield Knightstown Haven Haven Haven Hagerstown Vorktown Avon Brownsburg Plainfield Moresville Morightstown Haven Hagerstown Mavine Wells Button Monon | | Frankfort | |
| DEKALB Butler DELAWARE Muncie Yorktown ELKHART Elkhart Goshen Nappanee FOUNTAIN Attica GRANT Gas City Marion HAMILTON Carmel Noblesville HENDRICKS Avon Brownsburg Plainfield HENRY New Castle Knightstown HUNTINGTON Roanoke JASPER DeMotte JAY Dunkirk Portland JOHNSON Franklin Greenwood KNOX Bicknell LAKE Crown Point East Chicago Gary Hammond Hobart Lake Station Whiting MADISON Alexandria Anderson Elwood MARION Beech Grove MIAMI Peru Bunker Hill MORGAN Martinsville Mooresville RANDOLPH Union Winchester RIPLEY Batesville Versailles ST. JOSEPH Walkerton STARKE Knox STEUBEN Fremont TIPPECANOE West Lafayette TIPTON Tipton Sharpsville WABASH Wabash North Manchester WAYNE WELLS Bluffton WHITE Monon | DEARBORN | | |
| DELAWARE ELKHART Elkhart Goshen Nappanee FOUNTAIN Attica GRANT Gas City Marion HAMILTON Carmel Noblesville HENDRICKS HENDRICKS HENDRICKS HENDRICKS HENDRICKS HENDRICKS HENDRICKS HENRY HUNTINGTON JASPER JAY Dunkirk Portland JOHNSON Franklin Greenwood KNOX Bicknell LAKE Crown Point East Chicago Gary Hammond Hobart Lake Station Whiting MADISON Alexandria Anderson Elwood MARION Beech Grove MIAMI MORGAN MARIONPH MORGAN MARIONPH MORGAN RANDOLPH Union Winchester RIPLEY Batesville ST. JOSEPH STARKE STEUBEN TIPTON Tipton VERMILLION VIGO Terre Haute WABASH WAYNE WELLS Bluffton Whitica Walkerton Sharpsville Morester Hagerstown West Lafayette WAYNE WELLS Bluffton Whitin Monon | | | |
| ELKHART Goshen Nappanee FOUNTAIN Attica GRANT Gas City Marion HAMILTON Carmel Noblesville HENDRICKS Avon Brownsburg Plainfield HENRY New Castle Knightstown HUNTINGTON JASPER DeMotte JAY Dunkirk Portland JOHNSON Franklin Greenwood KNOX Bicknell LAKE Crown Point East Chicago Gary Hammond Hobart Lake Station Whiting MADISON Alexandria Anderson Elwood MARION Beech Grove MIAMI Peru MORGAN Martinsville Mooresville RANDOLPH Union Winchester RIPLEY Batesville Versailles ST. JOSEPH STARKE Knox STEUBEN Fremont TIPPECANOE TIPTON Tipton VERMILLION Clinton VIGO Terre Haute WABASH Wabash North Manchester WAYNE WELLS Bluffton WHITE Moon | | | |
| FOUNTAIN Attica GRANT Gas City Marion HAMILTON Carmel Noblesville HENDRICKS Avon Brownsburg Plainfield HENRY New Castle Knightstown HUNTINGTON Roanoke JAY Dunkirk Portland JOHNSON Franklin Greenwood KNOX Bicknell LAKE Crown Point East Chicago Gary Hammond Hobart Lake Station Whiting MADISON Alexandria Anderson Elwood MARION Beech Grove MIAMI Peru Bunker Hill MORGAN Martinsville Mooresville RANDOLPH Union Winchester RIPLEY Batesville Versailles ST. JOSEPH STARKE Knox STEUBEN Fremont TIPPECANOE West Lafayette TIPTON Tipton VERMILLION Clinton VIGO Terre Haute WABASH Wabash North Manchester WAYNE WELLS Bluffton WHITE MOOR | | | Yorktown |
| FOUNTAIN Attica GRANT Gas City Marion HAMILTON Carmel Noblesville HENDRICKS Avon Brownsburg Plainfield HENRY New Castle Knightstown HUNTINGTON Roanoke JASPER DeMotte JAY Dunkirk Portland JOHNSON Franklin Greenwood KNOX Bicknell LAKE Crown Point East Chicago Gary Hammond Hobart Lake Station Whiting MADISON Alexandria Anderson Elwood MARION Beech Grove MIAMI Peru Bunker Hill MORGAN Martinsville Mooresville RANDOLPH Union Winchester RIPLEY Batesville Versailles ST. JOSEPH STARKE Knox STEUBEN Fremont TIPPCANOE TIPTON Tipton VERMILLION Clinton VIGO Terre Haute WABASH Wabash North Manchester WAYNE WELLS Bluffton WHITE MOOR | ELKHARI | | |
| FOUNTAIN GRANT HAMILTON Carmel Noblesville Avon Brownsburg Plainfield Knightstown Roanoke DeMotte DeMotte DeMotte Torwn Point Franklin Greenwood KNOX Bicknell LAKE Crown Point East Chicago Gary Hammond Hobart Lake Station Whiting MADISON Alexandria Anderson Elwood MARION Beech Grove MIAMI Peru Bunker Hill MORGAN Martinsville Mooresville RANDOLPH Union Winchester RIPLEY Batesville Versailles ST. JOSEPH STARKE Knox STEUBEN TIPPECANOE West Lafayette TIPTON Tipton VERMILLION Clinton VIGO Terre Haute WABASH WABASH WABASH WHITE Moon Moon Moon Moon Moon Monon | | | |
| GRANT Gas City Marion HAMILTON Carmel Noblesville HENDRICKS Avon Brownsburg Plainfield HENRY New Castle Knightstown HUNTINGTON Roanoke JASPER DeMotte JAY Dunkirk Portland JOHNSON Franklin Greenwood KNOX Bicknell LAKE Crown Point East Chicago Gary Hammond Hobart Lake Station Whiting MADISON Alexandria Anderson Elwood MARION Beech Grove MIAMI Peru Bunker Hill MORGAN Martinsville Mooresville RANDOLPH Union Winchester RIPLEY Batesville Versailles ST. JOSEPH Walkerton STARKE Knox STEUBEN Fremont TIPPECANOE West Lafayette TIPTON Tipton Sharpsville VERMILLION Clinton VIGO Terre Haute WABASH Wabash North Manchester WAYNE Hagerstown WHITE Moorestell Woon Brownsburg Plainfield Knightstown Herrillville Lowell Schererville Schererville Merrillville Lowell Schererville Schererville Merrillville Lowell Schererville Versailles Schererville | FOLINITAIN | | |
| Marion HAMILTON Carmel Noblesville HENDRICKS HENDRICKS HENRY New Castle Knightstown HUNTINGTON JASPER JAY Dunkirk Portland JOHNSON Franklin Greenwood KNOX Bicknell LAKE Crown Point East Chicago Gary Hammond Hobart Lake Station Whiting MADISON Alexandria Anderson Elwood MARION Beech Grove MIAMI Peru Bunker Hill MORGAN Martinsville Mooresville RANDOLPH Union Winchester RIPLEY Batesville Versailles ST. JOSEPH ST. JOSEPH ST. JOSEPH TIPPON Tipton Sharpsville VERMILLION Clinton VIGO Terre Haute WABASH Wabash North Manchester WAYNE WELLS Bluffton WHITE Moonone | | | |
| HAMILTON Carmel Noblesville HENDRICKS Avon Brownsburg Plainfield HENRY New Castle Knightstown HUNTINGTON Roanoke JASPER DeMotte JAY Dunkirk Portland JOHNSON Franklin Greenwood KNOX Bicknell LAKE Crown Point East Chicago Gary Hammond Hobart Lake Station Whiting MADISON Alexandria Anderson Elwood MARION Beech Grove MIAMI Peru Bunker Hill MORGAN Martinsville Mooresville RANDOLPH Union Winchester RIPLEY Batesville Versailles ST. JOSEPH Walkerton STARKE Knox STEUBEN Fremont TIPPECANOE West Lafayette TIPTON Tipton Sharpsville VERMILLION Clinton VIGO Terre Haute WABASH Wabash North Manchester WAYNE Hagerstown WHITE Moannoke Moannoke Knightstown Roanoke Knightstown Merrillville Lowell Schererville Lowell Schererville Lowell Schererville Lowell Schererville Lowell Verrailles Schererville Lowell Schererville Schererville Schererville Lowell Schererville Lowell Schererville Lowell Schererville Schererville Schererville Schererville Schererville Schererville Schererville Lowell Schererville Lowell Schererville | | • | |
| HENDRICKS HENDRICKS HENDRICKS HENRY New Castle HUNTINGTON JASPER JAY Dunkirk Portland JOHNSON Franklin Greenwood KNOX Bicknell LAKE Crown Point East Chicago Gary Hammond Hobart Lake Station Whiting MADISON Alexandria Anderson Elwood MARION Beech Grove MIAMI MORGAN Martinsville MORGAN Martinsville MORGAN Martinsville RANDOLPH Vinion Winchester RIPLEY Batesville ST. JOSEPH | HAMILTON | | |
| HENDRICKS HENRY New Castle HUNTINGTON JASPER JAY Dunkirk Portland JOHNSON Franklin Greenwood KNOX Bicknell LAKE Crown Point East Chicago Gary Hammond Hobart Lake Station Whiting MADISON MARION MARION Beech Grove MIAMI Peru MORGAN Martinsville RANDOLPH Winchester RIPLEY Batesville ST. JOSEPH ST. JOSEPH STARKE STEUBEN TIPPECANOE TIPTON Tipton VIGO Terre Haute WABASH WASH WELLS Bluffton Whiting Avon Brownsburg Plainfield Knightstown Roanoke Merrillville Lowell Schererville Werrillville Lowell Schererville Versailles Schererville Wersailles Fremont Fremont Tippecanoe Walkerton Sharpsville Wanden Hagerstown | | | |
| HENRY New Castle Knightstown HUNTINGTON Roanoke JASPER DeMotte JAY Dunkirk Portland JOHNSON Franklin Greenwood KNOX Bicknell LAKE Crown Point East Chicago Gary Hammond Hobart Lake Station Whiting MADISON Alexandria Anderson Elwood MARION Beech Grove MIAMI Peru Bunker Hill MORGAN Martinsville Mooresville RANDOLPH Union Winchester RIPLEY Batesville Versailles ST. JOSEPH Walkerton STARKE Knox STEUBEN Fremont TIPPECANOE West Lafayette TIPTON Tipton Sharpsville VERMILLION Clinton VIGO Terre Haute WABASH Wabash North Manchester WAYNE Hagerstown WELLS Bluffton WHITE Monon | HENDRICKS | | |
| HENRY New Castle Knightstown HUNTINGTON Roanoke JASPER DeMotte JAY Dunkirk Portland JOHNSON Franklin Greenwood KNOX Bicknell LAKE Crown Point East Chicago Gary Hammond Hobart Lake Station Whiting MADISON Alexandria Anderson Elwood MARION Beech Grove MIAMI Peru Bunker Hill MORGAN Martinsville Mooresville RANDOLPH Union Winchester RIPLEY Batesville Versailles ST. JOSEPH Walkerton STARKE Knox STEUBEN Fremont TIPPECANOE West Lafayette TIPTON Tipton Sharpsville VERMILLION Clinton VIGO Terre Haute WABASH Wabash North Manchester WAYNE WELLS Bluffton WHITE Monon | | | |
| HUNTINGTON JASPER JAY Dunkirk Portland JOHNSON Franklin Greenwood KNOX Bicknell LAKE Crown Point East Chicago Gary Hammond Hobart Lake Station Whiting MADISON Alexandria Anderson Elwood MARION Beech Grove MIAMI Peru Bunker Hill MORGAN Martinsville RANDOLPH Union Winchester RIPLEY Batesville ST. JOSEPH ST. JOSEPH ST. JOSEPH STARKE Knox STEUBEN TIPPECANOE VERMILLION VIGO Terre Haute WABASH WABASH WABASH WASH WELLS Bluffton WHITE Morenick DeMotte Merrillville Lowell Schererville Merrillville Lowell Schererville Merrillville Lowell Schererville Vermilville Bedgewood Pendleton Elwood Pendleton Femond Femont Versailles Versailles Fremont Fremont TIPPECANOE VERMILLION Clinton VIGO Terre Haute WABASH WADASH WADASH WADNON Monon | | | |
| JASPER JAY Dunkirk Portland JOHNSON Franklin Greenwood KNOX Bicknell LAKE Crown Point East Chicago Gary Hammond Hobart Lake Station Whiting MADISON Alexandria Anderson Elwood MARION Beech Grove MIAMI Peru Bunker Hill MORGAN Martinsville RANDOLPH Union Winchester RIPLEY Batesville ST. JOSEPH ST. JOSEPH STARKE Knox STEUBEN TIPPECANOE VERMILLION VIGO Terre Haute WABASH WABASH WABASH WAYNE WELLS Bluffton Winchester Moresville DeMotte Merrillville Lowell Schererville Aderville Lowell Schererville Merrillville Lowell Schererville Verpulleton Elwood Pendleton Pendleton Pendleton Femole Versailles Versailles Versailles Fremont Tippecanoe Versaille Versaille Versaille Versaille Versaille Versaille Versaille Versaille Versaille Noon North Manchester Hagerstown WELLS Bluffton White | | New Castle | |
| JAY Dunkirk Portland JOHNSON Franklin Greenwood KNOX Bicknell LAKE Crown Point East Chicago Gary Hammond Hobart Lake Station Whiting MADISON Alexandria Anderson Elwood MARION Beech Grove MIAMI Peru Bunker Hill MORGAN Martinsville Mooresville RANDOLPH Union Winchester RIPLEY Batesville Versailles ST. JOSEPH Walkerton STARKE Knox STEUBEN TIPPECANOE West Lafayette TIPTON Tipton Sharpsville VERMILLION Clinton VIGO Terre Haute WABASH Wabash North Manchester WAYNE Herring Merrillville Merrillville Lowell Schererville Merrillville Lowell Schererville Merrillville Lowell Schererville Merrillville Lowell Schererville Merpleton Pendleton Pendleto | | | |
| Portland JOHNSON Franklin Greenwood KNOX Bicknell LAKE Crown Point East Chicago Gary Hammond Hobart Lake Station Whiting MADISON Alexandria Anderson Elwood MARION Beech Grove MIAMI Peru Bunker Hill MORGAN Martinsville Mooresville RANDOLPH Union Winchester RIPLEY Batesville Versailles ST. JOSEPH Walkerton STARKE Knox STEUBEN Fremont TIPPECANOE West Lafayette TIPTON Tipton Sharpsville VERMILLION Clinton VIGO Terre Haute WABASH Wabash North Manchester WAYNE Hammond Merrillville Lowell Schererville Vendleton Pendleton Pendleton Pendleton Pendleton Fremot Walkerton STARKE Sharpsville Versailles Versailles North Manchester Hagerstown WELLS Bluffton WHITE | | D 1::1 | DeMotte |
| JOHNSON Franklin Greenwood KNOX Bicknell LAKE Crown Point East Chicago Gary Hammond Hobart Lake Station Whiting MADISON Alexandria Anderson Elwood MARION Beech Grove MIAMI Peru Bunker Hill MORGAN Martinsville Mooresville RANDOLPH Union Winchester RIPLEY Batesville Versailles ST. JOSEPH Walkerton STARKE Knox STEUBEN Fremont TIPPECANOE West Lafayette TIPTON Tipton Sharpsville VERMILLION Clinton VIGO Terre Haute WABASH Wabash North Manchester WAYNE Hammond Merrillville Lowell Schererville Bugewood Pendleton Pendleton Pendleton Pendleton Pendleton Pendl | JAY | | |
| KNOX Bicknell LAKE Crown Point East Chicago Gary Hammond Hobart Lake Station Whiting MADISON Alexandria Anderson Elwood MARION Beech Grove MIAMI Peru Bunker Hill MORGAN Martinsville Mooresville RANDOLPH Union Winchester RIPLEY Batesville Versailles ST. JOSEPH Walkerton STARKE Knox STEUBEN Fremont TIPPECANOE West Lafayette TIPTON Tipton Sharpsville VERMILLION Clinton VIGO Terre Haute WABASH Wabash North Manchester WAYNE Bluffton Well Common Merrill Merrill Merrill Merrilles Merrillville Lowell Schererville Merrillville Lowell Edgewood Pendleton Pen | JOHNSON | | |
| KNOX Bicknell LAKE Crown Point East Chicago Gary Hammond Hobart Lake Station Whiting MADISON Alexandria Anderson Elwood MARION Beech Grove MIAMI Peru Bunker Hill MORGAN Martinsville Mooresville RANDOLPH Union Winchester RIPLEY Batesville Versailles ST. JOSEPH STARKE Knox STEUBEN TIPPECANOE West Lafayette TIPTON VIGO Terre Haute WABASH WADISON Merrillville Lowell Schererville Lowell Schererville Lowell Schererville Lowell Schererville Lowell Schererville Lowell Schererville Adgewood Pendleton Pendleto | 0011110011 | | |
| LAKE Crown Point East Chicago Gary Hammond Hobart Lake Station Whiting MADISON Alexandria Anderson Elwood MARION Beech Grove MIAMI Peru Bunker Hill MORGAN Martinsville Moresville RANDOLPH Union Winchester RIPLEY Batesville Versailles ST. JOSEPH STARKE STEUBEN TIPPECANOE TIPTON VERMILLION VIGO VERMILLION VIGO Terre Haute WABASH WADISON West Lafayette TURON VIGO Terre Haute WABASH WADISON Werrillville Lowell Schererville Lowell Schererville Alexandria Bugewood Pendleton Pe | KNOX | | |
| Gary Hammond Hobart Lake Station Whiting MADISON Alexandria Anderson Elwood Pendleton MARION Beech Grove MIAMI Peru Bunker Hill MORGAN Martinsville Mooresville RANDOLPH Union Winchester RIPLEY Batesville Versailles ST. JOSEPH STARKE Knox STEUBEN TIPPECANOE TIPTON Tipton VERMILLION VIGO Terre Haute WABASH WABASH WADAN WELLS Bluffton Whiting Schererville Sdeepwood Pendleton Pend | | Crown Point | Merrillville |
| Hammond Hobart Lake Station Whiting MADISON Alexandria Anderson Elwood Beech Grove MIAMI Peru Bunker Hill MORGAN Martinsville Mooresville RANDOLPH Union Winchester RIPLEY Batesville Versailles ST. JOSEPH STARKE Knox STEUBEN TIPPECANOE TIPTON Tipton VERMILLION VIGO Terre Haute WABASH WABASH WADDEN West Lafayette TURTON WINCHESTER TIPTON Tipton West Lafayette TIPTON Tipton VERMILLION VIGO Terre Haute WABASH WABASH WABASH WABASH WABASH WADDEN WELLS Bluffton WHITE Monon | | | |
| Hobart Lake Station Whiting MADISON Alexandria Anderson Elwood MARION Beech Grove MIAMI Peru Bunker Hill MORGAN Martinsville Mooresville RANDOLPH Union Winchester RIPLEY Batesville Versailles ST. JOSEPH STARKE Knox STEUBEN TIPPECANOE West Lafayette TIPTON Tipton VERMILLION VIGO Terre Haute WABASH WABASH WABASH WELLS Bluffton WHITE Morov Pendleton Pend | | | Schererville |
| Lake Station Whiting MADISON Alexandria Anderson Elwood MARION Beech Grove MIAMI Peru Bunker Hill MORGAN Martinsville Mooresville RANDOLPH Union Winchester RIPLEY Batesville Versailles ST. JOSEPH STARKE Knox STEUBEN TIPPECANOE West Lafayette TIPTON Tipton VERMILLION VIGO Terre Haute WABASH WADAN WELLS Bluffton WHITE Mooros Pendleton | | | |
| MADISON Alexandria Edgewood Pendleton Elwood Pendleton MARION Beech Grove MIAMI Peru Bunker Hill MORGAN Martinsville Mooresville RANDOLPH Union Winchester RIPLEY Batesville Versailles ST. JOSEPH Walkerton STARKE Knox STEUBEN Fremont TIPPECANOE West Lafayette TIPTON Tipton Sharpsville VERMILLION Clinton VIGO Terre Haute WABASH Wabash North Manchester WAYNE Bluffton WHITE Monon | | | |
| MADISON Alexandria Anderson Elwood MARION Beech Grove MIAMI Peru Bunker Hill MORGAN Martinsville Mooresville RANDOLPH Union Winchester RIPLEY Batesville Versailles ST. JOSEPH STARKE Knox STEUBEN TIPPECANOE TIPTON Tipton VERMILLION VIGO Terre Haute WABASH WABASH WABASH WHITE MORGAN Bunker Hill Wooresville Wooresville Wooresville Mooresville Mooresville Wersailles Versailles Versailles Versailles Fremont Tremont Tremont Walkerton North Manchester Hagerstown WELLS Bluffton White | | | |
| Anderson Elwood MARION Beech Grove MIAMI Peru Bunker Hill MORGAN Martinsville Mooresville RANDOLPH Union Winchester RIPLEY Batesville Versailles ST. JOSEPH Walkerton STARKE Knox STEUBEN Fremont TIPPECANOE West Lafayette TIPTON Tipton Sharpsville VERMILLION Clinton VIGO Terre Haute WABASH Wabash North Manchester WAYNE Hagerstown WELLS Bluffton WHITE Mooresville | MADISON | | Edgewood |
| Elwood MARION Beech Grove MIAMI Peru Bunker Hill MORGAN Martinsville Mooresville RANDOLPH Union Winchester RIPLEY Batesville Versailles ST. JOSEPH Walkerton STARKE Knox STEUBEN Fremont TIPPECANOE West Lafayette TIPTON Tipton Sharpsville VERMILLION Clinton VIGO Terre Haute WABASH Wabash North Manchester WAYNE Hagerstown WELLS Bluffton WHITE Mooresville | | Anderson | |
| MIAMI Peru Bunker Hill MORGAN Martinsville Mooresville RANDOLPH Union Winchester RIPLEY Batesville Versailles ST. JOSEPH Walkerton STARKE Knox STEUBEN Fremont TIPPECANOE West Lafayette TIPTON Tipton Sharpsville VERMILLION Clinton VIGO Terre Haute WABASH Wabash North Manchester WAYNE Hagerstown WELLS Bluffton WHITE Mooresville | | | |
| MORGAN Martinsville Mooresville RANDOLPH Union Winchester RIPLEY Batesville Versailles ST. JOSEPH Walkerton STARKE Knox STEUBEN Fremont TIPPECANOE West Lafayette TIPTON Tipton Sharpsville VERMILLION Clinton VIGO Terre Haute WABASH Wabash North Manchester WAYNE Hagerstown WELLS Bluffton WHITE Monon | | | |
| RANDOLPH Union Winchester RIPLEY Batesville Versailles ST. JOSEPH Walkerton STARKE Knox STEUBEN Fremont TIPPECANOE West Lafayette TIPTON Tipton Sharpsville VERMILLION Clinton VIGO Terre Haute WABASH Wabash North Manchester WAYNE Hagerstown WELLS Bluffton WHITE Monon | | | |
| RIPLEY Batesville Versailles ST. JOSEPH Walkerton STARKE Knox STEUBEN Fremont TIPPECANOE West Lafayette TIPTON Tipton Sharpsville VERMILLION Clinton VIGO Terre Haute WABASH Wabash North Manchester WAYNE Hagerstown WELLS Bluffton WHITE Monon | | | Mooresville |
| RIPLEY Batesville Versailles ST. JOSEPH Walkerton STARKE Knox STEUBEN Fremont TIPPECANOE West Lafayette TIPTON Tipton Sharpsville VERMILLION Clinton VIGO Terre Haute WABASH Wabash North Manchester WAYNE Hagerstown WELLS Bluffton WHITE Monon | KANDOLPH | | |
| ST. JOSEPH Walkerton STARKE Knox STEUBEN Fremont TIPPECANOE West Lafayette TIPTON Tipton Sharpsville VERMILLION Clinton VIGO Terre Haute WABASH Wabash North Manchester WAYNE Hagerstown WELLS Bluffton WHITE Monon | חוחי בע | | \/oros:!!ss |
| STARKE Knox STEUBEN Fremont TIPPECANOE West Lafayette TIPTON Tipton Sharpsville VERMILLION Clinton VIGO Terre Haute WABASH Wabash North Manchester WAYNE Hagerstown WELLS Bluffton WHITE Monon | | Batesville | |
| STEUBEN Fremont TIPPECANOE West Lafayette TIPTON Tipton Sharpsville VERMILLION Clinton VIGO Terre Haute WABASH Wabash North Manchester WAYNE Hagerstown WELLS Bluffton WHITE Monon | | Knov | vvaikertori |
| TIPPECANOE West Lafayette TIPTON Tipton Sharpsville VERMILLION Clinton VIGO Terre Haute WABASH Wabash North Manchester WAYNE Hagerstown WELLS Bluffton WHITE Monon | | KIIUX | Fremont |
| TIPTON Tipton Sharpsville VERMILLION Clinton VIGO Terre Haute WABASH Wabash North Manchester WAYNE Hagerstown WELLS Bluffton WHITE Monon | | West Lafavette | TIGHIOH |
| VERMILLION Clinton VIGO Terre Haute WABASH Wabash North Manchester WAYNE Hagerstown WELLS Bluffton WHITE Monon | | | Sharpsville |
| VIGO Terre Haute WABASH Wabash North Manchester WAYNE Hagerstown WELLS Bluffton WHITE Monon | | | |
| WABASH Wabash North Manchester WAYNE Hagerstown WELLS Bluffton WHITE Monon | | | |
| WAYNE Hagerstown WELLS Bluffton WHITE Monon | | | North Manchester |
| WHITE Monon | WAYNE | | |
| | | Bluffton | |
| TOTAL 47 28 | | | |
| | TOTAL | 47 | 28 |

³² Indiana Code 33-35-2-3

³³ Indiana Code 33-35-2-4

³⁴ Indiana Code 33-35-2-5

³⁵ Indiana Code 33-35-5-9(a)

³⁶ Indiana Code 33-35-2-8

³⁷ Indiana Code 33-35-5-9(b)

SMALL CLAIMS COURTS

Only Marion County has distinct small claims courts. There are 9 such courts, each of which is a Township Small Claims Court of Marion County. The courts' jurisdiction is concurrent with the circuit and superior courts in all civil cases founded on contract or tort in which the claim does not exceed \$6,000,38 in actions for possession of property where the value of the property sought to be recovered not exceed \$6,000. does and possessory actions between landlord and tenant in which the past due rent at the time of filing does not exceed \$6,000.39 The small claims courts have no jurisdiction in actions seeking injunctive relief, in actions involving partition of real estate, or in declaring or enforcing any lien thereon (with certain exceptions), in cases in which the appointment of a receiver is requested, or in suits for dissolution or annulment of marriage.40 Because the small claims courts are not courts of record, 41 appeals are tried de novo in the Marion Superior Court.42

The voters within the township in which the division of the court is located elect the small claims court judges. The judges serve four-year terms.⁴³

| MARION COUNTY SMALL CLAIMS COURTS |
|-----------------------------------|
| CENTER TOWNSHIP |
| DECATUR TOWNSHIP |
| FRANKLIN TOWNSHIP |
| LAWRENCE TOWNSHIP |
| PERRY TOWNSHIP |
| PIKE TOWNSHIP |
| WARREN TOWNSHIP |
| WASHINGTON TOWNSHIP |
| WAYNE TOWNSHIP |

³⁸ Indiana Code 33-34-3-2

³⁹ Indiana Code 33-34-3-3

⁴⁰ Indiana Code 33-34-3-5

⁴¹ Indiana Code 33-34-1-3

⁴² Indiana Code 33-34-3-15

⁴³ Indiana Code 33-34-2-1; 33-34-2-3

2008

Indiana Supreme Court Annual Report FOR FISCAL YEAR 2007 –2008 (JULY 1, 2007 - JUNE 30, 2008)



The Supreme Court of Indiana

The Honorable Randall T. Shepard, Chief Justice The Honorable Brent E. Dickson, Assoc. Justice The Honorable Frank Sullivan, Jr., Assoc. Justice The Honorable Theodore R. Boehm, Assoc. Justice The Honorable Robert D. Rucker, Assoc. Justice

Kevin Smith, Administrator
Indiana Supreme Court
200 West Washington Street, Room 315
Indianapolis, IN 46204

Phone: (317) 232-2540 Fax: (317) 233-8372

http://www.in.gov/judiciary

SUPREME COURT SUMMARY INFORMATION

Case Inventories and Disposition Summary

| | Cases Pending as of 7/1/07 | Cases Transmitted in Fiscal 2007-2008 | Cases Disposed of in Fiscal 2007-2008 | Cases Pending as of 6/30/08 |
|--------------------------------|----------------------------------|--|---------------------------------------|-----------------------------------|
| Civil Direct Appeals | 0 | 0 | 0 | 0 |
| Civil Transfers | 52 | 398 | 380 | 70 |
| Tax Court Petitions for Review | 1 | 7 | 5 | 3 |
| Criminal Direct Non-Capital | 1 | 6 | 5 | 2 |
| Capital Cases | 3 | 2 | 3 | 2 |
| Criminal Transfers | 57 | 629 | 635 | 51 |
| Original Actions | 0 | 44 | 41 | 3 |
| Certified Questions | 0 | 0 | 0 | 0 |
| Mandate of Funds | 1 | 0 | 1 | 0 |
| Attorney Discipline | 79 | 109 | 108 | 80 |
| Board of Law Examiners | 0 | 1 | 1 | 0 |
| Judicial Discipline | 0 | 2 | 0 | 2 |
| Rehearings | 2 | 19 | 21 | 0 |
| Other | 0 | 0 | 0 | 0 |
| Total | 196 | 1,217 | 1,200 | 213 |

2008 CASELOAD INFORMATION

Total Dispositions

| Criminal | 643 | 53% |
|------------------------|-------|-----|
| Civil | 380 | 30% |
| Tax | 5 | <1% |
| Certified Questions | 0 | <1% |
| Original Action | 41 | 3% |
| Attorney Discipline | 108 | 7% |
| Board of Law Examiners | 1 | <1% |
| Judicial Discipline | 0 | <1% |
| Rehearings | 21 | <2% |
| Other | 1* | <1% |
| Total | 1,200 | |

^{*}Mandate of Funds

Majority Opinions and Published Dispositive Orders

| Criminal | 44 | 26% |
|---------------------|-----|-----|
| Civil | 47 | 28% |
| Tax | 0 | 0% |
| Certified Questions | 0 | 0% |
| Original Action | 0 | 0% |
| Attorney Discipline | 74 | 44% |
| Judicial Discipline | 0 | 0 |
| Rehearings | 2 | <1% |
| Other | 1* | <1% |
| Total | 168 | |

^{*}Mandate of Funds

Total Opinions

| | Direct Appeal Criminal | Direct Appeal Civil | Transfer Criminal | Transfer Civil and Tax | Tax Review | Original Action | Attorney Discipline | Judicial Discipline | Rehearing Opinions | Certified Questions | Other | πL |
|------------------|------------------------------|---------------------------|----------------------|------------------------------|---------------|--------------------|------------------------|------------------------|-----------------------|------------------------|-------|-----|
| Shepard, C.J. | 1 | 0 | 8 | 11 | 0 | 0 | 0 | 0 | 0 | 0 | 0 | 20 |
| Dickson, J. | 1 | 0 | 9 | 10 | 0 | 0 | 0 | 0 | 0 | 0 | 0 | 20 |
| Sullivan, J. | 0 | 0 | 7 | 10 | 0 | 0 | 0 | 0 | 1 | 0 | 1* | 19 |
| Boehm, J. | 1 | 0 | 5 | 15 | 0 | 0 | 0 | 0 | 0 | 0 | 0 | 21 |
| Rucker, J. | 4 | 0 | 5 | 1 | 0 | 0 | 0 | 0 | 1 | 0 | 0 | 11 |
| By the Court | 0 | 0 | 3 | 0 | 0 | 0 | 74 | 0 | 0 | 0 | 0 | 77 |
| Total | 7 | 0 | 37 | 47 | 0 | 0 | 74 | 0 | 2 | 0 | 1 | 168 |

^{*}Mandate of Funds

ORAL ARGUMENTS, NON-DISPOSITIVE OPINIONS, CERTIFIED QUESTIONS

Cases in Which Oral Arguments Were Held

| | July | Aug | Sept | Oct | Nov | Dec | Jan | Feb | Mar | Apr | Мау | June | Total |
|---|------|-----|------|-----|-----|-----|-----|-----|-----|-----|-----|------|-------|
| Criminal (before decision on transfer) | 0 | 0 | 0 | 1 | 2 | 0 | 0 | 0 | 0 | 1 | 0 | 0 | 4 |
| Criminal (after transfer granted) | 0 | 0 | 1 | 1 | 5 | 2 | 3 | 1 | 1 | 0 | 4 | 2 | 20 |
| Civil/Tax (before decision on transfer) | 0 | 0 | 0 | 1 | 3 | 0 | 1 | 1 | 0 | 1 | 0 | 1 | 8 |
| Civil Tax (after transfer granted) | 0 | 1 | 5 | 2 | 4 | 3 | 7 | 4 | 0 | 2 | 4 | 4 | 36 |
| Criminal Direct Appeals | 0 | 0 | 0 | 0 | 2 | 2 | 0 | 0 | 0 | 0 | 2 | 0 | 6 |
| Civil Direct Appeals | 0 | 0 | 0 | 0 | 0 | 0 | 0 | 0 | 0 | 0 | 0 | 0 | 0 |
| Certified Questions | 0 | 0 | 0 | 0 | 0 | 0 | 0 | 0 | 0 | 0 | 0 | 0 | 0 |
| Total | 0 | 1 | 6 | 5 | 16 | 7 | 11 | 6 | 1 | 4 | 10 | 7 | 74 |

Non-Dispositive Opinions

| Non-Dispositive Opinions | | | | | | | |
|--------------------------|------------|------------|-------------------------------|--------------------|-------|--|--|
| | Concurring | Dissenting | Concur/ Dissent in part | Recusal Opinion | Total | | |
| Shepard, C.J. | 2 | 3 | 1 | 0 | 6 | | |
| Dickson, J. | 0 | 7 | 2 | 0 | 9 | | |
| Sullivan, J. | 2 | 7 | 1 | 0 | 10 | | |
| Boehm, J. | 2 | 4 | 3 | 0 | 9 | | |
| Rucker, J. | 1 | 5 | 2 | 0 | 8 | | |
| Total | 7 | 26 | 9 | 0 | 42 | | |

Certified Questions

| | Pending 7/1/07 | Received | Accepted | Rejected | Dismissed | Opinions | Pending 6/30/08 | |
|-------------------|-------------------|----------|----------|----------|-----------|----------|-----------------|--|
| Federal District | | | | | | | | |
| Court | 0 | 0 | 0 | 0 | 0 | 0 | 0 | |
| Federal Appellate | | | | | | | | |
| Court | 0 | 0 | 0 | 0 | 0 | 0 | 0 | |
| Total | 0 | 0 | 0 | 0 | 0 | 0 | 0 | |

CAPITAL CASES, PETITIONS FOR EXTENSIONS OF TIME, AND MISCELLANEOUS ORDERS

Capital Cases

| | Direct Appeals | PCR | Interlocutory Appeals | Successive PCR | Rehearing | Total |
|---------------|-------------------|-----|--------------------------|----------------|-----------|-------|
| Shepard, C.J. | 1 | 0 | 0 | 0 | 0 | 1 |
| Dickson, J. | 1 | 0 | 0 | 0 | 0 | 1 |
| Sullivan, J. | 0 | 0 | 0 | 0 | 0 | 0 |
| Boehm, J. | 1 | 0 | 0 | 0 | 0 | 1 |
| Rucker, J. | 2 | 2 | 0 | 0 | 0 | 4 |
| By the Court | 0 | 0 | 0 | 0 | 0 | 0 |
| Total | 5 | 2 | 0 | 0 | 0 | 7 |

Petitions for Extension of Time and Miscellaneous Orders

| Petitions for Extension of Time Processed | 43 |
|---|-----|
| Other Miscellaneous Appellate Orders | 824 |
| Special Judge Requests | 77 |
| Total | 944 |

DISCIPLINARY, CONTEMPT AND RELATED MATTERS

Disciplinary Cases Pending Before Hearing Officer/Court on July 1, 2007

| | , |
|--|----|
| Before the Court for Hearing Officer Appointment | 3 |
| Disciplinary Action Pending Before Hearing Officer | 40 |
| Reinstatement Pending Before Hearing Officer | 14 |
| Briefing Stage | 7 |
| Before the Court for Decision | 5 |
| Show Cause Order Entered, Awaiting Response | 3 |
| Noncooperation Suspension Entered, Awaiting Response | 7 |
| Total Cases Pending as of July 1, 2007 | 79 |

New Disciplinary Matters Received During Fiscal Year 2007-2008

| Petitions for Resignation | 2 |
|---|-----|
| Petitions for Reinstatement | 6 |
| Petitions to Revoke Probation | 3 |
| Petitions to Terminate Probation | 3 |
| Notices of Foreign Discipline, Requests for Reciprocal Discipline | 5 |
| Petition for Emergency Interim Suspension, Notices of Guilty Findings | 3 |
| Contempt of Court Proceedings | 2 |
| Miscellaneous | 1 |
| Total | 109 |

| Disciplinary Cases Disposed in Fiscal Year 2007-2008 |
|--|
|--|

| By Private Administrative Admonition | 2 |
|---|-----|
| By Rejecting Private Administrative Admonition | 1 |
| By Private Reprimand | 4 |
| By Public Reprimand | 9 |
| By Suspension (after verified complaint) | 24 |
| By Order Accepting Resignation | 7 |
| By Emergency Interim Suspension | 1 |
| By Order Imposing Interim Suspension on Finding of Guilt | 3 |
| By Reciprocal Discipline (suspension) | 4 |
| By Finding Contempt of Court | 1 |
| By Dismissal on Compliance with Show Cause Order | 23 |
| By Converting to Indefinite Suspension for Noncooperation | 3 |
| By Finding for the Respondent | 1 |
| By Dismissing or Withdrawing Action | 1 |
| By Granting Reinstatement | 9 |
| By Withdrawing of Petition for Reinstatement | 3 |
| By Denying Reinstatement | 0 |
| By Terminating Probation | 3 |
| By Revoking Probation | 2 |
| By Miscellaneous Order | 7 |
| Total Cases Disposed during Fiscal Year 2007-2008 | 108 |

Disciplinary Cases Pending July 1, 2008

| Before Court for Hearing Officer Appointment | 10 |
|--|----|
| Disciplinary Action Pending Before Hearing Officer | 30 |
| Reinstatement Pending Before Hearing Officer | 7 |
| Briefing Stage | 5 |
| Before the Court for Decision | 11 |
| Show Cause Order Entered, Awaiting Response | 3 |
| Noncooperation Suspension Entered, Awaiting Response | 14 |
| Total Cases Pending as of July 1, 2008 | 80 |

ANALYSIS OF SUPREME COURT DISPOSITIONS

Criminal Cases

| Opinions on direct appeals | 7 |
|--|-----|
| Direct appeal disposed of by order | 1 |
| Opinions on petitions to transfer | 37 |
| Opinions on rehearing | 2 |
| Orders on rehearing | 12 |
| Petitions to transfer dismissed, denied, or appeal remanded by unpublished order | 598 |
| Other opinions | 0 |
| Total | 657 |

Civil Cases

| Opinions and dispositive orders on certified questions | 0 |
|--|-----|
| Opinions on direct appeals | 0 |
| Direct Appeals disposed of by order | 0 |
| Opinions on rehearing | 0 |
| Orders on rehearing | 7 |
| Opinions on petitions to transfer | 47 |
| Petitions to transfer denied, dismissed, or appeal remanded by unpublished order | 333 |
| Other opinions | 0 |
| Total | 387 |

Tax Cases

| Opinions on Tax Court petitions for review | 0 |
|--|---|
| Dispositive orders on Tax Court petitions for review | 5 |
| Total | 5 |

Original Actions

| Opinions issued | 0 |
|-----------------------------|----|
| Disposed of without opinion | 41 |
| Total | 41 |

Attorney Disciplinary Matters

| Opinions and published orders | 74 |
|-------------------------------|-----|
| Other dispositions | 34 |
| Total | 108 |

| Dotitions for | Poviow of | f Stata Baard | of Law Evam | iners Matters |
|---------------|-----------|---------------|--------------|-----------------|
| rendons io | VENIEM OI | i State Buaiu | UI LAW LAAII | IIIIEIS WALLEIS |

| Petitions for review | 1 |
|----------------------|---|
| Total | 1 |

Judicial Discipline Matters

| Opinions and published orders | 0 |
|-------------------------------|---|
| Other dispositions | 0 |
| Total | 0 |

| Total Dispositions 1,200 |
|--------------------------|
|--------------------------|


CASES PENDING JUNE 30, 2008

Cases Pending as of June 30, 2008

| | Pending Cases as of 6/30/2008 (does not include Petitions for Rehearing) | Pending Petitions For Rehearing as of 6/30/2008 |
|---|---|---|
| Shepard, C.J. | 6 | 0 |
| Dickson, J. | 3 | 0 |
| Sullivan, J. | 9 | 0 |
| Boehm, J. | 9 | 0 |
| Rucker, J. | 10 | 0 |
| To the Court | 5 | 0 |
| Unassigned Civil Cases | 47 | |
| Unassigned Tax Court Petitions for Review | 2 | |
| Unassigned Criminal Transfer Cases | 37 | |
| Unassigned Criminal Direct Appeals | 0 | |
| Unassigned Civil Direct Appeals | 0 | |
| Unassigned Original Actions | 3 | |
| Unassigned Certified Questions | 0 | |
| Unassigned Other | 0 | |
| Pending Bar Examination Reviews | 0 | |
| Attorney Discipline | 80 | |
| Judicial Discipline | 2 | |
| Total | 213 | 0 |

2008

INDIANA JUDICIAL SERVICE REPORT INDIANA COURT OF APPEALS ANNUAL REPORT



First District

The Honorable John G. Baker, Chief Judge & Presiding Judge The Honorable L. Mark Bailey, Judge The Honorable Edward W. Najam, Jr., Judge

Second District

The Honorable Ezra Friedlander, Presiding Judge The Honorable James S. Kirsch, Judge The Honorable Cale J. Bradford, Judge

Third District

The Honorable Paul D. Mathias, Presiding Judge The Honorable Michael P. Barnes, Judge The Honorable Terry A. Crone, Judge

Fourth District

The Honorable Carr L. Darden, Presiding Judge The Honorable Patricia A. Riley, Judge The Honorable Melissa S. May, Judge

Fifth District

The Honorable Elaine B. Brown, Presiding Judge The Honorable Margaret G. Robb, Judge The Honorable Nancy H. Vaidik, Judge

"To serve all people by providing equal justice under law"

Steven Lancaster, Administrator Indiana Court of Appeals 200 West Washington Street, Room 433 Indianapolis, IN 46204 Phone: (317) 232-4197 Fax: (317) 233-4627

http://www.in.gov/judiciary/appeals/

COURT OF APPEALS SUMMARY INFORMATION

2008 Court Summary

| | | Post- | | | | |
|---------------------------|----------|------------|-------|----------|-------|-------|
| | Criminal | Conviction | Civil | Expedite | Other | Total |
| Cases Pending 12/31/07 | 161 | 25 | 147 | 7 | 32* | 372* |
| Cases Fully-Briefed Rec'd | 1589 | 147 | 694 | 50 | 276 | 2756 |
| Geographic District One | 361 | 32 | 238 | 0 | 73 | 704 |
| Geographic District Two | 823 | 74 | 249 | 50 | 119 | 1315 |
| Geographic District Three | 405 | 41 | 207 | 0 | 84 | 737 |
| Cases Disposed | 1554 | 151 | 723 | 46 | 278 | 2752 |
| By Majority Opinion | 1550 | 150 | 716 | 46 | 277 | 2739 |
| By Order | 4 | 1 | 7 | 0 | 1 | 13 |
| Net Increase/Decrease | 34 | -4 | -29 | 4 | -1 | 4 |
| Cases Pending 12/31/08 | 195 | 21 | 118 | 11 | 31 | 376 |

| Cases Affirmed | 1336 | 131 | 446 | 35 | 222 | 2170 |
|------------------------|-------|-------|-------|-------|-------|-------|
| Cases Affirmed Percent | 86.2% | 87.4% | 62.3% | 76.1% | 80.2% | 79.2% |
| Cases Reversed | 196 | 17 | 259 | 11 | 53 | 536 |
| Cases Reversed Percent | 12.6% | 11.3% | 36.2% | 23.9% | 19.1% | 19.6% |
| Cases Remanded | 18 | 2 | 11 | 0 | 2 | 33 |
| Cases Remanded Percent | 1.2% | 1.3% | 1.5% | 0.0% | 0.7% | 1.2% |

| Oral Arguments Heard | 18 | 2 | 52 | 3 | 3 | 78 |
|----------------------|----|---|----|---|---|----|

Oral Arguments Heard includes 1 Stay Hearing.

Average Age of Cases Pending

12/31/2007 1.6 Months 12/31/2008 1.1 Months

Motions, Petitions for Time, Miscellaneous Motions Received: 8,453
Motion, Petitions for Time, Miscellaneous Orders Issued: 7,115

^{*}Total is one less than total on 2007 Annual Report because a case disposed on 12/17/07 was not included in the 2007 dispositions.

Summary By Judge

| | Majority Opinions Issued | All Opinions Issued | Orders Issued | Cases Voted On | Oral Arguments Heard | Cases Pending 12/31/2007 | Cases Pending 12/31/2008 |
|-------------------|--------------------------------|---------------------------|------------------|-------------------|----------------------------|--------------------------------|--------------------------------|
| Bailey (1st) | 185 | 188 | 0 | 513 | 18 | 14 | 19 |
| Baker (1st) | 242 | 271 | 0 | 600 | 24 | 15 | 16 |
| Barnes (3rd) | 185 | 200 | 1 | 551 | 11 | 18 | 24 |
| Bradford (2nd) | 173 | 179 | 2 | 524 | 20 | 17 | 20 |
| Brown** (5th) | 105 | 122 | 0 | 324 | 8 | 0 | 19 |
| Crone (3rd) | 173 | 180 | 0 | 542 | 19 | 26 | 22 |
| Darden (4th) | 154 | 162 | 2 | 527 | 18 | 23 | 23 |
| Friedlander (2nd) | 164 | 181 | 0 | 529 | 8 | 22 | 18 |
| Kirsch (2nd) | 153 | 174 | 1 | 558 | 19 | 32 | 31 |
| Mathias (3rd) | 164 | 167 | 0 | 537 | 10 | 34 | 32 |
| May (4th) | 165 | 179 | 0 | 538 | 19 | 39 | 35 |
| Najam (1st) | 176 | 189 | 1 | 507 | 10 | 14 | 10 |
| Riley (4th) | 156 | 172 | 0 | 544 | 20 | 20 | 28 |
| Robb (5th) | 173 | 193 | 2 | 549 | 18 | 30 | 25 |
| Sharpnack* (5th) | 57 | 59 | 1 | 184 | 3 | 28 | 0 |
| Vaidik (5th) | 172 | 182 | 2 | 530 | 8 | 24 | 22 |
| Senior Judges | | | | | 0 | 16 | 32 |
| Barteau | 44 | 45 | 1 | 44 | 0 | 0 | 0 |
| Garrard | 9 | 9 | 0 | 9 | 0 | 0 | 0 |
| Hoffman | 40 | 41 | 0 | 41 | 1 | 0 | 0 |
| Robertson | 12 | 12 | 0 | 12 | 0 | 0 | 0 |
| Sharpnack | 21 | 21 | 0 | 36 | 0 | 0 | 0 |
| Sullivan | 16 | 19 | 0 | 18 | 0 | 0 | 0 |
| Total | 2,739 | 2,945 | 13 | 8,217 | 234 | 372 | 376 |

^{*} Judge John T. Sharpnack retired May 2, 2008.

^{**}Judge Elaine B. Brown sworn in May 5, 2008

CASELOAD INFORMATION

Caseload Statistics

| | Cases | Intake | | | | | Cases | | |
|-------------------|----------|----------|-------|-------|-------|----------|--------|-------|------------|
| | Pending | Cases | Trans | sfers | Total | Majority | Orders | Total | Pending |
| | 1/1/2008 | Assigned | ln | Out | Total | Opinion | Orders | Total | 12/31/2008 |
| Bailey (1st) | 14 | 175 | 15 | 0 | 190 | 185 | 0 | 185 | 19 |
| Baker (1st) | 15 | 178 | 68 | 3 | 243 | 242 | 0 | 242 | 16 |
| Barnes (3rd) | 18 | 177 | 22 | 7 | 192 | 185 | 1 | 186 | 24 |
| Bradford (2nd) | 17 | 176 | 7 | 5 | 178 | 173 | 2 | 175 | 20 |
| Brown (5th) | 0 | 106 | 20 | 2 | 124 | 105 | 0 | 105 | 19 |
| Crone (3rd) | 26 | 175 | 3 | 9 | 169 | 173 | 0 | 173 | 22 |
| Darden (4th) | 23 | 172 | 3 | 19 | 156 | 154 | 2 | 156 | 23 |
| Friedlander (2nd) | 22 | 174 | 1 | 15 | 160 | 164 | 0 | 164 | 18 |
| Kirsch (2nd) | 32 | 174 | 7 | 28 | 153 | 153 | 1 | 154 | 31 |
| Mathias (3rd) | 34 | 172 | 1 | 11 | 162 | 164 | 0 | 164 | 32 |
| May (4th) | 39 | 173 | 2 | 14 | 161 | 165 | 0 | 165 | 35 |
| Najam (1st) | 14 | 177 | 0 | 4 | 173 | 176 | 1 | 177 | 10 |
| Riley (4th) | 20 | 174 | 7 | 17 | 164 | 156 | 0 | 156 | 28 |
| Robb (5th) | 30 | 174 | 4 | 8 | 170 | 173 | 2 | 175 | 25 |
| Sharpnack (5th) | 28 | 51 | 0 | 21 | 30 | 57 | 1 | 58 | 0 |
| Vaidik (5th) | 24 | 175 | 5 | 8 | 172 | 172 | 2 | 174 | 22 |
| Senior Judges | | | | | | | | | |
| Barteau | 0 | 0 | 0 | 0 | 0 | 44 | 1 | 45 | 0 |
| Garrard | 0 | 0 | 0 | 0 | 0 | 9 | 0 | 9 | 0 |
| Hoffman | 0 | 0 | 0 | 0 | 0 | 40 | 0 | 40 | 0 |
| Robertson | 0 | 0 | 0 | 0 | 0 | 12 | 0 | 12 | 0 |
| Sharpnack | 0 | 0 | 0 | 0 | 0 | 21 | 0 | 21 | 0 |
| Sullivan | 0 | 0 | 0 | 0 | 0 | 16 | 0 | 16 | 0 |
| Senior Judge | 16* | 153 | 14 | 8 | 159 | 142 | 1 | 143 | 32 |
| Totals | 10 | 103 | 14 | ō | 109 | 142 | 1 | 143 | 32 |
| Total | 372 | 2,756 | 179 | 179 | 2,756 | 2,739 | 13 | 2,752 | 376 |

^{*} Total is one less than on 2007 Annual Report because a case that was disposed in 2007 was not included on the 2007 Annual Report.

Opinions Issued

| | Ma | jority Opini | ons | | | | | |
|-------------------|--------|--------------|----------------------|---------------------|---------------------|--------------------|-------------------|-------|
| | Issued | Published | Percent Published | Concurring Opinions | Dissenting Opinions | Rehearing Opinions | Other Opinions | Total |
| Bailey (1st) | 185 | 26 | 14.1% | 0 | 3 | 0 | 0 | 188 |
| Baker (1st) | 242 | 69 | 28.5% | 8 | 18 | 1 | 2 | 271 |
| Barnes (3rd) | 185 | 28 | 15.1% | 6 | 5 | 4 | 0 | 200 |
| Bradford (2nd) | 173 | 31 | 17.9% | 1 | 5 | 0 | 0 | 179 |
| Brown (5th) | 105 | 29 | 27.6% | 1 | 9 | 6 | 1 | 122 |
| Crone (3rd) | 173 | 34 | 19.7% | 2 | 3 | 2 | 0 | 180 |
| Darden (4th) | 154 | 31 | 20.1% | 0 | 7 | 1 | 0 | 162 |
| Friedlander (2nd) | 164 | 22 | 13.4% | 3 | 12 | 1 | 1 | 181 |
| Kirsch (2nd) | 153 | 28 | 18.3% | 6 | 14 | 0 | 1 | 174 |
| Mathias (3rd) | 164 | 31 | 18.9% | 0 | 3 | 0 | 0 | 167 |
| May (4th) | 165 | 56 | 33.9% | 3 | 8 | 3 | 0 | 179 |
| Najam (1st) | 176 | 34 | 19.3% | 0 | 6 | 7 | 0 | 189 |
| Riley (4th) | 156 | 51 | 32.7% | 0 | 14 | 2 | 0 | 172 |
| Robb (5th) | 173 | 30 | 17.3% | 9 | 6 | 4 | 1 | 193 |
| Sharpnack (5th) | 57 | 17 | 29.8% | 0 | 0 | 0 | 2 | 59 |
| Vaidik (5th) | 172 | 43 | 25.0% | 2 | 6 | 1 | 1 | 182 |
| Senior Judges | | | | | | | | |
| Barteau | 44 | 3 | 6.8% | 0 | 0 | 1 | 0 | 45 |
| Garrard | 9 | 2 | 22.2% | 0 | 0 | 0 | 0 | 9 |
| Hoffman | 40 | 12 | 30.0% | 0 | 1 | 0 | 0 | 41 |
| Robertson | 12 | 0 | 0.0% | 0 | 0 | 0 | 0 | 12 |
| Sharpnack | 21 | 3 | 14.3% | 0 | 0 | 0 | 0 | 21 |
| Sullivan | 16 | 4 | 25.0% | 1 | 1 | 1 | 0 | 19 |
| Total | 2,739 | 584 | 21.3% | 42 | 121 | 34 | 9 | 2,945 |

Cases Handed Down

| | Crim | inal | Post-Cor | nviction | Civ | vil | Ехре | edite | Oth | ner | То | tal |
|-------------------|---------|-------|----------|----------|---------|-------|---------|-------|---------|-------|---------|-------|
| | Writing | Panel | Writing | Panel | Writing | Panel | Writing | Panel | Writing | Panel | Writing | Panel |
| Bailey (1st) | 106 | 185 | 9 | 15 | 52 | 90 | 3 | 4 | 15 | 34 | 185 | 328 |
| Baker (1st) | 132 | 202 | 11 | 23 | 66 | 91 | 6 | 6 | 27 | 36 | 242 | 358 |
| Barnes (3rd) | 99 | 212 | 10 | 20 | 53 | 94 | 3 | 6 | 20 | 34 | 185 | 366 |
| Bradford (2nd) | 100 | 203 | 11 | 15 | 42 | 89 | 3 | 7 | 17 | 37 | 173 | 351 |
| Brown (5th) | 59 | 120 | 7 | 20 | 27 | 49 | 2 | 4 | 10 | 26 | 105 | 219 |
| Crone (3rd) | 100 | 206 | 7 | 18 | 50 | 101 | 2 | 5 | 14 | 39 | 173 | 369 |
| Darden (4th) | 90 | 206 | 7 | 21 | 32 | 106 | 3 | 8 | 22 | 32 | 154 | 373 |
| Friedlander (2nd) | 99 | 203 | 7 | 23 | 33 | 101 | 2 | 5 | 23 | 33 | 164 | 365 |
| Kirsch (2nd) | 85 | 229 | 7 | 22 | 38 | 109 | 3 | 7 | 20 | 38 | 153 | 405 |
| Mathias (3rd) | 91 | 215 | 16 | 21 | 37 | 91 | 2 | 7 | 18 | 39 | 164 | 373 |
| May (4th) | 89 | 212 | 6 | 29 | 45 | 91 | 3 | 4 | 22 | 37 | 165 | 373 |
| Najam (1st) | 98 | 187 | 11 | 21 | 46 | 83 | 3 | 4 | 18 | 36 | 176 | 331 |
| Riley (4th) | 86 | 225 | 9 | 16 | 47 | 102 | 2 | 8 | 12 | 37 | 156 | 388 |
| Robb (5th) | 96 | 204 | 12 | 21 | 49 | 102 | 3 | 6 | 13 | 43 | 173 | 376 |
| Sharpnack (5th) | 31 | 69 | 5 | 3 | 17 | 37 | 1 | 4 | 3 | 14 | 57 | 127 |
| Vaidik (5th) | 98 | 210 | 9 | 12 | 44 | 91 | 3 | 7 | 18 | 38 | 172 | 358 |
| Senior Judges | | | | | | | | | | | | |
| Barteau | 29 | 0 | 2 | 0 | 12 | 0 | 0 | 0 | 1 | 0 | 44 | 0 |
| Garrard | 7 | 0 | 1 | 0 | 0 | 0 | 0 | 0 | 1 | 0 | 9 | 0 |
| Hoffman | 20 | 1 | 0 | 0 | 18 | 0 | 0 | 0 | 2 | 0 | 40 | 1 |
| Robertson | 11 | 0 | 0 | 0 | 1 | 0 | 0 | 0 | 0 | 0 | 12 | 0 |
| Sharpnack | 15 | 10 | 1 | 0 | 4 | 4 | 1 | 0 | 0 | 1 | 21 | 15 |
| Sullivan | 9 | 1 | 2 | 0 | 3 | 1 | 1 | 0 | 1 | 0 | 16 | 2 |
| Total | 1,550 | 3,100 | 150 | 300 | 716 | 1,432 | 46 | 92 | 277 | 554 | 2,739 | 5,478 |

Oral Arguments Heard

| | Crim | inal | Post-Cor | nviction | Civ | /il | Expe | dite | Oth | er | To | tal |
|-------------------|---------|-------|----------|----------|---------|-------|---------|-------|---------|-------|---------|-------|
| | Writing | Panel | Writing | Panel | Writing | Panel | Writing | Panel | Writing | Panel | Writing | Panel |
| Bailey (1st) | 1 | 2 | 1 | 0 | 2 | 11 | 1 | 0 | 0 | 0 | 5 | 13 |
| Baker (1st) | 4 | 3 | 0 | 1 | 7 | 6 | 1 | 0 | 0 | 2 | 12 | 12 |
| Barnes (3rd) | 0 | 2 | 0 | 0 | 2 | 7 | 0 | 0 | 0 | 0 | 2 | 9 |
| Bradford (2nd) | 4 | 3 | 0 | 1 | 2 | 9 | 0 | 0 | 0 | 1 | 6 | 14 |
| Brown (5th) | 0 | 3 | 0 | 0 | 1 | 4 | 0 | 0 | 0 | 0 | 1 | 7 |
| Crone (3rd) | 0 | 5 | 0 | 0 | 3 | 10 | 0 | 1 | 0 | 0 | 3 | 16 |
| Darden (4th) | 0 | 4 | 0 | 0 | 5 | 8 | 0 | 0 | 1 | 0 | 6 | 12 |
| Friedlander (2nd) | 0 | 2 | 0 | 0 | 2 | 2 | 1 | 0 | 1 | 0 | 4 | 4 |
| Kirsch (2nd) | 2 | 1 | 0 | 0 | 4 | 11 | 0 | 0 | 0 | 1 | 6 | 13 |
| Mathias (3rd) | 3 | 1 | 0 | 0 | 2 | 3 | 0 | 1 | 0 | 0 | 5 | 5 |
| May (4th) | 0 | 3 | 0 | 2 | 6 | 7 | 0 | 0 | 1 | 0 | 7 | 12 |
| Najam (1st) | 1 | 1 | 1 | 0 | 2 | 4 | 0 | 1 | 0 | 0 | 4 | 6 |
| Riley (4th) | 1 | 2 | 0 | 0 | 7 | 8 | 0 | 1 | 0 | 1 | 8 | 12 |
| Robb (5th) | 1 | 2 | 0 | 0 | 5 | 8 | 0 | 1 | 0 | 1 | 6 | 12 |
| Sharpnack (5th) | 0 | 0 | 0 | 0 | 1 | 1 | 0 | 1 | 0 | 0 | 1 | 2 |
| Vaidik (5th) | 1 | 1 | 0 | 0 | 1 | 5 | 0 | 0 | 0 | 0 | 2 | 6 |
| Senior Judges | | | | | | | | | | | | |
| Barteau | 0 | 0 | 0 | 0 | 0 | 0 | 0 | 0 | 0 | 0 | 0 | 0 |
| Garrard | 0 | 0 | 0 | 0 | 0 | 0 | 0 | 0 | 0 | 0 | 0 | 0 |
| Hoffman | 0 | 1 | 0 | 0 | 0 | 0 | 0 | 0 | 0 | 0 | 0 | 1 |
| Robertson | 0 | 0 | 0 | 0 | 0 | 0 | 0 | 0 | 0 | 0 | 0 | 0 |
| Sharpnack | 0 | 0 | 0 | 0 | 0 | 0 | 0 | 0 | 0 | 0 | 0 | 0 |
| Sullivan | 0 | 0 | 0 | 0 | 0 | 0 | 0 | 0 | 0 | 0 | 0 | 0 |
| Total | 18 | 36 | 2 | 4 | 52 | 104 | 3 | 6 | 3 | 6 | 78 | 156 |

Cases Pending as of December 31, 2008

| | | Post- | | | | |
|-------------------|----------|------------|-------|----------|-------|-------|
| | Criminal | Conviction | Civil | Expedite | Other | Total |
| Bailey (1st) | 8 | 0 | 10 | 1 | 0 | 19 |
| Baker (1st) | 7 | 0 | 6 | 0 | 3 | 16 |
| Barnes (3rd) | 14 | 2 | 5 | 1 | 2 | 24 |
| Bradford (2nd) | 9 | 2 | 5 | 0 | 4 | 20 |
| Brown (5th) | 11 | 0 | 4 | 1 | 3 | 19 |
| Crone (3rd) | 11 | 2 | 6 | 1 | 2 | 22 |
| Darden (4th) | 12 | 2 | 7 | 0 | 2 | 23 |
| Friedlander (2nd) | 10 | 0 | 6 | 1 | 1 | 18 |
| Kirsch (2nd) | 15 | 2 | 11 | 1 | 2 | 31 |
| Mathias (3rd) | 15 | 0 | 16 | 1 | 0 | 32 |
| May (4th) | 22 | 0 | 7 | 1 | 5 | 35 |
| Najam (1st) | 5 | 0 | 3 | 0 | 2 | 10 |
| Riley (4th) | 12 | 3 | 11 | 1 | 1 | 28 |
| Robb (5th) | 16 | 1 | 7 | 0 | 1 | 25 |
| Sharpnack (5th) | 0 | 0 | 0 | 0 | 0 | 0 |
| Vaidik (5th) | 9 | 4 | 6 | 1 | 2 | 22 |
| Sr. Judge Total | 19 | 3 | 8 | 1 | 1 | 32 |
| Total | 195 | 21 | 118 | 11 | 31 | 376 |

Successive Petitions for Post-Conviction Relief

Case Movement

| Pending 12/31/07 | 15 |
|------------------|-----|
| Petitions Filed | 180 |
| Total | 195 |

Authorization

| Petitions Authorized To Be Filed in Trial Court for Hearing | 14 |
|--|-----|
| Petitions Not Authorized To Be Filed in Trial Court for Hearing ("No Merit") | 167 |
| Petitions Pending | 14 |
| Total | 195 |

Motions to Dismiss or Affirm

Case Movement

| Pending Motions 12/31/07 | 19 |
|--------------------------|-----|
| Motions Filed | 216 |
| Total | 235 |

Dispositions

| Motion to Dismiss Granted | 115 |
|---------------------------|-----|
| Motion to Dismiss Denied | 108 |
| SubTotal | 223 |

| By Per Curiam Opinions | 0 |
|------------------------|-----|
| Total | 223 |

Pending

| Pending Motions 12/31/08 | 12 |
|--------------------------|----|
| | |

Statistics Regarding Disposition of Chief Judge Matters

January 1, 2008 - December 31, 2008

| 4 |
|-------|
| 4 |
| 0 |
| 5 |
| 0 |
| 70 |
| 191 |
| 14 |
| 167 |
| 73 |
| 24 |
| 0 |
| 0 |
| 410 |
| 33 |
| 3,089 |
| |

Time Grants

| Petitions for Time to File Record Granted | 231 |
|--|-----|
| Petitions for Time to File Record Denied | 16 |
| Petitions for Time to File Appellant's Brief Granted | 968 |
| Petitions for Time to File Appellant's Brief Denied | 56 |
| Petitions for Time to File Appellee's Brief Granted | 312 |
| Petitions for Time to File Appellee's Brief Denied | 4 |
| Petitions for Time to File Appellant's Reply Brief Granted | 46 |
| Petitions for Time to File Appellant's Reply Brief Denied | 13 |

Oral Argument Action

| Orders Setting Oral Arguments | 82 |
|---|----|
| Orders Denying Petitions for Oral Arguments | 62 |

Dismissals

| Orders Granting Appellants' Motions to Dismiss | 244 |
|--|-----|
| Orders Denying Appellants' Motions to Dismiss | 20 |
| Orders Granting Appellees' Motions to Dismiss | 115 |
| Orders Denying Appellees' Motions to Dismiss | 108 |
| Court-Directed Orders of Dismissal | 452 |

Rehearings

| Petitions for Rehearing Granted without Opinion | 0 |
|---|-----|
| Petitions for Rehearing Denied without Opinion | 278 |
| Petitions for Rehearing Granted with Opinion | 24 |
| Petitions for Rehearing Denied with Opinion | 0 |

| Total | 7 115 |
|-------|-------|
| Total | 7,115 |

2008

INDIANA TAX COURT



The Honorable Thomas G. Fisher

Karyn Graves, Administrator
Indiana Tax Court
115 West Washington Street, Suite 1160S
Indianapolis, IN 46204

Phone: (317) 232-4694 Fax: (317) 232-0644

http://www.in.gov/judiciary/tax/

TAX COURT SUMMARY INFORMATION

2008 Court Summary

Case Movement

| Total Cases Pending 12/31/07 | 127 |
|------------------------------|-----|
| Total Cases Filed in 2008 | 72 |
| Total Cases Reinstated | 0 |
| Total | 199 |

Dispositions

| Settled/Dismissed | 52 |
|---------------------------------|----|
| Opinions/Merits | 15 |
| Opinions/Involuntary Dismissals | 2 |
| Total | 69 |
| | |

| Total Pending 12/31/08 130 |
|----------------------------|
|----------------------------|

| Cases with written opinions but not fully disposed | 5 |
|--|---|
| Opinions on Rehearing | 2 |

Status of Cases Pending

| Settled-Dismissals Pending | 10 |
|---|-----|
| Proceedings Stayed Pending Outcome in Related Cases | 32 |
| Preliminary or Pleading Stage | 26 |
| Under Advisement | 16 |
| Status Report Due | 14 |
| Remanded | 1 |
| Mediation | 0 |
| Briefs Due | 3 |
| Set For Trial or Oral Argument | 27 |
| Interlocutory Appeal | 1 |
| Total | 130 |

| Number of Trials, Oral Arguments and Hearings | 28 |
|---|----|

ANALYSIS OF CASES FILED IN 2008

Board of Tax Review

| Personal Property | 1 |
|-------------------|----|
| Real Property | 12 |
| DLGF | 4 |
| Total | 17 |

Department of Revenue

| Income | 9 |
|------------------|----|
| Sales and Use | 24 |
| Fuels | 0 |
| Inheritance | 4 |
| CSET | 0 |
| Bank & FIT | 5 |
| Auto Excise | 0 |
| Withholding | 0 |
| Bond | 0 |
| Utility Receipts | 13 |
| Other | 0 |
| Total | 55 |

| Total Filed | 72 |
|-------------|----|
| Total Filed | 12 |

County Where The Parties Elected to Hold Hearings

| County Who is the factor blocked to hold hearings | | | | | | | | |
|---|----|--|--|--|--|--|--|--|
| Marion | 61 | | | | | | | |
| Allen | 1 | | | | | | | |
| St. Joseph | 4 | | | | | | | |
| Lake | 2 | | | | | | | |
| Vigo | 2 | | | | | | | |
| Vanderburgh | 0 | | | | | | | |
| Jefferson | 2 | | | | | | | |
| Total | 72 | | | | | | | |

2008

INDIANA TRIAL COURTS



Lilia G. Judson, Executive Director

Dave Remondini, Chief Deputy Executive Director

Mary DePrez, Director and Counsel for Trial Court Technology

Division of State Court Administration 30 South Meridian, Ste 500 Indianapolis, Indiana 46204

> Phone: (317) 232-2542 Fax: (317) 233-6586

http://www.in.gov/judiciary/admin

SUMMARY OF CASELOAD REPORTS

Each quarter, Indiana's trial courts report their caseloads to the Division by filing a Quarterly Case Status Report ("QCSR"). This report contains summary information, by case type, on the number of cases filed and pending, the movement of cases between courts via transfer or venue, and the method by which a case was disposed during a reporting period. In 2007, all courts began reporting these statistics online using the Indiana Courts Online Reports (ICOR) system, through INcite, the judicial system's secure extranet for court information.

In addition to the cases that are handled by a specific court, the Quarterly Case Status Report tracks the amount of judicial resources available to a court and the time that a judge spends hearing cases in another court. The QCSR also captures other case-related information that can be used to administer and improve court projects and initiatives. For example, data is collected tracking the number of cases referred to alternative dispute resolution or for which pauper counsel was appointed, the number of cases that required the service of a court interpreter and the number of juvenile cases in which a guardian ad litem/court appointed special advocate was appointed.

Case information is categorized by case type using the classification code outlined in Indiana Administrative Rule 8(B)(3). Currently, criminal cases are divided into eleven categories, juvenile cases into six categories, and civil cases into sixteen categories. An administrative case type called "court business record" is also recorded. Case type designations and categories are as follows:

CRIMINAL CASE TYPES

If a defendant is charged with multiple offenses, the case is counted only one time under the most serious charge. Even if the prosecutor later amends the charges, for administrative purposes, a case continues to be counted under its initial case designation in the statistical reports. Each defendant is assigned his or her own case number.

- MR Murder: All murder cases filed on or after 1/1/2002 are filed under this category. If the State seeks either the death penalty or life without parole that information is reported in the Quarterly Case Status Report.
- 2. **CF Criminal Felony**: This category includes all cases filed prior to 1/1/2002 as Murder or Class A, B, and C felonies. Although no new filings are permitted for this category, existing cases with a CF designation are still reported and disposed in this category.
- 3. **FA Class A Felony**: All Class A felonies filed on or after 1/1/2002. Examples include kidnapping, voluntary manslaughter with a deadly weapon, and arson involving bodily injury.
- 4. **FB Class B Felony**: All Class B felonies filed on or after 1/1/2002. Examples include aggravated battery, rape, child molesting, carjacking, and armed robbery.
- 5. **FC Class C Felony**: All Class C felonies filed on or after 1/1/2002. Examples include involuntary manslaughter, robbery, burglary, and reckless homicide.

- 6. **FD Class D Felony**: All Class D felonies filed on or after 1/1/2002 plus all Class D felonies filed before 1/1/2002 that have the case type DF. Examples of crimes in this category include theft, receiving stolen property, computer tampering, and fraud.
- 7. **CM Criminal Misdemeanor**: This category includes all criminal cases filed as misdemeanors. Examples of crimes in this category are criminal trespass; check deception, harassment, and battery.
- PC Post-Conviction Petition: This category includes all petitions for postconviction relief filed under the Post-Conviction Rules.
- 9. MC Miscellaneous Criminal: This category includes all criminal matters which are not easily classified as felony or misdemeanor and which are not part of an ongoing proceeding. An example of a case falling into this category would be a probable cause hearing in a case not yet filed. When a search warrant is issued before charges are filed, an MC case number is assigned for the search warrant and should be disposed of via a bench disposition.
- 10. **IF Infractions**: Although infractions are technically non-criminal in nature, infractions are reported in the criminal category for the purposes of this report. Infractions are typically trafficrelated offenses. Similar to other criminal and ordinance cases multiple offenses violations, (i.e., multiple tickets or citations issued to the same individual or arising from the same circumstances) result in only one case filing.
- 11. OV/OE Ordinance Violations:
 These involve local ordinance violations. If an ordinance violation must be enforced through court

proceedings, it is given an OV case type. The OE case type is used if the violator will not be charged a court cost in accord with I.C. § 33-37-4-2(d). If found to have violated a non-exempt ordinance. the violator will assessed the court cost. Moving traffic violations must be enforced through a court proceeding. A municipal corporation may enforce many ordinance violations, however, without proceeding in court. The municipal enforce corporation other may ordinances (exempt ordinances) by establishing a violations clerk who accepts the admissions of violation and payment of civil penalties. In the event a violator chooses to challenge an otherwise exempt ordinance, the case is given case type OE and no court cost can be assessed, even if the violator is ultimately unsuccessful and judgment is rendered against him.

JUVENILE CASE TYPES

Each child considered by the court system receives a separate case number, regardless of his or her familial relationship to another child. Cases of related children and other related cases can be linked together and tried together.

- 1. **JC Juvenile CHINS**: This category reflects those cases before the court where a child is alleged to be a child in need of services as defined by I.C. § 31-34-1-1 *et.* seq. Examples include circumstances where the child is not receiving and is unlikely to receive care, treatment or rehabilitation without court intervention.
- JD Juvenile Delinquency: Cases in which a child is alleged to be a delinquent are filed in this category.
 I.C.§ 31-37-1-2 defines a delinquent act as one that is committed by a child before becoming eighteen (18)

years of age and that would be an offense if committed by an adult. The case is recorded as a new filing when a petition for detention hearing or a petition alleging delinquency is filed.

- 3. **JS Juvenile Status**: Cases in which a child is charged with committing an offense which would not be a crime if committed by an adult are filed in this category. Examples include curfew violations, school truancy and underage alcohol purchase or consumption.
- JP Juvenile Paternity: This includes paternity actions filed by any of the parties specified by statute, including the prosecutor. (I. C. § 31-14-4-1 identifies who may file paternity actions.)
- 5. **JM Juvenile Miscellaneous**: This category applies to juvenile matters which are not specifically listed in the previous juvenile case type categories. The most common example is the approval by the court of an informal adjustment.
- JT Termination of Parental Rights: This includes category all proceedings for termination Ωf parental rights. In termination of rights parental cases involving multiple children, a separate case number must be assigned to each child, as well as each parent.

CIVIL CASE TYPES

Civil cases are filed when the plaintiff or petitioner seeks monetary damages or court redress.

 CP - Civil Plenary: All Civil Plenary cases filed before 1/1/2002. Although no new filings are permitted for this category, existing cases with a CP designation are still reported and

- disposed in this category. category Generally. this covered cases founded in contract, actions dealing with real and personal and actions seeking property. equitable or injunctive relief.
- PL Civil Plenary: All Civil Plenary cases filed on or after 1/1/2002. Basic civil cases not otherwise specifically included as separate categories filed with are this designation. Generally, these cases may be more complex cases not involving a mortgage foreclosure or the collection of an outstanding debt. Frequently cases involving contract disputes and actions seeking equitable or injunctive relief are assigned this case type.
- MF Mortgage Foreclosure: All Mortgage Foreclosure cases filed after 1/1/2002 are reported in this category.
- 4. CC Civil Collection: All Civil Collections filed after 1/1/2002, are reported in this category, and may include the following: proceedings supplemental as an independent action; suits on notes and accounts; general collection suits; landlord/tenant suits for collection; ejectment; and tax warrants. If these cases are filed on the small claims docket of a court or the small claims division of a multi-division court, the SC case type should be used.
- CT Civil Tort: Cases founded in tort and filed on the regular civil docket of the court are included in this category. Small claims, which also could be founded in tort, are included in a separate category.
- SC Small Claims: This category includes cases filed on the small claims docket of Circuit, Superior, or County courts, as well as cases filed in the Marion County Small Claims

Court. While city and town courts may have cases that fall within the monetary limits of small claims jurisdiction, those cases are not defined as small claims by statute and must be counted as PL – Plenary or CC – Civil Collection, depending upon the nature of the action. Small claims actions include cases where the amount in dispute is \$6000 or less, landlord-tenant ejectment actions, and landlord-tenant disputes.

- DR Domestic Relations: Actions involving petitions for dissolution of marriage, legal separation, and petitions to establish child support are filed in this category.
- RS Reciprocal Support: Actions for reciprocal enforcement of child support (URESA) and petitions for modification of support or custody and/or support under the 2007 Amended Uniform Child Custody Jurisdiction Act are counted in this category.
- MH Mental Health: Proceedings involving mental health commitments, including temporary commitments, an extension of temporary commitment, regular commitment, or termination of a commitment, are filed under this category.
- AD Adoption: Petitions for adoption are filed under this category. Additionally, on or after 1/1/2002, petitions seeking release of adoption records are filed in this category.
- 11. AH Adoption History: All petitions seeking release of adoption records filed prior to 1/1/2002 received this designation. Although no new filings are permitted for this category, existing cases with an AH designation are still reported and disposed in this category.

- 12. ES/EU- Estates: This category includes both supervised and unsupervised probate of estates. Claims against the estate that are transferred for trial are listed as civil, or CT, matters. However, a dispute over a will is conducted under the case number and estate resolution defines the manner in which the estate will be probated.
- 13. **GU Guardianship**: Petitions for appointment of guardians are filed under this category. A guardianship case is considered "closed" when the court enters an order appointing and approving the guardianship.
- 14. TR Trusts: This category includes trust matters before the court. This case type includes trusts that have been created through an estate and are separately reported from the estate.
- 15. PO Protective Order: New petitions for protective orders which are not part of an ongoing process (such as marriage dissolution) are filed in this category. However, if the parties subsequently file a petition for dissolution, the cases remain separate for reporting, enforcement and retention purposes.
- 16. MI Civil Miscellaneous: Routine civil matters which are not easily categorized in other areas and which are not part of any other pending litigation may be included in this category. Examples are petitions for name change, appointments of appraisers, petitions for emancipation, a proceeding to reinstate a driver's license that has been administratively suspended, a Habeas Corpus case from DOC, and marriage waivers.

ADMINISTRATIVE CASE TYPE

CB - Court Business Record: This category includes non-case specific matters, such as the appointment of a judge pro tem or the appointment of pauper counsel, drawing the jury, adopting or amending local rules, or recording a foreign protective order. The case type assists the court in having reference numbers for court business activities and will promote a smooth transition to the statewide case management system in the near future.

DISPOSITION CATEGORIES

The Quarterly Case Status Reports also include summary dispositional information. A brief description of the disposition categories is as follows:

- Jury Trial: This category reflects cases that have been decided by a jury or have gone to the jury. This type of disposition is limited to cases where the jury is seated and sworn and the court has received evidence.
- Bench Trial: Cases that are disposed of by the court after a trial in which a witness is sworn. Until 1999, cases in which a trial did not take place were also counted as disposed by bench trial. After 1999, such cases have been included under "bench disposition."
- 3. Bench Disposition: Cases that are disposed by final judicial determination of an issue, but where no witnesses are sworn and no evidence is introduced, should be counted in this category. These dispositions include decisions on motions for summary judgment, hearings on other dispositive motions, and settled cases in which the parties tender an agreed

- judgment to the court for approval, which can then be enforced through proceedings supplemental to execution. Approval of informal adjustments in juvenile matters and issuance of search warrants unrelated to any pending case also generally fall into this category. This category was new, and voluntary, during 1999. It became mandatory beginning January 1, 2001.
- 4. **Dismissed**: This applies to cases which are dismissed either by the court on its own motion (Trial Rule 41(E)), upon the motion of a party, or upon an agreed entry as the result of settlement between the parties.
- 5. Default: This category is applicable only in civil cases, infractions and ordinance violations where the defendant fails to comply with the trial rules and a judgment of default is entered by the court.
- 6. **Deferred/Diverted**: This category was added in January 2002. prosecutor and defendant agree to defer prosecution or for the defendant to enter a diversion program, the case is disposed in this category. Even though the case is not formally dismissed until the completion of the deferral obligations, this category permits the criminal courts to reduce their pending caseloads by the number of cases where the cases will eventually be dismissed. Likewise. even though diversion programs are generally part of a guilty plea, they fall into this category as a way for the state to track the number of defendants consenting to the programs.
- 7. Guilty Plea/Admission: Cases in which the defendant pleads guilty to an offense or admits to the commission of an infraction or ordinance violation are counted under this category. Infraction and ordinance violation cases are only reflected in this disposition category if

the case actually comes before the court for decision, or the case involves a moving traffic violation, pursuant to I.C.§ 34-28-5-1. An admission by mail or through a clerk or Violations Bureau is counted as being disposed by Violations Bureau. Also included in this category are dispositions of juvenile cases where the juvenile admits the claims, or the father admits paternity; and in protective order cases where a party admits to the claims in the protective order.

- 8. Violations Bureau: This disposition category reflects infractions ordinance violations that have been filed in the court but are handled through a violations bureau, or if the county does not have an established bureau, a payment clerk. counted here include those in which a defendant makes an admission, pleads guilty, or pays a fine through the bureau, through the clerk, or through the mail, rather than in court. However, infractions or ordinance violations that involve moving traffic violations may not be disposed in this category even if the driver pays the ticket/citation, pursuant to I.C.§ 34-28-5-1.
- 9. Closed: Routine closing of an estate or adoption proceeding, as well as the routine termination of a trust or guardianship are counted in this disposition type. Also included in this category are cases where the defendant has filed bankruptcy or the case is removed to federal court.

- 10. **FTA/FTP**: This category includes ordinance violation cases and infraction cases in which the defendants fail to appear or fail to pay. Once counted in this category, the case is not recounted even if the defendant later appears, pays, or proceeds to a full trial.
- 11. Other: Any case disposition that is not otherwise accounted for in the preceding categories may be included here. One example would be a case resolved by the death of the defendant or the case was opened in error.

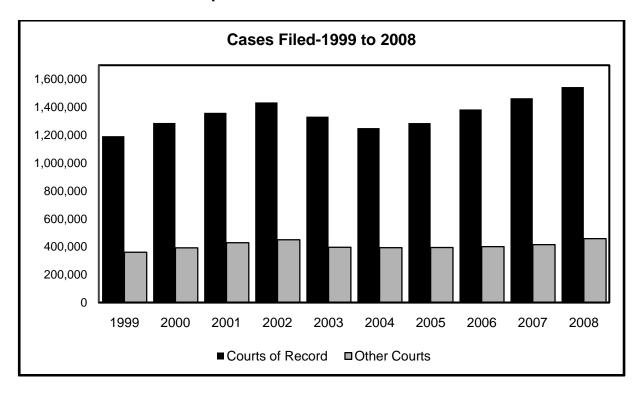
MOVEMENT OF CASES

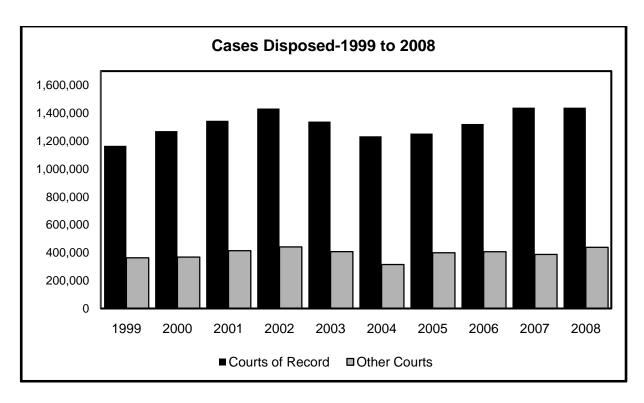
In addition to cases being filed and disposed, cases may be venued or transferred between courts.

- Venued In/Out: Cases that have been filed in a court but are moved to another county for any reason should be listed in this category.
- 2. Transferred In/Out: Cases that are transferred from one court to another within the same county, or from one court docket to another (such as a move from small claims docket to the civil plenary docket), should be recorded here. In the event a motion for change of venue from the judge results in a transfer of the case to another court in the same county, the case should also be counted in this category.

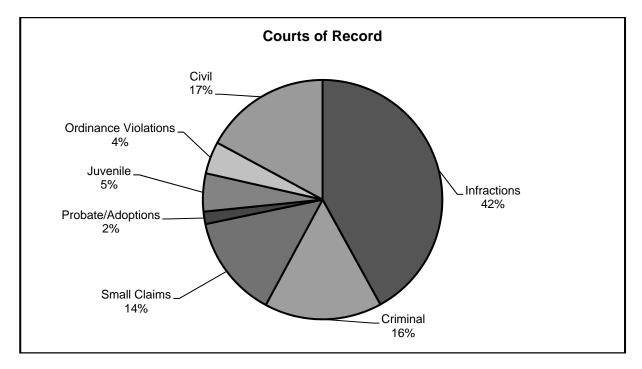
TRIAL COURT STATISTICAL REPORTS

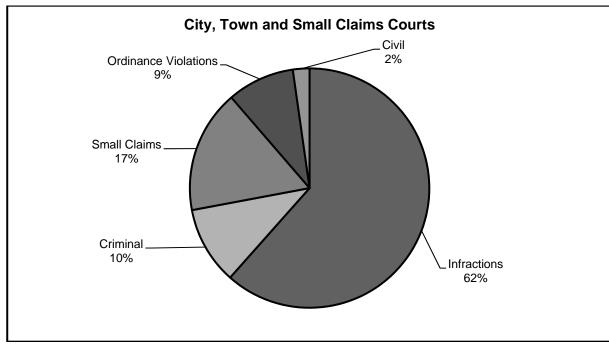
Total Cases Filed and Disposed from 1999 to 2008





Summary of 2008 New Filings by General Case Type





As can be seen in the pie charts, Infraction and Ordinance Violation case types together comprise the highest number of new filings for both Courts of Record and City, Town, and Small Claims courts. The amount of time required to adjudicate these cases is relatively small in comparison to the other case types. Further information about the weighted caseload measures employed in Indiana to determine the relative time differences in case types is contained in the next section of this report.

COMPARISON OF CASES FROM 1999 TO 2008

Cases Filed--All Courts

| | 1999 | 2000 | 2001 | 2002 | 2003 | 2004 | 2005 | 2006 | 2007 | 2008 |
|-------------------------|-----------|-----------|-----------|-----------|-----------|-----------|-----------|-----------|-----------|-----------|
| Criminal | ! | | | | | | | | | |
| Murder* | | | | 279 | 243 | 234 | 232 | 228 | 209 | 209 |
| Felony | 14,715 | 15,964 | 16,443 | 0 | 0 | 0 | 0 | 0 | 0 | 0 |
| Class A Felony | | | | 2,534 | 2,505 | 2,577 | 2,671 | 2,829 | 2,765 | 2,784 |
| Class B Felony | | | | 5,525 | 5,902 | 5,982 | 5,717 | 5,906 | 5,741 | 6,187 |
| Class C Felony | | | | 9,340 | 9,500 | 9,596 | 10,025 | 10,039 | 10,009 | 9,808 |
| Class D Felony | 39,167 | 39,144 | 40,634 | 42,961 | 44,690 | 47,498 | 48,266 | 48,985 | 51,230 | 52,172 |
| Misdemeanor | 199,016 | 198,680 | 201,639 | 204,239 | 200,347 | 203,161 | 201,711 | 197,372 | 200,071 | 195,551 |
| Post conviction | 1,097 | 1,225 | 1,206 | 1,385 | 1,213 | 1,072 | 970 | 878 | 999 | 992 |
| Misc. Criminal | 9,912 | 11,329 | 13,762 | 17,059 | 17,642 | 26,259 | 21,306 | 24,335 | 26,859 | 25,560 |
| Infractions | 654,838 | 754,933 | 839,762 | 885,562 | 740,201 | 641,144 | 691,506 | 774,286 | 852,868 | 930,004 |
| Ordinance Violations | 90,648 | 92,409 | 88,121 | 115,638 | 97,205 | 91,521 | 86,084 | 102,065 | 96,234 | 108,686 |
| Sub-Total | 1,009,393 | 1,113,684 | 1,201,567 | 1,284,522 | 1,119,448 | 1,029,044 | 1,068,488 | 1,166,923 | 1,246,985 | 1,331,953 |
| Juvenile | | | | | | | | | | |
| CHINS | 7,772 | 8,080 | 7,888 | 8,215 | 8,655 | 9,574 | 9,865 | 8,861 | 10,143 | 12,681 |
| Delinquency | 24,643 | 24,419 | 25,547 | 26,101 | 25,861 | 26,653 | 26,926 | 27,835 | 24,706 | 23,939 |
| Status | 5,389 | 6,033 | 6,375 | 6,314 | 6,832 | 6,460 | 6,661 | 7,448 | 6,091 | 5,307 |
| Paternity | 14,318 | 15,442 | 16,147 | 16,310 | 17,813 | 16,710 | 18,277 | 20,651 | 21,057 | 20,544 |
| Miscellaneous | 7,331 | 6,244 | 6,434 | 6,281 | 7,615 | 7,245 | 7,159 | 8,969 | 10,281 | 13,568 |
| Term Parental Rights | 1,816 | 1,637 | 1,551 | 1,513 | 1,801 | 2,097 | 2,224 | 2,553 | 2,504 | 3,485 |
| Sub-Total | 61,269 | 61,855 | 63,942 | 64,734 | 68,577 | 68,739 | 71,112 | 76,317 | 74,782 | 79,524 |
| Civil | | | | | | | | | | |
| Plenary | 81,561 | 90,707 | 103,499 | 36,358 | 28,346 | 22,981 | 20,687 | 21,475 | 20,457 | 20,005 |
| Mortgage Foreclosure | | | | 29,731 | 29,827 | 30,867 | 34,142 | 40,896 | 43,804 | 45,394 |
| Civil Collections | | | | 51,760 | 60,021 | 66,355 | 63,667 | 68,709 | 82,139 | 101,615 |
| Tort | 12,336 | 12,588 | 12,169 | 14,596 | 13,565 | 15,387 | 13,588 | 12,915 | 11,747 | 11,379 |
| Domestic Relations | 41,139 | 41,587 | 40,682 | 39,794 | 38,360 | 37,410 | 39,039 | 37,491 | 37,861 | 38,845 |
| Reciprocal | 2,766 | 2,497 | 3,174 | 3,125 | 3,078 | 2,843 | 2,837 | 3,063 | 3,123 | 3,225 |
| Support Mental Health | 5,043 | 5,359 | 5,946 | 6,109 | 5,991 | 6,568 | 6,748 | 6,833 | 7,305 | 7,226 |
| Protective Orders | 21,066 | 24,326 | 27,067 | 26,387 | 25,067 | 27,004 | 28,373 | 29,323 | 31,953 | 34,736 |
| Miscellaneous | 9,685 | 10,742 | 9,216 | 10,122 | 11,367 | 11,883 | 12,013 | 12,306 | 11,690 | 12,077 |
| Sub-Total | 173,596 | 187,806 | 201,753 | 217,982 | 215,622 | 221,298 | 221,094 | 233,011 | 250,079 | 274,502 |
| Small Claims | 282,218 | 289,964 | 305,776 | 290,493 | 298,477 | 297,891 | 296,240 | 282,943 | 281,530 | 289,925 |
| Probate/ Adopti | on | | | | | | | | | |
| Adoption | 3,507 | 3,874 | 3,826 | 3,647 | 3,430 | 3,615 | 3,549 | 3,640 | 3,722 | 3,867 |
| Adoption Histories | 62 | 53 | 48 | 0 | 0 | 0 | 0 | 0 | 0 | 0 |
| Estate | 15,477 | 15,012 | 15,633 | 15,705 | 15,428 | 15,240 | 15,086 | 14,386 | 14,187 | 14,409 |
| Guardianship | 6,502 | 6,519 | 6,475 | 6,544 | 6,469 | 6,671 | 6,657 | 6,695 | 6,814 | 7,088 |
| Trusts | 415 | 386 | 310 | 348 | 432 | 432 | 474 | 444 | 443 | 463 |
| Sub-Total | 25,963 | 25,844 | 26,292 | 26,244 | 25,759 | 25,958 | 25,766 | 25,165 | 25,166 | 25,827 |
| Grand Total | 1,552,439 | 1,679,153 | 1,799,330 | 1,883,975 | 1,727,883 | 1,642,930 | 1,682,700 | 1,784,359 | 1,878,542 | 2,001,731 |

Cases Filed--Circuit, Superior, County and Probate Courts

| | 1999 | 2000 | 2001 | 2002 | 2003 | 2004 | 2005 | 2006 | 2007 | 2008 |
|-------------------------|-----------|-----------|-----------|-----------|-----------|-----------|-----------|-----------|-----------|-----------|
| Criminal | | | | | | | | | | |
| Murder* | | | | 279 | 243 | 234 | 232 | 228 | 209 | 209 |
| Felony | 14,715 | 15,964 | 16,443 | 0 | 0 | 0 | 0 | 0 | 0 | 0 |
| Class A Felony | | | | 2,534 | 2,505 | 2,577 | 2,671 | 2,829 | 2,765 | 2,784 |
| Class B Felony | | | | 5,525 | 5,902 | 5,982 | 5,717 | 5,906 | 5,741 | 6,187 |
| Class C Felony | | | | 9,340 | 9,500 | 9,596 | 10,025 | 10,039 | 10,009 | 9,808 |
| Class D Felony | 39,167 | 39,144 | 40,634 | 42,961 | 44,690 | 47,498 | 48,266 | 48,984 | 51,230 | 52,172 |
| Misdemeanor | 147,036 | 149,066 | 148,544 | 153,326 | 152,421 | 155,362 | 152,198 | 152,142 | 152,280 | 148,327 |
| Post conviction | 1,021 | 1,170 | 1,143 | 1,317 | 1,175 | 1,071 | 970 | 878 | 999 | 992 |
| Misc. Criminal | 9,340 | 10,828 | 13,383 | 15,456 | 17,228 | 25,376 | 20,790 | 23,675 | 25,901 | 24,772 |
| Infractions | 455,360 | 522,432 | 568,077 | 613,535 | 510,419 | 419,613 | 470,335 | 540,391 | 608,031 | 648,175 |
| Ordinance Violations | 67,902 | 69,067 | 60,684 | 82,777 | 64,951 | 54,763 | 50,494 | 65,227 | 59,893 | 67,071 |
| Sub-Total | 734,541 | 807,671 | 848,908 | 927,050 | 809,034 | 722,072 | 761,698 | 850,299 | 917,058 | 960,497 |
| Juvenile | | | | | | | | | | |
| CHINS | 7,772 | 8,080 | 7,888 | 8,215 | 8,655 | 9,574 | 9,865 | 8,861 | 10,143 | 12,681 |
| Delinquency | 24,643 | 24,419 | 25,547 | 26,101 | 25,861 | 26,653 | 26,926 | 27,835 | 24,706 | 23,939 |
| Status | 5,389 | 6,033 | 6,375 | 6,314 | 6,832 | 6,460 | 6,661 | 7,448 | 6,091 | 5,307 |
| Paternity | 14,318 | 15,442 | 16,147 | 16,310 | 17,813 | 16,710 | 18,277 | 20,651 | 21,057 | 20,544 |
| Miscellaneous | 7,331 | 6,244 | 6,434 | 6,281 | 7,615 | 7,245 | 7,159 | 8,969 | 10,281 | 13,568 |
| Term Parental Rights | 1,816 | 1,637 | 1,551 | 1,513 | 1,801 | 2,097 | 2,224 | 2,553 | 2,504 | 3,485 |
| Sub-Total | 61,269 | 61,855 | 63,942 | 64,734 | 68,577 | 68,739 | 71,112 | 76,317 | 74,782 | 79,524 |
| Civil | | | | | | | | | | |
| Plenary | 71,778 | 78,515 | 91,221 | 20,312 | 20,657 | 16,412 | 14,846 | 15,045 | 13,430 | 12,553 |
| Mortgage Foreclosure | | | | 29,731 | 29,827 | 30,867 | 34,142 | 40,896 | 43,804 | 45,394 |
| Civil Collections | | | | 50,101 | 56,832 | 63,189 | 59,559 | 65,121 | 80,667 | 100,303 |
| Tort | 12,336 | 12,588 | 12,169 | 12,795 | 11,874 | 12,388 | 11,255 | 10,706 | 9,660 | 9,875 |
| Domestic Relations | 41,139 | 41,587 | 40,682 | 39,794 | 38,360 | 37,410 | 39,039 | 37,491 | 37,861 | 38,845 |
| Reciprocal Support | 2,766 | 2,497 | 3,174 | 3,125 | 3,078 | 2,843 | 2,837 | 3,063 | 3,123 | 3,225 |
| Mental Health | 5,007 | 5,341 | 5,916 | 6,099 | 5,969 | 6,528 | 6,711 | 6,800 | 7,278 | 7,209 |
| Protective Orders | 21,066 | 24,326 | 27,067 | 26,387 | 25,067 | 27,004 | 28,373 | 29,323 | 31,953 | 34,736 |
| Miscellaneous | 9,684 | 10,742 | 9,216 | 10,116 | 11,308 | 11,601 | 11,982 | 12,232 | 11,687 | 12,073 |
| Sub-Total | 163,776 | 175,596 | 189,445 | 198,460 | 202,972 | 208,242 | 208,744 | 220,677 | 239,463 | 264,213 |
| Small Claims | 272,545 | 272,437 | 299,033 | 217,582 | 225,275 | 224,725 | 220,834 | 211,089 | 207,179 | 213,865 |
| Probate/ Adoption | on | | | | | | | | | |
| Adoption | 3,507 | 3,874 | 3,826 | 3,647 | 3,430 | 3,615 | 3,549 | 3,640 | 3,722 | 3,867 |
| Adoption Histories | 62 | 53 | 48 | 0 | 0 | 0 | 0 | 0 | 0 | 0 |
| Estate | 15,477 | 15,012 | 15,633 | 15,705 | 15,428 | 15,240 | 15,086 | 14,386 | 14,187 | 14,409 |
| Guardianship | 6,605 | 6,519 | 6,475 | 6,544 | 6,469 | 6,671 | 6,657 | 6,695 | 6,814 | 7,088 |
| Trusts | 415 | 386 | 310 | 348 | 432 | 432 | 474 | 444 | 443 | 463 |
| Sub-Total | 26,066 | 25,844 | 26,292 | 26,244 | 25,759 | 25,958 | 25,766 | 25,165 | 25,166 | 25,827 |
| Grand Total | 1,258,197 | 1,343,403 | 1,427,620 | 1,434,070 | 1,331,617 | 1,249,736 | 1,288,154 | 1,383,547 | 1,463,648 | 1,543,926 |

Cases Filed--City, Town and Small Claims Courts

| | 1999 | 2000 | 2001 | 2002 | 2003 | 2004 | 2005 | 2006 | 2007 | 2008 |
|---------------------------------|---------|---------|---------|---------|---------|---------|---------|---------|---------|---------|
| Criminal | | | | | | | | | | |
| Murder* | | | | | | | | | | |
| Felony | | | | | | | | | | |
| Class A Felony | | | | | | | | | | |
| Class B Felony | | | | | | | | | | |
| Class C Felony | | | | | | | | | | |
| Class D Felony | 0 | 0 | 0 | 0 | 0 | 0 | 0 | 1 | 0 | 0 |
| Misdemeanor | 51,980 | 49,614 | 53,095 | 50,913 | 47,926 | 47,799 | 49,513 | 45,230 | 47,791 | 47,224 |
| Post conviction | 76 | 55 | 63 | 68 | 38 | 1 | 0 | 0 | 0 | 0 |
| Misc. Criminal | 572 | 501 | 329 | 1,603 | 414 | 883 | 516 | 660 | 958 | 788 |
| Infractions | 199,478 | 232,501 | 271,685 | 272,027 | 229,782 | 221,531 | 221,171 | 233,895 | 244,837 | 281,829 |
| Ordinance Violations | 22,746 | 23,342 | 27,437 | 32,861 | 32,254 | 36,758 | 35,590 | 36,838 | 36,341 | 41,615 |
| Sub-Total | 274,852 | 306,013 | 352,609 | 357,472 | 310,414 | 306,972 | 306,790 | 316,624 | 329,927 | 371,456 |
| Juvenile | | | | | | | | | | |
| CHINS | | | | | | | | | | |
| Delinquency | | | | | | | | | | |
| Status | | | | | | | | | | |
| Paternity | | | | | | | | | | |
| Miscellaneous | | | | | | | | | | |
| Term Parental Rights | | | | | | | | | | |
| Sub-Total | 0 | 0 | 0 | 0 | 0 | 0 | 0 | 0 | 0 | 0 |
| Civil | | | | | | | | | | |
| Plenary | 9,783 | 12,192 | 12,278 | 16,046 | 7,689 | 6,569 | 5,841 | 6,430 | 7,027 | 7,452 |
| Mortgage Foreclosure | | | | | | | | | | |
| Civil Collections | | | | 1,659 | 3,189 | 3,166 | 4,108 | 3,588 | 1,472 | 1,312 |
| Tort | | | | 1,801 | 1,691 | 2,999 | 2,333 | 2,209 | 2,087 | 1,504 |
| Domestic | | | | | | | | | | |
| Relations Reciprocal | | | | | | | | | | |
| Support Health | 36 | 18 | 30 | 10 | 22 | 40 | 37 | 22 | 27 | 17 |
| Mental Health | 36 | Ю | 30 | Ю | 22 | 40 | 31 | 33 | 21 | 17 |
| Protective Orders Miscellaneous | 1 | 0 | | | F0 | 202 | 24 | 74 | 2 | |
| Sub-Total | 9,820 | 12,210 | 12,308 | 19,522 | 12,650 | 13,056 | 12,350 | 12,334 | 10,616 | 10,289 |
| Small Claims | 76,002 | 74,112 | 75,023 | 72,911 | 73,202 | 73,166 | 75,406 | 71,854 | 74,351 | 76,060 |
| Probate/ Adoption | | 74,112 | 73,023 | 72,911 | 73,202 | 73,100 | 73,400 | 7 1,034 | 74,331 | 70,000 |
| Adoption | | | | | | | | | | |
| Adoption Histories | | | | | | | | | | |
| Estate | | | | | | | | | | |
| Guardianship | | | | | | | | | | |
| Trusts | | | | | | | | | | |
| Sub-Total | 0 | 0 | 0 | 0 | 0 | 0 | 0 | | | 0 |
| | | | | | | | | 400.812 | 414 894 | |
| Grand Total | 360,674 | 392,335 | 439,940 | 449,905 | 396,266 | 393,194 | 394,546 | 400,812 | 414,894 | 457,805 |

Cases Disposed--All Courts

| | 1999 | 2000 | 2001 | 2002 | 2003 | 2004 | 2005 | 2006 | 2007 | 2008 |
|-------------------------|-----------|-----------|-----------|-----------|-----------|-----------|-----------|-----------|-----------|-----------|
| Criminal | | | | | | | | | | |
| Murder* | | | | 44 | 237 | 216 | 237 | 244 | 241 | 199 |
| Felony | 15,701 | 15,295 | 16,207 | 10,777 | 3,447 | 1,636 | 1,614 | 994 | 1,288 | 286 |
| Class A Felony | | | | 621 | 2,042 | 2,299 | 2,462 | 2,621 | 2,734 | 2,715 |
| Class B Felony | | | | 1,790 | 4,889 | 5,318 | 5,511 | 5,976 | 5,794 | 5,872 |
| Class C Felony | | | | 3,618 | 8,157 | 8,407 | 9,428 | 9,960 | 9,966 | 9,763 |
| Class D Felony | 39,964 | 40,173 | 40,742 | 41,935 | 45,551 | 43,799 | 44,975 | 47,032 | 50,399 | 50,135 |
| Misdemeanor | 202,646 | 199,498 | 199,287 | 206,895 | 210,598 | 202,430 | 195,052 | 194,681 | 195,360 | 187,139 |
| Post conviction | 755 | 838 | 718 | 892 | 786 | 1,280 | 1,021 | 709 | 743 | 964 |
| Misc. Criminal | 9,812 | 10,659 | 12,468 | 15,726 | 17,011 | 18,826 | 19,576 | 26,238 | 23,914 | 24,399 |
| Infractions | 643,071 | 747,432 | 837,308 | 905,916 | 762,833 | 663,027 | 694,606 | 755,269 | 837,049 | 864,449 |
| Ordinance Violations | 92,533 | 96,818 | 93,980 | 119,459 | 101,844 | 86,953 | 82,963 | 99,347 | 92,664 | 93,900 |
| Sub-Total | 1,004,482 | 1,110,713 | 1,200,710 | 1,307,673 | 1,157,395 | 1,034,191 | 1,057,445 | 1,143,071 | 1,220,152 | 1,239,821 |
| Juvenile | | | | | | | | | | |
| CHINS | 6,363 | 7,150 | 7,535 | 7,471 | 7,201 | 8,446 | 8,032 | 8,702 | 9,277 | 11,977 |
| Delinquency | 23,939 | 23,867 | 24,682 | 24,157 | 25,401 | 23,392 | 22,677 | 23,295 | 22,947 | 24,202 |
| Status | 5,200 | 5,589 | 5,970 | 5,612 | 6,287 | 5,837 | 5,315 | 6,248 | 5,386 | 5,740 |
| Paternity | 11,900 | 13,057 | 13,739 | 14,832 | 14,794 | 14,786 | 16,381 | 17,961 | 19,007 | 19,562 |
| Miscellaneous | 6,499 | 5,969 | 5,939 | 5,730 | 7,146 | 6,823 | 6,442 | 8,457 | 10,453 | 12,669 |
| Term Parental Rights | 1,241 | 1,630 | 1,557 | 1,506 | 1,692 | 1,515 | 1,674 | 2,240 | 2,143 | 3,163 |
| Sub-Total | 55,142 | 57,262 | 59,422 | 59,308 | 62,521 | 60,799 | 60,521 | 66,903 | 69,213 | 77,313 |
| Civil | | | | | | | | | | |
| Plenary | 80,500 | 81,166 | 95,806 | 57,603 | 35,131 | 28,654 | 28,057 | 23,411 | 16,406 | 15,260 |
| Mortgage Foreclosure | | | | 15,740 | 28,362 | 29,889 | 31,414 | 39,091 | 42,600 | 44,815 |
| Civil Collections | | | | 29,908 | 51,242 | 56,853 | 59,064 | 57,926 | 74,501 | 89,510 |
| Tort | 12,717 | 12,506 | 12,997 | 15,393 | 15,444 | 15,211 | 13,686 | 13,120 | 11,903 | 11,874 |
| Domestic Relations | 41,830 | 42,651 | 41,726 | 40,413 | 38,858 | 36,138 | 34,430 | 36,256 | 36,808 | 35,076 |
| Reciprocal Support | 2,783 | 2,296 | 2,099 | 2,366 | 3,371 | 2,091 | 2,636 | 2,227 | 2,083 | 2,303 |
| Mental Health | 4,880 | 4,712 | 5,079 | 4,536 | 5,045 | 5,831 | 5,997 | 5,870 | 6,101 | 5,790 |
| Protective Orders | 20,895 | 24,016 | 24,400 | 26,170 | 23,708 | 24,062 | 26,829 | 26,420 | 32,652 | 32,484 |
| Miscellaneous | 8,221 | 7,355 | 8,277 | 8,297 | 10,304 | 10,995 | 12,442 | 10,646 | 10,243 | 10,618 |
| Sub-Total | 171,826 | 174,702 | 190,384 | 200,426 | 211,465 | 209,724 | 214,555 | 214,967 | 233,297 | 247,730 |
| Small Claims | 272,545 | 272,437 | 299,033 | 284,741 | 289,841 | 287,761 | 295,613 | 280,447 | 274,490 | 288,586 |
| Probate/ Adoption | on | | | | | | | | | |
| Adoption | 3,281 | 3,417 | 3,521 | 3,712 | 3,168 | 3,392 | 3,269 | 3,244 | 3,172 | 3,917 |
| Adoption Histories | 58 | 37 | 50 | 53 | 7 | 6 | 4 | 19 | 66 | 4 |
| Estate | 14,912 | 14,005 | 14,566 | 14,872 | 14,737 | 15,538 | 14,053 | 13,679 | 15,754 | 12,465 |
| Guardianship | 4,857 | 5,940 | 7,017 | 5,428 | 6,139 | 5,561 | 5,431 | 5,453 | 8,881 | 6,375 |
| Trusts | 345 | 304 | 307 | 233 | 445 | 349 | 306 | 225 | 458 | 318 |
| Sub-Total | 23,453 | 23,703 | 25,461 | 24,298 | 24,496 | 24,846 | 23,063 | 22,620 | 28,331 | 23,079 |
| Grand Total | 1,527,448 | 1,638,817 | 1,775,010 | 1,876,446 | 1,745,718 | 1,617,321 | 1,651,197 | 1,728,008 | 1,825,483 | 1,876,529 |

Cases Disposed--Circuit, Superior, County and Probate Courts

| | 1999 | 2000 | 2001 | 2002 | 2003 | 2004 | 2005 | 2006 | 2007 | 2008 |
|-------------------------|-----------|-----------|-----------|-----------|-----------|-----------|-----------|-----------|-----------|-----------|
| Criminal | | | | | | | | | | |
| Murder* | | | | 44 | 237 | 216 | 237 | 244 | 241 | 199 |
| Felony | 15,701 | 15,295 | 16,207 | 10,777 | 3,447 | 1,636 | 1,614 | 994 | 1,288 | 286 |
| Class A Felony | | | | 621 | 2,042 | 2,299 | 2,462 | 2,621 | 2,734 | 2,715 |
| Class B Felony | | | | 1,790 | 4,889 | 5,318 | 5,511 | 5,976 | 5,794 | 5,872 |
| Class C Felony | | | | 3,618 | 8,157 | 8,407 | 9,428 | 9,960 | 9,966 | 9,763 |
| Class D Felony | 39,964 | 40,173 | 40,742 | 41,935 | 45,551 | 43,799 | 44,975 | 47,031 | 50,399 | 50,135 |
| Misdemeanor | 144,154 | 152,701 | 150,881 | 159,128 | 166,575 | 153,715 | 150,907 | 149,607 | 154,495 | 146,657 |
| Post conviction | 675 | 778 | 653 | 817 | 746 | 1,278 | 1,020 | 707 | 743 | 961 |
| Misc. Criminal | 9,330 | 10,372 | 12,137 | 14,369 | 16,739 | 17,930 | 19,183 | 25,986 | 23,667 | 24,049 |
| Infractions | 449,348 | 525,819 | 575,945 | 629,645 | 520,168 | 442,519 | 469,331 | 513,874 | 597,395 | 582,427 |
| Ordinance Violations | 70,524 | 76,187 | 66,843 | 87,457 | 72,616 | 54,054 | 51,111 | 63,950 | 60,481 | 56,435 |
| Sub-Total | 729,696 | 821,325 | 863,408 | 950,201 | 841,167 | 731,171 | 755,779 | 820,950 | 907,203 | 879,499 |
| Juvenile | | | | | | | | | | |
| CHINS | 6,363 | 7,150 | 7,535 | 7,471 | 7,201 | 8,446 | 8,032 | 8,702 | 9,277 | 11,977 |
| Delinquency | 23,939 | 23,867 | 24,682 | 24,157 | 25,401 | 23,392 | 22,677 | 23,295 | 22,947 | 24,202 |
| Status | 5,200 | 5,589 | 5,970 | 5,612 | 6,287 | 5,837 | 5,315 | 6,248 | 5,386 | 5,740 |
| Paternity | 11,900 | 13,057 | 13,739 | 14,832 | 14,794 | 14,786 | 16,381 | 17,961 | 19,007 | 19,562 |
| Miscellaneous | 6,499 | 5,969 | 5,939 | 5,730 | 7,146 | 6,823 | 6,442 | 8,457 | 10,453 | 12,669 |
| Term Parental Rights | 1,241 | 1,630 | 1,557 | 1,506 | 1,692 | 1,515 | 1,674 | 2,240 | 2,143 | 3,163 |
| Sub-Total | 55,142 | 57,262 | 59,422 | 59,308 | 62,521 | 60,799 | 60,521 | 66,903 | 69,213 | 77,313 |
| Civil | | | | | | | | | | |
| Plenary | 67,053 | 70,434 | 82,666 | 49,103 | 28,793 | 23,314 | 19,934 | 16,950 | 15,899 | 14,948 |
| Mortgage Foreclosure | | | | 15,740 | 28,362 | 29,889 | 31,414 | 39,091 | 42,600 | 44,815 |
| Civil Collections | | | | 28,647 | 46,171 | 53,695 | 55,853 | 55,150 | 72,728 | 88,033 |
| Tort | 12,717 | 12,506 | 12,997 | 12,365 | 12,379 | 12,164 | 11,458 | 11,146 | 10,325 | 10,134 |
| Domestic Relations | 41,830 | 42,651 | 41,726 | 40,413 | 38,858 | 36,138 | 34,430 | 36,256 | 36,808 | 35,076 |
| Reciprocal Support | 2,783 | 2,296 | 2,099 | 2,366 | 3,371 | 2,091 | 2,636 | 2,227 | 2,083 | 2,303 |
| Mental Health | 4,844 | 4,694 | 5,049 | 4,526 | 5,023 | 5,791 | 5,960 | 5,837 | 6,074 | 5,762 |
| Protective Orders | 20,895 | 24,016 | 24,400 | 26,170 | 23,708 | 24,062 | 26,829 | 26,420 | 32,652 | 32,484 |
| Miscellaneous | 8,220 | 7,355 | 8,277 | 8,292 | 10,243 | 10,823 | 12,438 | 10,610 | 10,174 | 10,614 |
| Sub-Total | 158,342 | 163,952 | 177,214 | 187,622 | 196,908 | 197,967 | 200,952 | 203,687 | 229,343 | 244,169 |
| Small Claims | 198,191 | 204,316 | 223,941 | 212,216 | 213,600 | 218,636 | 212,145 | 207,345 | 204,169 | 214,676 |
| Probate/ Adoption | on | | | | | | | | | |
| Adoption | 3,281 | 3,417 | 3,521 | 3,712 | 3,168 | 3,392 | 3,269 | 3,244 | 3,172 | 3,917 |
| Adoption Histories | 58 | 37 | 50 | 53 | 7 | 6 | 4 | 19 | 66 | 4 |
| Estate | 14,912 | 14,005 | 14,566 | 14,872 | 14,737 | 15,538 | 14,053 | 13,679 | 15,754 | 12,465 |
| Guardianship | 4,857 | 5,940 | 7,017 | 5,428 | 6,139 | 5,561 | 5,431 | 5,453 | 8,881 | 6,375 |
| Trusts | 345 | 304 | 307 | 233 | 445 | 349 | 306 | 225 | 458 | 318 |
| Sub-Total | 23,453 | 23,703 | 25,461 | 24,298 | 24,496 | 24,846 | 23,063 | 22,620 | 28,331 | 23,079 |
| Grand Total | 1,164,824 | 1,270,558 | 1,349,446 | 1,433,645 | 1,338,692 | 1,233,419 | 1,252,460 | 1,321,505 | 1,438,259 | 1,438,736 |

Cases Disposed--City, Town and Small Claims Courts

| | 1999 | 2000 | 2001 | 2002 | 2003 | 2004 | 2005 | 2006 | 2007 | 2008 |
|-------------------------|---------|---------|---------|---------|---------|---------|---------|---------|---------|---------|
| Criminal | | | | | | | | | | |
| Murder* | | | | | | | | | | |
| Felony | | | | | | | | | | |
| Class A Felony | | | | | | | | | | |
| Class B Felony | | | | | | | | | | |
| Class C Felony | | | | | | | | | | |
| Class D Felony | 0 | 0 | 0 | 0 | 0 | 0 | 0 | 1 | 0 | 0 |
| Misdemeanor | 58,492 | 46,797 | 48,436 | 47,767 | 44,023 | 48,715 | 44,145 | 45,074 | 40,865 | 40,482 |
| Post conviction | 80 | 60 | 65 | 75 | 40 | 2 | 1 | 2 | 0 | 3 |
| Misc. Criminal | 482 | 287 | 331 | 1,357 | 272 | 896 | 393 | 252 | 247 | 350 |
| Infractions | 193,723 | 221,613 | 261,363 | 276,271 | 242,665 | 220,508 | 225,275 | 241,395 | 239,654 | 282,022 |
| Ordinance Violations | 22,009 | 20,631 | 27,137 | 32,002 | 29,228 | 32,899 | 31,852 | 35,397 | 32,183 | 37,465 |
| Sub-Total | 274,786 | 289,388 | 337,332 | 357,472 | 316,228 | 303,020 | 301,666 | 322,121 | 312,949 | 360,322 |
| Juvenile | | | | | | | | | | |
| CHINS | | | | | | | | | | |
| Delinquency | | | | | | | | | | |
| Status | | | | | | | | | | |
| Paternity | | | | | | | | | | |
| Miscellaneous | | | | | | | | | | |
| Term Parental Rights | | | | | | | | | | |
| Sub-Total | 0 | 0 | 0 | 0 | 0 | 0 | 0 | 0 | 0 | 0 |
| Civil | | | | | | | | | | |
| Plenary | 13,447 | 10,732 | 13,140 | 8,500 | 6,338 | 5,340 | 8,123 | 6,461 | 507 | 312 |
| Mortgage Foreclosure | | | | | | | | | | |
| Civil Collections | | | | 1,261 | 5,071 | 3,158 | 3,211 | 2,776 | 1,773 | 1,477 |
| Tort | | | | 3,028 | 3,065 | 3,047 | 2,228 | 1,974 | 1,578 | 1,740 |
| Domestic Relations | | | | | | | | | | |
| Reciprocal Support | | | | | | | | | | |
| Mental Health | 36 | 18 | 30 | 10 | 22 | 40 | 37 | 33 | 27 | 28 |
| Protective Orders | | | | | | | | | | |
| Miscellaneous | 1 | 0 | 0 | 5 | 61 | 172 | 4 | 36 | 69 | 4 |
| Sub-Total | 13,484 | 10,750 | 13,170 | 12,804 | 14,557 | 11,757 | 13,603 | 11,280 | 3,954 | 3,561 |
| Small Claims | 74,354 | 68,121 | 75,092 | 72,525 | 76,241 | 69,125 | 83,468 | 73,102 | 70,321 | 73,910 |
| Probate/ Adoption | on | | | | | | | | | |
| Adoption | | | | | | | | | | |
| Adoption Histories | | | | | | | | | | |
| Estate | | | | | | | | | | |
| Guardianship | | | | | | | | | | |
| Trusts | | | | | | | | | | |
| Sub-Total | 0 | 0 | 0 | 0 | 0 | 0 | 0 | 0 | 0 | 0 |
| Grand Total | 362,624 | 368,259 | 425,594 | 442,801 | 407,026 | 383,902 | 398,737 | 406,503 | 387,224 | 437,793 |

2008 CASE INFORMATION

Cases Pending on January 1, 2008

| Case Type | Circuit, Superior, County & Probate Courts | City & Town Courts | Marion County Small Claims | Total City, Town, & Small Claims | Total of All Courts |
|-----------------------------|--|-----------------------|-------------------------------|--|------------------------|
| Criminal | | | | | |
| Murder (MR) | 311 | 0 | 0 | 0 | 311 |
| Felony (CF) | 9,306 | 0 | 0 | 0 | 9,306 |
| Class A Felony (FA) | 3,379 | 0 | 0 | 0 | 3,379 |
| Class B Felony (FB) | 6,171 | 0 | 0 | 0 | 6,171 |
| Class C Felony (FC) | 10,564 | 0 | 0 | 0 | 10,564 |
| Class D Felony (FD) | 58,037 | 0 | 0 | 0 | 58,037 |
| Misdemeanor (CM) | 173,081 | 134,905 | 0 | 134,905 | 307,986 |
| Post Conviction Relief (PC) | 3,380 | 20 | 0 | 20 | 3,400 |
| Miscellaneous (MC) | 10,978 | 1,083 | 0 | 1,083 | 12,061 |
| Infraction (IF) | 256,754 | 158,855 | 0 | 158,855 | 415,609 |
| Ordinance Violation (OV/OE) | 29,548 | 67,303 | 0 | 67,303 | 96,851 |
| Total Criminal | 561,509 | 362,166 | 0 | 362,166 | 923,675 |
| Juvenile | | | | | |
| CHINS (JC) | 12,989 | 0 | 0 | 0 | 12,989 |
| Delinquency (JD) | 22,028 | 0 | 0 | 0 | 22,028 |
| Status (JS) | 5,888 | 0 | 0 | 0 | 5,888 |
| Paternity (JP) | 41,387 | 0 | 0 | 0 | 41,387 |
| Miscellaneous (JM) | 5,573 | 0 | 0 | 0 | 5,573 |
| Term, Parental Rights (JT) | 3,557 | 0 | 0 | 0 | 3,557 |
| Total Juvenile | 91,422 | 0 | 0 | 0 | 91,422 |
| Civil | | | | | |
| Plenary (CP/PL) | 57,043 | 1,109 | 0 | 1,109 | 58,152 |
| Mortgage Foreclosure (MF) | 23,396 | 0 | 0 | 0 | 23,396 |
| Civil Collections (CC) | 61,122 | 3,241 | 0 | 3,241 | 64,363 |
| Tort (CT) | 23,674 | 1,853 | 0 | 1,853 | 25,527 |
| Small Claims (SC) | 214,661 | 5,080 | 60,352 | 65,432 | 280,093 |
| Domestic Relations (DR) | 64,167 | 0 | 0 | 0 | 64,167 |
| Reciprocal Support (RS) | 13,154 | 0 | 0 | 0 | 13,154 |
| Mental Health (MH) | 12,417 | 11 | 0 | 11 | 12,428 |
| Adoptions (AD) | 5,223 | 0 | 0 | 0 | 5,223 |
| Adoption History (AH) | 16 | 0 | 0 | 0 | 16 |
| Estates (ES/EU) | 48,056 | 0 | 0 | 0 | 48,056 |
| Guardianships (GU) | 51,473 | 0 | 0 | 0 | 51,473 |
| Trusts (TR) | 1,894 | 0 | 0 | 0 | 1,894 |
| Protective Orders (PO) | 16,910 | 0 | 0 | 0 | 16,910 |
| Miscellaneous (MI) | 21,653 | 5 | 0 | 5 | 21,658 |
| Total Civil | 614,859 | 11,299 | 60,352 | 71,651 | 686,510 |
| Total All Case Types | 1,267,790 | 373,465 | 60,352 | 433,817 | 1,701,607 |

2008 Total Cases Filed

| Case Type | Circuit, Superior, County & Probate Courts | City & Town Courts | Marion County Small Claims | Total City, Town, & Small Claims | Total of All Courts |
|-----------------------------|--|-----------------------|-------------------------------|--|------------------------|
| Criminal | | | | | |
| Murder (MR) | 209 | 0 | 0 | 0 | 209 |
| Felony (CF) | 0 | 0 | 0 | 0 | 0 |
| Class A Felony (FA) | 2,784 | 0 | 0 | 0 | 2,784 |
| Class B Felony (FB) | 6,187 | 0 | 0 | 0 | 6,187 |
| Class C Felony (FC) | 9,808 | 0 | 0 | 0 | 9,808 |
| Class D Felony (FD) | 52,172 | 0 | 0 | 0 | 52,172 |
| Misdemeanor (CM) | 148,327 | 47,224 | 0 | 47,224 | 195,551 |
| Post Conviction Relief (PC) | 992 | 0 | 0 | 0 | 992 |
| Miscellaneous (MC) | 24,772 | 788 | 0 | 788 | 25,560 |
| Infraction (IF)* | 648,175 | 281,829 | 0 | 281,829 | 930,004 |
| Ordinance Violation (OV/OE) | 67,071 | 41,615 | 0 | 41,615 | 108,686 |
| Total Criminal | 960,497 | 371,456 | 0 | 371,456 | 1,331,953 |
| Juvenile | | | | | |
| CHINS (JC) | 12,681 | 0 | 0 | 0 | 12,681 |
| Delinquency (JD) | 23,939 | 0 | 0 | 0 | 23,939 |
| Status (JS) | 5,307 | 0 | 0 | 0 | 5,307 |
| Paternity (JP) | 20,544 | 0 | 0 | 0 | 20,544 |
| Miscellaneous (JM) | 13,568 | 0 | 0 | 0 | 13,568 |
| Term, Parental Rights (JT) | 3,485 | 0 | 0 | 0 | 3,485 |
| Total Juvenile | 79,524 | 0 | 0 | 0 | 79,524 |
| Civil | | | | | |
| Plenary (CP/PL) | 12,553 | 7,452 | 0 | 7,452 | 20,005 |
| Mortgage Foreclosure (MF) | 45,394 | 0 | 0 | 0 | 45,394 |
| Civil Collections (CC) | 100,303 | 1,312 | 0 | 1,312 | 101,615 |
| Tort (CT) | 9,875 | 1,504 | 0 | 1,504 | 11,379 |
| Small Claims (SC) | 213,865 | 2,149 | 73,911 | 76,060 | 289,925 |
| Domestic Relations (DR) | 38,845 | 0 | 0 | 0 | 38,845 |
| Reciprocal Support (RS) | 3,225 | 0 | 0 | 0 | 3,225 |
| Mental Health (MH) | 7,209 | 17 | 0 | 17 | 7,226 |
| Adoptions (AD) | 3,867 | 0 | 0 | 0 | 3,867 |
| Adoption History (AH) | 0 | 0 | 0 | 0 | 0 |
| Estates (ES/EU) | 14,409 | 0 | 0 | 0 | 14,409 |
| Guardianships (GU) | 7,088 | 0 | 0 | 0 | 7,088 |
| Trusts (TR) | 463 | 0 | 0 | 0 | 463 |
| Protective Orders (PO) | 34,736 | 0 | 0 | 0 | 34,736 |
| Miscellaneous (MI) | 12,073 | 4 | 0 | 4 | 12,077 |
| Total Civil | 503,905 | 12,438 | 73,911 | 86,349 | 590,254 |
| Total All Case Types | 1,543,926 | 383,894 | 73,911 | 457,805 | 2,001,731 |

^{*}Implementation of Odyssey CMS indicates that the annual number of infractions filed in St. Joseph County is significantly higher than included here. Upon reconciliation, the statistics will be updated in subsequent reports.

Vol. I: Judicial Year in Review | 89

2008 Total Cases Venued In

| Case Type | Circuit, Superior, County & Probate Courts | City & Town Courts | Marion County Small Claims | Total City, Town, & Small Claims | Total of All Courts |
|-----------------------------|--|-----------------------|-------------------------------|--|------------------------|
| Criminal | | | | | |
| Murder (MR) | 3 | 0 | 0 | 0 | 3 |
| Felony (CF) | 0 | 0 | 0 | 0 | 0 |
| Class A Felony (FA) | 1 | 0 | 0 | 0 | 1 |
| Class B Felony (FB) | 0 | 0 | 0 | 0 | 0 |
| Class C Felony (FC) | 2 | 0 | 0 | 0 | 2 |
| Class D Felony (FD) | 8 | 0 | 0 | 0 | 8 |
| Misdemeanor (CM) | 1 | 0 | 0 | 0 | 1 |
| Post Conviction Relief (PC) | 1 | 0 | 0 | 0 | 1 |
| Miscellaneous (MC) | 21 | 0 | 0 | 0 | 21 |
| Infraction (IF) | 0 | 0 | 0 | 0 | 0 |
| Ordinance Violation (OV/OE) | 0 | 0 | 0 | 0 | 0 |
| Total Criminal | 37 | 0 | 0 | 0 | 37 |
| Juvenile | | | | | |
| CHINS (JC) | 26 | 0 | 0 | 0 | 26 |
| Delinquency (JD) | 75 | 0 | 0 | 0 | 75 |
| Status (JS) | 12 | 0 | 0 | 0 | 12 |
| Paternity (JP) | 48 | 0 | 0 | 0 | 48 |
| Miscellaneous (JM) | 1 | 0 | 0 | 0 | 1 |
| Term, Parental Rights (JT) | 0 | 0 | 0 | 0 | 0 |
| Total Juvenile | 162 | 0 | 0 | 0 | 162 |
| Civil | | | | | |
| Plenary (CP/PL) | 59 | 0 | 0 | 0 | 59 |
| Mortgage Foreclosure (MF) | 17 | 0 | 0 | 0 | 17 |
| Civil Collections (CC) | 256 | 0 | 0 | 0 | 256 |
| Tort (CT) | 52 | 0 | 0 | 0 | 52 |
| Small Claims (SC) | 105 | 0 | 99 | 99 | 204 |
| Domestic Relations (DR) | 99 | 0 | 0 | 0 | 99 |
| Reciprocal Support (RS) | 4 | 0 | 0 | 0 | 4 |
| Mental Health (MH) | 5 | 0 | 0 | 0 | 5 |
| Adoptions (AD) | 1 | 0 | 0 | 0 | 1 |
| Adoption History (AH) | 0 | 0 | 0 | 0 | 0 |
| Estates (ES/EU) | 0 | 0 | 0 | 0 | 0 |
| Guardianships (GU) | 15 | 0 | 0 | 0 | 15 |
| Trusts (TR) | 1 | 0 | 0 | 0 | 1 |
| Protective Orders (PO) | 87 | 0 | 0 | 0 | 87 |
| Miscellaneous (MI) | 12 | 0 | 0 | 0 | 12 |
| Total Civil | 713 | 0 | 99 | 99 | 812 |
| Total All Case Types | 912 | 0 | 99 | 99 | 1,011 |

2008 Total Cases Transferred In

| Case Type | Circuit, Superior, County & Probate Courts | City & Town Courts | Marion County Small Claims | Total City, Town, & Small Claims | Total of All Courts |
|-----------------------------|--|-----------------------|-------------------------------|--|------------------------|
| Criminal | | | | | |
| Murder (MR) | 23 | 0 | 0 | 0 | 23 |
| Felony (CF) | 19 | 0 | 0 | 0 | 19 |
| Class A Felony (FA) | 285 | 0 | 0 | 0 | 285 |
| Class B Felony (FB) | 572 | 0 | 0 | 0 | 572 |
| Class C Felony (FC) | 887 | 0 | 0 | 0 | 887 |
| Class D Felony (FD) | 4,113 | 0 | 0 | 0 | 4,113 |
| Misdemeanor (CM) | 7,806 | 32 | 0 | 32 | 7,838 |
| Post Conviction Relief (PC) | 80 | 0 | 0 | 0 | 80 |
| Miscellaneous (MC) | 158 | 0 | 0 | 0 | 158 |
| Infraction (IF) | 14,723 | 2 | 0 | 2 | 14,725 |
| Ordinance Violation (OV/OE) | 3,729 | 0 | 0 | 0 | 3,729 |
| Total Criminal | 32,395 | 34 | 0 | 34 | 32,429 |
| Juvenile | | | | | |
| CHINS (JC) | 208 | 0 | 0 | 0 | 208 |
| Delinquency (JD) | 232 | 0 | 0 | 0 | 232 |
| Status (JS) | 14 | 0 | 0 | 0 | 14 |
| Paternity (JP) | 701 | 0 | 0 | 0 | 701 |
| Miscellaneous (JM) | 13 | 0 | 0 | 0 | 13 |
| Term, Parental Rights (JT) | 23 | 0 | 0 | 0 | 23 |
| Total Juvenile | 1,191 | 0 | 0 | 0 | 1,191 |
| Civil | | | | | |
| Plenary (CP/PL) | 446 | 0 | 0 | 0 | 446 |
| Mortgage Foreclosure (MF) | 108 | 0 | 0 | 0 | 108 |
| Civil Collections (CC) | 378 | 0 | 0 | 0 | 378 |
| Tort (CT) | 484 | 0 | 0 | 0 | 484 |
| Small Claims (SC) | 743 | 0 | 310 | 310 | 1,053 |
| Domestic Relations (DR) | 1,660 | 0 | 0 | 0 | 1,660 |
| Reciprocal Support (RS) | 77 | 0 | 0 | 0 | 77 |
| Mental Health (MH) | 6 | 0 | 0 | 0 | 6 |
| Adoptions (AD) | 28 | 0 | 0 | 0 | 28 |
| Adoption History (AH) | 0 | 0 | 0 | 0 | 0 |
| Estates (ES/EU) | 34 | 0 | 0 | 0 | 34 |
| Guardianships (GU) | 87 | 0 | 0 | 0 | 87 |
| Trusts (TR) | 11 | 0 | 0 | 0 | 11 |
| Protective Orders (PO) | 1,058 | 0 | 0 | 0 | 1,058 |
| Miscellaneous (MI) | 147 | 0 | 0 | 0 | 147 |
| Total Civil | 5,267 | 0 | 310 | 310 | 5,577 |
| Total All Case Types | 38,853 | 34 | 310 | 344 | 39,197 |

2008 Total Cases Venued Out

| Case Type | Circuit, Superior, County & Probate Courts | City & Town Courts | Marion County Small Claims | Total City, Town, & Small Claims | Total of All Courts |
|-----------------------------|--|-----------------------|-------------------------------|--|------------------------|
| Criminal | | | | | |
| Murder (MR) | 2 | 0 | 0 | 0 | 2 |
| Felony (CF) | 0 | 0 | 0 | 0 | 0 |
| Class A Felony (FA) | 3 | 0 | 0 | 0 | 3 |
| Class B Felony (FB) | 2 | 0 | 0 | 0 | 2 |
| Class C Felony (FC) | 7 | 0 | 0 | 0 | 7 |
| Class D Felony (FD) | 29 | 0 | 0 | 0 | 29 |
| Misdemeanor (CM) | 5 | 40 | 0 | 40 | 45 |
| Post Conviction Relief (PC) | 2 | 0 | 0 | 0 | 2 |
| Miscellaneous (MC) | 2 | 0 | 0 | 0 | 2 |
| Infraction (IF) | 0 | 0 | 0 | 0 | 0 |
| Ordinance Violation (OV/OE) | 3 | 0 | 0 | 0 | 3 |
| Total Criminal | 55 | 40 | 0 | 40 | 95 |
| Juvenile | | | | | |
| CHINS (JC) | 26 | 0 | 0 | 0 | 26 |
| Delinquency (JD) | 158 | 0 | 0 | 0 | 158 |
| Status (JS) | 19 | 0 | 0 | 0 | 19 |
| Paternity (JP) | 20 | 0 | 0 | 0 | 20 |
| Miscellaneous (JM) | 6 | 0 | 0 | 0 | 6 |
| Term, Parental Rights (JT) | 0 | 0 | 0 | 0 | 0 |
| Total Juvenile | 229 | 0 | 0 | 0 | 229 |
| Civil | | | | | _ |
| Plenary (CP/PL) | 54 | 0 | 0 | 0 | 54 |
| Mortgage Foreclosure (MF) | 13 | 0 | 0 | 0 | 13 |
| Civil Collections (CC) | 335 | 0 | 0 | 0 | 335 |
| Tort (CT) | 78 | 0 | 0 | 0 | 78 |
| Small Claims (SC) | 115 | 0 | 74 | 74 | 189 |
| Domestic Relations (DR) | 84 | 0 | 0 | 0 | 84 |
| Reciprocal Support (RS) | 12 | 0 | 0 | 0 | 12 |
| Mental Health (MH) | 4 | 0 | 0 | 0 | 4 |
| Adoptions (AD) | 1 | 0 | 0 | 0 | 1 |
| Adoption History (AH) | 0 | 0 | 0 | 0 | 0 |
| Estates (ES/EU) | 4 | 0 | 0 | 0 | 4 |
| Guardianships (GU) | 13 | 0 | 0 | 0 | 13 |
| Trusts (TR) | 0 | 0 | 0 | 0 | 0 |
| Protective Orders (PO) | 68 | 0 | 0 | 0 | 68 |
| Miscellaneous (MI) | 12 | 0 | 0 | 0 | 12 |
| Total Civil | 793 | 0 | 74 | 74 | 867 |
| Total All Case Types | 1,077 | 40 | 74 | 114 | 1,191 |

2008 Total Cases Transferred Out

| Case Type | Circuit, Superior, County & Probate Courts | City & Town Courts | Marion County Small Claims | Total City, Town, & Small Claims | Total of All Courts | | | |
|-----------------------------|--|-----------------------|-------------------------------|--|------------------------|--|--|--|
| Criminal | Criminal | | | | | | | |
| Murder (MR) | 20 | 0 | 0 | 0 | 20 | | | |
| Felony (CF) | 15 | 0 | 0 | 0 | 15 | | | |
| Class A Felony (FA) | 284 | 0 | 0 | 0 | 284 | | | |
| Class B Felony (FB) | 559 | 0 | 0 | 0 | 559 | | | |
| Class C Felony (FC) | 871 | 0 | 0 | 0 | 871 | | | |
| Class D Felony (FD) | 4,131 | 0 | 0 | 0 | 4,131 | | | |
| Misdemeanor (CM) | 8,152 | 594 | 0 | 594 | 8,746 | | | |
| Post Conviction Relief (PC) | 30 | 0 | 0 | 0 | 30 | | | |
| Miscellaneous (MC) | 174 | 0 | 0 | 0 | 174 | | | |
| Infraction (IF) | 4,082 | 854 | 0 | 854 | 4,936 | | | |
| Ordinance Violation (OV/OE) | 31 | 11 | 0 | 11 | 42 | | | |
| Total Criminal | 18,349 | 1,459 | 0 | 1,459 | 19,808 | | | |
| Juvenile | | | | | | | | |
| CHINS (JC) | 515 | 0 | 0 | 0 | 515 | | | |
| Delinquency (JD) | 459 | 0 | 0 | 0 | 459 | | | |
| Status (JS) | 46 | 0 | 0 | 0 | 46 | | | |
| Paternity (JP) | 334 | 0 | 0 | 0 | 334 | | | |
| Miscellaneous (JM) | 19 | 0 | 0 | 0 | 19 | | | |
| Term, Parental Rights (JT) | 69 | 0 | 0 | 0 | 69 | | | |
| Total Juvenile | 1,442 | 0 | 0 | 0 | 1,442 | | | |
| Civil | | | | | | | | |
| Plenary (CP/PL) | 409 | 0 | 0 | 0 | 409 | | | |
| Mortgage Foreclosure (MF) | 154 | 0 | 0 | 0 | 154 | | | |
| Civil Collections (CC) | 498 | 0 | 0 | 0 | 498 | | | |
| Tort (CT) | 576 | 0 | 0 | 0 | 576 | | | |
| Small Claims (SC) | 688 | 2 | 165 | 167 | 855 | | | |
| Domestic Relations (DR) | 908 | 0 | 0 | 0 | 908 | | | |
| Reciprocal Support (RS) | 89 | 0 | 0 | 0 | 89 | | | |
| Mental Health (MH) | 26 | 0 | 0 | 0 | 26 | | | |
| Adoptions (AD) | 36 | 0 | 0 | 0 | 36 | | | |
| Adoption History (AH) | 0 | 0 | 0 | 0 | 0 | | | |
| Estates (ES/EU) | 40 | 0 | 0 | 0 | 40 | | | |
| Guardianships (GU) | 106 | 0 | 0 | 0 | 106 | | | |
| Trusts (TR) | 7 | 0 | 0 | 0 | 7 | | | |
| Protective Orders (PO) | 1,492 | 0 | 0 | 0 | 1,492 | | | |
| Miscellaneous (MI) | 122 | 0 | 0 | 0 | 122 | | | |
| Total Civil | 5,151 | 2 | 165 | 167 | 5,318 | | | |
| Total All Case Types | 24,942 | 1,461 | 165 | 1,626 | 26,568 | | | |

2008 Total Cases Disposed

| Case Type | Circuit, Superior, County & Probate Courts | City & Town Courts | Marion County Small Claims | Total City, Town, & Small Claims | Total of All Courts |
|-----------------------------|--|-----------------------|-------------------------------|--|------------------------|
| Criminal | | | | | |
| Murder (MR) | 199 | 0 | 0 | 0 | 199 |
| Felony (CF) | 286 | 0 | 0 | 0 | 286 |
| Class A Felony (FA) | 2,715 | 0 | 0 | 0 | 2,715 |
| Class B Felony (FB) | 5,872 | 0 | 0 | 0 | 5,872 |
| Class C Felony (FC) | 9,763 | 0 | 0 | 0 | 9,763 |
| Class D Felony (FD) | 50,135 | 0 | 0 | 0 | 50,135 |
| Misdemeanor (CM) | 146,657 | 40,482 | 0 | 40,482 | 187,139 |
| Post Conviction Relief (PC) | 961 | 3 | 0 | 3 | 964 |
| Miscellaneous (MC) | 24,049 | 350 | 0 | 350 | 24,399 |
| Infraction (IF) | 582,427 | 282,022 | 0 | 282,022 | 864,449 |
| Ordinance Violation (OV/OE) | 56,435 | 37,465 | 0 | 37,465 | 93,900 |
| Total Criminal | 879,499 | 360,322 | 0 | 360,322 | 1,239,821 |
| Juvenile | | | | | |
| CHINS (JC) | 11,977 | 0 | 0 | 0 | 11,977 |
| Delinquency (JD) | 24,202 | 0 | 0 | 0 | 24,202 |
| Status (JS) | 5,740 | 0 | 0 | 0 | 5,740 |
| Paternity (JP) | 19,562 | 0 | 0 | 0 | 19,562 |
| Miscellaneous (JM) | 12,669 | 0 | 0 | 0 | 12,669 |
| Term, Parental Rights (JT) | 3,163 | 0 | 0 | 0 | 3,163 |
| Total Juvenile | 77,313 | 0 | 0 | 0 | 77,313 |
| Civil | | | | | |
| Plenary (CP/PL) | 14,948 | 312 | 0 | 312 | 15,260 |
| Mortgage Foreclosure (MF) | 44,815 | 0 | 0 | 0 | 44,815 |
| Civil Collections (CC) | 88,033 | 1,477 | 0 | 1,477 | 89,510 |
| Tort (CT) | 10,134 | 1,740 | 0 | 1,740 | 11,874 |
| Small Claims (SC) | 214,676 | 1,777 | 72,133 | 73,910 | 288,586 |
| Domestic Relations (DR) | 35,076 | 0 | 0 | 0 | 35,076 |
| Reciprocal Support (RS) | 2,303 | 0 | 0 | 0 | 2,303 |
| Mental Health (MH) | 5,762 | 28 | 0 | 28 | 5,790 |
| Adoptions (AD) | 3,917 | 0 | 0 | 0 | 3,917 |
| Adoption History (AH) | 4 | 0 | 0 | 0 | 4 |
| Estates (ES/EU) | 12,465 | 0 | 0 | 0 | 12,465 |
| Guardianships (GU) | 6,375 | 0 | 0 | 0 | 6,375 |
| Trusts (TR) | 318 | 0 | 0 | 0 | 318 |
| Protective Orders (PO) | 32,484 | 0 | 0 | 0 | 32,484 |
| Miscellaneous (MI) | 10,614 | 4 | 0 | 4 | 10,618 |
| Total Civil | 481,924 | 5,338 | 72,133 | 77,471 | 559,395 |
| Total All Case Types | 1,438,736 | 365,660 | 72,133 | 437,793 | 1,876,529 |

Cases Pending on December 31, 2008

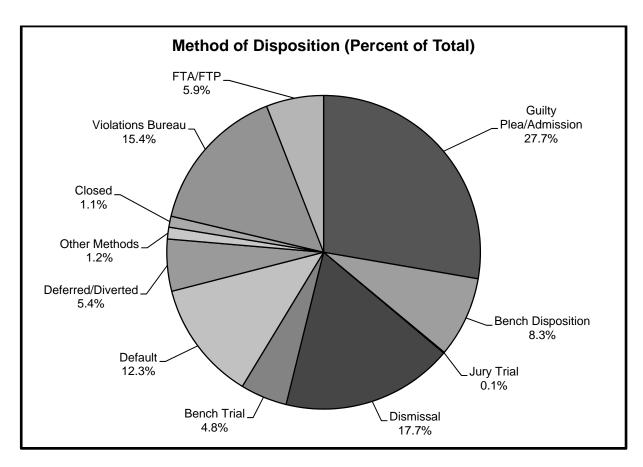
| Case Type | Circuit, Superior, County & Probate Courts | City & Town Courts | Marion County Small Claims | Total City, Town, & Small Claims | Total of All Courts | | | |
|-----------------------------|--|-----------------------|-------------------------------|--|------------------------|--|--|--|
| Criminal | Criminal | | | | | | | |
| Murder (MR) | 325 | 0 | 0 | 0 | 325 | | | |
| Felony (CF) | 9,024 | 0 | 0 | 0 | 9,024 | | | |
| Class A Felony (FA) | 3,447 | 0 | 0 | 0 | 3,447 | | | |
| Class B Felony (FB) | 6,497 | 0 | 0 | 0 | 6,497 | | | |
| Class C Felony (FC) | 10,620 | 0 | 0 | 0 | 10,620 | | | |
| Class D Felony (FD) | 60,035 | 0 | 0 | 0 | 60,035 | | | |
| Misdemeanor (CM) | 174,401 | 141,045 | 0 | 141,045 | 315,446 | | | |
| Post Conviction Relief (PC) | 3,460 | 17 | 0 | 17 | 3,477 | | | |
| Miscellaneous (MC) | 11,704 | 1,521 | 0 | 1,521 | 13,225 | | | |
| Infraction (IF) | 333,143 | 157,810 | 0 | 157,810 | 490,953 | | | |
| Ordinance Violation (OV/OE) | 43,879 | 71,442 | 0 | 71,442 | 115,321 | | | |
| Total Criminal | 656,535 | 371,835 | 0 | 371,835 | 1,028,370 | | | |
| Juvenile | | | | | | | | |
| CHINS (JC) | 13,386 | 0 | 0 | 0 | 13,386 | | | |
| Delinquency (JD) | 21,455 | 0 | 0 | 0 | 21,455 | | | |
| Status (JS) | 5,416 | 0 | 0 | 0 | 5,416 | | | |
| Paternity (JP) | 42,764 | 0 | 0 | 0 | 42,764 | | | |
| Miscellaneous (JM) | 6,461 | 0 | 0 | 0 | 6,461 | | | |
| Term, Parental Rights (JT) | 3,833 | 0 | 0 | 0 | 3,833 | | | |
| Total Juvenile | 93,315 | 0 | 0 | 0 | 93,315 | | | |
| Civil | | | | | | | | |
| Plenary (CP/PL) | 54,690 | 8,249 | 0 | 8,249 | 62,939 | | | |
| Mortgage Foreclosure (MF) | 23,933 | 0 | 0 | 0 | 23,933 | | | |
| Civil Collections (CC) | 73,193 | 3,076 | 0 | 3,076 | 76,269 | | | |
| Tort (CT) | 23,297 | 1,617 | 0 | 1,617 | 24,914 | | | |
| Small Claims (SC) | 213,895 | 5,450 | 62,300 | 67,750 | 281,645 | | | |
| Domestic Relations (DR) | 68,703 | 0 | 0 | 0 | 68,703 | | | |
| Reciprocal Support (RS) | 14,056 | 0 | 0 | 0 | 14,056 | | | |
| Mental Health (MH) | 13,845 | 0 | 0 | 0 | 13,845 | | | |
| Adoptions (AD) | 5,165 | 0 | 0 | 0 | 5,165 | | | |
| Adoption History (AH) | 12 | 0 | 0 | 0 | 12 | | | |
| Estates (ES/EU) | 49,990 | 0 | 0 | 0 | 49,990 | | | |
| Guardianships (GU) | 52,169 | 0 | 0 | 0 | 52,169 | | | |
| Trusts (TR) | 2,044 | 0 | 0 | 0 | 2,044 | | | |
| Protective Orders (PO) | 18,747 | 0 | 0 | 0 | 18,747 | | | |
| Miscellaneous (MI) | 23,137 | 5 | 0 | 5 | 23,142 | | | |
| Total Civil | 636,876 | 18,397 | 62,300 | 80,697 | 717,573 | | | |
| Total All Case Types | 1,386,726 | 390,232 | 62,300 | 452,532 | 1,839,258 | | | |

2008 METHOD OF CASE DISPOSITION

Summary of All Disposition Types

Method of Disposition (Number of Cases)

| Disposition Type | Circuit, Superior, County & Probate Courts | City & Town Courts | Marion County Small Claims | Total City, Town, & Small Claims | Total of All Courts |
|------------------------|--|-----------------------|-------------------------------|--|------------------------|
| Jury Trial | 1,554 | 3 | 0 | 3 | 1,557 |
| Bench Trial | 78,936 | 4,089 | 7,494 | 11,583 | 90,519 |
| Bench Disposition | 143,275 | 4,223 | 8,543 | 12,766 | 156,041 |
| Dismissal | 261,904 | 47,315 | 23,752 | 71,067 | 332,971 |
| Guilty Plea/ Admission | 405,072 | 114,878 | 0 | 114,878 | 519,950 |
| Default | 182,985 | 16,073 | 32,234 | 48,307 | 231,292 |
| Deferred/Diverted | 65,947 | 34,547 | 0 | 34,547 | 100,494 |
| Violations Bureau | 195,092 | 93,459 | 0 | 93,459 | 288,551 |
| Closed | 20,526 | 710 | 0 | 710 | 21,236 |
| FTA/FTP | 63,343 | 47,767 | 0 | 47,767 | 111,110 |
| Other Methods | 20,102 | 2,596 | 110 | 2,706 | 22,808 |
| Total | 1,438,736 | 365,660 | 72,133 | 437,793 | 1,876,529 |



Dispositions by Jury Trial

| Case Type | Circuit, Superior, County & Probate Courts | City & Town Courts | Marion County Small Claims | Total City, Town, & Small Claims | Total of All Courts |
|-----------------------------|--|-----------------------|-------------------------------|--|------------------------|
| Criminal | | | | | |
| Murder (MR) | 91 | 0 | 0 | 0 | 91 |
| Felony (CF) | 2 | 0 | 0 | 0 | 2 |
| Class A Felony (FA) | 181 | 0 | 0 | 0 | 181 |
| Class B Felony (FB) | 221 | 0 | 0 | 0 | 221 |
| Class C Felony (FC) | 176 | 0 | 0 | 0 | 176 |
| Class D Felony (FD) | 354 | 0 | 0 | 0 | 354 |
| Misdemeanor (CM) | 143 | 0 | 0 | 0 | 143 |
| Post Conviction Relief (PC) | 0 | 0 | 0 | 0 | 0 |
| Miscellaneous (MC) | 1 | 0 | 0 | 0 | 1 |
| Infraction (IF) | 5 | 3 | 0 | 3 | 8 |
| Ordinance Violation (OV/OE) | 0 | 0 | 0 | 0 | 0 |
| Total Criminal | 1,174 | 3 | 0 | 3 | 1,177 |
| Juvenile | | | | | _ |
| CHINS (JC) | 0 | 0 | 0 | 0 | 0 |
| Delinquency (JD) | 0 | 0 | 0 | 0 | 0 |
| Status (JS) | 0 | 0 | 0 | 0 | 0 |
| Paternity (JP) | 0 | 0 | 0 | 0 | 0 |
| Miscellaneous (JM) | 0 | 0 | 0 | 0 | 0 |
| Term, Parental Rights (JT) | 0 | 0 | 0 | 0 | 0 |
| Total Juvenile | 0 | 0 | 0 | 0 | 0 |
| Civil | | | | | <u> </u> |
| Plenary (CP/PL) | 55 | 0 | 0 | 0 | 55 |
| Mortgage Foreclosure (MF) | 0 | 0 | 0 | 0 | 0 |
| Civil Collections (CC) | 6 | 0 | 0 | 0 | 6 |
| Tort (CT) | 312 | 0 | 0 | 0 | 312 |
| Small Claims (SC) | 0 | 0 | 0 | 0 | 0 |
| Domestic Relations (DR) | 0 | 0 | 0 | 0 | 0 |
| Reciprocal Support (RS) | 0 | 0 | 0 | 0 | 0 |
| Mental Health (MH) | 0 | 0 | 0 | 0 | 0 |
| Adoptions (AD) | 0 | 0 | 0 | 0 | 0 |
| Adoption History (AH) | 0 | 0 | 0 | 0 | 0 |
| Estates (ES/EU) | 0 | 0 | 0 | 0 | 0 |
| Guardianships (GU) | 0 | 0 | 0 | 0 | 0 |
| Trusts (TR) | 0 | 0 | 0 | 0 | 0 |
| Protective Orders (PO) | 0 | 0 | 0 | 0 | 0 |
| Miscellaneous (MI) | 7 | 0 | 0 | 0 | 7 |
| Total Civil | 380 | 0 | 0 | 0 | 380 |
| Total All Case Types | 1,554 | 3 | 0 | 3 | 1,557 |

Dispositions by Bench Trial

| Case Type | Circuit, Superior, County & Probate Courts | City & Town Courts | Marion County Small Claims | Total City, Town, & Small Claims | Total of All Courts |
|-----------------------------|--|-----------------------|-------------------------------|--|------------------------|
| Criminal | | | | | |
| Murder (MR) | 12 | 0 | 0 | 0 | 12 |
| Felony (CF) | 3 | 0 | 0 | 0 | 3 |
| Class A Felony (FA) | 37 | 0 | 0 | 0 | 37 |
| Class B Felony (FB) | 77 | 0 | 0 | 0 | 77 |
| Class C Felony (FC) | 140 | 0 | 0 | 0 | 140 |
| Class D Felony (FD) | 607 | 0 | 0 | 0 | 607 |
| Misdemeanor (CM) | 2,059 | 1,714 | 0 | 1,714 | 3,773 |
| Post Conviction Relief (PC) | 115 | 0 | 0 | 0 | 115 |
| Miscellaneous (MC) | 853 | 0 | 0 | 0 | 853 |
| Infraction (IF) | 8,624 | 1,796 | 0 | 1,796 | 10,420 |
| Ordinance Violation (OV/OE) | 1,910 | 428 | 0 | 428 | 2,338 |
| Total Criminal | 14,437 | 3,938 | 0 | 3,938 | 18,375 |
| Juvenile | | | | | |
| CHINS (JC) | 1,649 | 0 | 0 | 0 | 1,649 |
| Delinquency (JD) | 2,074 | 0 | 0 | 0 | 2,074 |
| Status (JS) | 422 | 0 | 0 | 0 | 422 |
| Paternity (JP) | 7,442 | 0 | 0 | 0 | 7,442 |
| Miscellaneous (JM) | 830 | 0 | 0 | 0 | 830 |
| Term, Parental Rights (JT) | 1,156 | 0 | 0 | 0 | 1,156 |
| Total Juvenile | 13,573 | 0 | 0 | 0 | 13,573 |
| Civil | | | | | |
| Plenary (CP/PL) | 915 | 10 | 0 | 10 | 925 |
| Mortgage Foreclosure (MF) | 607 | 0 | 0 | 0 | 607 |
| Civil Collections (CC) | 1,676 | 40 | 0 | 40 | 1,716 |
| Tort (CT) | 252 | 0 | 0 | 0 | 252 |
| Small Claims (SC) | 23,996 | 101 | 7,494 | 7,595 | 31,591 |
| Domestic Relations (DR) | 9,301 | 0 | 0 | 0 | 9,301 |
| Reciprocal Support (RS) | 592 | 0 | 0 | 0 | 592 |
| Mental Health (MH) | 922 | 0 | 0 | 0 | 922 |
| Adoptions (AD) | 1,821 | 0 | 0 | 0 | 1,821 |
| Adoption History (AH) | 0 | 0 | 0 | 0 | 0 |
| Estates (ES/EU) | 439 | 0 | 0 | 0 | 439 |
| Guardianships (GU) | 1,513 | 0 | 0 | 0 | 1,513 |
| Trusts (TR) | 38 | 0 | 0 | 0 | 38 |
| Protective Orders (PO) | 6,185 | 0 | 0 | 0 | 6,185 |
| Miscellaneous (MI) | 2,669 | 0 | 0 | 0 | 2,669 |
| Total Civil | 50,926 | 151 | 7,494 | 7,645 | 58,571 |
| Total All Case Types | 78,936 | 4,089 | 7,494 | 11,583 | 90,519 |

Dispositions by Bench Disposition

| Case Type | Circuit, Superior, County & Probate Courts | City & Town Courts | Marion County Small Claims Total City Town, & Sm Claims | | Total of All Courts |
|-----------------------------|--|-----------------------|---|--------|------------------------|
| Criminal | | | | | |
| Murder (MR) | 0 | 0 | 0 | 0 | 0 |
| Felony (CF) | 40 | 0 | 0 | 0 | 40 |
| Class A Felony (FA) | 19 | 0 | 0 | 0 | 19 |
| Class B Felony (FB) | 83 | 0 | 0 | 0 | 83 |
| Class C Felony (FC) | 135 | 0 | 0 | 0 | 135 |
| Class D Felony (FD) | 664 | 0 | 0 | 0 | 664 |
| Misdemeanor (CM) | 989 | 1,526 | 0 | 1,526 | 2,515 |
| Post Conviction Relief (PC) | 285 | 0 | 0 | 0 | 285 |
| Miscellaneous (MC) | 16,944 | 308 | 0 | 308 | 17,252 |
| Infraction (IF) | 1,367 | 1,921 | 0 | 1,921 | 3,288 |
| Ordinance Violation (OV/OE) | 1,056 | 330 | 0 | 330 | 1,386 |
| Total Criminal | 21,582 | 4,085 | 0 | 4,085 | 25,667 |
| Juvenile | | | | | |
| CHINS (JC) | 2,569 | 0 | 0 | 0 | 2,569 |
| Delinquency (JD) | 4,256 | 0 | 0 | 0 | 4,256 |
| Status (JS) | 1,759 | 0 | 0 | 0 | 1,759 |
| Paternity (JP) | 5,555 | 0 | 0 | 0 | 5,555 |
| Miscellaneous (JM) | 8,113 | 0 | 0 | 0 | 8,113 |
| Term, Parental Rights (JT) | 344 | 0 | 0 | 0 | 344 |
| Total Juvenile | 22,596 | 0 | 0 | 0 | 22,596 |
| Civil | | | | | |
| Plenary (CP/PL) | 2,021 | 85 | 0 | 85 | 2,106 |
| Mortgage Foreclosure (MF) | 4,598 | 0 | 0 | 0 | 4,598 |
| Civil Collections (CC) | 7,795 | 25 | 0 | 25 | 7,820 |
| Tort (CT) | 651 | 0 | 0 | 0 | 651 |
| Small Claims (SC) | 38,999 | 0 | 8,543 | 8,543 | 47,542 |
| Domestic Relations (DR) | 19,405 | 0 | 0 | 0 | 19,405 |
| Reciprocal Support (RS) | 1,107 | 0 | 0 | 0 | 1,107 |
| Mental Health (MH) | 1,171 | 28 | 0 | 28 | 1,199 |
| Adoptions (AD) | 553 | 0 | 0 | 0 | 553 |
| Adoption History (AH) | 2 | 0 | 0 | 0 | 2 |
| Estates (ES/EU) | 1,572 | 0 | 0 | 0 | 1,572 |
| Guardianships (GU) | 792 | 0 | 0 | 0 | 792 |
| Trusts (TR) | 54 | 0 | 0 | 0 | 54 |
| Protective Orders (PO) | 16,542 | 0 | 0 | 0 | 16,542 |
| Miscellaneous (MI) | 3,835 | 0 | 0 | 0 | 3,835 |
| Total Civil | 99,097 | 138 | 8,543 | 8,681 | 107,778 |
| Total All Case Types | 143,275 | 4,223 | 8,543 | 12,766 | 156,041 |

Dispositions by Dismissed

| Case Type | Circuit, Superior, County & Probate Courts | City & Town County Small Claims | | Total City, Town, & Small Claims | Total of All Courts |
|-----------------------------|--|---------------------------------|--------|--|--|
| Criminal | | | | | |
| Murder (MR) | 16 | 0 | 0 | 0 | 16 |
| Felony (CF) | 158 | 0 | 0 | 0 | 158 |
| Class A Felony (FA) | 407 | 0 | 0 | 0 | 407 |
| Class B Felony (FB) | 778 | 0 | 0 | 0 | 778 |
| Class C Felony (FC) | 1,441 | 0 | 0 | 0 | 1,441 |
| Class D Felony (FD) | 10,143 | 0 | 0 | 0 | 10,143 |
| Misdemeanor (CM) | 45,244 | 11,572 | 0 | 11,572 | 56,816 |
| Post Conviction Relief (PC) | 172 | 3 | 0 | 3 | 175 |
| Miscellaneous (MC) | 3,497 | 29 | 0 | 29 | 3,526 |
| Infraction (IF) | 49,753 | 26,560 | 0 | 26,560 | 76,313 |
| Ordinance Violation (OV/OE) | 8,933 | 7,708 | 0 | 7,708 | 16,641 |
| Total Criminal | 120,542 | 45,872 | 0 | 45,872 | 166,414 |
| Juvenile | | | | | <u>. </u> |
| CHINS (JC) | 3,196 | 0 | 0 | 0 | 3,196 |
| Delinquency (JD) | 4,584 | 0 | 0 | 0 | 4,584 |
| Status (JS) | 1,156 | 0 | 0 | 0 | 1,156 |
| Paternity (JP) | 2,719 | 0 | 0 | 0 | 2,719 |
| Miscellaneous (JM) | 1,319 | 0 | 0 | 0 | 1,319 |
| Term, Parental Rights (JT) | 1,511 | 0 | 0 | 0 | 1,511 |
| Total Juvenile | 14,485 | 0 | 0 | 0 | 14,485 |
| Civil | | | | | |
| Plenary (CP/PL) | 6,901 | 143 | 0 | 143 | 7,044 |
| Mortgage Foreclosure (MF) | 10,792 | 0 | 0 | 0 | 10,792 |
| Civil Collections (CC) | 20,220 | 329 | 0 | 329 | 20,549 |
| Tort (CT) | 7,580 | 259 | 0 | 259 | 7,839 |
| Small Claims (SC) | 61,921 | 712 | 23,752 | 24,464 | 86,385 |
| Domestic Relations (DR) | 5,483 | 0 | 0 | 0 | 5,483 |
| Reciprocal Support (RS) | 517 | 0 | 0 | 0 | 517 |
| Mental Health (MH) | 1,371 | 0 | 0 | 0 | 1,371 |
| Adoptions (AD) | 256 | 0 | 0 | 0 | 256 |
| Adoption History (AH) | 0 | 0 | 0 | 0 | 0 |
| Estates (ES/EU) | 132 | 0 | 0 | 0 | 132 |
| Guardianships (GU) | 480 | 0 | 0 | 0 | 480 |
| Trusts (TR) | 0 | 0 | 0 | 0 | 0 |
| Protective Orders (PO) | 8,708 | 0 | 0 | 0 | 8,708 |
| Miscellaneous (MI) | 2,516 | 0 | 0 | 0 | 2,516 |
| Total Civil | 126,877 | 1,443 | 23,752 | 25,195 | 152,072 |
| Total All Case Types | 261,904 | 47,315 | 23,752 | 71,067 | 332,971 |

Dispositions by Guilty Plea/Admission

| Case Type | Circuit, Superior, County & Probate Courts | City & Town Courts | Marion County Small Claims Total City, Town, & Sm Claims | | Total of All Courts |
|-----------------------------|--|-----------------------|--|---------|------------------------|
| Criminal | | | | | |
| Murder (MR) | 77 | 0 | 0 | 0 | 77 |
| Felony (CF) | 72 | 0 | 0 | 0 | 72 |
| Class A Felony (FA) | 2,052 | 0 | 0 | 0 | 2,052 |
| Class B Felony (FB) | 4,666 | 0 | 0 | 0 | 4,666 |
| Class C Felony (FC) | 7,771 | 0 | 0 | 0 | 7,771 |
| Class D Felony (FD) | 37,261 | 0 | 0 | 0 | 37,261 |
| Misdemeanor (CM) | 81,408 | 18,763 | 0 | 18,763 | 100,171 |
| Post Conviction Relief (PC) | 0 | 0 | 0 | 0 | 0 |
| Miscellaneous (MC) | 159 | 0 | 0 | 0 | 159 |
| Infraction (IF) | 220,685 | 86,930 | 0 | 86,930 | 307,615 |
| Ordinance Violation (OV/OE) | 30,592 | 9,185 | 0 | 9,185 | 39,777 |
| Total Criminal | 384,743 | 114,878 | 0 | 114,878 | 499,621 |
| Juvenile | | | | | |
| CHINS (JC) | 4,191 | 0 | 0 | 0 | 4,191 |
| Delinquency (JD) | 11,329 | 0 | 0 | 0 | 11,329 |
| Status (JS) | 2,000 | 0 | 0 | 0 | 2,000 |
| Paternity (JP) | 2,311 | 0 | 0 | 0 | 2,311 |
| Miscellaneous (JM) | 408 | 0 | 0 | 0 | 408 |
| Term, Parental Rights (JT) | 78 | 0 | 0 | 0 | 78 |
| Total Juvenile | 20,317 | 0 | 0 | 0 | 20,317 |
| Civil | | | | | |
| Plenary (CP/PL) | 0 | 0 | 0 | 0 | 0 |
| Mortgage Foreclosure (MF) | 0 | 0 | 0 | 0 | 0 |
| Civil Collections (CC) | 0 | 0 | 0 | 0 | 0 |
| Tort (CT) | 0 | 0 | 0 | 0 | 0 |
| Small Claims (SC) | 0 | 0 | 0 | 0 | 0 |
| Domestic Relations (DR) | 0 | 0 | 0 | 0 | 0 |
| Reciprocal Support (RS) | 0 | 0 | 0 | 0 | 0 |
| Mental Health (MH) | 0 | 0 | 0 | 0 | 0 |
| Adoptions (AD) | 0 | 0 | 0 | 0 | 0 |
| Adoption History (AH) | 0 | 0 | 0 | 0 | 0 |
| Estates (ES/EU) | 0 | 0 | 0 | 0 | 0 |
| Guardianships (GU) | 0 | 0 | 0 | 0 | 0 |
| Trusts (TR) | 0 | 0 | 0 | 0 | 0 |
| Protective Orders (PO) | 7 | 0 | 0 | 0 | 7 |
| Miscellaneous (MI) | 5 | 0 | 0 | 0 | 5 |
| Total Civil | 12 | 0 | 0 | 0 | 12 |
| Total All Case Types | 405,072 | 114,878 | 0 | 114,878 | 519,950 |

Dispositions by Default

| Case Type | Circuit, Superior, County & Probate Courts | City & Town Courts Marion Court Small Claim | | Total City, Town, & Small Claims | Total of All Courts |
|-----------------------------|--|--|--------|--|--|
| Criminal | | | | | |
| Murder (MR) | 0 | 0 | 0 | 0 | 0 |
| Felony (CF) | 0 | 0 | 0 | 0 | 0 |
| Class A Felony (FA) | 0 | 0 | 0 | 0 | 0 |
| Class B Felony (FB) | 0 | 0 | 0 | 0 | 0 |
| Class C Felony (FC) | 0 | 0 | 0 | 0 | 0 |
| Class D Felony (FD) | 0 | 0 | 0 | 0 | 0 |
| Misdemeanor (CM) | 0 | 0 | 0 | 0 | 0 |
| Post Conviction Relief (PC) | 0 | 0 | 0 | 0 | 0 |
| Miscellaneous (MC) | 0 | 0 | 0 | 0 | 0 |
| Infraction (IF) | 6,076 | 11,897 | 0 | 11,897 | 17,973 |
| Ordinance Violation (OV/OE) | 1,309 | 1,647 | 0 | 1,647 | 2,956 |
| Total Criminal | 7,385 | 13,544 | 0 | 13,544 | 20,929 |
| Juvenile | | | | | <u>. </u> |
| CHINS (JC) | 0 | 0 | 0 | 0 | 0 |
| Delinquency (JD) | 0 | 0 | 0 | 0 | 0 |
| Status (JS) | 0 | 0 | 0 | 0 | 0 |
| Paternity (JP) | 0 | 0 | 0 | 0 | 0 |
| Miscellaneous (JM) | 0 | 0 | 0 | 0 | 0 |
| Term, Parental Rights (JT) | 0 | 0 | 0 | 0 | 0 |
| Total Juvenile | 0 | 0 | 0 0 | | 0 |
| Civil | | | | | |
| Plenary (CP/PL) | 3,595 | 73 | 0 | 73 | 3,668 |
| Mortgage Foreclosure (MF) | 27,653 | 0 | 0 | 0 | 27,653 |
| Civil Collections (CC) | 56,647 | 377 | 0 | 377 | 57,024 |
| Tort (CT) | 1,033 | 1,166 | 0 | 1,166 | 2,199 |
| Small Claims (SC) | 84,778 | 913 | 32,234 | 33,147 | 117,925 |
| Domestic Relations (DR) | 453 | 0 | 0 | 0 | 453 |
| Reciprocal Support (RS) | 20 | 0 | 0 | 0 | 20 |
| Mental Health (MH) | 85 | 0 | 0 | 0 | 85 |
| Adoptions (AD) | 1 | 0 | 0 | 0 | 1 |
| Adoption History (AH) | 0 | 0 | 0 | 0 | 0 |
| Estates (ES/EU) | 0 | 0 | 0 | 0 | 0 |
| Guardianships (GU) | 8 | 0 | 0 | 0 | 8 |
| Trusts (TR) | 0 | 0 | 0 | 0 | 0 |
| Protective Orders (PO) | 417 | 0 | 0 | 0 | 417 |
| Miscellaneous (MI) | 910 | 0 | 0 | 0 | 910 |
| Total Civil | 175,600 | 2,529 | 32,234 | 34,763 | 210,363 |
| Total All Case Types | 182,985 | 16,073 | 32,234 | 48,307 | 231,292 |

Dispositions by Deferred/Diverted

| Case Type | Circuit, Superior, County & Probate Courts | City & Town Courts | Marion County Small Claims | Total City, Town, & Small Claims | Total of All Courts |
|-----------------------------|--|-----------------------|-------------------------------|--|------------------------|
| Criminal | | | | | |
| Murder (MR) | 0 | 0 | 0 | 0 | 0 |
| Felony (CF) | 0 | 0 | 0 | 0 | 0 |
| Class A Felony (FA) | 10 | 0 | 0 | 0 | 10 |
| Class B Felony (FB) | 24 | 0 | 0 | 0 | 24 |
| Class C Felony (FC) | 53 | 0 | 0 | 0 | 53 |
| Class D Felony (FD) | 918 | 0 | 0 | 0 | 918 |
| Misdemeanor (CM) | 16,020 | 6,119 | 0 | 6,119 | 22,139 |
| Post Conviction Relief (PC) | 0 | 0 | 0 | 0 | 0 |
| Miscellaneous (MC) | 29 | 0 | 0 | 0 | 29 |
| Infraction (IF) | 44,630 | 23,267 | 0 | 23,267 | 67,897 |
| Ordinance Violation (OV/OE) | 4,263 | 5,161 | 0 | 5,161 | 9,424 |
| Total Criminal | 65,947 | 34,547 | 0 | 34,547 | 100,494 |
| Juvenile | | | | | |
| CHINS (JC) | 0 | 0 | 0 | 0 | 0 |
| Delinquency (JD) | 0 | 0 | 0 | 0 | 0 |
| Status (JS) | 0 | 0 | 0 | 0 | 0 |
| Paternity (JP) | 0 | 0 | 0 | 0 | 0 |
| Miscellaneous (JM) | 0 | 0 | 0 | 0 | 0 |
| Term, Parental Rights (JT) | 0 | 0 | 0 | 0 | 0 |
| Total Juvenile | 0 | 0 | 0 | 0 | 0 |
| Civil | | | | | |
| Plenary (CP/PL) | 0 | 0 | 0 | 0 | 0 |
| Mortgage Foreclosure (MF) | 0 | 0 | 0 | 0 | 0 |
| Civil Collections (CC) | 0 | 0 | 0 | 0 | 0 |
| Tort (CT) | 0 | 0 | 0 | 0 | 0 |
| Small Claims (SC) | 0 | 0 | 0 | 0 | 0 |
| Domestic Relations (DR) | 0 | 0 | 0 | 0 | 0 |
| Reciprocal Support (RS) | 0 | 0 | 0 | 0 | 0 |
| Mental Health (MH) | 0 | 0 | 0 | 0 | 0 |
| Adoptions (AD) | 0 | 0 | 0 | 0 | 0 |
| Adoption History (AH) | 0 | 0 | 0 | 0 | 0 |
| Estates (ES/EU) | 0 | 0 | 0 | 0 | 0 |
| Guardianships (GU) | 0 | 0 | 0 | 0 | 0 |
| Trusts (TR) | 0 | 0 | 0 | 0 | 0 |
| Protective Orders (PO) | 0 | 0 | 0 | 0 | 0 |
| Miscellaneous (MI) | 0 | 0 | 0 | 0 | 0 |
| Total Civil | 0 | 0 | 0 | 0 | 0 |
| Total All Case Types | 65,947 | 34,547 | 0 | 34,547 | 100,494 |

Dispositions by Violations Bureau

| Case Type | Circuit, Superior, County & Probate Courts | City & Town Courts | Marion County Small Claims Total City, Town, & Small Claims | | Total of All Courts |
|-----------------------------|--|-----------------------|---|--------|------------------------|
| Criminal | | | | | |
| Murder (MR) | 0 | 0 | 0 | 0 | 0 |
| Felony (CF) | 0 | 0 | 0 | 0 | 0 |
| Class A Felony (FA) | 0 | 0 | 0 | 0 | 0 |
| Class B Felony (FB) | 0 | 0 | 0 | 0 | 0 |
| Class C Felony (FC) | 0 | 0 | 0 | 0 | 0 |
| Class D Felony (FD) | 0 | 0 | 0 | 0 | 0 |
| Misdemeanor (CM) | 124 | 311 | 0 | 311 | 435 |
| Post Conviction Relief (PC) | 0 | 0 | 0 | 0 | 0 |
| Miscellaneous (MC) | 38 | 0 | 0 | 0 | 38 |
| Infraction (IF) | 188,851 | 85,990 | 0 | 85,990 | 274,841 |
| Ordinance Violation (OV/OE) | 6,079 | 7,158 | 0 | 7,158 | 13,237 |
| Total Criminal | 195,092 | 93,459 | 0 | 93,459 | 288,551 |
| Juvenile | | | | | |
| CHINS (JC) | 0 | 0 | 0 | 0 | 0 |
| Delinquency (JD) | 0 | 0 | 0 | 0 | 0 |
| Status (JS) | 0 | 0 | 0 | 0 | 0 |
| Paternity (JP) | 0 | 0 | 0 | 0 | 0 |
| Miscellaneous (JM) | 0 | 0 | 0 | 0 | 0 |
| Term, Parental Rights (JT) | 0 | 0 | 0 | 0 | 0 |
| Total Juvenile | 0 | 0 | 0 | 0 | 0 |
| Civil | | | | | |
| Plenary (CP/PL) | 0 | 0 | 0 | 0 | 0 |
| Mortgage Foreclosure (MF) | 0 | 0 | 0 | 0 | 0 |
| Civil Collections (CC) | 0 | 0 | 0 | 0 | 0 |
| Tort (CT) | 0 | 0 | 0 | 0 | 0 |
| Small Claims (SC) | 0 | 0 | 0 | 0 | 0 |
| Domestic Relations (DR) | 0 | 0 | 0 | 0 | 0 |
| Reciprocal Support (RS) | 0 | 0 | 0 | 0 | 0 |
| Mental Health (MH) | 0 | 0 | 0 | 0 | 0 |
| Adoptions (AD) | 0 | 0 | 0 | 0 | 0 |
| Adoption History (AH) | 0 | 0 | 0 | 0 | 0 |
| Estates (ES/EU) | 0 | 0 | 0 | 0 | 0 |
| Guardianships (GU) | 0 | 0 | 0 | 0 | 0 |
| Trusts (TR) | 0 | 0 | 0 | 0 | 0 |
| Protective Orders (PO) | 0 | 0 | 0 | 0 | 0 |
| Miscellaneous (MI) | 0 | 0 | 0 | 0 | 0 |
| Total Civil | 0 | 0 | 0 | 0 | 0 |
| Total All Case Types | 195,092 | 93,459 | 0 | 93,459 | 288,551 |

Dispositions by Closed

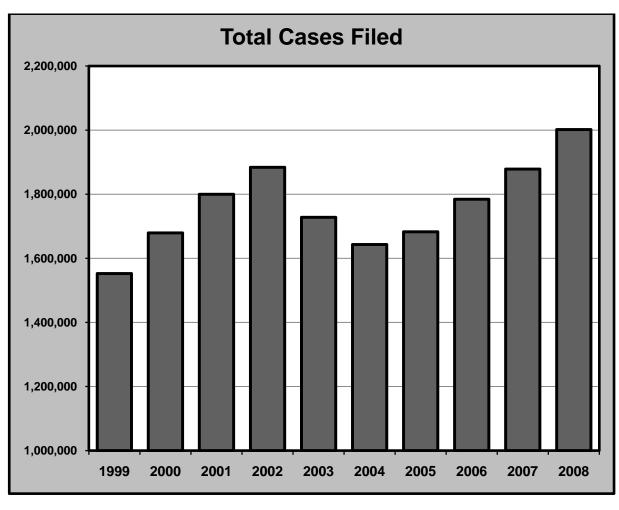
| Case Type | Circuit, Superior, County & Probate Courts | City & Town Courts | Marion County Small Claims | Total City, Town, & Small Claims | Total of All Courts |
|-----------------------------|--|-----------------------|-------------------------------|--|------------------------|
| Criminal | | | | | |
| Murder (MR) | 0 | 0 | 0 | 0 | 0 |
| Felony (CF) | 0 | 0 | 0 | 0 | 0 |
| Class A Felony (FA) | 0 | 0 | 0 | 0 | 0 |
| Class B Felony (FB) | 0 | 0 | 0 | 0 | 0 |
| Class C Felony (FC) | 0 | 0 | 0 | 0 | 0 |
| Class D Felony (FD) | 0 | 0 | 0 | 0 | 0 |
| Misdemeanor (CM) | 0 | 0 | 0 | 0 | 0 |
| Post Conviction Relief (PC) | 0 | 0 | 0 | 0 | 0 |
| Miscellaneous (MC) | 0 | 0 | 0 | 0 | 0 |
| Infraction (IF) | 0 | 0 | 0 | 0 | 0 |
| Ordinance Violation (OV/OE) | 0 | 0 | 0 | 0 | 0 |
| Total Criminal | 0 | 0 | 0 | 0 | 0 |
| Juvenile | | | | | |
| CHINS (JC) | 0 | 0 | 0 | 0 | 0 |
| Delinquency (JD) | 0 | 0 | 0 | 0 | 0 |
| Status (JS) | 0 | 0 | 0 | 0 | 0 |
| Paternity (JP) | 0 | 0 | 0 | 0 | 0 |
| Miscellaneous (JM) | 0 | 0 | 0 | 0 | 0 |
| Term, Parental Rights (JT) | 0 | 0 | 0 | 0 | 0 |
| Total Juvenile | 0 | 0 | 0 | 0 | 0 |
| Civil | | | | | |
| Plenary (CP/PL) | 536 | 1 | 0 | 1 | 537 |
| Mortgage Foreclosure (MF) | 203 | 0 | 0 | 0 | 203 |
| Civil Collections (CC) | 902 | 706 | 0 | 706 | 1,608 |
| Tort (CT) | 121 | 0 | 0 | 0 | 121 |
| Small Claims (SC) | 1,492 | 0 | 0 | 0 | 1,492 |
| Domestic Relations (DR) | 0 | 0 | 0 | 0 | 0 |
| Reciprocal Support (RS) | 0 | 0 | 0 | 0 | 0 |
| Mental Health (MH) | 1,959 | 0 | 0 | 0 | 1,959 |
| Adoptions (AD) | 1,174 | 0 | 0 | 0 | 1,174 |
| Adoption History (AH) | 0 | 0 | 0 | 0 | 0 |
| Estates (ES/EU) | 10,111 | 0 | 0 | 0 | 10,111 |
| Guardianships (GU) | 3,496 | 0 | 0 | 0 | 3,496 |
| Trusts (TR) | 218 | 0 | 0 | 0 | 218 |
| Protective Orders (PO) | 0 | 0 | 0 | 0 | 0 |
| Miscellaneous (MI) | 314 | 3 | 0 | 3 | 317 |
| Total Civil | 20,526 | 710 | 0 | 710 | 21,236 |
| Total All Case Types | 20,526 | 710 | 0 | 710 | 21,236 |

Dispositions by Failure to Appear/Pay

| Case Type | Circuit, Superior, County & Probate Courts | City & Town Courts | Marion County Small Claims | Total City, Town, & Small Claims | Total of All Courts | |
|-----------------------------|--|-----------------------|-------------------------------|--|------------------------|--|
| Criminal | | | | | | |
| Murder (MR) | 0 | 0 | 0 | 0 | 0 | |
| Felony (CF) | 0 | 0 | 0 | 0 | 0 | |
| Class A Felony (FA) | 0 | 0 | 0 | 0 | 0 | |
| Class B Felony (FB) | 0 | 0 | 0 | 0 | 0 | |
| Class C Felony (FC) | 0 | 0 | 0 | 0 | 0 | |
| Class D Felony (FD) | 0 | 0 | 0 | 0 | 0 | |
| Misdemeanor (CM) | 0 | 0 | 0 | 0 | 0 | |
| Post Conviction Relief (PC) | 0 | 0 | 0 | 0 | 0 | |
| Miscellaneous (MC) | 0 | 0 | 0 | 0 | 0 | |
| Infraction (IF) | 61,160 | 42,760 | 0 | 42,760 | 103,920 | |
| Ordinance Violation (OV/OE) | 2,183 | 5,007 | 0 | 5,007 | 7,190 | |
| Total Criminal | 63,343 | 47,767 | 0 | 47,767 | 111,110 | |
| Juvenile | | | | | | |
| CHINS (JC) | 0 | 0 | 0 | 0 | 0 | |
| Delinquency (JD) | 0 | 0 | 0 | 0 | 0 | |
| Status (JS) | 0 | 0 | 0 | 0 | 0 | |
| Paternity (JP) | 0 | 0 | 0 | 0 | 0 | |
| Miscellaneous (JM) | 0 | 0 | 0 | 0 | 0 | |
| Term, Parental Rights (JT) | 0 | 0 | 0 | 0 | 0 | |
| Total Juvenile | 0 | 0 | 0 | 0 | 0 | |
| Civil | | | | | | |
| Plenary (CP/PL) | 0 | 0 | 0 | 0 | 0 | |
| Mortgage Foreclosure (MF) | 0 | 0 | 0 | 0 | 0 | |
| Civil Collections (CC) | 0 | 0 | 0 | 0 | 0 | |
| Tort (CT) | 0 | 0 | 0 | 0 | 0 | |
| Small Claims (SC) | 0 | 0 | 0 | 0 | 0 | |
| Domestic Relations (DR) | 0 | 0 | 0 | 0 | 0 | |
| Reciprocal Support (RS) | 0 | 0 | 0 | 0 | 0 | |
| Mental Health (MH) | 0 | 0 | 0 | 0 | 0 | |
| Adoptions (AD) | 0 | 0 | 0 | 0 | 0 | |
| Adoption History (AH) | 0 | 0 | 0 | 0 | 0 | |
| Estates (ES/EU) | 0 | 0 | 0 | 0 | 0 | |
| Guardianships (GU) | 0 | 0 | 0 | 0 | 0 | |
| Trusts (TR) | 0 | 0 | 0 | 0 | 0 | |
| Protective Orders (PO) | 0 | 0 | 0 | 0 | 0 | |
| Miscellaneous (MI) | 0 | 0 | 0 | 0 | 0 | |
| Total Civil | 0 | 0 | 0 | 0 | 0 | |
| Total All Case Types | 63,343 | 47,767 | 0 | 47,767 | 111,110 | |

Dispositions by Other Methods

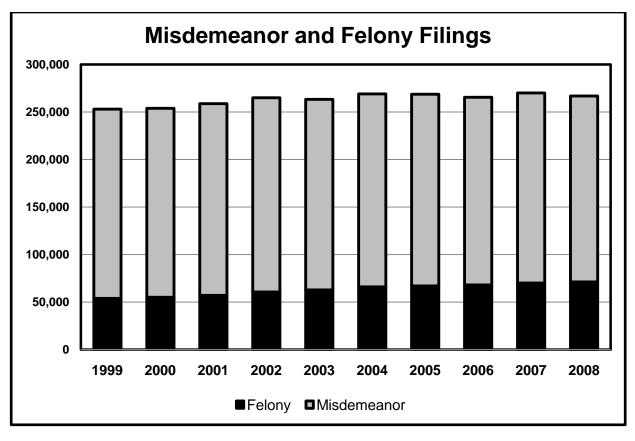
| Case Type | Circuit, Superior, County & Probate Courts | Superior, County & City & Town County & Courts Courts Marion County Small Claims | | Total City, Town, & Small Claims | Total of All Courts |
|-----------------------------|--|--|-----|--|------------------------|
| Criminal | | | | | |
| Murder (MR) | 3 | 0 | 0 | 0 | 3 |
| Felony (CF) | 11 | 0 | 0 | 0 | 11 |
| Class A Felony (FA) | 9 | 0 | 0 | 0 | 9 |
| Class B Felony (FB) | 23 | 0 | 0 | 0 | 23 |
| Class C Felony (FC) | 47 | 0 | 0 | 0 | 47 |
| Class D Felony (FD) | 188 | 0 | 0 | 0 | 188 |
| Misdemeanor (CM) | 670 | 477 | 0 | 477 | 1,147 |
| Post Conviction Relief (PC) | 389 | 0 | 0 | 0 | 389 |
| Miscellaneous (MC) | 2,528 | 13 | 0 | 13 | 2,541 |
| Infraction (IF) | 1,276 | 898 | 0 | 898 | 2,174 |
| Ordinance Violation (OV/OE) | 110 | 841 | 0 | 841 | 951 |
| Total Criminal | 5,254 | 2,229 | 0 | 2,229 | 7,483 |
| Juvenile | | | | | |
| CHINS (JC) | 372 | 0 | 0 | 0 | 372 |
| Delinquency (JD) | 1,959 | 0 | 0 | 0 | 1,959 |
| Status (JS) | 403 | 0 | 0 | 0 | 403 |
| Paternity (JP) | 1,535 | 0 | 0 | 0 | 1,535 |
| Miscellaneous (JM) | 1,999 | 0 | 0 | 0 | 1,999 |
| Term, Parental Rights (JT) | 74 | 0 | 0 | 0 | 74 |
| Total Juvenile | 6,342 | 0 | 0 | 0 | 6,342 |
| Civil | | | | | |
| Plenary (CP/PL) | 925 | 0 | 0 | 0 | 925 |
| Mortgage Foreclosure (MF) | 962 | 0 | 0 | 0 | 962 |
| Civil Collections (CC) | 787 | 0 | | 0 | 787 |
| Tort (CT) | 185 | 315 | 0 | 315 | 500 |
| Small Claims (SC) | 3,490 | 51 | 110 | 161 | 3,651 |
| Domestic Relations (DR) | 434 | 0 | 0 | 0 | 434 |
| Reciprocal Support (RS) | 67 | 0 | 0 | 0 | 67 |
| Mental Health (MH) | 254 | 0 | 0 | 0 | 254 |
| Adoptions (AD) | 112 | 0 | 0 | 0 | 112 |
| Adoption History (AH) | 2 | 0 | 0 | 0 | 2 |
| Estates (ES/EU) | 211 | 0 | 0 | 0 | 211 |
| Guardianships (GU) | 86 | 0 | 0 | 0 | 86 |
| Trusts (TR) | 8 | 0 | 0 | 0 | 8 |
| Protective Orders (PO) | 625 | 0 | 0 | 0 | 625 |
| Miscellaneous (MI) | 358 | 1 | | 1 | 359 |
| Total Civil | 8,506 | 367 | 110 | 477 | 8,983 |
| Total All Case Types | 20,102 | 2,596 | 110 | 2,706 | 22,808 |



| 1999 | 2000 | 2001 | 2002 | 2003 | 2004 | 2005 | 2006 | 2007 | 2008 |
|-----------|-----------|-----------|-----------|-----------|-----------|-----------|-----------|-----------|-----------|
| 1,552,439 | 1,679,153 | 1,799,330 | 1,883,975 | 1,727,883 | 1,642,930 | 1,682,700 | 1,784,359 | 1,878,542 | 2,001,731 |

| 1999 to 2002 | 2004 to 2008 |
|-----------------------------|-----------------------------|
| 11% Increase in Cases Filed | 22% Increase in Cases Filed |

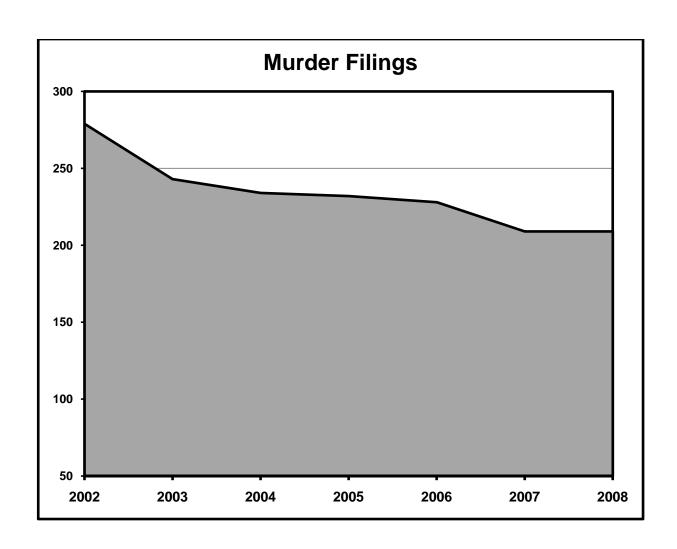
| 1999 to 2008 |
|-----------------------------|
| 29% Increase in Cases Filed |



| | 1999 | 2000 | 2001 | 2002 | 2003 | 2004 | 2005 | 2006 | 2007 | 2008 |
|-------------------------------|---------|---------|---------|---------|---------|---------|---------|---------|---------|---------|
| Felony | 53,882 | 55,108 | 57,077 | 60,639 | 62,840 | 65,887 | 66,911 | 67,987 | 69,954 | 71,160 |
| Misdemeanor | 199,016 | 198,680 | 201,639 | 204,239 | 200,347 | 203,161 | 201,711 | 197,372 | 200,071 | 195,551 |
| Total Felonies & Misdemeanors | 252,898 | 253,788 | 258,716 | 264,878 | 263,187 | 269,048 | 268,622 | 265,359 | 270,025 | 266,711 |

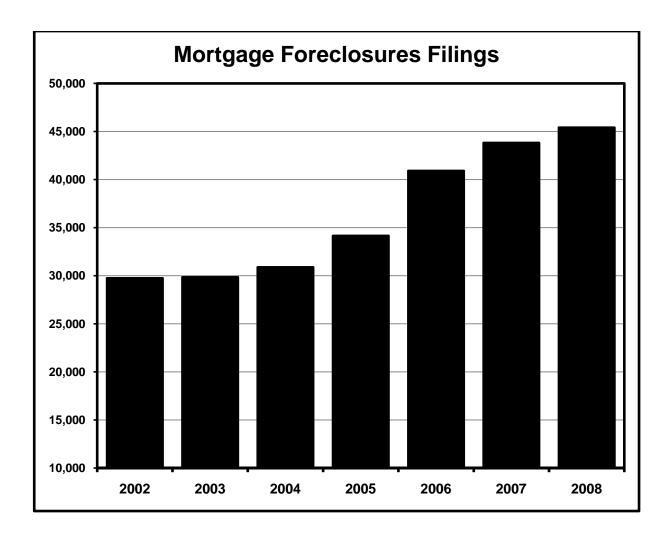
| | 1999 to 2003 | 2004 to 2008 |
|-------------------------------|-------------------------|------------------------|
| Felony | 17% Increase in Filings | 8% Increase in Filings |
| Misdemeanor | 1% Increase in Filings | 4% Decrease in Filings |
| Total Felonies & Misdemeanors | 4% Increase in Filings | 1% Decrease in Filings |

| | 1999 to 2008 |
|-------------------------------|-------------------------|
| Felony | 32% Increase in Filings |
| Misdemeanor | 2% Decrease in Filings |
| Total Felonies & Misdemeanors | 5% Increase in Filings |



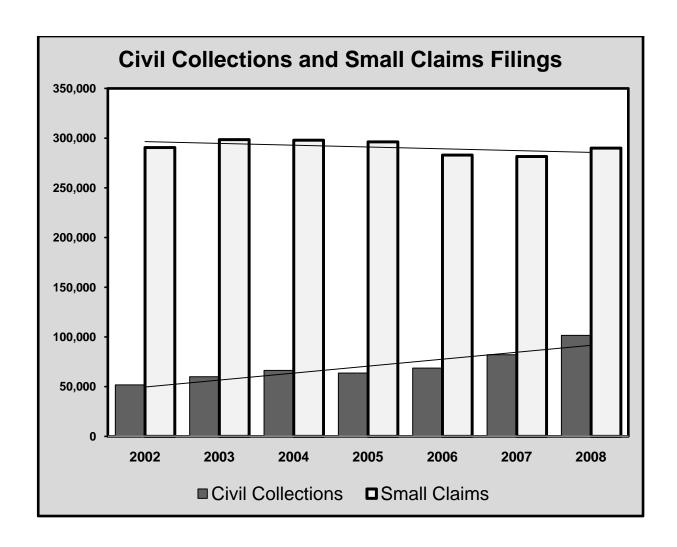
| 2002 | 2003 | 2004 | 2005 | 2006 | 2007 | 2008 |
|------|------|------|------|------|------|------|
| 279 | 243 | 234 | 232 | 228 | 209 | 209 |

| | 2003 to 2008 |
|----------------|-------------------------|
| Murder Filings | 14% Decrease in Filings |



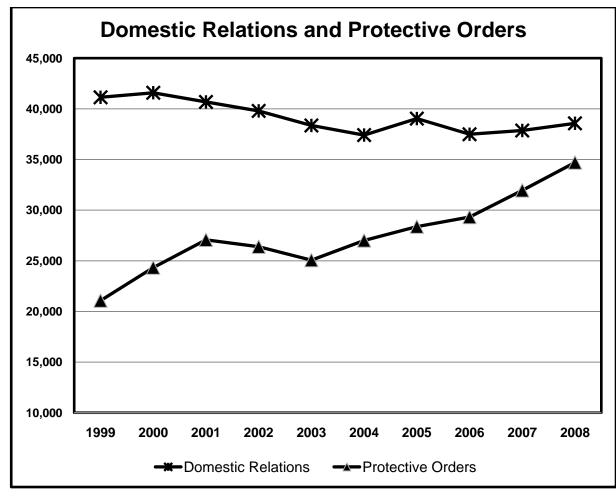
| 2002 | 2003 | 2004 | 2005 | 2006 | 2007 | 2008 |
|--------|--------|--------|--------|--------|--------|--------|
| 29,731 | 29,827 | 30,867 | 34,142 | 40,896 | 43,804 | 45,394 |

| | 2003 to 2008 |
|-----------------------|-------------------------|
| Mortgage Foreclosures | 52% Increase in Filings |



| | 2002 | 2003 | 2004 | 2005 | 2006 | 2007 | 2008 |
|-------------------|---------|---------|---------|---------|---------|---------|---------|
| Civil Collections | 51,760 | 60,021 | 66,355 | 63,667 | 68,709 | 82,139 | 101,615 |
| Small Claims | 290,493 | 298,477 | 297,891 | 296,240 | 282,943 | 281,530 | 289,925 |

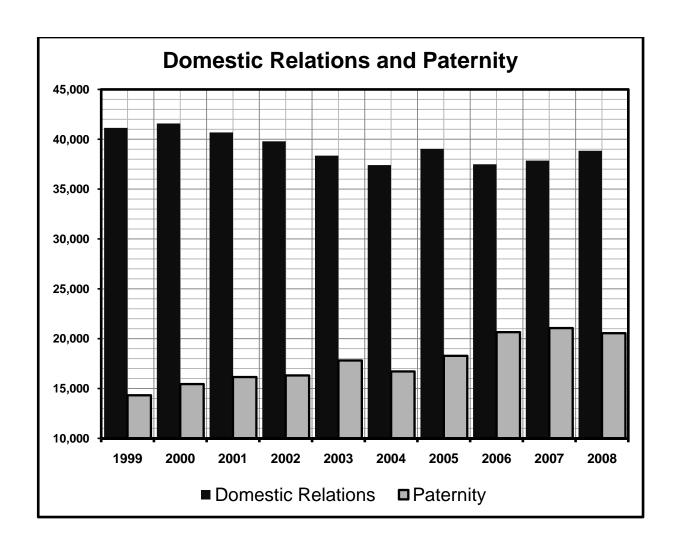
| | 2003 to 2008 |
|-------------------|--------------------------|
| Civil Collections | 69% Increase in Filings |
| Small Claims | .02% Decrease in Filings |



| | 1999 | 2000 | 2001 | 2002 | 2003 | 2004 | 2005 | 2006 | 2007 | 2008 |
|--------------------|--------|--------|--------|--------|--------|--------|--------|--------|--------|--------|
| Domestic Relations | 41,139 | 41,587 | 40,682 | 39,794 | 38,360 | 37,410 | 39,039 | 37,491 | 37,861 | 38,845 |
| Protective Orders | 21,066 | 24,326 | 27,067 | 26,387 | 25,067 | 27,004 | 28,373 | 29,323 | 31,953 | 34,736 |

| | 1999 to 2003 | 2004 to 2008 | | | | | |
|--------------------|-------------------------|-------------------------|--|--|--|--|--|
| Domestic Relations | 7% Decrease in Filings | 4% Increase in Filings | | | | | |
| Protective Orders | 19% Increase in Filings | 29% Increase in Filings | | | | | |

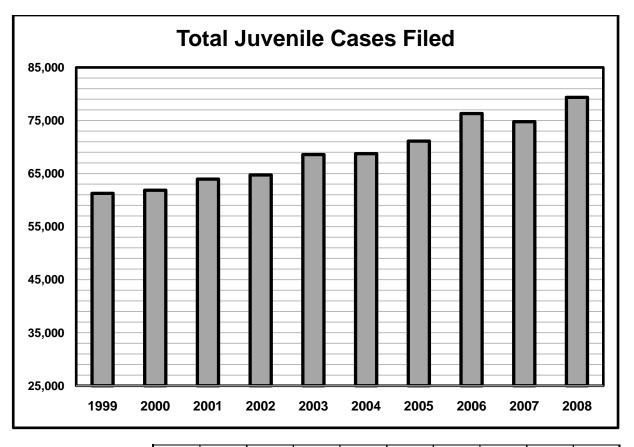
| | 1999 to 2008 |
|--------------------|-------------------------|
| Domestic Relations | 6% Decrease in Filings |
| Protective Orders | 65% Increase in Filings |



| | 1999 | 2000 | 2001 | 2002 | 2003 | 2004 | 2005 | 2006 | 2007 | 2008 |
|--------------------|--------|--------|--------|--------|--------|--------|--------|--------|--------|--------|
| Domestic Relations | 41,139 | 41,587 | 40,682 | 39,794 | 38,360 | 37,410 | 39,039 | 37,491 | 37,861 | 38,845 |
| Paternity | 14,318 | 15,442 | 16,147 | 16,310 | 17,813 | 16,710 | 18,277 | 20,651 | 21,057 | 20,544 |

| | 1999 to 2003 | 2004 to 2008 | | | | | |
|--------------------|-------------------------|-------------------------|--|--|--|--|--|
| Domestic Relations | 7% Decrease in Filings | 4% Increase in Filings | | | | | |
| Paternity | 24% Increase in Filings | 23% Increase in Filings | | | | | |

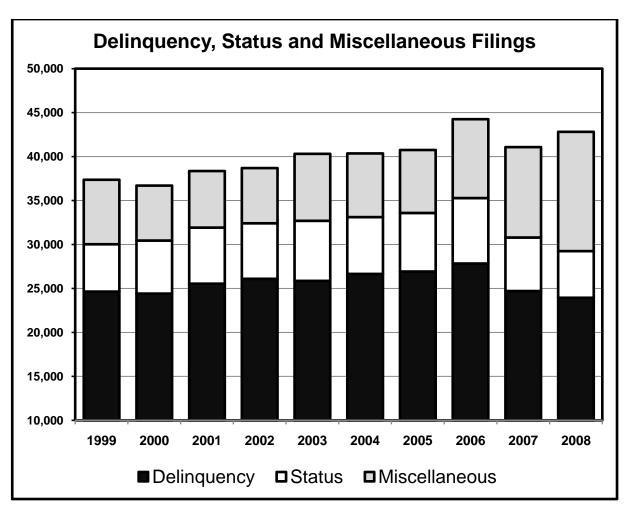
| | 1999 to 2008 |
|--------------------|-------------------------|
| Domestic Relations | 6% Decrease in Filings |
| Paternity | 43% Increase in Filings |



| | 1999 | 2000 | 2001 | 2002 | 2003 | 2004 | 2005 | 2006 | 2007 | 2008 |
|-------------------------------|--------|--------|--------|--------|--------|--------|--------|--------|--------|--------|
| Delinquency | 24,643 | 24,419 | 25,547 | 26,101 | 25,861 | 26,653 | 26,926 | 27,835 | 24,706 | 23,939 |
| Status | 5,389 | 6,033 | 6,375 | 6,314 | 6,832 | 6,460 | 6,661 | 7,448 | 6,091 | 5,307 |
| Miscellaneous | 7,331 | 6,244 | 6,434 | 6,281 | 7,615 | 7,245 | 7,159 | 8,969 | 10,281 | 13,568 |
| CHINS | 7,772 | 8,080 | 7,888 | 8,215 | 8,655 | 9,574 | 9,865 | 8,861 | 10,143 | 12,681 |
| Termination of Parent Rights | 1,816 | 1,637 | 1,551 | 1,513 | 1,801 | 2,097 | 2,224 | 2,553 | 2,504 | 3,485 |
| Paternity | 14,318 | 15,442 | 16,147 | 16,310 | 17,813 | 16,710 | 18,277 | 20,651 | 21,057 | 20,544 |
| Total Juvenile Cases Filed | 61,269 | 61,855 | 63,942 | 64,734 | 68,577 | 68,739 | 71,112 | 76,317 | 74,782 | 79,524 |

| | 1999 to 2003 | 2004 to 2008 | | | | |
|-------------------------------|-------------------------|-------------------------|--|--|--|--|
| Total Juvenile Cases Filed | 12% Increase in Filings | 16% Increase in Filings | | | | |

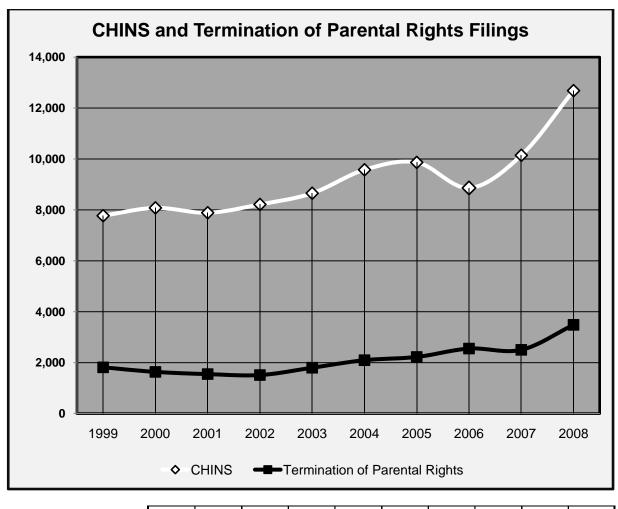
| | 1999 to 2008 |
|----------------------------|-------------------------|
| Total Juvenile Cases Filed | 30% Increase in Filings |



| | 1999 | 2000 | 2001 | 2002 | 2003 | 2004 | 2005 | 2006 | 2007 | 2008 |
|---------------|--------|--------|--------|--------|--------|--------|--------|--------|--------|--------|
| Delinquency | 24,643 | 24,419 | 25,547 | 26,101 | 25,861 | 26,653 | 26,926 | 27,835 | 24,706 | 23,939 |
| Status | 5,389 | 6,033 | 6,375 | 6,314 | 6,832 | 6,460 | 6,661 | 7,448 | 6,091 | 5,307 |
| Miscellaneous | 7,331 | 6,244 | 6,434 | 6,281 | 7,615 | 7,245 | 7,159 | 8,969 | 10,281 | 13,568 |

| | 1999 to 2003 | 2004 to 2008 |
|---------------|-------------------------|-------------------------|
| Delinquency | 5% Increase in Filings | 10% Decrease in Filings |
| Status | 27% Increase in Filings | 18% Decrease in Filings |
| Miscellaneous | 4% Increase in Filings | 87% Increase in Filings |

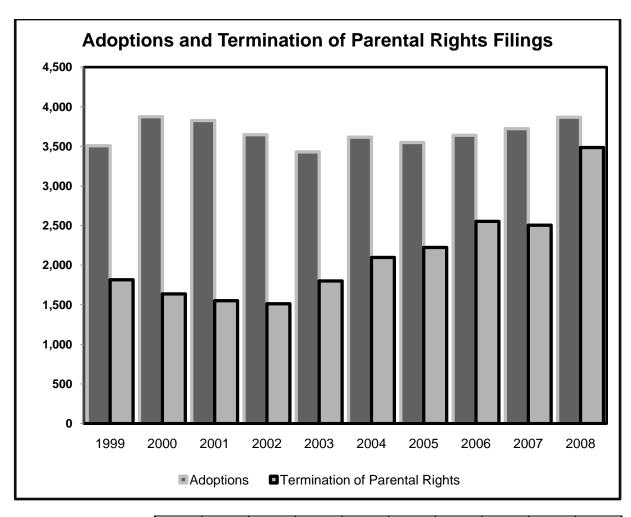
| | 1999 to 2008 | | | | | |
|---------------|-------------------------|--|--|--|--|--|
| Delinquency | 3% Decrease in Filings | | | | | |
| Status | 2% Decrease in Filings | | | | | |
| Miscellaneous | 85% Increase in Filings | | | | | |



| | 1999 | 2000 | 2001 | 2002 | 2003 | 2004 | 2005 | 2006 | 2007 | 2008 |
|------------------------------|-------|-------|-------|-------|-------|-------|-------|-------|--------|--------|
| CHINS | 7,772 | 8,080 | 7,888 | 8,215 | 8,655 | 9,574 | 9,865 | 8,861 | 10,143 | 12,681 |
| Termination of Parent Rights | 1,816 | 1,637 | 1,551 | 1,513 | 1,801 | 2,097 | 2,224 | 2,553 | 2,504 | 3,485 |

| | 1999 to 2003 | 2004 to 2008 |
|------------------------------|-------------------------|-------------------------|
| CHINS | 11% Increase in Filings | 32% Increase in Filings |
| Termination of Parent Rights | 1% Decrease in Filings | 66% Increase in Filings |

| | 1999 to 2008 |
|------------------------------|-------------------------|
| CHINS | 63% Increase in Filings |
| Termination of Parent Rights | 92% Increase in Filings |



| | 1999 | 2000 | 2001 | 2002 | 2003 | 2004 | 2005 | 2006 | 2007 | 2008 |
|------------------------------|-------|-------|-------|-------|-------|-------|-------|-------|-------|-------|
| Adoptions | 3,507 | 3,874 | 3,826 | 3,647 | 3,430 | 3,615 | 3,549 | 3,640 | 3,722 | 3,867 |
| Termination of Parent Rights | 1,816 | 1,637 | 1,551 | 1,513 | 1,801 | 2,097 | 2,224 | 2,553 | 2,504 | 3,485 |

| | 1999 to 2003 | 2004 to 2008 |
|------------------------------|------------------------|-------------------------|
| Adoptions | 2% Decrease in Filings | 7% Increase in Filings |
| Termination of Parent Rights | 1% Decrease in Filings | 66% Increase in Filings |

| | 1999 to 2008 |
|------------------------------|-------------------------|
| Adoptions | 10% Increase in Filings |
| Termination of Parent Rights | 92% Increase in Filings |

COURTS IN WHICH DISPOSITIONS EXCEEDED NEW CASES

| County | Court Name | New Cases | Disposed Cases |
|-------------|-------------------|-----------|----------------|
| ADAMS | CIRCUIT | 967 | 989 |
| ALLEN | SUPERIOR 4 | 13,247 | 13,390 |
| ALLEN | SUPERIOR 5 | 13,105 | 13,379 |
| ALLEN | SUPERIOR 8 | 2,183 | 2,202 |
| ALLEN | NEW HAVEN CITY | 11,633 | 13,214 |
| BARTHOLOMEW | SUPERIOR 1 | 1,975 | 2,300 |
| BARTHOLOMEW | SUPERIOR 2 | 18,773 | 18,817 |
| BOONE | CIRCUIT | 2,338 | 2,340 |
| BOONE | LEBANON CITY | 2,046 | 2,269 |
| BOONE | THORNTOWN TOWN | 3,550 | 3,939 |
| CARROLL | CIRCUIT | 727 | 747 |
| CARROLL | SUPERIOR | 3,210 | 3,246 |
| CARROLL | BURLINGTON TOWN | 238 | 362 |
| CLARK | SUPERIOR 1 | 2,883 | 2,967 |
| CLARK | CLARKSVILLE TOWN | 1,776 | 2,034 |
| CLINTON | SUPERIOR | 5,227 | 5,974 |
| DAVIESS | CIRCUIT | 1,080 | 1,090 |
| DEARBORN | SUPERIOR 1 | 2,480 | 2,735 |
| DEARBORN | LAWRENCEBURG CITY | 4,284 | 4,513 |
| DECATUR | SUPERIOR | 4,629 | 4,796 |
| DEKALB | CIRCUIT | 1,045 | 1,065 |
| DEKALB | BUTLER CITY | 4,476 | 4,646 |
| DELAWARE | CIRCUIT 1 | 1,416 | 1,445 |
| DELAWARE | CIRCUIT 2 | 2,664 | 2,888 |
| DELAWARE | CIRCUIT 3 | 1,530 | 1,574 |
| DELAWARE | CIRCUIT 5 | 2,782 | 3,318 |
| DELAWARE | YORKTOWN TOWN | 9,113 | 9,205 |
| ELKHART | CIRCUIT | 3,912 | 3,915 |
| ELKHART | SUPERIOR 2 | 2,086 | 2,562 |
| ELKHART | SUPERIOR 5 | 8,081 | 8,339 |
| ELKHART | SUPERIOR 6 | 6,957 | 7,678 |
| ELKHART | GOSHEN CITY | 4,821 | 5,157 |
| ELKHART | NAPPANEE CITY | 768 | 827 |
| FAYETTE | CIRCUIT | 1,337 | 1,384 |
| FOUNTAIN | CIRCUIT | 4,554 | 5,129 |
| FRANKLIN | CIRCUIT | 4,569 | 5,219 |
| GREENE | SUPERIOR | 6,119 | 6,481 |
| HAMILTON | CIRCUIT | 3,491 | 3,524 |
| HAMILTON | SUPERIOR 1 | 2,956 | 3,255 |
| HAMILTON | SUPERIOR 3 | 2,374 | 2,690 |
| HAMILTON | SUPERIOR 4 | 10,535 | 10,566 |

| County | Court Name | New Cases | Disposed Cases |
|------------|-----------------------|-----------|----------------|
| HAMILTON | SUPERIOR 5 | 11,031 | 11,108 |
| HAMILTON | NOBLESVILLE CITY | 4,093 | 4,727 |
| HENDRICKS | SUPERIOR 1 | 1,498 | 1,578 |
| HENDRICKS | SUPERIOR 2 | 2,321 | 2,423 |
| HENDRICKS | SUPERIOR 3 | 2,294 | 2,536 |
| HENDRICKS | PLAINFIELD TOWN | 6,848 | 7,138 |
| HENDRICKS | AVON TOWN | 3,510 | 3,568 |
| HENRY | CIRCUIT | 1,932 | 1,975 |
| HENRY | SUPERIOR 1 | 1,422 | 1,526 |
| HENRY | SUPERIOR 2 | 3,096 | 4,409 |
| HENRY | KNIGHTSTOWN TOWN | 8,462 | 8,568 |
| HOWARD | SUPERIOR 1 | 1,099 | 1,308 |
| HUNTINGTON | CIRCUIT | 1,408 | 1,744 |
| HUNTINGTON | SUPERIOR | 6,025 | 6,459 |
| JACKSON | CIRCUIT | 1,433 | 1,444 |
| JACKSON | SUPERIOR 2 | 1,024 | 1,066 |
| JASPER | DEMOTTE TOWN | 173 | 192 |
| JOHNSON | CIRCUIT | 5,470 | 5,488 |
| JOHNSON | SUPERIOR 3 | 4,297 | 4,794 |
| KNOX | CIRCUIT | 1,170 | 1,327 |
| KOSCIUSKO | SUPERIOR 1 | 1,039 | 1,119 |
| LAKE | SUPERIOR, CIVIL 2 | 2,054 | 2,366 |
| LAKE | SUPERIOR, CIVIL 6 | 1,754 | 1,844 |
| LAKE | SUPERIOR, CIVIL 7 | 1,760 | 1,896 |
| LAKE | SUPERIOR, CRIMINAL 1 | 1,287 | 1,335 |
| LAKE | SUPERIOR, CRIMINAL 4 | 481 | 534 |
| LAKE | GARY CITY | 16,819 | 16,957 |
| LAKE | SCHERERVILLE TOWN | 5,221 | 6,019 |
| LAPORTE | CIRCUIT | 3,790 | 4,948 |
| LAPORTE | SUPERIOR 3 | 16,033 | 16,751 |
| LAWRENCE | SUPERIOR 1 | 1,310 | 1,525 |
| LAWRENCE | SUPERIOR 2 | 7,364 | 7,868 |
| MADISON | SUPERIOR 4 | 4,078 | 4,148 |
| MADISON | SUPERIOR 5 | 3,846 | 4,044 |
| MADISON | EDGEWOOD TOWN | 9,854 | 10,221 |
| MARION | SUPERIOR, CIVIL 6 | 2,766 | 3,076 |
| MARION | SUPERIOR, CIVIL 7 | 2,764 | 3,048 |
| MARION | SUPERIOR, CIVIL 12 | 2,777 | 2,811 |
| MARION | SUPERIOR, CRIMINAL 7 | 3,613 | 3,749 |
| MARION | SUPERIOR, CRIMINAL 8 | 1,694 | 3,684 |
| MARION | SUPERIOR, CRIMINAL 9 | 1,690 | 1,860 |
| MARION | SUPERIOR, CRIMINAL 15 | 1,625 | 1,819 |
| MARION | SUPERIOR, CRIMINAL 1 | 451 | 533 |
| MARION | SUPERIOR, CRIMINAL 3 | 430 | 433 |

| County | Court Name | New Cases | Disposed Cases |
|------------|-----------------------|-----------|----------------|
| MARION | SUPERIOR, CRIMINAL 4 | 436 | 487 |
| MARION | SUPERIOR, CRIMINAL 5 | 442 | 587 |
| MARION | SUPERIOR, CRIMINAL 6 | 444 | 567 |
| MARION | SUPERIOR, CRIMINAL 14 | 1,906 | 2,224 |
| MARION | SUPERIOR, CRIMINAL 16 | 1,891 | 1,905 |
| MARION | SUPERIOR, CRIMINAL 17 | 1,883 | 1,951 |
| MARION | SUPERIOR, CRIMINAL 20 | 499 | 1,236 |
| MARION | SUPERIOR, CRIMINAL 22 | 425 | 474 |
| MARION | SUPERIOR, CRIMINAL 23 | 488 | 984 |
| MARION | DECATUR TOWNSHIP | 8,782 | 9,500 |
| MARION | PIKE TOWNSHIP | 10,009 | 11,063 |
| MARION | WAYNE TOWNSHIP | 7,563 | 7,582 |
| MARION | FRANKLIN TOWNSHIP | 6,173 | 6,772 |
| MARSHALL | SUPERIOR 2 | 11,141 | 11,479 |
| MIAMI | CIRCUIT | 1,842 | 1,908 |
| MIAMI | BUNKER HILL TOWN | 2,438 | 2,841 |
| MONROE | CIRCUIT 2 | 5,698 | 6,840 |
| MONROE | CIRCUIT 4 | 4,140 | 4,228 |
| MONROE | CIRCUIT 8 | 4,327 | 4,345 |
| MONTGOMERY | SUPERIOR 1 | 1,122 | 1,156 |
| MONTGOMERY | SUPERIOR 2 | 8,985 | 9,198 |
| MORGAN | SUPERIOR 1 | 1,430 | 1,455 |
| MORGAN | MOORESVILLE TOWN | 6,575 | 6,651 |
| NEWTON | CIRCUIT | 840 | 864 |
| NOBLE | SUPERIOR 2 | 8,077 | 8,182 |
| OHIO | SUPERIOR | 815 | 1,002 |
| ORANGE | CIRCUIT | 1,060 | 1,088 |
| PIKE | CIRCUIT | 4,040 | 4,225 |
| PORTER | CIRCUIT | 3,315 | 3,407 |
| PORTER | SUPERIOR 2 | 2,625 | 3,421 |
| PORTER | SUPERIOR 4 | 7,508 | 13,717 |
| POSEY | SUPERIOR | 4,434 | 4,589 |
| PULASKI | SUPERIOR | 1,937 | 1,975 |
| PUTNAM | SUPERIOR | 8,528 | 9,031 |
| RANDOLPH | SUPERIOR | 1,651 | 1,678 |
| RANDOLPH | WINCHESTER CITY | 2,474 | 2,668 |
| RIPLEY | BATESVILLE CITY | 751 | 801 |
| RIPLEY | VERSAILLES TOWN | 3,853 | 4,289 |
| RUSH | CIRCUIT | 2,098 | 2,175 |
| RUSH | SUPERIOR | 2,785 | 2,793 |
| ST. JOSEPH | SUPERIOR 1 | 4,428 | 4,431 |
| ST. JOSEPH | SUPERIOR 2 | 4,615 | 4,621 |
| ST. JOSEPH | SUPERIOR 8 | 4,547 | 4,659 |
| SCOTT | SUPERIOR | 4,602 | 4,903 |

| County | Court Name | New Cases | Disposed Cases |
|-------------|-----------------|-----------|----------------|
| SPENCER | CIRCUIT | 4,656 | 5,118 |
| STEUBEN | CIRCUIT | 1,682 | 1,702 |
| STEUBEN | SUPERIOR | 4,769 | 4,958 |
| STEUBEN | FREMONT TOWN | 13,248 | 13,784 |
| SWITZERLAND | SUPERIOR | 1,964 | 2,151 |
| TIPPECANOE | SUPERIOR 5 | 2,516 | 2,785 |
| TIPTON | TIPTON CITY | 2,122 | 2,494 |
| VANDERBURGH | CIRCUIT | 3,134 | 3,299 |
| VERMILLION | CIRCUIT | 1,679 | 1,954 |
| WABASH | SUPERIOR | 7,190 | 7,574 |
| WARREN | CIRCUIT | 2,219 | 2,413 |
| WARRICK | SUPERIOR 1 | 5,403 | 6,235 |
| WASHINGTON | CIRCUIT | 3,438 | 3,469 |
| WASHINGTON | SUPERIOR | 1,639 | 2,294 |
| WAYNE | HAGERSTOWN TOWN | 3,997 | 4,618 |

CASES IN WHICH JURISDICTION WAS WITHDRAWN FROM TRIAL JUDGE FOR FAILURE TO RULE WITHIN PROSCRIBED TIME

Withdrawn Jurisdiction Pursuant to Trial Rule 53.1 & 53.2* or Criminal Rule 15

| Court | Withdrawn Jurisdiction | Note |
|----------------------|------------------------|------|
| ADAMS CIRCUIT | 1 | SJ |
| ALLEN SUPERIOR 2 | 1 | |
| BARTHOLOMEW SUPERIOR | 1 | |
| BROWN CIRCUIT | 1 | SJ |
| CASS CIRCUIT | 1 | |
| DELAWARE CIRCUIT 1 | 1 | SJ |
| ELKHART CIRCUIT | 1 | |
| HAMILTON SUPERIOR 2 | 1 | |
| LAKE SUPERIOR 1 | 1 | |
| LAKE SUPERIOR 10 | 1 | |
| LAPORTE CIRCUIT | 1 | |
| MADISON SUPERIOR 3 | 1 | |
| MARION SUPERIOR 3 | 1 | |
| MARION SUPERIOR 5 | 1 | |
| MIAMI CIRCUIT | 1 | SJ |
| MONROE CIRCUIT 6 | 1 | |
| MORGAN SUPERIOR 3 | 1 | SJ |
| STARKE CIRCUIT | 2 | P-SJ |
| SULLIVAN CIRCUIT | 1 | |
| WELLS CIRCUIT | 2 | P-SJ |

Note: SJ denotes that a Special Judge, not the Presiding Judge was the subject of jurisdiction withdrawal. P-SJ denotes that it was one case withdrawn from presiding Judge, one case withdrawn from Special Judge.

^{*}Trial Rule 53.1 governs the failure of a judge to rule on a motion. With some exceptions, if a motion is not set for a hearing or ruled upon within 30 days of filing or within 30 days of the hearing, an interested party in the case may request the clerk to remove the case from the trial judge. The Indiana Supreme Court then appoints a Special Judge to hear the case. Trial Rule 53.2 provides a time limitation for holding an issue under advisement after trial. With some exceptions, any issues of law or fact which remain unresolved 90 days after a trial or hearing may be withdrawn from the trial judge, and a Special Judge is appointed by the Supreme Court. Criminal Rule 15 makes the time limitations found in Trial Rule 53.1 and 53.2 applicable in criminal proceedings.

CASES HELD UNDER ADVISEMENT

This report represents the number of cases held under advisement, after the

case has been tried but no decision has been rendered at the end of the quarter.

| | 1999 | 2000 | 2001 | 2002 | 2003 | 2004 | 2005 | 2006 | 2007 | 2008 |
|--------------------------------|-------|-------|-------|-------|-------|-------|--------|--------|-------|--------|
| Cases Held Under Advisement | 2,261 | 1,369 | 1,467 | 2,279 | 1,903 | 2,188 | 6,892* | 6,694* | 6322* | 5,572* |

^{*}From 1999 to 2004, the figures represent the number of cases under advisement at the end of the 4th quarter in that particular year. From 2005 forward, the figure represents the total number of cases under advisement at the end of each quarter throughout the year.

CASES IN WHICH PAUPER COUNSEL WAS APPOINTED

Pursuant to the Indiana Constitution and case law, all persons are entitled to representation in criminal and juvenile cases, as well as appeals. If the court considers a defendant indigent, the court will appoint the defendant a Public

Defender. The Division tracks and reports the number of cases in which counsel was provided in the listed case types, where the county incurred expense, or partial expense.

| | 1999 | 2000 | 2001 | 2002 | 2003 | 2004 | 2005 | 2006 | 2007 | 2008 |
|--------------------------------|--------|--------|--------|---------|---------|---------|---------|---------|---------|---------|
| Murder | | | | 198 | 169 | 212 | 231 | 158 | 214 | 167 |
| Criminal Felony * | 11,574 | 12,528 | 13,476 | | | | | | | |
| Class A Felony | | | | 1,391 | 1,641 | 1,795 | 2,021 | 2,036 | 2,263 | 2,296 |
| Class B Felony | | | | 3,472 | 4,167 | 4,985 | 6,410 | 5,128 | 5,349 | 5,640 |
| Class C Felony | | | | 6,482 | 6,932 | 7,661 | 8,688 | 8,137 | 8,802 | 8,602 |
| Class D Felony | 18,477 | 19,317 | 21,777 | 23,712 | 28,075 | 31,480 | 31,503 | 31,621 | 35,736 | 36,641 |
| Criminal Misdemeanor | 41,822 | 40,357 | 42,982 | 45,169 | 47,494 | 51,637 | 53,905 | 51,965 | 55,133 | 56,080 |
| Juvenile CHINS | 1,338 | 1,456 | 1,577 | 2,164 | 2,488 | 3,358 | 3,461 | 4,981 | 6,165 | 7,381 |
| Juvenile Delinquency | 12,887 | 12,200 | 12,982 | 14,149 | 12,649 | 16,437 | 18,748 | 18,460 | 15,481 | 14,965 |
| Juvenile Status | 1,199 | 1,347 | 1,385 | 1,417 | 1,358 | 1,963 | 1,911 | 1,752 | 1,648 | 1,622 |
| Termination of Parental Rights | | | | | | 1,081 | 849 | 1,448 | 1,274 | 1,525 |
| Juvenile Paternity | 676 | 1,119 | 939 | 1,085 | 1,187 | 2,661 | 3,357 | 2,312 | 1,481 | 1,334 |
| Other | 1,994 | 2,372 | 2,496 | 5,411 | 6,240 | 5,850 | 4,977 | 5,323 | 3,946 | 5,034 |
| Post-Conviction Relief | 629 | 679 | 683 | 658 | 184 | 626 | 707 | 862 | 933 | 2,397 |
| Appeals | 216 | 240 | 270 | 276 | 449 | 312 | 469 | 476 | 470 | 457 |
| Total | 90,812 | 91,615 | 98,567 | 105,584 | 113,033 | 130,058 | 137,237 | 134,501 | 138,895 | 144,141 |

^{*}Beginning in 2002, the Criminal Felony category was subdivided into the four felony classes A, B, C, and D.

2008 PRO SE LITIGANTS

This chart represents the number of cases in which at least one of the litigants appears *Pro* Se for part or all of the proceeding.

| Case Type | Circuit, Superior, County & Probate Courts | City & Town Courts Marion County Small Claims | | Total City, Town, & Small Claims | Total of All Courts |
|-----------------------------|--|--|--------|--|------------------------|
| Criminal | | | | | |
| Murder (MR) | 10 | 0 | 0 | 0 | 10 |
| Felony (CF) | 81 | 0 | 0 | 0 | 81 |
| Class A Felony (FA) | 109 | 0 | 0 | 0 | 109 |
| Class B Felony (FB) | 287 | 0 | 0 | 0 | 287 |
| Class C Felony (FC) | 582 | 0 | 0 | 0 | 582 |
| Class D Felony (FD) | 5,062 | 0 | 0 | 0 | 562 |
| Misdemeanor (CM) | 19,376 | 18,490 | 0 | 18,490 | 37,866 |
| Post Conviction Relief (PC) | 220 | 3 | 0 | 3 | 223 |
| Miscellaneous (MC) | 1,089 | 534 | 0 | 534 | 1,623 |
| Infraction (IF) | 138,792 | 86,483 | 0 | 86,483 | 225,275 |
| Ordinance Violation (OV/OE) | 6,524 | 14,232 | 0 | 14,232 | 20,756 |
| Total Criminal | 172,132 | 119,742 | 0 | 119,742 | 291,874 |
| Juvenile | | | | | |
| CHINS (JC) | 1,048 | 0 | 0 | 0 | 1,048 |
| Delinquency (JD) | 1,331 | 0 | 0 | 0 | 1,331 |
| Status (JS) | 218 | 0 | 0 | 0 | 218 |
| Paternity (JP) | 3,460 | 0 | 0 | 0 | 3,460 |
| Miscellaneous (JM) | 832 | 0 | 0 | 0 | 832 |
| Term, Parental Rights (JT) | 107 | 0 | 0 | 0 | 107 |
| Total Juvenile | 6,996 | 0 | 0 | 0 | 6,996 |
| Civil | | | | | |
| Plenary (CP/PL) | 713 | 2,782 | 0 | 2,782 | 3,495 |
| Mortgage Foreclosure (MF) | 2,268 | 0 | 0 | 0 | 2,268 |
| Civil Collections (CC) | 9,462 | 302 | 0 | 302 | 9,764 |
| Tort (CT) | 575 | 0 | 0 | 0 | 575 |
| Small Claims (SC) | 69,266 | 0 | 10,607 | 10,607 | 79,873 |
| Domestic Relations (DR) | 11,321 | 0 | 0 | 0 | 11,321 |
| Reciprocal Support (RS) | 175 | 0 | 0 | 0 | 175 |
| Mental Health (MH) | 222 | 28 | 0 | 28 | 250 |
| Adoptions (AD) | 26 | 0 | 0 | 0 | 26 |
| Adoption History (AH) | 37 | 0 | 0 | 0 | 37 |
| Estates (ES/EU) | 77 | 0 | 0 | 0 | 77 |
| Guardianships (GU) | 182 | 0 | 0 | 0 | 182 |
| Trusts (TR) | 72 | 0 | 0 | 0 | 72 |
| Protective Orders (PO) | 16,042 | 0 | 0 | 0 | 16,042 |
| Miscellaneous (MI) | 1,146 | 0 | 0 | 0 | 1,146 |
| Total Civil | 111,584 | 3,112 | 10,607 | 13,719 | 125,303 |
| Total All Case Types | 290,712 | 122,854 | 10,607 | 133,461 | 424,173 |

CASES IN WHICH COURT INTERPRETERS SERVICES WERE USED

| | 2004 | 2005 | 2006 | 2007 | 2008 |
|---------------------------------|--------|--------|--------|--------|--------|
| Court Interpreter Services Used | 12,557 | 14,355 | 14,425 | 17,953 | 14,046 |

Beginning in 2004, the Division began tracking and reporting use of court interpreter services. While court interpreter services may be provided in every case type before the Indiana courts, the Division seeks to track only those interpreter services that were provided by the county, at county or partial county

expense. The frequently requested languages are: American Sign Language, Burmese, French, Korean, Arabic, Portuguese, Russian, Spanish and Vietnamese. The two languages most requested are American Sign Language and Spanish.

2008 GAL/CASA

2008 Program Statistics

| 2008 Program St | | Number | of Staff | | |
|-----------------|---------------------|-----------|-----------|----------------------|-------------------|
| | | | | | Advocacy Hours |
| County | Type of Program | Full Time | Part Time | Number of Volunteers | Contributed |
| ADAMS | No Program | 0 | 0 | Volunteers 0 | |
| ALLEN | Court | 5 | 0 | 93 | - |
| BARTHOLOMEW | 501 C3 | 7 | 3 | 150 | 7,446 |
| BENTON | No Program | 0 | 0 | 0 | 7,440 |
| BLACKFORD | No Program | 0 | 0 | 0 | 0 |
| BOONE | Court | 1 | 1 | 11 | 1,192 |
| BROWN | Court | 1 | 1 | 23 | 11,088 |
| CARROLL | No Program | 0 | 0 | 0 | 11,000 |
| CARROLL | Court | 0 | 2 | 17 | 1,005 |
| CLARK | Court | 1 | 1 | 25 | |
| CLAY | Court | 0 | 1 | 5 | 1,752 |
| CLINTON | No Program | 0 | | 0 | 1,732 |
| CRAWFORD | No Program | 0 | | 0 | 0 |
| DAVIESS | Pending Program | 0 | | 0 | |
| DEARBORN | Court | 0 | | 13 | |
| DECATUR | 501 C3-Multi County | | | Bartholomew | 1,009 |
| DEKALB | 501 C3-Multi County | 4 | | 40 | 18,708 |
| DELAWARE | Court | 2 | | 61 | 16,590 |
| DUBOIS | Court | 0 | | 17 | 907 |
| ELKHART | Umbrella | 1 | 4 | 54 | 4,204 |
| FAYETTE | Court | 0 | | 7 | 834 |
| FLOYD | Umbrella | 0 | 3 | 17 | 7,340 |
| FOUNTAIN | No Program | 0 | 0 | 0 | 7,818 |
| FRANKLIN | No Program | 0 | 0 | 0 | 0 |
| FULTON | 501 C3 | 0 | 2 | 22 | 6,168 |
| GIBSON | Court | 2 | 1 | 27 | 5,970 |
| GRANT | 501 C3 | 2 | | 31 | 1,974 |
| GREENE | Court | 1 | | | |
| HAMILTON | Court | 0 | | | , |
| HANCOCK | 501 C3-Multi County | 2 | | | |
| HARRISON | Court | 0 | | 28 | , |
| HENDRICKS | No Program | 0 | 0 | 0 | , |
| HENRY | Court | 1 | | 30 | |
| HOWARD | 501 C3 | 2 | | 31 | 1,840 |
| HUNTINGTON | No Program | 0 | | 0 | |
| JACKSON | 501 C3-Multi County | | | Bartholomew | |
| JASPER | Umbrella | 0 | | | 0 |
| JAY | No Program | 0 | | | |

| | | Numbe | r of Staff | | A 1 |
|-------------|---------------------|-----------|------------|-------------|-------------------|
| | | | | Number of | Advocacy Hours |
| County | Type of Program | Full Time | Part Time | Volunteers | Contributed |
| JEFFERSON | Umbrella | 0 | | | |
| JENNINGS | 501 C3-Multi County | | | Bartholomew | 7,720 |
| JOHNSON | Court | 1 | 2 | 43 | 5,232 |
| KNOX | Court | 0 | 1 | 16 | · |
| KOSCIUSKO | 501 C3 | 2 | - | 48 | |
| LAGRANGE | 501 C3-Multi County | _ | | e DeKalb | 0,000 |
| LAKE | Court | 16 | 1 | | 16,154 |
| LAPORTE | 501 C3-Multi County | 3 | | | |
| LAWRENCE | Court | 1 | 1 | 20 | , |
| MADISON | 501 C3-Multi County | | See | Hancock | |
| MARION | 501 C3 | 27 | 0 | 380 | 100,542 |
| MARSHALL | 501 C3 | 0 | 2 | | , |
| MARTIN | No Program | 0 | 0 | 0 | 0 |
| MIAMI | Court | 2 | 0 | 33 | 6,690 |
| MONROE | Umbrella | 4 | 4 | 84 | 1,938 |
| MONTGOMERY | Umbrella | 1 | 3 | 42 | 6,054 |
| MORGAN | Court | 1 | 1 | 29 | 2,860 |
| NEWTON | No Program | 0 | 0 | 0 | 0 |
| NOBLE | 501 C3-Multi County | | Se | e DeKalb | |
| OHIO | Court | | See | Dearborn | |
| ORANGE | No Program | 0 | 0 | 0 | 0 |
| OWEN | Court | 0 | 2 | 13 | 3,852 |
| PARKE | Court | 0 | 1 | 15 | 342 |
| PERRY | Court | 1 | 1 | 6 | 551 |
| PIKE | Pending Program | 0 | 0 | 0 | 0 |
| PORTER | Umbrella | 3 | 4 | 21 | 4,778 |
| POSEY | No Program | 0 | 0 | 0 | 0 |
| PULASKI | 501 C3-Multi County | 0 | 1 | 16 | 2,442 |
| PUTNAM | Umbrella | 1 | 0 | 28 | 5,580 |
| RANDOLPH | Court | 0 | 2 | 10 | 1,380 |
| RIPLEY | Umbrella | See Je | efferson | 7 | 492 |
| RUSH | Pending Program | 0 | 0 | 0 | 0 |
| ST. JOSEPH | 501 C3 | 5 | 1 | 78 | 17,736 |
| SCOTT | Umbrella | 1 | 0 | 10 | 1,422 |
| SHELBY | 501 C3 | 1 | 0 | 22 | 5,070 |
| SPENCER | No Program | 0 | 0 | 0 | 0 |
| STARKE | Court | 0 | 2 | 19 | 4,386 |
| STEUBEN | 501 C3-Multi County | | Sec | e DeKalb | |
| SULLIVAN | No Program | 0 | 0 | 0 | 0 |
| SWITZERLAND | Court | 0 | 1 | 1 | 1,170 |
| TIPPECANOE | Court | 1 | 6 | 119 | 21,814 |
| TIPTON | No Program | 0 | 0 | 0 | 0 |

| | | Number of Staff | | | Advocacy | |
|-------------|-----------------|-----------------|-----------|------------|-------------|--|
| | | | | Number of | Hours | |
| County | Type of Program | Full Time | Part Time | Volunteers | Contributed | |
| UNION | Court | 0 | 2 | 4 | 1,578 | |
| VANDERBURGH | 501 C3 | 5 | 2 | 112 | 13,389 | |
| VERMILLION | No Program | 0 | 0 | 0 | 0 | |
| VIGO | Court | 3 | 2 | 95 | 23,412 | |
| WABASH | Umbrella | 1 | 1 | 24 | 1,416 | |
| WARREN | No Program | 0 | 0 | 0 | 0 | |
| WARRICK | Court | 0 | 1 | 19 | 1,808 | |
| WASHINGTON | Umbrella | 0 | 3 | 8 | 2,252 | |
| WAYNE | Court | 1 | 1 | 16 | 1,993 | |
| WELLS | No Program | 0 | 0 | 0 | 0 | |
| WHITE | No Program | 0 | 0 | 0 | 0 | |
| WHITLEY | 501 C3 | See DeKalb | | | | |
| Total | | 113 | 98 | 2,498 | 422,841 | |

2008 GAL/CASA Case Statistics

| | | New JC Serv | ved in 2008 | | New JT Served in 2008 | | T-1-1 10 | Tetal IT |
|-------------|------------|-------------|-------------|-----------|-----------------------|----------|-----------------------|--------------------|
| | | | | | | | Total JC Remaining | Total JT Remaining |
| | JC | | | JT | | | on Wait | on Wait |
| | Carried | | | Carried | | | List at the | List at the |
| | Over from | Ву | | Over from | Ву | | End of the | End of the |
| County | '07 | Volunteers | By Staff | '07 | Volunteers | By Staff | Year | Year |
| ADAMS | No Program | 0 | 0 | 0 | 0 | 0 | 0 | 0 |
| ALLEN | 438 | 163 | 111 | 29 | 12 | 13 | 0 | 0 |
| BARTHOLOMEW | 125 | 76 | 1 | 0 | 0 | 0 | 0 | 0 |
| BENTON | No Program | 0 | 0 | 0 | 0 | 0 | 0 | 0 |
| BLACKFORD | No Program | 0 | 0 | 0 | 0 | 0 | 0 | - |
| BOONE | 113 | 48 | 40 | 0 | 6 | 3 | 40 | 0 |
| BROWN | 15 | 19 | 0 | 3 | 0 | 0 | 0 | - |
| CARROLL | No Program | 0 | 0 | 0 | 0 | 0 | 0 | 0 |
| CASS | 11 | 21 | 7 | 0 | 4 | 3 | 6 | 0 |
| CLARK | 18 | 17 | 1 | 6 | 6 | 0 | 0 | 0 |
| CLAY | 1 | 12 | 2 | 0 | 0 | 0 | 0 | 0 |
| CLINTON | No Program | 0 | 0 | 0 | 0 | 0 | 0 | 0 |
| CRAWFORD | No Program | 0 | 0 | 0 | 0 | 0 | 0 | 0 |
| DAVIESS | No Program | 0 | 0 | 0 | 0 | 0 | 0 | 0 |
| DEARBORN | 15 | 21 | 1 | 0 | 7 | 1 | 75 | 7 |
| DECATUR | 31 | 32 | 0 | 0 | 0 | 0 | 19 | 0 |
| DEKALB | 1 | 0 | 0 | 1 | 0 | 0 | 0 | 0 |
| DELAWARE | 73 | 17 | 10 | 22 | 40 | 7 | 189 | 12 |
| DUBOIS | 23 | 26 | 2 | 5 | 4 | 0 | 0 | 0 |
| ELKHART | 122 | 40 | 5 | 17 | 37 | 47 | 243 | 0 |
| FAYETTE | 0 | 8 | 7 | 3 | 0 | 4 | 37 | 0 |
| FLOYD | 10 | 38 | 0 | 2 | 6 | 0 | 4 | 0 |
| FOUNTAIN | No Program | 0 | 0 | 0 | 0 | 0 | 0 | 0 |
| FRANKLIN | No Program | 0 | 0 | 0 | 0 | 0 | 0 | 0 |
| FULTON | 36 | 22 | 0 | 7 | 1 | 0 | 0 | 0 |
| GIBSON | 70 | 30 | 14 | 5 | 15 | 7 | 52 | 0 |
| GRANT | 39 | 0 | 0 | 6 | 8 | 0 | 106 | 0 |
| GREENE | 53 | 24 | 5 | 0 | 4 | 4 | 7 | 0 |
| HAMILTON | 109 | 18 | 58 | 4 | 0 | 0 | 0 | 0 |
| HANCOCK | 38 | 55 | 0 | 7 | 8 | 0 | 2 | 0 |
| HARRISON | 68 | 32 | 0 | 0 | 7 | 0 | 0 | 0 |
| HENDRICKS | No Program | 0 | 0 | 0 | 0 | 0 | 0 | 0 |
| HENRY | 49 | 29 | 0 | 0 | 8 | 1 | 36 | 0 |
| HOWARD | 78 | 11 | 9 | 2 | 9 | 17 | 51 | 0 |
| HUNTINGTON | No Program | 0 | 0 | 0 | 0 | 0 | 0 | 0 |

| | | New JC Ser | ved in 2008 | | New JT Served in 2008 | | Total JC | Total JT |
|------------|---------------|---------------|-------------|------------|-----------------------|----------|-------------------------|------------------------|
| | JC | | | | | | Remaining | Remaining |
| | Carried | D., | | JT Carried | | | on Wait List at the End | on Wait List |
| County | Over from '07 | By Volunteers | By Staff | Over from | By Volunteers | By Staff | of the Year | at the End of the Year |
| JACKSON | 59 | 27 | 4 | | 9 | 0 | 45 | 0 |
| JASPER | No Program | 0 | 0 | | 0 | 0 | 0 | 0 |
| JAY | No Program | 0 | 0 | _ | - | 0 | 0 | 0 |
| JEFFERSON | 38 | 36 | 0 | 8 | 0 | 0 | 6 | 0 |
| JENNINGS | 60 | 15 | 1 | | 0 | 0 | 47 | 0 |
| JOHNSON | 49 | 64 | 7 | 35 | 19 | 4 | 0 | 0 |
| KNOX | 16 | 33 | 2 | 0 | 0 | 0 | 139 | 0 |
| KOSCIUSKO | 41 | 58 | 0 | 6 | 10 | 0 | 4 | 0 |
| LAGRANGE | 6 | 6 | 3 | 0 | 2 | 0 | 2 | 0 |
| LAKE | 1,903 | 925 | 925 | 155 | 468 | 468 | 0 | 0 |
| LAPORTE | 59 | 43 | 1 | 1 | 2 | 0 | 13 | 0 |
| LAWRENCE | 35 | 9 | 7 | 3 | 6 | 13 | 14 | 0 |
| MADISON | 47 | 1 | 1 | 26 | 17 | 7 | 237 | 8 |
| MARION | 1,408 | 1,402 | 776 | 296 | 223 | 104 | 1,346 | 0 |
| MARSHALL | 32 | 11 | 0 | 0 | 0 | 0 | 0 | 0 |
| MARTIN | No Program | 0 | 0 | 0 | 0 | 0 | 0 | 0 |
| MIAMI | 39 | 39 | 2 | 0 | 6 | 0 | 12 | 0 |
| MONROE | 101 | 31 | 0 | 15 | 21 | 0 | 25 | 0 |
| MONTGOMERY | 67 | 49 | 1 | 11 | 31 | 2 | 26 | 0 |
| MORGAN | 46 | 22 | 0 | 0 | 9 | 0 | 12 | 0 |
| NEWTON | No Program | 0 | 0 | 0 | 0 | 0 | 0 | 0 |
| NOBLE | 47 | 20 | 38 | 3 | 4 | 1 | 19 | 0 |
| OHIO | 1 | 1 | 5 | 0 | 1 | 0 | 4 | 2 |
| ORANGE | No Program | 0 | 0 | 0 | 0 | 0 | 0 | 0 |
| OWEN | 50 | 29 | 0 | 8 | 7 | 0 | 14 | 0 |
| PARKE | 3 | 11 | 0 | 1 | 1 | 0 | 0 | 0 |
| PERRY | 5 | 6 | 10 | 0 | 3 | 8 | 0 | 0 |
| PIKE | No Program | 0 | 0 | 0 | 0 | 0 | 0 | 0 |
| PORTER | 301 | 63 | 1 | 15 | 25 | 8 | 0 | 0 |
| POSEY | No Program | 0 | 0 | 0 | 0 | 0 | 0 | 0 |
| PULASKI | 23 | 13 | 7 | 4 | 9 | 1 | 0 | 0 |
| PUTNAM | 26 | 30 | 0 | 0 | 1 | 6 | 9 | 0 |
| RANDOLPH | 4 | 9 | 28 | | 0 | 0 | 18 | 0 |
| RIPLEY | 2 | 8 | 0 | 0 | 0 | 0 | 60 | 0 |
| RUSH | No Program | 0 | 0 | | 0 | 0 | 0 | 0 |
| ST. JOSEPH | 164 | 13 | 0 | | 0 | 0 | 646 | 0 |
| SCOTT | 1 | 30 | 0 | 0 | 3 | 0 | 35 | 0 |

| | | New JC Served in 2008 New JT Served in 200 | | ved in 2008 | | | | |
|-------------|--------------|--|--------------|-------------|------------|--------------|-------------|----------------------------------|
| | | New 30 Ger | Veu III 2000 | JT | New 01 Ger | 764 III 2000 | Total JC | Total JT Remaining on Wait |
| | JC | | | Carried | | | List at the | List at the |
| 01 | Carried Over | By | D. Ctaff | Over from | By | D 01:11 | | End of the |
| County | from '07 | Volunteers | By Staff | '07 | Volunteers | By Staff | Year | Year |
| SHELBY | 144 | 40 | 0 | 5 | 0 | 0 | 25 | 0 |
| SPENCER | No Program | 0 | 0 | 0 | 0 | 0 | | 0 |
| STARKE | 67 | 41 | 0 | 8 | 1 | 0 | 0 | 0 |
| STEUBEN | 42 | 37 | 3 | 7 | 11 | 0 | 5 | 1 |
| SULLIVAN | No Program | 0 | 0 | 0 | 0 | 0 | 0 | 0 |
| SWITZERLAND | 24 | 3 | 21 | 0 | 1 | 1 | 0 | 0 |
| TIPPECANOE | 207 | 171 | 181 | 0 | 53 | 1 | 91 | 0 |
| TIPTON | No Program | 0 | 0 | 0 | 0 | 0 | 0 | 0 |
| UNION | 0 | 13 | 11 | 0 | 3 | 1 | 0 | 1 |
| VANDERBURGH | 293 | 49 | 3 | 92 | 53 | 8 | 279 | 18 |
| VERMILLION | No Program | 0 | 0 | 0 | 0 | 0 | 0 | 0 |
| VIGO | 130 | 102 | 0 | 11 | 38 | 1 | 26 | 0 |
| WABASH | 31 | 16 | 0 | 3 | 14 | 0 | 13 | 0 |
| WARREN | No Program | 0 | 0 | 0 | 0 | 0 | 0 | 0 |
| WARRICK | 30 | 59 | 40 | 0 | 0 | 0 | 8 | 0 |
| WASHINGTON | 20 | 10 | 0 | 1 | 11 | 0 | 0 | 0 |
| WAYNE | 95 | 28 | 42 | 0 | 10 | 13 | 43 | 0 |
| WELLS | No Program | 0 | 0 | 0 | 0 | 0 | 0 | 0 |
| WHITE | No Program | 0 | 0 | 0 | 0 | 0 | 0 | 0 |
| WHITLEY | 15 | 12 | 0 | 3 | 3 | 0 | 0 | 0 |
| Total | 7,267 | 4,344 | 2,393 | 886 | 1,257 | 754 | 4,090 | 49 |

REPORT ON INDIANA'S FAMILY COURT PROJECTS

In 1999 the Indiana Supreme Court and the Indiana Legislature partnered to create the Indiana Family Court Project to develop model family courts throughout the state. The core component of the Family Court Project is iudicial coordination of multiple cases involving the same family. This coordination avoids inconsistent orders for families and promotes more informed decision-making. The projects also encourage a problemsolving approach in family law matters and promote affordable alternative dispute resolution.

In each family court project, the local judiciary and community work collaboratively to develop programs particularized to local needs. Four Family Court Rules address Judicial Notice, jurisdiction, and confidentiality issues to promote information sharing on troubled

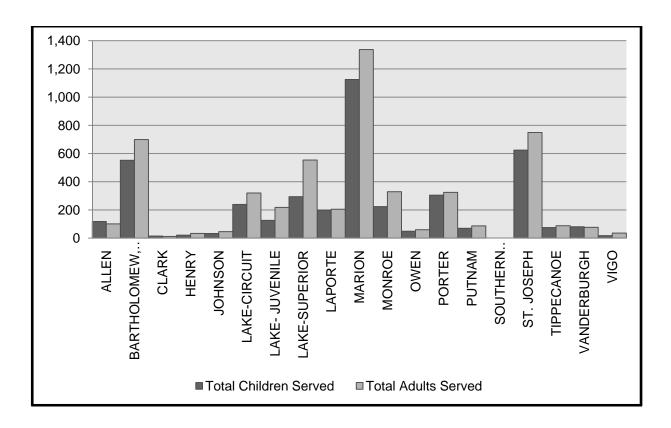
families. The Supreme Court established these rules for the exclusive use of the family court projects.

Every two years the Supreme Court selects new counties to join the Indiana Family Court project. Currently 22 counties participate in 17 single and regional family court projects. In 2008, these projects served 4,168 children and 5.277 adults through various programming, including coordination of multiple cases, case management, service referral, affordable dispute resolution, and assistance for families without attorneys. Many of the families were involved in several court cases involving multiple issues such as divorce and child custody, establishment of paternity, juvenile delinquency, Child in Need of Services (CHINS), and various criminal matters.

FAMILY COURT PROJECTS

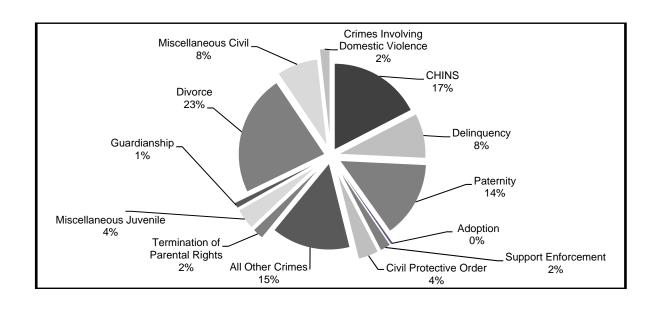
Children and Adults Served by County

| Program Name | Total Children Served | Total Adults Served |
|---------------------------------------|------------------------------|----------------------------|
| ALLEN | 118 | 101 |
| BARTHOLOMEW, BROWN, JACKSON, LAWRENCE | 552 | 699 |
| CLARK | 15 | 12 |
| HENRY | 21 | 34 |
| JOHNSON | 33 | 46 |
| LAKE-CIRCUIT | 239 | 320 |
| LAKE- JUVENILE | 126 | 218 |
| LAKE-SUPERIOR | 294 | 554 |
| LAPORTE | 199 | 205 |
| MARION | 1,125 | 1,337 |
| MONROE | 224 | 329 |
| OWEN | 49 | 60 |
| PORTER | 305 | 325 |
| PUTNAM | 70 | 87 |
| SOUTHERN COUNTIES JOINT PROJECT | 0 | 0 |
| ST. JOSEPH | 624 | 749 |
| TIPPECANOE | 75 | 88 |
| VANDERBURGH | 81 | 77 |
| VIGO | 18 | 36 |
| Total | 4,168 | 5,277 |



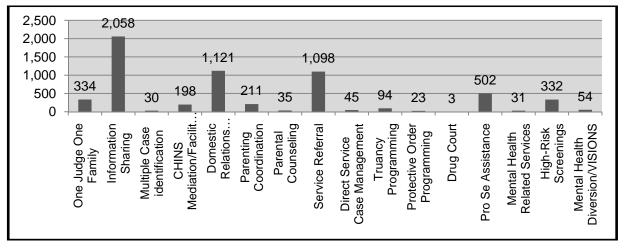
Case Types Involved in Family Court Proceedings

| | CHINS | Delinquency | Paternity | Adoption | Support Enforcement | Civil Protective Order | All Other Crimes | Termination of Parental Rights | Miscellaneous Juvenile | Guardianship | Divorce | Miscellaneous Civil | Crimes Involving Domestic Violence |
|--|-------|-------------|-----------|----------|---------------------|------------------------|------------------|-----------------------------------|---------------------------|--------------|---------|---------------------|---------------------------------------|
| ALLEN | 32 | 15 | 35 | 1 | 20 | 2 | 0 | 15 | 2 | 0 | 19 | 0 | 5 |
| BARTHOLOMEW, BROWN, JACKSON, LAWRENCE | 74 | 0 | 36 | 0 | 0 | 0 | 0 | 2 | 26 | 0 | 243 | 0 | 0 |
| CLARK | 6 | 0 | 0 | 0 | 0 | 0 | 0 | 0 | 0 | 0 | 2 | 0 | 0 |
| HENRY | 17 | 3 | 10 | 0 | 11 | 0 | 20 | 0 | 3 | 1 | 3 | 1 | 0 |
| JOHNSON | 23 | 4 | 8 | 1 | 4 | 16 | 20 | 9 | 0 | 3 | 8 | 0 | 0 |
| LAKE-CIRCUIT | 0 | 0 | 0 | 0 | 2 | 74 | 71 | 0 | 0 | 4 | 20 | 201 | 6 |
| LAKE- JUVENILE | 0 | 0 | 109 | 0 | 0 | 0 | 0 | 0 | 0 | 0 | 0 | 0 | 0 |
| LAKE-SUPERIOR | 23 | 0 | 0 | 0 | 0 | 0 | 0 | 0 | 0 | 0 | 230 | 0 | 0 |
| LAPORTE | 184 | 292 | 50 | 11 | 34 | 16 | 230 | 35 | 147 | 16 | 27 | 5 | 5 |
| MARION | 277 | 5 | 233 | 0 | 0 | 38 | 3 | 1 | 2 | 7 | 102 | 0 | 0 |
| MONROE | 3 | 0 | 48 | 2 | 0 | 0 | 0 | 3 | 0 | 2 | 106 | 0 | 0 |
| OWEN | 0 | 0 | 7 | 0 | 0 | 0 | 0 | 0 | 0 | 0 | 22 | 1 | 0 |
| PORTER | 183 | 86 | 44 | 3 | 0 | 17 | 299 | 34 | 0 | 3 | 25 | 0 | 31 |
| PUTNAM | 1 | 0 | 4 | 0 | 0 | 0 | 0 | 0 | 0 | 1 | 36 | 0 | 0 |
| SOUTHERN COUNTIES JOINT PROJECT | NR | NR | NR | NR | NR | NR | NR | NR | NR | NR | NR | NR | NR |
| ST. JOSEPH | 13 | 6 | 92 | 0 | 3 | 21 | 46 | 0 | 3 | 7 | 229 | 24 | 17 |
| TIPPECANOE | 3 | 3 | 19 | 0 | 1 | 1 | 46 | 0 | 8 | 3 | 14 | 145 | 25 |
| VANDERBURGH | 0 | 0 | 0 | 0 | 18 | 0 | 0 | 0 | 0 | 2 | 41 | 2 | 0 |
| VIGO | 23 | 0 | 18 | 0 | 0 | 0 | 0 | 0 | 0 | 0 | 0 | 0 | 0 |
| Total | 862 | 414 | 713 | 18 | 93 | 185 | 735 | 99 | 191 | 49 | 1,127 | 379 | 89 |



Family Court Program Types

| | One Judge One Family | Information Sharing | Multiple Case identification | CHINS Mediation/Facilitation | Domestic Relations Mediation/Facilitation | Parenting Coordination | Parental Counseling | Service Referral | Direct Service Case Management | Truancy Programming | Protective Order Programming | Drug Court | Pro Se Assistance | Mental Health Related Services | High-Risk Screenings | Mental Health Diversion/VISIONS |
|--|-------------------------|---------------------|------------------------------|---------------------------------|--|---------------------------|---------------------|------------------|-----------------------------------|------------------------|------------------------------|------------|-------------------|-----------------------------------|-------------------------|------------------------------------|
| ALLEN | 0 | 59 | 0 | 0 | 0 | 0 | 0 | 52 | 0 | 0 | 0 | 0 | 7 | 0 | 0 | 0 |
| BARTHOLOMEW, BROWN, JACKSON, LAWRENCE | 0 | 0 | 0 | 76 | 279 | 0 | 0 | 99 | 0 | 26 | 0 | 0 | 0 | 0 | 0 | 0 |
| CLARK | 4 | 2 | 0 | 0 | 14 | 0 | 0 | 6 | 6 | 0 | 0 | 0 | 0 | 6 | 0 | 0 |
| HENRY | 13 | 0 | 0 | 0 | 7 | 0 | 0 | 9 | 13 | 0 | 0 | 0 | 0 | 0 | 0 | 0 |
| JOHNSON | 53 | 0 | 0 | 0 | 0 | 0 | 0 | 0 | 0 | 0 | 0 | 0 | 0 | 0 | 0 | 0 |
| LAKE-CIRCUIT | 0 | 1,174 | 0 | 0 | 130 | 0 | 34 | 109 | 0 | 0 | 0 | 0 | 155 | 21 | 0 | 0 |
| LAKE-JUVENILE | 0 | 0 | 0 | 0 | 109 | 0 | 1 | 0 | 0 | 0 | 0 | 0 | 0 | 0 | 0 | 0 |
| LAKE-SUPERIOR | 0 | 277 | 2 | 2 | 17 | 1 | 0 | 0 | 0 | 0 | 0 | 0 | 277 | 0 | 0 | 0 |
| LAPORTE | 6 | 372 | 0 | 23 | 0 | 0 | 0 | 0 | 0 | 0 | 0 | 0 | 0 | 0 | 0 | 0 |
| MARION | 184 | 13 | 0 | 0 | 216 | 206 | 0 | 142 | 0 | 0 | 0 | 0 | 0 | 0 | 0 | 0 |
| MONROE | 2 | 0 | 0 | 0 | 154 | 0 | 0 | 0 | 6 | 0 | 0 | 0 | 0 | 0 | 0 | 0 |
| OWEN | 30 | 0 | 0 | 0 | 30 | 0 | 0 | 0 | 0 | 0 | 0 | 0 | 0 | 0 | 0 | 0 |
| PORTER | 0 | 141 | 0 | 96 | 64 | 0 | 0 | 366 | 0 | 68 | 0 | 3 | 0 | 0 | 0 | 54 |
| PUTNAM | 42 | 0 | 0 | 1 | 22 | 0 | 0 | 0 | 0 | 0 | 23 | 0 | 0 | 0 | 0 | 0 |
| SOUTHERN COUNTIES JOINT PROJECT | NR | NR | NR | NR | NR | NR | NR | NR | NR | NR | NR | NR | NR | NR | NR | NR |
| ST. JOSEPH | 0 | 14 | 0 | 0 | 0 | 0 | 0 | 295 | 20 | 0 | 0 | 0 | 0 | 0 | 332 | 0 |
| TIPPECANOE | 0 | 0 | 30 | 0 | 56 | 4 | 0 | 0 | 0 | 0 | 0 | 0 | 0 | 0 | 0 | 0 |
| VANDERBURGH | 0 | 6 | 0 | 0 | 5 | 0 | 0 | 20 | 0 | 0 | 0 | 0 | 63 | 4 | 0 | 0 |
| VIGO | 0 | 0 | 0 | 0 | 18 | 0 | 0 | 0 | 0 | 0 | 0 | 0 | 0 | 0 | 0 | 0 |
| Total | 334 | 2,058 | 30 | 198 | 1,121 | 211 | 35 | 1,098 | 45 | 94 | 23 | 3 | 502 | 31 | 332 | 54 |



CASES REFERRED TO ALTERNATIVE DISPUTE RESOLUTION (ADR)

The Division tracks and reports the number of cases that are referred to Alternative Dispute Resolution, specifically civil claims, small claims and Domestic Relations cases. Several counties have approved ADR programs, as described earlier in the report.


As defined by ADR 1.1, recognized alternative dispute resolution methods include arbitration, mediation, conciliation, facilitation, mini-trials, summary jury trials, private judges and judging, convening or conflict assessment, neutral evaluation and fact-finding, multi-door case allocations, and negotiated rulemaking. A court may order any covered case to proceed with a form of ADR prior to conducting further court proceedings.

| | 1999 | 2000 | 2001 | 2002 | 2003 | 2004 | 2005 | 2006 | 2007 | 2008 |
|---------------------|-------|-------|-------|-------|-------|-------|-------|-------|-------|-------|
| Domestic Relations | 1,372 | 1,386 | 1,349 | 896 | 1,626 | 1,583 | 1,912 | 1,532 | 1,660 | 1,838 |
| Civil Plenary | 1,477 | 1,513 | 1,380 | 1,003 | 1,540 | 943 | 842 | 1,176 | 1,253 | 1,170 |
| Civil Tort | 2,528 | 2,732 | 2,987 | 1,954 | 2,290 | 2,192 | 1,942 | 2,041 | 1,938 | 2,024 |
| Small Claims | | | | 533 | 149 | 768 | 988 | 487 | 138 | 78 |
| Other | 672 | 492 | 349 | 302 | 568 | 396 | 715 | 1,006 | 859 | 1,148 |
| Total ADR Referrals | 6,049 | 6,123 | 6,065 | 4,688 | 6,173 | 5,882 | 6,399 | 6,242 | 5,848 | 6,258 |

REPORT ON LOCAL ADR PLANS

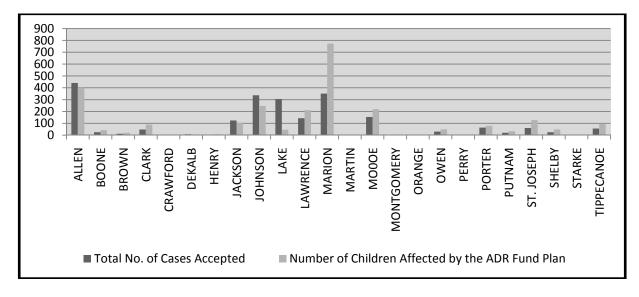
Total Number of Cases Accepted by Category

| County | Dissolutions w/children | Dissolutions w/o children | Legal Separations w/children | Paternity | Total No. of Cases Accepted |
|------------|-------------------------|------------------------------|------------------------------------|-----------|-----------------------------------|
| ALLEN | 295 | 89 | 0 | 57 | 441 |
| BOONE | 12 | 0 | 0 | 13 | 25 |
| BROWN | 10 | 2 | 0 | 0 | 12 |
| CLARK | 48 | 0 | 0 | 0 | 48 |
| CRAWFORD | | | | | 0 |
| DEKALB | 5 | 0 | 0 | 3 | 8 |
| HENRY | 2 | 1 | 0 | 2 | 5 |
| JACKSON | 55 | 69 | 0 | 0 | 124 |
| JOHNSON | 154 | 174 | 0 | 9 | 337 |
| LAKE | 156 | 38 | 2 | 109 | 305 |
| LAWRENCE | 91 | 22 | 0 | 30 | 143 |
| MARION | 202 | 42 | 0 | 107 | 351 |
| MARTIN | | | | | 0 |
| MONROE | 100 | 6 | 0 | 48 | 154 |
| MONTGOMERY | 0 | 0 | 0 | 4 | 4 |
| ORGANGE | | | | | 0 |
| OWEN | 20 | 2 | 1 | 7 | 30 |
| PERRY | 0 | 0 | 0 | 0 | 0 |
| PORTER | 3 | 0 | 0 | 61 | 64 |
| PUTNAM | 18 | 0 | 0 | 2 | 20 |
| ST. JOSEPH | 52 | 0 | 0 | 9 | 61 |
| SHELBY | 11 | 2 | 0 | 12 | 25 |
| STARKE | 0 | 0 | 0 | 0 | 0 |
| TIPPECANOE | 34 | 1 | 0 | 21 | 56 |
| Total | 1,268 | 448 | 3 | 494 | 2,213 |



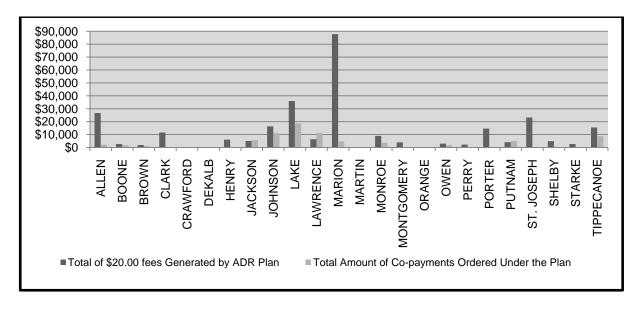
Cases Accepted and Children Affected

| County | Total Number of Cases Accepted | Number of Children Affected by the ADR Fund Plan |
|------------|--------------------------------|--|
| ALLEN | Accepted 441 | 400 |
| BOONE | 25 | 42 |
| BROWN | 12 | 20 |
| CLARK | 48 | 90 |
| CRAWFORD | NR | NR |
| DEKALB | 8 | NR |
| HENRY | 5 | 8 |
| JACKSON | 124 | 105 |
| JOHNSON | 337 | 247 |
| LAKE | 305 | 46 |
| LAWRENCE | 143 | 211 |
| MARION | 351 | 773 |
| MARTIN | NR | NR |
| MONROE | 154 | 219 |
| MONTGOMERY | 4 | 5 |
| ORANGE | NR | NR |
| OWEN | 30 | 49 |
| PERRY | 0 | 0 |
| PORTER | 64 | 78 |
| PUTNAM | 20 | 33 |
| ST. JOSEPH | 61 | 127 |
| SHELBY | 25 | 48 |
| STARKE | 0 | 0 |
| TIPPECANOE | 56 | 97 |
| Total | 2,213 | 2,958 |



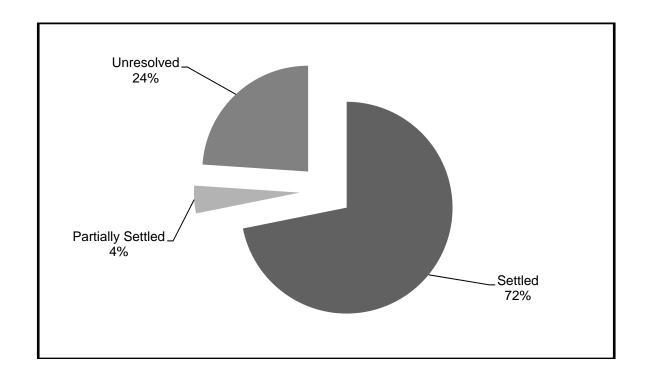
Total \$20 Fees Generated and Co-Payments Ordered

| County | Total of \$20.00 fees Generated by ADR Plan | Total Amount of Co-payments Ordered Under the Plan: |
|------------|---|---|
| ALLEN | \$26,707 | \$2,125 |
| BOONE | \$2,705 | \$1,675 |
| BROWN | \$1,900 | \$975 |
| CLARK | \$11,563 | \$0 |
| CRAWFORD | \$0 | \$0 |
| DEKALB | \$0 | \$0 |
| HENRY | \$6,030 | \$0 |
| JACKSON | \$4,980 | \$5,730 |
| JOHNSON | \$16,340 | \$11,066 |
| LAKE | \$35,970 | \$18,542 |
| LAWRENCE | \$6,340 | \$11,245 |
| MARION | \$87,746 | \$4,610 |
| MARTIN | \$0 | \$0 |
| MONROE | \$8,960 | \$3,455 |
| MONTGOMERY | \$3,940 | \$0 |
| ORANGE | \$0 | \$0 |
| OWEN | \$2,940 | \$1,707 |
| PERRY | \$2,240 | \$0 |
| PORTER | \$14,580 | \$0 |
| PUTNAM | \$4,060 | \$4,999 |
| ST. JOSEPH | \$23,244 | \$274 |
| SHELBY | \$4,897 | \$0 |
| STARKE | \$2,660 | \$0 |
| TIPPECANOE | \$15,500 | \$8,702 |
| Total | \$283,302 | \$75,104 |



Statewide Total Case Outcomes

| Settled | Partially Settled | Unresolved | Total |
|---------|-------------------|------------|-------|
| 1,651 | 97 | 550 | 2,298 |



2008 SENIOR JUDGE PROGRAM

Trial Court Senior Judges

| Number of Trial Court Judges Receiving Benefits | 81 |
|--|-------------|
| Per Judge Benefits Cost | \$10,222 |
| Total Trial Court Senior Judge Benefits Cost | \$827,982 |
| | |
| Days of Service by Senior Judges in Trial Courts | 3251 |
| Per Diem: \$100 X 2,344 | \$234,400 |
| Per Diem: \$150 X 890 | \$133,500 |
| Per Diem: \$175 X 17 | \$2,975 |
| Total Per Diem Paid | \$370,875 |
| Total Cost for Trial Court Senior Judges | \$1,198,857 |

Court of Appeals Senior Judges

| Number of Appellate Court Senior Judges Receiving Benefits | 6 |
|--|-----------|
| Per Judge Benefits Cost | \$10,222 |
| Total Appellate Court Senior Judge Benefits Cost | \$61,332 |
| | |
| Days of Service by Appellate Court Senior Judges | 385 |
| Per Diem: \$100 X 180 | \$18,000 |
| Per Diem: \$150 X 152 | \$22,800 |
| Per Diem: \$175 X 45 | \$7,875 |
| Per Diem: \$ 0 X 8 | \$0 |
| Total Per Diem Paid | \$48,675 |
| Total Cost for Appellate Court Senior Judges | \$110,007 |

| Additional cost unaccounted for elsewhere - travel reimbursements \$106 |
|---|
|---|

Total Cost of Senior Judge Program \$1,415,743

Additional Information Regarding Senior Judge Service in Trial Courts

| Senior Judge Days Served | 3,636 |
|---|-----------|
| Hours Per Day | 7.5 |
| Total Hours Served by Senior Judges | 27270 |
| Weighted Caseload Case-Related Hours Available Per Judicial Officer | 1344 |
| Senior Judge Time Equivalent to Judicial Officers | 20.290179 |
| Cost of Trial Court Senior Judge Performing Work Equivalent to | |
| One Regular Judicial Officer: \$1,198,857 / 20.290179 | \$59,086 |
| Cost of Minimal Trial Court Senior Judge Service: Benefits plus 30 days | \$13,222 |

Please see the narrative in the Court Services section for an explanation of this program.

SENIOR JUDGE COMPARISON TABLE

| Trial Court Senior Judges | 2008 | 2007 | 2006 | 2005 | 2004 | 2003 | 2002 | 2001 |
|---|-------------|-------------|-----------|-----------|-----------|-------------|-----------|-----------|
| Number of Trial Court Judges Receiving Benefits | 81 | 80 | 77 | 84 | 77 | 81 | 69 | 65 |
| Per Judge Benefits Cost | \$10,222 | \$10,379 | \$9,932 | \$9,526 | \$9,719 | \$9,654 | \$9,400 | \$9,008 |
| Total Trial Court Senior Judge Benefits Cost | \$827,982 | \$830,351 | \$764,764 | \$800,184 | \$748,363 | \$781,974 | \$648,600 | \$585,530 |
| Days of Service by Senior Judges in Trial Courts | 3,251 | 3,462 | \$3,291 | 3401 | 3788 | 5014 | 3935 | 3970 |
| Per Diem: \$50 | | \$78,850 | \$114,350 | \$123,700 | \$136,000 | \$237,600 | \$196,750 | \$198,500 |
| Per Diem: \$75 | | | \$69,900 | \$67,425 | \$80,100 | \$19,650 | | |
| Per Diem: \$100 | \$234,400 | \$101,600 | | \$2,800 | | | | |
| Per Diem: \$125 | | \$104,500 | \$9,500 | | | | | |
| Per Diem: \$150 | \$133,500 | \$4,950 | | | | | | |
| Per Diem: \$175 | \$2,975 | | | | | | | |
| Total Per Diem Paid | \$370,875 | \$289,900 | \$193,450 | \$193,925 | \$216,100 | \$257,250 | \$196,750 | \$198,500 |
| Total Cost for Trial Court Senior Judges | \$1,198,857 | \$1,120,251 | \$958,214 | \$994,109 | \$964,463 | \$1,039,224 | \$845,350 | \$784,030 |

| Court of Appeals Senior Judges | 2008 | 2007 | 2006 | 2005 | 2004 | 2003 | 2002 | 2001 |
|---|-------------|-------------|-------------|-------------|-------------|-------------|-----------|-----------|
| Number of Appellate Court Senior Judges Receiving Benefits | 6 | 4 | 5 | 6 | 6 | 5 | 5 | 6 |
| Per Judge Benefits Cost | \$10,222 | \$10,379 | \$9,932 | \$9,526 | \$9,719 | \$9,654 | \$9,400 | \$9,008 |
| Total Appellate Court Senior Judge Benefits Cost | \$61,332 | \$41,518 | \$49,660 | \$57,156 | \$58,314 | \$48,270 | \$47,000 | \$54,049 |
| Days of Service by Appellate Court Senior Judges | 385 | 343 | 256 | 340 | 305 | 318 | 249 | 278 |
| Per Diem: \$50 | | \$5,350 | \$6,700 | \$9,000 | \$8,600 | \$14,950 | \$12,450 | \$13,900 |
| Per Diem: \$75 | | | \$8,700 | \$9,000 | \$9,975 | \$1,425 | | |
| Per Diem: \$100 | \$18,000 | \$9,400 | | \$4,000 | | | | |
| Per Diem: \$125 | | \$12,500 | \$750 | | | | | |
| Per Diem: \$150 | \$22,800 | \$6,300 | | | | | | |
| Per Diem: \$175 | \$7,875 | | | | | | | |
| Per Diem: -0- | 0 | | | | | | | |
| Total Per Diem Paid | \$48,675 | \$33,550 | \$16,150 | \$22,000 | \$18,575 | \$16,375 | \$12,450 | \$13,900 |
| Total Cost for Appellate Court Senior Judges | \$110,007 | \$75,068 | \$65,810 | \$79,156 | \$76,889 | \$64,645 | \$59,450 | \$67,949 |
| Additional cost unaccounted for elsewhere - travel reimbursements | \$106,879 | | | | | | | |
| Total Cost of Senior Judge Program | \$1,415,743 | \$1,195,319 | \$1,024,024 | \$1,073,265 | \$1,041,352 | \$1,103,869 | \$904,800 | \$851,979 |

Additional Information Regarding Senior Judge Service In Trial Courts

| | 2008 | 2007 | 2006 | 2005 | 2004 | 2003 | 2002 | 2001 |
|---|----------------|---------------|----------|----------|----------|----------|----------|----------|
| Senior Judge Days Served | 3,636 | 3,462 | 3291 | 3401 | 3788 | 5014 | 3935 | 3970 |
| Hours Per Day | 7.5 | 7.5 | 7.5 | 7.5 | 7.5 | 7.5 | 7.5 | 7.5 |
| Total Hours Served by Senior Judges | 27,270 | 25965 | 24683 | 25508 | 28410 | 37605 | 29513 | 29775 |
| Weighted Caseload Case- Related Hours Available Per Judicial Officer | 1344 | 1344 | 1344 | 1344 | 1344 | 1344 | 1344 | 1344 |
| Senior Judge Time Equivalent to Judicial Officers | 20 | 19 | 18 | 19 | 21 | 28 | 22 | 22 |
| Cost of Trial Court Senior Jud | lge Performing | Work Equivale | ent to | | | | | |
| One Regular Judicial Officer: | \$59,085.59 | \$58,961 | \$53,234 | \$52,322 | \$45,927 | \$37,115 | \$38,425 | \$38,726 |
| Cost of Minimal Trial Court Senior Judge Service: Benefits plus 30 days | \$13,222.00 | \$13,379 | \$11,432 | \$11,026 | \$11,219 | \$11,154 | \$10,900 | \$10,508 |

REPORT ON PUBLIC DEFENDER COMMISSION AND FUND

Public Defender Reimbursement to Eligible Counties

Information for Calendar Year 2008

| County | Population Estimates as of July 1, 2008* | NonCapital | Capital | Total Reimbursement |
|------------|--|-------------|-----------|------------------------|
| ADAMS | 33,985 | \$90,981 | | \$90,981 |
| ALLEN | 350,523 | \$1,056,399 | \$12,294 | \$1,068,693 |
| BENTON | 8,769 | \$11,252 | | \$11,252 |
| BLACKFORD | 13,093 | \$28,869 | | \$28,869 |
| CARROLL | 19,864 | \$0 | | \$0 |
| CLARK | 106,673 | \$157,928 | | \$157,928 |
| CRAWFORD | 10,624 | \$0 | | \$0 |
| DECATUR | 24,998 | \$34,997 | | \$34,997 |
| FAYETTE | 24,265 | \$143,602 | | \$143,602 |
| FLOYD | 73,780 | \$152,547 | | \$152,547 |
| FOUNTAIN | 17,041 | \$45,821 | | \$45,821 |
| FULTON | 20,319 | \$58,196 | \$569 | \$58,765 |
| GRANT | 68,609 | \$250,487 | | \$250,487 |
| GREENE | 32,577 | \$98,184 | | \$98,184 |
| HANCOCK | 67,282 | \$108,565 | | \$108,565 |
| HENRY | 47,162 | \$53,829 | | \$53,829 |
| HOWARD | 83,381 | \$435,352 | | \$435,352 |
| JASPER | 32,544 | \$64,885 | | \$64,885 |
| JAY | 21,412 | \$70,792 | | \$70,792 |
| JENNINGS | 28,040 | \$59,323 | | \$59,323 |
| KNOX | 38,057 | \$126,799 | | \$126,799 |
| KOSCIUSKO | 76,275 | \$90,067 | | \$90,067 |
| LAKE | 493,800 | \$1,380,678 | \$64,649 | \$1,445,328 |
| LAPORTE | 110,888 | \$162,023 | | \$162,023 |
| MADISON | 131,501 | \$533,377 | | \$533,377 |
| MARION | 880,380 | \$4,756,806 | \$202,843 | \$4,959,650 |
| MARTIN | 9,969 | \$15,184 | | \$15,184 |
| MIAMI | 36,219 | \$0 | | \$0 |
| MONROE | 128,992 | \$458,246 | | \$458,246 |
| MONTGOMERY | 37,805 | \$100,921 | | \$100,921 |
| NEWTON | 13,933 | \$0 | | \$0 |
| NOBLE | 47,601 | \$112,761 | | \$112,761 |
| OHIO | 5,773 | \$15,252 | | \$15,252 |
| ORANGE | 19,571 | \$55,232 | | \$55,232 |

| County | Population Estimates as of July 1, 2008* | NonCapital | Capital | Total Reimbursement |
|-------------|--|--------------|-----------|------------------------|
| PARKE | 17,152 | \$29,277 | \$95,696 | \$124,974 |
| PERRY | 18,929 | \$69,940 | | \$69,940 |
| PIKE | 12,569 | \$78,761 | | \$78,761 |
| POSEY | 26,079 | \$52,225 | \$13,534 | \$65,760 |
| PULASKI | 13,712 | \$41,300 | | \$41,300 |
| RUSH | 17,297 | \$663,995 | | \$663,995 |
| ST. JOSEPH | 266,680 | \$93,817 | | \$93,817 |
| SCOTT | 23,627 | \$108,583 | | \$108,583 |
| SHELBY | 44,186 | \$31,161 | | \$31,161 |
| SPENCER | 20,111 | \$74,269 | \$17,470 | \$91,739 |
| STEUBEN | 33,368 | \$27,070 | | \$27,070 |
| SULLIVAN | 21,328 | \$53,711 | | \$53,711 |
| SWITZERLAND | 9,696 | \$450,253 | | \$450,253 |
| TIPPECANOE | 164,237 | \$13,721 | | \$13,721 |
| VANDERBURGH | 174,729 | \$705,384 | \$166,815 | \$872,199 |
| VERMILLION | 16,234 | \$24,385 | | \$24,385 |
| VIGO | 105,968 | \$493,242 | \$32,834 | \$526,076 |
| WABASH | 32,706 | \$59,824 | | \$59,824 |
| WARREN | 8,547 | \$5,384 | | \$5,384 |
| WASHINGTON | 27,949 | \$122,465 | | \$122,465 |
| WELLS | 27,964 | \$0 | | \$0 |
| WHITE | 23,800 | \$0 | | \$0 |
| WHITLEY | 32,667 | \$22,838 | | \$22,838 |
| Total | 4,255,240 | \$13,950,962 | \$606,705 | \$14,557,667 |

^{*}Total estimated population for entire state was 6,376,792. Indiana's population figures were provided by the U.S. Census Bureau: http://www.census.gov/population/www/index.html.

INDIANA CLEO REPORT

| | Class of 1999 | Class of 2000 | Class of 2001 | Class of 2002 | Class of 2003 | Class of 2004 | Class of 2005 | Class of 2006 | Class of 2007 | Class of 2008 | Totals* |
|-------------------------------------|------------------|---------------|---------------|---------------|---------------|---------------|---------------|---------------|---------------|---------------|---------|
| Summer Institute Participants | 29 | 30 | 30 | 29 | 31 | 30 | 30 | 28 | 28 | 29 | 352 |
| Certified CLEO Fellows | 29 | 30 | 30 | 27 | 30 | 30 | 30 | 28 | 28 | 29 | 348 |
| Voluntary Withdrawal | 2 | 1 | 1 | 1 | 1 | 1 | 1 | 3 | 1 | 0 | 20 |
| Academically Dismissed | 0 | 0 | 1 | 0 | 1 | 0 | 2 | 0 | 0 | 0 | 6 |
| Students Deferred Status | 0 | 0 | 0 | 0 | 0 | 0 | 0 | 0 | 0 | 0 | 0 |
| Graduates | 24 | 28 | 28 | 26 | 24 | 28 | 23 | 0 | 0 | 0 | 228 |
| Currently Enrolled | 0 | 0 | 0 | 2 | 2 | 1 | 4 | 25 | 27 | 29 | 90 |
| Admitted to Practice in Indiana | 18 | 22 | 14 | 13 | 12 | 19 | 11 | 0 | 0 | 0 | 141 |
| Admission Pending in Indiana | 0 | 0 | 0 | 0 | 0 | 0 | 0 | 0 | 0 | 0 | 0 |
| Admitted to Other States | 4 | 4 | 3 | 3 | 5 | 6 | 7 | 0 | 0 | 0 | 40 |
| Not Admitted Anywhere | 2 | 2 | 11 | 10 | 7 | 3 | 5 | 0 | 0 | 0 | 47 |

^{*}As of the publication of this annual report, the above represents the most current status of each class since the inception of the program in 1997.

Please see the narrative in the Commissions and committees – Staff Support section for an update of this program.

Description of Weighted Caseload Measures

The weighted caseload (WCL) charts which follow provide a list of all the case types and the minutes assigned to each as a result of the original 1996 study and the 2002 revalidation study. For explanation of the weighted caseload measurement system used in Indiana, see the prior WCL discussion in the Report of the Division of State Court Administration.

The graphs also illustrate visually how a large number of cases in certain categories, such as infractions, represent only a small fraction of the judicial resources necessary for their processing while a very small number of cases, such as civil, take up a large portion of the available judicial resources.

The bulk of the WCL information is organized in charts, listing every trial court, with a total for each county, and reflecting the "need," "have" and utilization which is abbreviated as "util" for three consecutive years, 2006, 2007 and 2008. The "need" column indicates the number of iudicial officers needed in the court for the number of new cases filed in that court during the particular calendar year. The "have" column indicates the number of regularly assigned judicial officers serving that court during the particular year. The "utilization" column reflects the relationship between the number of cases filed for the calendar year in the court and the number of judicial officers available to that court. "Utilization" is derived by dividing the total number of minutes for all of the filed cases by the total number of minutes available to the judicial officers in that court for case related activity.

The number of judicial minutes available for case-related activity in a

calendar year, which are 80,640, were determined during the original weighted caseload study. They are based on a 40 hour work week and are adjusted by deducting four (4) weeks for vacation, time attributable to illness, continuing education, administrative and managerial duties, community service, and other similar non-case related duties.

The weighted caseload measures system is intended to apply only to new case filings. However, each year, the WCL baseline shifts somewhat during the year due to the transfer of cases among the courts, because of change of venue from the county or the judge, judicial recusals, special judge service and other shifts of judicial time or cases. These shifts result in a temporary change of utilization. These temporary, adjusted utilization figures are reported in the "Temporary Adjusted Weighted Caseload" report charts.

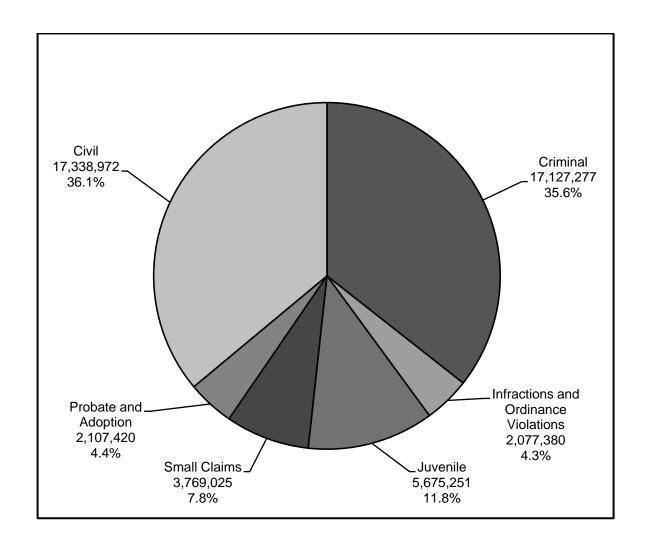
The information in the "Temporary Adjusted Weighted Caseload Report" does not change the fundamental filing patterns in the trial courts. It reflects some of the ways that courts shift caseloads and resources, sometimes in order to deal with uneven caseloads. Because these shifts are temporary, they should be used only as an additional reference and not as the baseline of the weighted caseload statistics. This temporary adjusted WCL data lets courts see how the shifting of caseloads and judicial resources affects utilization and allows them to develop caseload plans that keep utilization disparity to a minimum.

The following chart contains the weighting factors (minutes) by case category from each of the study years:

| Casa Catagory | Abbreviation | Minutes A | Assigned |
|--------------------------------------|--------------|-----------|----------|
| Case Category | Appreviation | 1996 | 2002 |
| Capital Murder | LP DP | 155 | 2649 |
| Murder | MR | 155 | 453 |
| Felony | CF | 155 | * |
| A Felony | FA | 155 | 420 |
| B Felony | FB | 155 | 260 |
| C Felony | FC | 155 | 210 |
| D Felony | DF, FD | 75 | 75 |
| Criminal Misdemeanor | CM | 40 | 40 |
| Post-Conviction Relief | PC | 0 | 0 |
| Miscellaneous Criminal | MC | 18 | 18 |
| Infractions | IF | 3 | 2 |
| Ordinance Violations | OV OE | 3 | 2 |
| Juvenile CHINS | JC | 112 | 111 |
| Juvenile Delinquency | JD | 62 | 60 |
| Juvenile Status | JS | 38 | 58 |
| Juvenile Paternity | JP | 106 | 82 |
| Juvenile Miscellaneous | JM | 12 | 12 |
| Juvenile Termination Parental Rights | JT | 141 | 194 |
| Civil Plenary | CP PL | 106 | 121 |
| Mortgage Foreclosure | MF | 121 | 23 |
| Civil Collections | CC | 121 | 26 |
| Civil Tort | CT | 118 | 118 |
| Small Claims | SC | 13 | 13 |
| Domestic Relations | DR | 139 | 185 |
| Reciprocal Support | RS | 31 | 31 |
| Mental Health | MH | 37 | 37 |
| Adoption | AD | 53 | 53 |
| Adoption Histories | AH | 53 | * |
| Estate | ES/EU | 85 | 85 |
| Guardianship | GU | 93 | 93 |
| Trusts | TR | 40 | 40 |
| Protective Orders | PO | 34 | 37 |
| Civil Miscellaneous | MI | 87 | 87 |

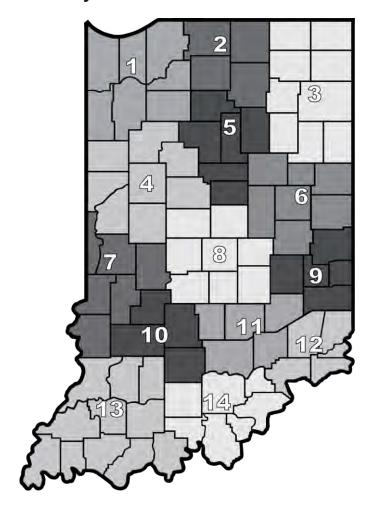
^{*} Casetype names are no longer used.

Weighted Caseload Summary



This chart reveals the importance of the weighted caseload measures, which reflect the judicial resources consumed by each category. Despite the large number of Infractions and Small Claims cases, they consume relatively little judicial resources. In contrast, the much smaller number of civil and criminal cases consumes roughly 72% of total judicial resources in courts of record.

Weighted Caseloads by District



| District | Need | Have | Utilization |
|----------|--------|--------|-------------|
| 1 | 66.67 | 57.30 | 1.16 |
| 2 | 50.27 | 33.99 | 1.48 |
| 3 | 51.02 | 42.60 | 1.20 |
| 4 | 24.18 | 20.89 | 1.16 |
| 5 | 21.12 | 15.60 | 1.35 |
| 6 | 32.76 | 30.51 | 1.07 |
| 7 | 19.72 | 16.33 | 1.21 |
| 8 | 140.17 | 109.52 | 1.28 |
| 9 | 12.68 | 12.90 | 0.98 |
| 10 | 18.14 | 17.46 | 1.04 |
| 11 | 16.59 | 14.56 | 1.14 |
| 12 | 10.31 | 8.67 | 1.19 |
| 13 | 45.90 | 32.68 | 1.40 |
| 14 | 28.02 | 18.77 | 1.49 |

2008 Weighted Caseload Measures

| | | | 2008 | | | 2007 | | | 2006 | | |
|-------------|------------------|-------|-------|------|-------|-------|------|-------|-------|------|------|
| County | Court Name | Need | Have | Util | Need | Have | Util | Need | Have | Util | Note |
| ADAMS | CIRCUIT COURT | 0.96 | 1.00 | 0.96 | 0.91 | 1.00 | 0.91 | 1.02 | 1.00 | 1.02 | |
| | SUPERIOR COURT | 0.72 | 1.00 | 0.72 | 0.71 | 1.00 | 0.71 | 0.65 | 1.00 | 0.65 | |
| | TOTAL | 1.68 | 2.00 | 0.84 | 1.62 | 2.00 | 0.81 | 1.67 | 2.00 | 0.83 | |
| ALLEN | CIRCUIT COURT | 4.21 | 3.00 | 1.40 | 4.86 | 3.00 | 1.62 | 4.57 | 3.00 | 1.52 | |
| | SUPERIOR COURT 1 | 2.29 | 2.00 | 1.14 | 2.19 | 2.00 | 1.09 | 2.19 | 2.00 | 1.09 | |
| | SUPERIOR COURT 2 | 2.26 | 2.00 | 1.13 | 2.17 | 2.00 | 1.08 | 2.17 | 2.00 | 1.08 | |
| | SUPERIOR COURT 3 | 2.25 | 2.00 | 1.12 | 2.21 | 2.00 | 1.11 | 2.17 | 2.00 | 1.09 | |
| | SUPERIOR COURT 4 | 2.92 | 2.00 | 1.46 | 2.93 | 2.00 | 1.46 | 3.12 | 2.00 | 1.56 | |
| | SUPERIOR COURT 5 | 3.01 | 2.00 | 1.50 | 2.74 | 2.00 | 1.37 | 2.77 | 2.00 | 1.38 | (13) |
| | SUPERIOR COURT 6 | 2.76 | 2.00 | 1.38 | 2.73 | 2.00 | 1.36 | 2.70 | 2.00 | 1.35 | |
| | SUPERIOR COURT 7 | 3.12 | 3.00 | 1.04 | 3.48 | 3.00 | 1.16 | 3.74 | 3.00 | 1.25 | |
| | SUPERIOR COURT 8 | 3.86 | 3.00 | 1.29 | 4.58 | 3.00 | 1.53 | 3.62 | 3.00 | 1.21 | |
| | SUPERIOR COURT 9 | 2.46 | 2.00 | 1.23 | 2.44 | 2.00 | 1.22 | 2.26 | 2.00 | 1.13 | |
| | TOTAL | 29.14 | 23.00 | 1.27 | 30.32 | 23.00 | 1.32 | 29.30 | 23.00 | 1.27 | |
| BARTHOLOMEW | CIRCUIT COURT | 2.27 | 2.10 | 1.08 | 2.19 | 1.60 | 1.37 | 2.01 | 1.74 | 1.16 | (1) |
| | SUPERIOR COURT 1 | 1.69 | 1.01 | 1.68 | 2.04 | 1.03 | 1.98 | 1.86 | 1.03 | 1.81 | (1) |
| | SUPERIOR COURT 2 | 2.31 | 2.05 | 1.13 | 2.20 | 2.03 | 1.08 | 2.23 | 2.03 | 1.10 | (1) |
| | TOTAL | 6.28 | 5.16 | 1.22 | 6.43 | 4.66 | 1.38 | 6.10 | 4.80 | 1.35 | |
| BENTON | CIRCUIT COURT | 0.50 | 1.00 | 0.50 | 0.60 | 1.00 | 0.60 | 0.56 | 1.00 | 0.56 | |
| _ | TOTAL | 0.50 | 1.00 | 0.50 | 0.60 | 1.00 | 0.60 | 0.56 | 1.00 | 0.56 | |
| BLACKFORD | CIRCUIT COURT | 0.54 | 1.00 | 0.54 | 0.52 | 1.00 | 0.52 | 0.55 | 1.00 | 0.55 | |
| | SUPERIOR COURT | 0.44 | 1.00 | 0.44 | 0.40 | 1.00 | 0.40 | 0.44 | 1.00 | 0.44 | |
| | TOTAL | 0.97 | 2.00 | 0.49 | 0.93 | 2.00 | 0.46 | 0.98 | 2.00 | 0.49 | |
| BOONE | CIRCUIT COURT | 1.69 | 1.75 | 0.97 | 1.57 | 1.75 | 0.90 | 1.62 | 1.50 | 1.08 | |
| BOOKE | SUPERIOR COURT 1 | 1.01 | 1.00 | 1.01 | 0.88 | 1.00 | 0.88 | 0.88 | 1.00 | 0.88 | |
| | SUPERIOR COURT 2 | 1.28 | 1.25 | 1.02 | 1.32 | 1.25 | 1.05 | 1.13 | 1.20 | 0.94 | |
| | TOTAL | 3.98 | 4.00 | 1.00 | 3.77 | 4.00 | 0.94 | 3.62 | 3.70 | 0.97 | |
| BROWN | CIRCUIT COURT | 1.18 | 2.00 | 0.59 | 0.99 | 2.00 | 0.50 | 1.01 | 2.00 | 0.51 | |
| BROWN | TOTAL | 1.18 | 2.00 | 0.59 | 0.99 | 2.00 | 0.50 | 1.01 | 2.00 | 0.51 | |
| CARROLL | CIRCUIT COURT | 0.66 | 1.00 | 0.66 | 0.72 | 1.00 | 0.72 | 0.74 | 1.00 | 0.74 | |
| OAKKOLL | SUPERIOR COURT | 0.58 | 1.00 | 0.58 | 0.55 | 1.00 | 0.55 | 0.58 | 1.00 | 0.58 | |
| | TOTAL | 1.24 | 2.00 | 0.62 | 1.27 | 2.00 | 0.63 | 1.33 | 2.00 | 0.66 | |
| CASS | CIRCUIT COURT | 0.92 | 1.00 | 0.92 | 0.94 | 1.00 | 0.94 | 0.76 | 1.00 | 0.76 | |
| CASS | SUPERIOR COURT 1 | 1.26 | 1.00 | 1.26 | 1.05 | 1.00 | 1.05 | 1.23 | 1.00 | 1.23 | |
| | SUPERIOR COURT 2 | 1.10 | 1.00 | 1.10 | 1.07 | 1.00 | 1.07 | 1.27 | 1.00 | 1.27 | |
| | TOTAL | 3.28 | 3.00 | 1.09 | 3.06 | 3.00 | 1.02 | 3.26 | 3.00 | 1.09 | |
| CLARK | CIRCUIT COURT | 2.14 | 1.10 | 1.09 | 1.81 | 1.00 | 1.02 | 1.51 | 1.15 | 1.09 | |
| CLARK | SUPERIOR COURT 1 | 2.14 | 1.10 | 1.95 | 1.81 | 1.40 | 1.81 | 2.85 | 1.15 | 2.59 | |
| | | | | | | | | | | | (12) |
| | SUPERIOR COURT 2 | 2.16 | 1.00 | 2.16 | 2.07 | 1.30 | 1.60 | 1.70 | 1.15 | 1.48 | (13) |
| | SUPERIOR COURT 3 | 3.63 | 1.50 | 2.42 | 3.65 | 1.50 | 2.43 | 3.00 | 1.60 | 1.87 | |
| CLAY | CIRCUIT COURT | 10.52 | 5.20 | 2.02 | 9.45 | 5.20 | 1.82 | 9.06 | 5.00 | 1.81 | |
| CLAY | CIRCUIT COURT | 1.14 | 1.00 | 1.14 | 1.19 | 1.00 | 1.19 | 1.16 | 1.00 | 1.16 | |
| | SUPERIOR COURT | 1.08 | 1.00 | 1.08 | 1.08 | 1.00 | 1.08 | 1.16 | 1.00 | 1.16 | |
| | TOTAL | 2.22 | 2.00 | 1.11 | 2.28 | 2.00 | 1.14 | 2.32 | 2.00 | 1.16 | |

| | | | 2008 | | | 2007 | | | 2006 | | |
|----------|------------------|-------|-------|------|-------|-------|------|-------|-------|------|----------|
| County | Court Name | Need | Have | Util | Need | Have | Util | Need | Have | Util | Note |
| CLINTON | CIRCUIT COURT | 1.29 | 1.00 | 1.29 | 1.31 | 1.00 | 1.31 | 1.26 | 1.00 | 1.26 | |
| | SUPERIOR COURT | 1.34 | 1.00 | 1.34 | 1.39 | 1.00 | 1.39 | 1.43 | 1.00 | 1.43 | |
| | TOTAL | 2.63 | 2.00 | 1.31 | 2.70 | 2.00 | 1.35 | 2.70 | 2.00 | 1.35 | |
| CRAWFORD | CIRCUIT COURT | 0.95 | 1.00 | 0.95 | 0.89 | 1.00 | 0.89 | 0.96 | 1.00 | 0.96 | |
| | TOTAL | 0.95 | 1.00 | 0.95 | 0.89 | 1.00 | 0.89 | 0.96 | 1.00 | 0.96 | |
| DAVIESS | CIRCUIT COURT | 1.05 | 1.00 | 1.05 | 1.05 | 1.00 | 1.05 | 1.04 | 1.00 | 1.04 | |
| | SUPERIOR COURT | 1.43 | 1.00 | 1.43 | 1.16 | 1.00 | 1.16 | 1.09 | 1.00 | 1.09 | |
| | TOTAL | 2.48 | 2.00 | 1.24 | 2.21 | 2.00 | 1.11 | 2.13 | 2.00 | 1.07 | |
| DEARBORN | CIRCUIT COURT | 1.72 | 1.30 | 1.32 | 1.69 | 1.30 | 1.30 | 1.72 | 1.00 | 1.72 | (2) (13) |
| | SUPERIOR COURT 1 | 1.01 | 1.10 | 0.92 | 0.89 | 1.20 | 0.74 | 0.84 | 1.20 | 0.70 | |
| | SUPERIOR COURT 2 | 1.29 | 1.00 | 1.29 | 1.40 | 1.00 | 1.40 | 1.23 | 1.00 | 1.23 | |
| | TOTAL | 4.03 | 3.40 | 1.19 | 3.98 | 3.50 | 1.14 | 3.78 | 3.20 | 1.21 | |
| DECATUR | CIRCUIT COURT | 1.26 | 1.00 | 1.26 | 1.07 | 1.00 | 1.07 | 0.99 | 1.00 | 0.99 | |
| | SUPERIOR COURT | 0.88 | 1.00 | 0.88 | 1.16 | 1.00 | 1.16 | 0.82 | 1.00 | 0.82 | |
| | TOTAL | 2.14 | 2.00 | 1.07 | 2.23 | 2.00 | 1.12 | 1.81 | 2.00 | 0.91 | |
| DEKALB | CIRCUIT COURT | 1.24 | 1.00 | 1.24 | 1.09 | 1.00 | 1.09 | 1.16 | 1.00 | 1.16 | |
| | SUPERIOR COURT 1 | 1.23 | 1.00 | 1.23 | 1.09 | 1.00 | 1.09 | 1.07 | 1.20 | 0.89 | |
| | SUPERIOR COURT 2 | 1.28 | 1.00 | 1.28 | 1.18 | 1.00 | 1.18 | 1.18 | 1.00 | 1.18 | |
| | TOTAL | 3.75 | 3.00 | 1.25 | 3.35 | 3.00 | 1.12 | 3.41 | 3.20 | 1.08 | |
| DELAWARE | CIRCUIT COURT 1 | 1.50 | 1.25 | 1.20 | 1.54 | 1.25 | 1.23 | 1.75 | 1.20 | 1.45 | |
| | CIRCUIT COURT 2 | 2.38 | 2.55 | 0.93 | 2.41 | 2.50 | 0.96 | 1.79 | 1.80 | 0.99 | |
| | CIRCUIT COURT 3 | 1.24 | 1.40 | 0.89 | 1.26 | 1.45 | 0.87 | 0.97 | 1.20 | 0.81 | |
| | CIRCUIT COURT 4 | 1.64 | 1.35 | 1.21 | 1.45 | 1.35 | 1.08 | 1.67 | 1.10 | 1.52 | (13) |
| | CIRCUIT COURT 5 | 1.28 | 1.45 | 0.88 | 1.44 | 1.45 | 0.99 | 1.39 | 1.20 | 1.16 | |
| | TOTAL | 8.03 | 8.00 | 1.00 | 8.10 | 8.00 | 1.01 | 7.56 | 6.50 | 1.16 | |
| DUBOIS | CIRCUIT COURT | 1.63 | 1.00 | 1.63 | 1.77 | 1.00 | 1.77 | 1.64 | 1.00 | 1.64 | |
| | SUPERIOR COURT | 1.42 | 1.00 | 1.42 | 1.42 | 1.00 | 1.42 | 1.50 | 1.00 | 1.50 | (13) |
| | TOTAL | 3.04 | 2.00 | 1.52 | 3.19 | 2.00 | 1.60 | 3.14 | 2.00 | 1.57 | |
| ELKHART | CIRCUIT COURT | 3.49 | 2.05 | 1.70 | 3.27 | 2.15 | 1.52 | 3.50 | 2.00 | 1.75 | |
| | SUPERIOR COURT 1 | 1.84 | 1.30 | 1.41 | 1.78 | 1.35 | 1.32 | 1.44 | 2.00 | 0.72 | |
| | SUPERIOR COURT 2 | 2.11 | 1.55 | 1.36 | 2.02 | 1.55 | 1.31 | 2.14 | 1.65 | 1.30 | |
| | SUPERIOR COURT 3 | 1.46 | 1.08 | 1.36 | 1.59 | 1.08 | 1.47 | 1.43 | 1.08 | 1.32 | |
| | SUPERIOR COURT 4 | 1.67 | 1.02 | 1.64 | 1.63 | 1.25 | 1.31 | 1.57 | 1.30 | 1.21 | |
| | SUPERIOR COURT 5 | 2.13 | 1.15 | 1.85 | 2.11 | 1.34 | 1.58 | 2.34 | 1.40 | 1.67 | |
| | SUPERIOR COURT 6 | 3.22 | 1.85 | 1.74 | 3.27 | 1.80 | 1.82 | 2.94 | 1.30 | 2.26 | |
| | TOTAL | 15.93 | 10.00 | 1.59 | 15.68 | 10.52 | 1.49 | 15.35 | 10.73 | 1.46 | |
| FAYETTE | CIRCUIT COURT | 1.30 | 1.00 | 1.30 | 1.41 | 1.00 | 1.41 | 1.57 | 1.00 | 1.57 | |
| | SUPERIOR COURT | 1.21 | 1.00 | 1.21 | 1.28 | 1.00 | 1.28 | 0.94 | 1.00 | 0.94 | |
| | TOTAL | 2.51 | 2.00 | 1.26 | 2.69 | 2.00 | 1.35 | 2.51 | 2.00 | 1.26 | |
| FLOYD | CIRCUIT COURT | 2.43 | 1.47 | 1.66 | 2.53 | 1.33 | 1.90 | 2.43 | 1.33 | 1.82 | (3) |
| | SUPERIOR COURT 1 | 2.09 | 1.33 | 1.57 | 2.05 | 1.33 | 1.54 | 2.17 | 1.33 | 1.63 | (3) |
| | SUPERIOR COURT 2 | 2.03 | 1.20 | 1.69 | 1.82 | 1.20 | 1.52 | 1.75 | 1.33 | 1.31 | (3) (4) |
| | TOTAL | 6.56 | 4.00 | 1.64 | 6.40 | 3.86 | 1.66 | 6.34 | 4.00 | 1.59 | |

| | | | 2008 | | | 2007 | | | 2006 | | |
|-----------|------------------|-------|-------|------|-------|-------|------|-------|------|------|------|
| County | Court Name | Need | Have | Util | Need | Have | Util | Need | Have | Util | Note |
| FOUNTAIN | CIRCUIT COURT | 1.23 | 1.40 | 0.88 | 1.35 | 1.40 | 0.96 | 1.11 | 1.25 | 0.89 | |
| | TOTAL | 1.23 | 1.40 | 0.88 | 1.35 | 1.40 | 0.96 | 1.11 | 1.25 | 0.89 | |
| FRANKLIN | CIRCUIT COURT | 1.43 | 2.00 | 0.72 | 1.66 | 2.00 | 0.83 | 1.44 | 1.00 | 1.44 | (6) |
| | TOTAL | 1.43 | 2.00 | 0.72 | 1.66 | 2.00 | 0.83 | 1.44 | 1.00 | 1.44 | |
| FULTON | CIRCUIT COURT | 0.92 | 1.00 | 0.92 | 0.93 | 1.00 | 0.93 | 0.78 | 1.00 | 0.78 | |
| | SUPERIOR COURT | 1.15 | 1.00 | 1.15 | 0.99 | 1.00 | 0.99 | 0.92 | 1.00 | 0.92 | |
| | TOTAL | 2.07 | 2.00 | 1.04 | 1.92 | 2.00 | 0.96 | 1.70 | 2.00 | 0.85 | |
| GIBSON | CIRCUIT COURT | 1.43 | 1.00 | 1.43 | 1.42 | 1.00 | 1.42 | 1.13 | 1.00 | 1.13 | |
| | SUPERIOR COURT | 1.24 | 1.00 | 1.24 | 1.21 | 1.00 | 1.21 | 1.17 | 1.00 | 1.17 | |
| | TOTAL | 2.67 | 2.00 | 1.33 | 2.63 | 2.00 | 1.31 | 2.31 | 2.00 | 1.15 | |
| GRANT | CIRCUIT COURT | 1.21 | 1.30 | 0.93 | 1.14 | 1.30 | 0.88 | 1.32 | 1.25 | 1.06 | |
| | SUPERIOR COURT 1 | 1.41 | 1.00 | 1.41 | 1.29 | 1.00 | 1.29 | 1.24 | 1.00 | 1.24 | |
| | SUPERIOR COURT 2 | 1.22 | 1.60 | 0.77 | 1.26 | 1.60 | 0.79 | 1.26 | 1.45 | 0.87 | |
| | SUPERIOR COURT 3 | 1.21 | 1.20 | 1.01 | 1.31 | 1.20 | 1.09 | 1.44 | 1.20 | 1.20 | (13) |
| | TOTAL | 5.06 | 5.10 | 0.99 | 4.99 | 5.10 | 0.98 | 5.27 | 4.90 | 1.09 | |
| GREENE | CIRCUIT COURT | 1.25 | 1.00 | 1.25 | 1.14 | 1.00 | 1.14 | 1.15 | 1.00 | 1.15 | |
| | SUPERIOR COURT | 1.17 | 1.00 | 1.17 | 1.19 | 1.00 | 1.19 | 1.10 | 1.00 | 1.10 | |
| | TOTAL | 2.42 | 2.00 | 1.21 | 2.34 | 2.00 | 1.17 | 2.26 | 2.00 | 1.13 | |
| HAMILTON | CIRCUIT COURT | 1.97 | 1.51 | 1.31 | 1.94 | 1.51 | 1.28 | 1.80 | 1.53 | 1.18 | |
| | SUPERIOR COURT 1 | 2.78 | 1.82 | 1.53 | 2.64 | 1.82 | 1.45 | 2.47 | 1.70 | 1.45 | |
| | SUPERIOR COURT 2 | 1.81 | 1.41 | 1.28 | 1.75 | 1.41 | 1.24 | 1.80 | 1.43 | 1.26 | |
| | SUPERIOR COURT 3 | 2.35 | 1.55 | 1.51 | 2.22 | 1.55 | 1.43 | 2.23 | 1.52 | 1.46 | |
| | SUPERIOR COURT 4 | 1.88 | 1.39 | 1.35 | 1.75 | 1.39 | 1.26 | 1.99 | 1.43 | 1.39 | |
| | SUPERIOR COURT 5 | 1.77 | 1.28 | 1.38 | 1.61 | 1.28 | 1.26 | 1.97 | 1.29 | 1.52 | |
| | SUPERIOR COURT 6 | 1.49 | 1.04 | 1.44 | 1.43 | 1.04 | 1.37 | | | | |
| | TOTAL | 14.05 | 10.00 | 1.41 | 13.34 | 10.00 | 1.33 | 12.26 | 8.90 | 1.38 | |
| HANCOCK | CIRCUIT COURT | 1.63 | 1.30 | 1.25 | 1.55 | 1.30 | 1.19 | 1.45 | 1.00 | 1.45 | (13) |
| | SUPERIOR COURT 1 | 1.58 | 1.30 | 1.22 | 1.39 | 1.30 | 1.07 | 1.26 | 1.00 | 1.26 | |
| | SUPERIOR COURT 2 | 1.55 | 1.30 | 1.19 | 1.63 | 1.30 | 1.25 | 1.49 | 1.00 | 1.49 | |
| | TOTAL | 4.76 | 3.90 | 1.22 | 4.57 | 3.90 | 1.17 | 4.20 | 3.00 | 1.40 | |
| HARRISON | CIRCUIT COURT | 1.18 | 1.40 | 0.84 | 1.41 | 1.40 | 1.01 | 1.59 | 1.00 | 1.59 | |
| | SUPERIOR COURT | 1.25 | 1.00 | 1.25 | 1.19 | 1.00 | 1.19 | 1.04 | 1.00 | 1.04 | |
| | TOTAL | 2.43 | 2.40 | 1.01 | 2.60 | 2.40 | 1.08 | 2.63 | 2.00 | 1.31 | |
| HENDRICKS | CIRCUIT COURT | 1.92 | 1.00 | 1.92 | 1.83 | 1.00 | 1.83 | 2.00 | 1.00 | 2.00 | |
| | SUPERIOR COURT 1 | 1.41 | 1.00 | 1.41 | 1.38 | 1.00 | 1.38 | 1.83 | 1.20 | 1.53 | |
| | SUPERIOR COURT 2 | 1.35 | 1.00 | 1.35 | 1.30 | 1.00 | 1.30 | 2.04 | 1.30 | 1.57 | |
| | SUPERIOR COURT 3 | 1.37 | 1.00 | 1.37 | 1.38 | 1.00 | 1.38 | 1.81 | 1.20 | 1.51 | |
| | SUPERIOR COURT 4 | 1.32 | 1.00 | 1.32 | 1.11 | 1.00 | 1.11 | | | | |
| | SUPERIOR COURT 5 | 1.40 | 1.00 | 1.40 | 1.22 | 1.00 | 1.22 | | | | |
| | TOTAL | 8.76 | 6.00 | 1.46 | 8.22 | 6.00 | 1.37 | 7.68 | 4.70 | 1.65 | |
| HENRY | CIRCUIT COURT | 1.56 | 1.30 | 1.20 | 1.39 | 1.30 | 1.07 | 1.32 | 1.35 | 0.98 | |
| | SUPERIOR COURT 1 | 1.21 | 1.25 | 0.97 | 1.46 | 1.25 | 1.17 | 1.46 | 1.25 | 1.17 | |
| | SUPERIOR COURT 2 | 0.99 | 1.00 | 0.99 | 1.04 | 1.00 | 1.04 | 0.97 | 1.00 | 0.97 | |
| | TOTAL | 3.76 | 3.55 | 1.06 | 3.89 | 3.55 | 1.10 | 3.76 | 3.60 | 1.04 | |

| | | | 2008 | | | 2007 | | | 2006 | | |
|------------|------------------|------|------|------|------|------|------|------|------|------|------|
| County | Court Name | Need | Have | Util | Need | Have | Util | Need | Have | Util | Note |
| HOWARD | CIRCUIT COURT | 2.28 | 1.50 | 1.52 | 2.32 | 1.30 | 1.78 | 2.47 | 1.30 | 1.90 | (12) |
| | SUPERIOR COURT 1 | 1.33 | 1.00 | 1.33 | 1.33 | 1.00 | 1.33 | 1.17 | 1.00 | 1.17 | (13) |
| | SUPERIOR COURT 2 | 1.72 | 1.00 | 1.72 | 1.69 | 1.00 | 1.69 | 1.64 | 1.00 | 1.64 | |
| | SUPERIOR COURT 3 | 1.87 | 1.00 | 1.87 | 1.78 | 1.00 | 1.78 | 1.92 | 1.00 | 1.92 | |
| | SUPERIOR COURT 4 | 1.38 | 1.00 | 1.38 | 1.26 | 1.00 | 1.26 | 1.24 | 1.00 | 1.24 | |
| | TOTAL | 8.58 | 5.50 | 1.56 | 8.37 | 5.30 | 1.58 | 8.44 | 5.30 | 1.57 | |
| HUNTINGTON | CIRCUIT COURT | 1.42 | 1.20 | 1.18 | 1.23 | 1.20 | 1.02 | 1.17 | 1.20 | 0.97 | |
| | SUPERIOR COURT | 1.44 | 1.40 | 1.03 | 1.48 | 1.40 | 1.05 | 1.61 | 1.40 | 1.15 | |
| | TOTAL | 2.86 | 2.60 | 1.10 | 2.70 | 2.60 | 1.04 | 2.78 | 2.60 | 1.06 | |
| JACKSON | CIRCUIT COURT | 1.47 | 1.10 | 1.33 | 2.04 | 1.40 | 1.45 | 1.93 | 1.40 | 1.38 | |
| | SUPERIOR COURT 1 | 1.60 | 1.10 | 1.46 | 1.91 | 1.00 | 1.91 | 1.77 | 1.00 | 1.77 | |
| | SUPERIOR COURT 2 | 1.24 | 1.20 | 1.03 | | | | | | | (15) |
| | TOTAL | 4.30 | 3.40 | 1.27 | 3.95 | 2.40 | 1.64 | 3.71 | 2.40 | 1.58 | |
| JASPER | CIRCUIT COURT | 1.62 | 1.00 | 1.62 | 1.55 | 1.00 | 1.55 | 1.49 | 1.00 | 1.49 | |
| | SUPERIOR COURT | 0.95 | 1.00 | 0.95 | 0.80 | 1.00 | 0.80 | 0.82 | 1.00 | 0.82 | |
| | TOTAL | 2.57 | 2.00 | 1.28 | 2.35 | 2.00 | 1.18 | 2.31 | 2.00 | 1.15 | |
| JAY | CIRCUIT COURT | 0.89 | 1.00 | 0.89 | 0.83 | 1.00 | 0.83 | 0.78 | 1.00 | 0.78 | |
| | SUPERIOR COURT | 0.66 | 1.00 | 0.66 | 0.59 | 1.00 | 0.59 | 0.53 | 1.00 | 0.53 | |
| | TOTAL | 1.56 | 2.00 | 0.78 | 1.42 | 2.00 | 0.71 | 1.31 | 2.00 | 0.66 | |
| JEFFERSON | CIRCUIT COURT | 1.77 | 1.00 | 1.77 | 1.70 | 1.00 | 1.70 | 1.54 | 0.93 | 1.66 | (5) |
| | SUPERIOR COURT | 1.36 | 1.00 | 1.36 | 1.41 | 1.00 | 1.41 | 1.39 | 1.00 | 1.39 | |
| | TOTAL | 3.13 | 2.00 | 1.57 | 3.12 | 2.00 | 1.56 | 2.93 | 1.93 | 1.52 | |
| JENNINGS | CIRCUIT COURT | 1.26 | 1.00 | 1.26 | 1.18 | 1.00 | 1.18 | 1.15 | 1.00 | 1.15 | |
| | SUPERIOR COURT | 1.43 | 1.00 | 1.43 | 1.29 | 1.00 | 1.29 | 1.37 | 1.00 | 1.37 | |
| | TOTAL | 2.69 | 2.00 | 1.34 | 2.46 | 2.00 | 1.23 | 2.52 | 2.00 | 1.26 | |
| JOHNSON | CIRCUIT COURT | 3.51 | 2.25 | 1.56 | 3.43 | 2.25 | 1.52 | 3.31 | 2.25 | 1.47 | |
| | SUPERIOR COURT 1 | 1.85 | 1.25 | 1.48 | 1.60 | 1.25 | 1.28 | 1.49 | 1.25 | 1.19 | |
| | SUPERIOR COURT 2 | 1.64 | 1.25 | 1.31 | 1.61 | 1.25 | 1.29 | 1.21 | 1.25 | 0.97 | |
| | SUPERIOR COURT 3 | 2.04 | 1.25 | 1.64 | 1.78 | 1.25 | 1.42 | 1.93 | 1.25 | 1.55 | |
| | TOTAL | 9.04 | 6.00 | 1.51 | 8.42 | 6.00 | 1.40 | 7.94 | 6.00 | 1.29 | |
| KNOX | CIRCUIT COURT | 1.08 | 1.00 | 1.08 | 0.94 | 1.00 | 0.94 | 1.21 | 1.00 | 1.21 | |
| _ | SUPERIOR COURT 1 | 1.35 | 1.00 | 1.35 | 1.15 | 1.00 | 1.15 | 1.02 | 1.00 | 1.02 | |
| | SUPERIOR COURT 2 | 1.37 | 1.00 | 1.37 | 1.44 | 1.00 | 1.44 | 1.93 | 1.00 | 1.93 | |
| | TOTAL | 3.81 | 3.00 | 1.27 | 3.53 | 3.00 | 1.18 | 4.16 | 3.00 | 1.39 | |
| KOSCIUSKO | CIRCUIT COURT | 1.70 | 1.00 | 1.70 | 2.18 | 1.00 | 2.18 | 1.99 | 1.00 | 1.99 | |
| | SUPERIOR COURT 1 | 1.23 | 1.00 | 1.23 | 1.73 | 1.00 | 1.73 | 1.46 | 1.00 | 1.46 | |
| | SUPERIOR COURT 2 | 1.35 | 1.00 | 1.35 | 1.27 | 1.00 | 1.27 | 1.15 | 1.00 | 1.15 | |
| | SUPERIOR COURT 3 | 1.70 | 1.00 | 1.70 | 0.85 | 1.00 | 0.85 | 0.85 | 1.00 | 0.85 | |
| | TOTAL | 5.98 | 4.00 | 1.50 | 6.02 | 4.00 | 1.50 | 5.44 | 4.00 | 1.36 | |
| LAGRANGE | CIRCUIT COURT | 1.21 | 1.00 | 1.21 | 1.10 | 1.00 | 1.10 | 1.13 | 1.00 | 1.13 | |
| | SUPERIOR COURT | 1.35 | 1.00 | 1.35 | 1.16 | 1.00 | 1.16 | 1.07 | 1.00 | 1.07 | |
| | TOTAL | 2.56 | 2.00 | 1.28 | 2.26 | 2.00 | 1.13 | 2.21 | 2.00 | 1.10 | |
| | IOTAL | | | 20 | | | | | | 0 | |

| | | | 2008 | | | 2007 | | | 2006 | | Ì |
|----------|---------------------------|-------|-------|------|-------|-------|------|-------|-------|------|--------|
| County | Court Name | Need | Have | Util | Need | Have | Util | Need | Have | Util | Note |
| LAKE | CIRCUIT COURT | 4.63 | 3.70 | 1.25 | 4.77 | 3.70 | 1.29 | 5.02 | 3.70 | 1.36 | |
| | SUPERIOR COURT, CIV. 1 | 0.93 | 1.20 | 0.78 | 0.92 | 1.20 | 0.77 | 1.07 | 1.20 | 0.89 | |
| | SUPERIOR COURT, CIV. 2 | 1.59 | 1.20 | 1.33 | 0.89 | 0.80 | 1.11 | 0.77 | 1.20 | 0.64 | |
| | SUPERIOR COURT, CIV. 3 | 3.50 | 3.00 | 1.17 | 3.76 | 3.20 | 1.18 | 3.62 | 3.00 | 1.21 | |
| | SUPERIOR COURT, CIV. 4 | 1.09 | 1.20 | 0.91 | 1.10 | 1.20 | 0.91 | 1.12 | 1.20 | 0.93 | |
| | SUPERIOR COURT, CIV. 5 | 0.48 | 1.00 | 0.48 | 0.60 | 1.00 | 0.60 | 0.96 | 1.00 | 0.96 | |
| | SUPERIOR COURT, JUV. DIV. | 6.68 | 6.50 | 1.03 | 6.41 | 5.50 | 1.17 | 6.41 | 6.35 | 1.01 | |
| | SUPERIOR COURT, COUNTY 1 | 2.30 | 1.00 | 2.30 | 2.57 | 2.00 | 1.29 | 3.21 | 2.00 | 1.61 | |
| | SUPERIOR COURT, COUNTY 2 | 3.86 | 2.00 | 1.93 | 3.64 | 2.70 | 1.35 | 3.70 | 2.10 | 1.76 | |
| | SUPERIOR COURT, COUNTY 3 | 3.29 | 2.40 | 1.37 | 3.19 | 2.20 | 1.45 | 2.82 | 2.20 | 1.28 | |
| | SUPERIOR COURT, CIV.6 | 0.97 | 1.00 | 0.97 | 1.06 | 0.90 | 1.17 | 0.99 | 1.00 | 0.99 | |
| | SUPERIOR COURT, CIV. 7 | 0.94 | 1.00 | 0.94 | 0.87 | 0.90 | 0.97 | 0.85 | 1.00 | 0.85 | |
| | SUPERIOR COURT, COUNTY 4 | 1.86 | 1.20 | 1.55 | 1.95 | 1.40 | 1.39 | 1.94 | 1.20 | 1.62 | |
| | SUPERIOR COURT, CRIM. 1 | 1.38 | 1.40 | 0.98 | 1.34 | 1.40 | 0.95 | 1.52 | 1.50 | 1.01 | |
| | SUPERIOR COURT, CRIM. 2 | 1.20 | 1.40 | 0.86 | 1.11 | 1.40 | 0.80 | 1.30 | 1.50 | 0.87 | |
| | SUPERIOR COURT, CRIM. 3 | 1.27 | 1.40 | 0.91 | 1.10 | 1.40 | 0.79 | 1.33 | 1.50 | 0.88 | (14) |
| | SUPERIOR COURT, CRIM. 4 | 1.23 | 1.40 | 0.88 | 1.12 | 1.40 | 0.80 | 1.34 | 1.50 | 0.90 | (14) |
| | TOTAL | 37.20 | 32.00 | 1.16 | 36.40 | 32.30 | 1.13 | 37.96 | 33.15 | 1.10 | |
| LAPORTE | CIRCUIT COURT | 3.57 | 3.00 | 1.19 | 3.29 | 3.60 | 0.91 | 3.56 | 3.40 | 1.05 | |
| | SUPERIOR COURT 1 | 1.39 | 1.40 | 0.99 | 1.31 | 1.00 | 1.31 | 1.69 | 1.00 | 1.69 | (14) |
| | SUPERIOR COURT 2 | 1.51 | 1.00 | 1.51 | 1.38 | 1.00 | 1.38 | 1.28 | 1.00 | 1.28 | |
| | SUPERIOR COURT 3 | 1.73 | 1.00 | 1.73 | 1.75 | 1.00 | 1.75 | 1.65 | 1.00 | 1.65 | |
| | SUPERIOR COURT 4 | 2.92 | 1.90 | 1.54 | 2.98 | 1.40 | 2.13 | 2.79 | 1.40 | 1.99 | |
| | TOTAL | 11.11 | 8.30 | 1.34 | 10.71 | 8.00 | 1.34 | 10.98 | 7.80 | 1.53 | |
| LAWRENCE | CIRCUIT COURT | 1.54 | 1.70 | 0.91 | 1.56 | 1.00 | 1.56 | 1.40 | 1.20 | 1.17 | |
| | SUPERIOR COURT 1 | 0.99 | 1.00 | 0.99 | 1.06 | 1.00 | 1.06 | 1.02 | 1.00 | 1.02 | |
| | SUPERIOR COURT 2 | 1.03 | 1.00 | 1.03 | 1.04 | 1.00 | 1.04 | 1.13 | 1.00 | 1.13 | |
| | TOTAL | 3.56 | 3.70 | 0.96 | 3.66 | 3.00 | 1.22 | 3.55 | 3.20 | 1.10 | |
| MADISON | CIRCUIT COURT | 2.00 | 1.40 | 1.43 | 1.86 | 1.40 | 1.33 | 1.68 | 2.00 | 0.84 | |
| | SUPERIOR COURT 1 | 2.29 | 1.46 | 1.57 | 1.91 | 1.46 | 1.31 | 1.97 | 1.33 | 1.48 | |
| | SUPERIOR COURT 2 | 2.92 | 1.60 | 1.82 | 2.90 | 1.60 | 1.81 | 2.88 | 1.40 | 2.06 | |
| | SUPERIOR COURT 3 | 2.01 | 1.40 | 1.44 | 1.69 | 1.60 | 1.06 | 1.97 | 1.35 | 1.46 | |
| | SUPERIOR COURT 4 | 1.20 | 1.00 | 1.20 | 1.10 | 1.00 | 1.10 | 1.24 | 1.00 | 1.24 | (7,13) |
| | SUPERIOR COURT 5 | 1.19 | 1.00 | 1.19 | 1.06 | 1.00 | 1.06 | 1.26 | 1.11 | 1.13 | (7) |
| | TOTAL | 11.62 | 7.86 | 1.48 | 10.54 | 8.06 | 1.31 | 11.00 | 8.19 | 1.37 | |

| | | | 2008 | | | 2007 | | | 2006 | | |
|----------|---------------------------|-------|-------|------|-------|-------|------|-------|-------|------|------|
| County | Court Name | Need | Have | Util | Need | Have | Util | Need | Have | Util | Note |
| MARION | CIRCUIT COURT | 8.29 | 6.60 | 1.26 | 8.61 | 4.60 | 1.87 | 8.68 | 4.50 | 1.93 | |
| | SUPERIOR COURT, CIV. 1 | 2.26 | 1.50 | 1.50 | 2.21 | 1.50 | 1.48 | 2.18 | 1.90 | 1.15 | |
| | SUPERIOR COURT, CIV. 2 | 2.26 | 1.90 | 1.19 | 2.18 | 1.80 | 1.21 | 2.19 | 2.10 | 1.04 | |
| | SUPERIOR COURT, CIV. 3 | 2.26 | 1.60 | 1.41 | 2.20 | 1.60 | 1.38 | 2.16 | 1.90 | 1.13 | |
| | SUPERIOR COURT, CIV. 4 | 2.27 | 1.70 | 1.34 | 2.17 | 1.70 | 1.27 | 2.21 | 2.00 | 1.11 | |
| | SUPERIOR COURT, CIV. 5 | 2.24 | 1.60 | 1.40 | 2.21 | 1.60 | 1.38 | 2.15 | 2.00 | 1.07 | |
| | SUPERIOR COURT, CIV. 6 | 2.26 | 1.60 | 1.41 | 2.18 | 1.60 | 1.37 | 2.17 | 2.00 | 1.09 | |
| | SUPERIOR COURT, CIV. 7 | 2.23 | 1.80 | 1.24 | 2.19 | 1.80 | 1.22 | 2.21 | 2.00 | 1.11 | |
| | SUPERIOR COURT, PROB. DIV | 2.94 | 3.00 | 0.98 | 3.13 | 3.00 | 1.04 | 3.00 | 4.00 | 0.75 | |
| | SUPERIOR COURT, JUV. DIV | 9.33 | 9.00 | 1.04 | 6.84 | 9.00 | 0.76 | 7.98 | 6.40 | 1.25 | (12) |
| | SUPERIOR COURT, CIV. 10 | 2.24 | 1.60 | 1.40 | 2.21 | 1.60 | 1.38 | 2.17 | 1.90 | 1.14 | |
| | SUPERIOR COURT, CIV. 11 | 2.23 | 1.60 | 1.39 | 2.21 | 1.60 | 1.38 | 2.19 | 2.00 | 1.10 | |
| | SUPERIOR COURT, CIV. 12 | 2.26 | 1.70 | 1.33 | 2.21 | 1.60 | 1.38 | 2.17 | 2.00 | 1.09 | |
| | SUPERIOR COURT, CIV. 13 | 2.25 | 1.60 | 1.41 | 1.66 | 1.60 | 1.04 | 2.16 | 2.00 | 1.08 | |
| | SUPERIOR COURT, CRIM. 7 | 1.82 | 1.22 | 1.50 | 1.87 | 1.22 | 1.53 | 1.65 | 1.31 | 1.26 | |
| | SUPERIOR COURT, CRIM. 8 | 0.86 | 1.20 | 0.72 | 1.00 | 1.22 | 0.82 | 1.59 | 1.31 | 1.21 | |
| | SUPERIOR COURT, CRIM. 9 | 1.47 | 1.22 | 1.21 | 1.71 | 1.22 | 1.41 | 2.20 | 1.44 | 1.53 | |
| | SUPERIOR COURT, CRIM. 10 | 1.73 | 1.22 | 1.41 | 1.71 | 1.22 | 1.40 | 1.54 | 1.31 | 1.17 | |
| | SUP. 12 ENVIR/COM.CT | 2.73 | 1.70 | 1.61 | 2.50 | 1.70 | 1.47 | 2.11 | 2.06 | 1.02 | |
| | SUPERIOR COURT, CRIM. 13 | 11.40 | 2.00 | 5.70 | 10.37 | 2.00 | 5.19 | 4.62 | 2.06 | 2.24 | |
| | SUPERIOR COURT, CRIM. 15 | 1.41 | 1.22 | 1.15 | 1.72 | 1.22 | 1.41 | 2.21 | 1.36 | 1.63 | |
| | SUPERIOR COURT, CRIM. 18 | 1.50 | 1.22 | 1.23 | 1.69 | 1.22 | 1.38 | 2.14 | 1.39 | 1.54 | |
| | SUPERIOR COURT, CRIM. 19 | 1.71 | 1.22 | 1.40 | 1.68 | 1.22 | 1.38 | 1.45 | 1.31 | 1.11 | |
| | SUPERIOR COURT, CRIM. 24 | 1.50 | 1.22 | 1.23 | 1.67 | 1.22 | 1.37 | | | | |
| | SUPERIOR COURT, CRIM. 1 | 1.25 | 1.60 | 0.78 | 1.19 | 1.60 | 0.75 | 1.48 | 1.76 | 0.84 | |
| | SUPERIOR COURT, CRIM. 2 | 1.27 | 1.70 | 0.75 | 1.12 | 1.60 | 0.70 | 1.43 | 1.76 | 0.81 | |
| | SUPERIOR COURT, CRIM. 3 | 1.23 | 1.50 | 0.82 | 1.17 | 1.50 | 0.78 | 1.51 | 1.71 | 0.88 | |
| | SUPERIOR COURT, CRIM. 4 | 1.19 | 1.50 | 0.80 | 1.20 | 1.50 | 0.80 | 1.49 | 1.86 | 0.80 | |
| | SUPERIOR COURT, CRIM. 5 | 1.22 | 1.60 | 0.77 | 1.21 | 1.50 | 0.80 | 1.49 | 1.86 | 0.80 | |
| | SUPERIOR COURT, CRIM. 6 | 1.22 | 1.50 | 0.82 | 1.24 | 1.50 | 0.83 | 1.45 | 1.81 | 0.80 | |
| | SUPERIOR COURT, CRIM. 14 | 1.96 | 2.20 | 0.89 | 2.17 | 2.70 | 0.80 | 2.64 | 1.86 | 1.42 | (13) |
| | SUPERIOR COURT, CRIM. 16 | 1.42 | 1.50 | 0.95 | 1.42 | 1.50 | 0.95 | 1.52 | 1.51 | 1.01 | , , |
| | SUPERIOR COURT, CRIM. 17 | 1.41 | 1.50 | 0.94 | 1.46 | 1.50 | 0.97 | 1.52 | 1.54 | 0.99 | |
| | SUPERIOR COURT, CRIM. 20 | 1.84 | 2.00 | 0.92 | 1.93 | 2.00 | 0.96 | 3.66 | 2.81 | 1.30 | |
| | SUPERIOR COURT, CRIM. 21 | 1.96 | 1.50 | 1.30 | 1.73 | 1.50 | 1.15 | 1.82 | 1.80 | 1.01 | |
| | SUPERIOR COURT, CRIM. 22 | 1.24 | 1.50 | 0.82 | 1.79 | 1.50 | 1.20 | | | | |
| | SUPERIOR COURT, CRIM. 23 | 1.79 | 2.00 | 0.89 | 2.01 | 2.00 | 1.00 | | | | |
| | TOTAL | 90.45 | 71.84 | 1.26 | 87.78 | 69.96 | 1.25 | 88.02 | 70.53 | 1.19 | |
| MARSHALL | CIRCUIT COURT | 1.16 | 1.00 | 1.16 | 0.95 | 1.00 | 0.95 | 1.00 | 1.00 | 1.00 | |
| | SUPERIOR COURT 1 | 1.20 | 1.00 | 1.20 | 0.97 | 1.00 | 0.97 | 1.00 | 1.00 | 1.00 | |
| | SUPERIOR COURT 2 | 1.46 | 1.00 | 1.46 | 1.67 | 1.00 | 1.67 | 1.76 | 1.00 | 1.76 | |
| | TOTAL | 3.81 | 3.00 | 1.27 | 3.59 | 3.00 | 1.20 | 3.76 | 3.00 | 1.25 | |

| | | | 2008 | | | 2007 | | | 2006 | | |
|------------|------------------|-------|-------|------|-------|------|------|------|------|------|------|
| County | Court Name | Need | Have | Util | Need | Have | Util | Need | Have | Util | Note |
| MARTIN | CIRCUIT COURT | 0.85 | 1.00 | 0.85 | 0.81 | 1.00 | 0.81 | 0.93 | 1.00 | 0.93 | |
| | TOTAL | 0.85 | 1.00 | 0.85 | 0.81 | 1.00 | 0.81 | 0.93 | 1.00 | 0.93 | |
| MIAMI | CIRCUIT COURT | 1.41 | 1.00 | 1.41 | 1.61 | 1.00 | 1.61 | 1.48 | 1.00 | 1.48 | (9) |
| | SUPERIOR COURT 1 | 1.68 | 1.00 | 1.68 | 1.49 | 1.00 | 1.49 | 1.36 | 1.00 | 1.36 | (9) |
| | TOTAL | 3.09 | 2.00 | 1.55 | 3.11 | 2.00 | 1.55 | 2.84 | 2.00 | 1.42 | |
| MONROE | CIRCUIT COURT 1 | 1.16 | 1.07 | 1.09 | 1.04 | 1.05 | 0.99 | 1.06 | 1.05 | 1.01 | |
| | CIRCUIT COURT 2 | 1.24 | 1.06 | 1.17 | 1.77 | 1.10 | 1.61 | 1.23 | 1.10 | 1.12 | |
| | CIRCUIT COURT 3 | 1.25 | 1.06 | 1.18 | 1.86 | 1.15 | 1.62 | 1.33 | 1.15 | 1.16 | (13) |
| | CIRCUIT COURT 4 | 1.09 | 1.07 | 1.02 | 1.09 | 1.10 | 0.99 | 1.20 | 1.10 | 1.10 | |
| | CIRCUIT COURT 5 | 1.19 | 1.06 | 1.12 | 1.65 | 1.15 | 1.43 | 1.37 | 1.15 | 1.19 | |
| | CIRCUIT COURT 6 | 1.02 | 1.07 | 0.95 | 0.99 | 1.05 | 0.94 | 1.11 | 1.05 | 1.06 | |
| | CIRCUIT COURT 7 | 1.34 | 1.50 | 0.89 | 1.25 | 1.30 | 0.96 | 1.20 | 1.30 | 0.92 | |
| | CIRCUIT COURT 8 | 1.09 | 1.07 | 1.02 | 1.07 | 1.10 | 0.97 | 1.12 | 1.10 | 1.02 | |
| | CIRCUIT COURT 9 | 1.29 | 1.05 | 1.23 | | | | | | | (15) |
| | TOTAL | 10.67 | 10.01 | 1.07 | 10.72 | 9.00 | 1.19 | 9.63 | 9.00 | 1.07 | |
| MONTGOMERY | CIRCUIT COURT | 1.01 | 1.00 | 1.01 | 1.04 | 1.00 | 1.04 | 1.05 | 1.00 | 1.05 | |
| | SUPERIOR COURT 1 | 1.03 | 1.00 | 1.03 | 1.00 | 1.00 | 1.00 | 1.01 | 1.00 | 1.01 | |
| | SUPERIOR COURT 2 | 1.11 | 1.00 | 1.11 | 1.00 | 1.00 | 1.00 | 2.86 | 1.00 | 2.86 | |
| | TOTAL | 3.15 | 3.00 | 1.05 | 3.04 | 3.00 | 1.01 | 4.92 | 3.00 | 1.64 | |
| MORGAN | CIRCUIT COURT | 1.39 | 1.30 | 1.07 | 1.21 | 1.30 | 0.93 | 1.25 | 1.50 | 0.83 | |
| | SUPERIOR COURT 1 | 1.31 | 1.28 | 1.03 | 1.34 | 1.28 | 1.04 | 1.38 | 1.50 | 0.92 | |
| | SUPERIOR COURT 2 | 1.07 | 1.10 | 0.98 | 0.92 | 1.10 | 0.84 | 0.99 | 1.00 | 0.99 | |
| | SUPERIOR COURT 3 | 1.06 | 1.10 | 0.96 | 0.90 | 1.10 | 0.82 | 0.85 | 1.10 | 0.77 | |
| | TOTAL | 4.84 | 4.78 | 1.01 | 4.37 | 4.78 | 0.92 | 4.47 | 5.10 | 0.88 | |
| NEWTON | CIRCUIT COURT | 0.52 | 1.00 | 0.52 | 0.45 | 1.00 | 0.45 | 0.57 | 1.00 | 0.57 | |
| | SUPERIOR COURT | 0.77 | 1.00 | 0.77 | 0.72 | 1.00 | 0.72 | 0.73 | 1.00 | 0.73 | |
| | TOTAL | 1.29 | 2.00 | 0.65 | 1.17 | 2.00 | 0.59 | 1.30 | 2.00 | 0.65 | |
| NOBLE | CIRCUIT COURT | 1.37 | 1.00 | 1.37 | 0.99 | 1.00 | 0.99 | 1.19 | 1.00 | 1.19 | |
| | SUPERIOR COURT 1 | 1.23 | 1.00 | 1.23 | 1.43 | 1.00 | 1.43 | 1.32 | 1.00 | 1.32 | |
| | SUPERIOR COURT 2 | 1.35 | 1.00 | 1.35 | 1.29 | 1.00 | 1.29 | 1.27 | 1.00 | 1.27 | (13) |
| | TOTAL | 3.95 | 3.00 | 1.32 | 3.71 | 3.00 | 1.24 | 3.77 | 3.00 | 1.26 | |
| ОНЮ | CIRCUIT COURT | 0.15 | 0.20 | 0.74 | 0.13 | 0.20 | 0.65 | 0.14 | 0.20 | 0.71 | (2) |
| | SUPERIOR COURT | 0.33 | 0.40 | 0.82 | 0.35 | 0.40 | 0.88 | 0.38 | 0.40 | 0.96 | (10) |
| | TOTAL | 0.48 | 0.60 | 0.79 | 0.48 | 0.60 | 0.80 | 0.53 | 0.60 | 0.84 | |
| ORANGE | CIRCUIT COURT | 1.10 | 1.00 | 1.10 | 1.01 | 1.00 | 1.01 | 0.99 | 1.00 | 0.99 | |
| | SUPERIOR COURT | 1.25 | 1.00 | 1.25 | 1.14 | 1.00 | 1.14 | 1.11 | 1.00 | 1.11 | |
| | TOTAL | 2.35 | 2.00 | 1.18 | 2.16 | 2.00 | 1.08 | 2.10 | 2.00 | 1.05 | |
| OWEN | CIRCUIT COURT | 1.49 | 1.75 | 0.85 | 1.67 | 2.00 | 0.83 | 1.58 | 1.70 | 0.93 | (13) |
| | TOTAL | 1.49 | 1.75 | 0.85 | 1.67 | 2.00 | 0.83 | 1.58 | 1.70 | 0.93 | |
| PARKE | CIRCUIT COURT | 1.43 | 1.00 | 1.43 | 1.25 | 1.00 | 1.25 | 1.72 | 1.00 | 1.72 | (13) |
| | TOTAL | 1.43 | 1.00 | 1.43 | 1.25 | 1.00 | 1.25 | 1.72 | 1.00 | 1.72 | |

| | | | 2008 | | | 2007 | | | 2006 | | |
|------------|------------------|-------|-------|------|-------|-------|------|-------|-------|------|------|
| County | Court Name | Need | Have | Util | Need | Have | Util | Need | Have | Util | Note |
| PERRY | CIRCUIT COURT | 2.06 | 2.00 | 1.03 | 1.73 | 2.00 | 0.86 | 1.69 | 1.00 | 1.69 | (13) |
| | TOTAL | 2.06 | 2.00 | 1.03 | 1.73 | 2.00 | 0.86 | 1.69 | 1.00 | 1.69 | |
| PIKE | CIRCUIT COURT | 1.26 | 1.50 | 0.84 | 1.32 | 1.50 | 0.88 | 1.13 | 1.50 | 0.76 | |
| | TOTAL | 1.26 | 1.50 | 0.84 | 1.32 | 1.50 | 0.88 | 1.13 | 1.50 | 0.76 | |
| PORTER | CIRCUIT COURT | 2.55 | 2.00 | 1.28 | 2.29 | 2.00 | 1.15 | 2.20 | 2.00 | 1.10 | |
| | SUPERIOR COURT 1 | 2.57 | 2.00 | 1.29 | 2.47 | 2.00 | 1.24 | 2.43 | 2.00 | 1.21 | |
| | SUPERIOR COURT 2 | 2.38 | 2.00 | 1.19 | 2.30 | 2.00 | 1.15 | 2.30 | 2.00 | 1.15 | |
| | SUPERIOR COURT 3 | 1.41 | 1.00 | 1.41 | 1.21 | 1.00 | 1.21 | 1.16 | 1.00 | 1.16 | (13) |
| | SUPERIOR COURT 4 | 1.20 | 1.00 | 1.20 | 1.40 | 1.00 | 1.40 | 1.53 | 1.00 | 1.53 | |
| | SUPERIOR COURT 6 | 1.61 | 1.00 | 1.61 | 1.83 | 1.00 | 1.83 | 1.65 | 1.00 | 1.65 | |
| | TOTAL | 11.72 | 9.00 | 1.30 | 11.50 | 9.00 | 1.28 | 11.27 | 9.00 | 1.30 | |
| POSEY | CIRCUIT COURT | 0.93 | 1.00 | 0.93 | 0.90 | 1.00 | 0.90 | 0.74 | 1.00 | 0.74 | |
| | SUPERIOR COURT | 0.65 | 1.00 | 0.65 | 0.83 | 1.00 | 0.83 | 0.68 | 1.00 | 0.68 | |
| | TOTAL | 1.58 | 2.00 | 0.79 | 1.73 | 2.00 | 0.86 | 1.42 | 2.00 | 0.71 | |
| PULASKI | CIRCUIT COURT | 0.81 | 1.00 | 0.81 | 0.86 | 1.00 | 0.86 | 0.70 | 1.00 | 0.70 | |
| | SUPERIOR COURT | 0.43 | 1.00 | 0.43 | 0.58 | 1.00 | 0.58 | 0.51 | 1.00 | 0.51 | |
| | TOTAL | 1.23 | 2.00 | 0.62 | 1.44 | 2.00 | 0.72 | 1.21 | 2.00 | 0.60 | |
| PUTNAM | CIRCUIT COURT | 1.53 | 1.03 | 1.48 | 1.51 | 1.50 | 1.01 | 1.59 | 1.10 | 1.44 | |
| | SUPERIOR COURT | 1.53 | 1.00 | 1.53 | 1.41 | 1.00 | 1.41 | 1.47 | 1.00 | 1.47 | |
| | TOTAL | 3.06 | 2.03 | 1.51 | 2.92 | 2.50 | 1.17 | 3.06 | 2.10 | 1.46 | |
| RANDOLPH | CIRCUIT COURT | 0.98 | 1.00 | 0.98 | 1.03 | 1.00 | 1.03 | 0.98 | 1.00 | 0.98 | |
| | SUPERIOR COURT | 0.78 | 1.00 | 0.78 | 0.69 | 1.00 | 0.69 | 0.72 | 1.00 | 0.72 | |
| | TOTAL | 1.77 | 2.00 | 0.88 | 1.71 | 2.00 | 0.86 | 1.70 | 2.00 | 0.85 | |
| RIPLEY | CIRCUIT COURT | 1.04 | 1.00 | 1.04 | 1.07 | 1.00 | 1.07 | 0.97 | 1.00 | 0.97 | |
| | SUPERIOR COURT | 0.64 | 1.00 | 0.64 | 0.60 | 1.00 | 0.60 | 0.61 | 1.00 | 0.61 | |
| | TOTAL | 1.68 | 2.00 | 0.84 | 1.67 | 2.00 | 0.84 | 1.58 | 2.00 | 0.79 | |
| RUSH | CIRCUIT COURT | 0.71 | 1.00 | 0.71 | 0.73 | 1.00 | 0.73 | 0.51 | 1.00 | 0.51 | |
| | SUPERIOR COURT | 0.70 | 1.00 | 0.70 | 0.71 | 1.00 | 0.71 | 0.69 | 1.00 | 0.69 | |
| | TOTAL | 1.41 | 2.00 | 0.71 | 1.45 | 2.00 | 0.72 | 1.20 | 2.00 | 0.60 | |
| ST. JOSEPH | CIRCUIT COURT | 3.60 | 3.00 | 1.20 | 3.63 | 3.00 | 1.21 | 3.03 | 3.00 | 1.01 | |
| | SUPERIOR COURT 1 | 1.89 | 1.25 | 1.51 | 2.32 | 1.25 | 1.86 | 2.06 | 1.25 | 1.65 | |
| | SUPERIOR COURT 2 | 2.07 | 1.25 | 1.65 | 2.03 | 1.25 | 1.62 | 1.99 | 1.25 | 1.59 | |
| | SUPERIOR COURT 3 | 1.96 | 1.25 | 1.56 | 1.76 | 1.25 | 1.41 | 2.03 | 1.25 | 1.63 | |
| | SUPERIOR COURT 4 | 1.35 | 1.33 | 1.01 | 1.47 | 1.33 | 1.11 | 1.50 | 1.33 | 1.13 | |
| | SUPERIOR COURT 5 | 1.91 | 1.00 | 1.91 | 1.53 | 1.00 | 1.53 | 1.61 | 1.00 | 1.61 | |
| | SUPERIOR COURT 6 | 1.47 | 1.33 | 1.10 | 1.48 | 1.33 | 1.11 | 1.54 | 1.33 | 1.16 | |
| | SUPERIOR COURT 7 | 1.44 | 1.33 | 1.08 | 1.48 | 1.33 | 1.11 | 1.49 | 1.33 | 1.12 | |
| | SUPERIOR COURT 8 | 1.96 | 1.25 | 1.57 | 2.08 | 1.25 | 1.66 | 2.26 | 1.25 | 1.81 | (13) |
| | PROBATE COURT | 6.91 | 4.00 | 1.73 | 6.33 | 4.00 | 1.58 | 5.08 | 4.00 | 1.27 | |
| | TOTAL | 24.55 | 16.99 | 1.45 | 24.10 | 16.99 | 1.42 | 22.59 | 16.99 | 1.40 | |
| SCOTT | CIRCUIT COURT | 1.58 | 1.10 | 1.44 | 1.49 | 1.13 | 1.32 | 1.56 | 1.14 | 1.37 | |
| | SUPERIOR COURT | 1.40 | 1.07 | 1.31 | 1.31 | 1.07 | 1.23 | 1.49 | 1.07 | 1.40 | |
| | TOTAL | 2.98 | 2.17 | 1.38 | 2.81 | 2.20 | 1.28 | 3.06 | 2.21 | 1.38 | |

| | | | 2008 | | | 2007 | | | 2006 | | |
|-------------|------------------|-------|-------|------|-------|-------|------|-------|-------|------|------|
| County | Court Name | Need | Have | Util | Need | Have | Util | Need | Have | Util | Note |
| SHELBY | CIRCUIT COURT | 1.24 | 1.00 | 1.24 | 1.19 | 1.00 | 1.19 | 1.18 | 1.00 | 1.18 | |
| | SUPERIOR COURT 1 | 1.54 | 1.00 | 1.54 | 1.67 | 1.00 | 1.67 | 1.63 | 1.00 | 1.63 | |
| | SUPERIOR COURT 2 | 1.50 | 1.00 | 1.50 | 1.31 | 1.00 | 1.31 | 1.31 | 1.00 | 1.31 | |
| | TOTAL | 4.29 | 3.00 | 1.43 | 4.17 | 3.00 | 1.39 | 4.12 | 3.00 | 1.37 | |
| SPENCER | CIRCUIT COURT | 1.60 | 1.00 | 1.60 | 1.49 | 1.00 | 1.49 | 1.49 | 1.00 | 1.49 | |
| | TOTAL | 1.60 | 1.00 | 1.60 | 1.49 | 1.00 | 1.49 | 1.49 | 1.00 | 1.49 | |
| STARKE | CIRCUIT COURT | 1.66 | 2.00 | 0.83 | 1.59 | 2.00 | 0.80 | 1.40 | 2.00 | 0.70 | |
| | TOTAL | 1.66 | 2.00 | 0.83 | 1.59 | 2.00 | 0.80 | 1.40 | 2.00 | 0.70 | |
| STEUBEN | CIRCUIT COURT | 1.31 | 1.50 | 0.88 | 1.09 | 1.50 | 0.73 | 1.24 | 1.50 | 0.82 | |
| | SUPERIOR COURT | 1.74 | 1.50 | 1.16 | 1.78 | 1.50 | 1.19 | 1.70 | 1.50 | 1.13 | |
| | TOTAL | 3.06 | 3.00 | 1.02 | 2.87 | 3.00 | 0.96 | 2.93 | 3.00 | 0.98 | |
| SULLIVAN | CIRCUIT COURT | 1.07 | 1.50 | 0.71 | 0.96 | 1.50 | 0.64 | 0.92 | 1.50 | 0.61 | (14) |
| | SUPERIOR COURT | 1.08 | 1.50 | 0.72 | 1.00 | 1.50 | 0.67 | 1.04 | 1.50 | 0.69 | (14) |
| | TOTAL | 2.15 | 3.00 | 0.72 | 1.96 | 3.00 | 0.65 | 1.96 | 3.00 | 0.65 | |
| SWITZERLAND | CIRCUIT COURT | 0.31 | 0.07 | 4.39 | 0.05 | 0.07 | 0.70 | 0.06 | 0.07 | 0.80 | (5) |
| | SUPERIOR COURT | 0.69 | 0.60 | 1.15 | 0.89 | 0.60 | 1.48 | 0.94 | 0.60 | 1.56 | (10) |
| | TOTAL | 1.00 | 0.67 | 1.49 | 0.94 | 0.67 | 1.40 | 0.99 | 0.67 | 1.18 | |
| TIPPECANOE | CIRCUIT COURT | 1.89 | 1.14 | 1.65 | 2.01 | 1.14 | 1.76 | 2.17 | 1.20 | 1.81 | |
| | SUPERIOR COURT 1 | 1.78 | 1.00 | 1.78 | 1.69 | 1.09 | 1.55 | 2.17 | 1.22 | 1.78 | |
| | SUPERIOR COURT 2 | 2.17 | 1.25 | 1.73 | 1.85 | 1.15 | 1.61 | 2.07 | 1.20 | 1.73 | |
| | SUPERIOR COURT 3 | 2.04 | 1.80 | 1.13 | 2.25 | 1.80 | 1.25 | 3.54 | 1.70 | 2.08 | (12) |
| | SUPERIOR COURT 4 | 1.48 | 1.10 | 1.34 | 1.85 | 1.24 | 1.50 | 1.37 | 1.33 | 1.03 | |
| | SUPERIOR COURT 5 | 1.55 | 1.10 | 1.41 | 1.97 | 1.28 | 1.54 | 2.12 | 1.12 | 1.89 | |
| | SUPERIOR COURT 6 | 1.82 | 1.10 | 1.65 | 1.84 | 1.31 | 1.40 | 1.70 | 1.23 | 1.38 | (13) |
| | TOTAL | 12.72 | 8.49 | 1.50 | 13.46 | 9.01 | 1.49 | 15.13 | 9.00 | 1.67 | |
| TIPTON | CIRCUIT COURT | 1.34 | 1.10 | 1.22 | 0.85 | 1.10 | 0.78 | 0.78 | 1.25 | 0.62 | |
| | TOTAL | 1.34 | 1.10 | 1.22 | 0.85 | 1.10 | 0.78 | 0.78 | 1.25 | 0.62 | |
| UNION | CIRCUIT COURT | 0.75 | 1.00 | 0.75 | 0.70 | 1.00 | 0.70 | 0.82 | 1.00 | 0.82 | |
| | TOTAL | 0.75 | 1.00 | 0.75 | 0.70 | 1.00 | 0.70 | 0.82 | 1.00 | 0.82 | |
| VANDERBURGH | CIRCUIT COURT | 2.95 | 2.00 | 1.47 | 3.16 | 2.00 | 1.58 | 3.23 | 2.00 | 1.62 | |
| | SUPERIOR COURT 1 | 2.88 | 1.53 | 1.88 | 2.39 | 1.67 | 1.43 | 2.39 | 1.67 | 1.43 | |
| | SUPERIOR COURT 2 | 2.85 | 1.53 | 1.86 | 2.20 | 1.67 | 1.32 | 2.21 | 1.67 | 1.32 | (13) |
| | SUPERIOR COURT 3 | 2.73 | 1.53 | 1.79 | 2.36 | 1.67 | 1.41 | 2.39 | 1.67 | 1.43 | |
| | SUPERIOR COURT 4 | 3.12 | 2.00 | 1.56 | 2.89 | 2.00 | 1.45 | 2.92 | 2.00 | 1.46 | (12) |
| | SUPERIOR COURT 5 | 2.84 | 1.53 | 1.86 | 2.38 | 1.67 | 1.43 | 2.37 | 1.67 | 1.42 | |
| | SUPERIOR COURT 6 | 2.85 | 1.53 | 1.87 | 2.38 | 1.67 | 1.42 | 2.40 | 1.67 | 1.43 | |
| | SUPERIOR COURT 7 | 2.87 | 1.53 | 1.88 | 2.40 | 1.67 | 1.44 | 2.39 | 1.67 | 1.43 | |
| | TOTAL | 23.09 | 13.18 | 1.75 | 20.16 | 14.02 | 1.44 | 20.30 | 14.02 | 1.44 | |
| VERMILLION | CIRCUIT COURT | 1.11 | 1.00 | 1.11 | 1.12 | 1.00 | 1.12 | 1.15 | 1.00 | 1.15 | |
| | TOTAL | 1.11 | 1.00 | 1.11 | 1.12 | 1.00 | 1.12 | 1.15 | 1.00 | 1.15 | |

| | | | 2008 | | | 2007 | | | 2006 | | |
|--------------|--------------------------|-------|-------|------|-------|-------|------|-------|-------|------|--------|
| County | Court Name | Need | Have | Util | Need | Have | Util | Need | Have | Util | Note |
| VIGO | CIRCUIT COURT/SUPERIOR 3 | 2.47 | 2.30 | 1.07 | 2.43 | 2.30 | 1.06 | 2.71 | 2.30 | 1.18 | (11,12 |
| | SUPERIOR COURT 1 | 1.12 | 1.00 | 1.12 | 1.14 | 1.00 | 1.14 | 1.13 | 1.00 | 1.13 | |
| | SUPERIOR COURT 2 | 1.26 | 1.00 | 1.26 | 1.23 | 1.00 | 1.23 | 1.11 | 1.05 | 1.06 | |
| | SUPERIOR COURT 4 | 1.72 | 1.00 | 1.72 | 1.58 | 1.00 | 1.58 | 1.49 | 1.00 | 1.49 | |
| | SUPERIOR COURT 5 | 1.83 | 1.00 | 1.83 | 1.68 | 1.00 | 1.68 | 1.51 | 1.00 | 1.51 | (13) |
| | SUPERIOR COURT 6 | 1.39 | 1.00 | 1.39 | 1.44 | 1.00 | 1.44 | 1.07 | 1.00 | 1.07 | |
| | TOTAL | 9.80 | 7.30 | 1.34 | 9.50 | 7.30 | 1.30 | 7.96 | 6.35 | 1.25 | |
| WABASH | CIRCUIT COURT | 1.44 | 1.00 | 1.44 | 1.32 | 1.00 | 1.32 | 1.52 | 1.05 | 1.45 | |
| | SUPERIOR COURT | 1.31 | 1.00 | 1.31 | 1.16 | 1.00 | 1.16 | 1.16 | 1.00 | 1.16 | (13) |
| | TOTAL | 2.75 | 2.00 | 1.38 | 2.49 | 2.00 | 1.24 | 2.68 | 2.05 | 1.30 | |
| WARREN | CIRCUIT COURT | 0.63 | 1.00 | 0.63 | 0.49 | 1.00 | 0.49 | 0.50 | 1.00 | 0.50 | |
| | TOTAL | 0.63 | 1.00 | 0.63 | 0.49 | 1.00 | 0.49 | 0.50 | 1.00 | 0.50 | |
| WARRICK | CIRCUIT COURT | 1.23 | 1.00 | 1.23 | 1.45 | 1.00 | 1.45 | 1.25 | 1.00 | 1.25 | |
| | SUPERIOR COURT 1 | 1.19 | 1.00 | 1.19 | 1.30 | 1.00 | 1.30 | 1.13 | 1.00 | 1.13 | (13) |
| | SUPERIOR COURT 2 | 1.04 | 1.00 | 1.04 | 1.39 | 1.00 | 1.39 | 1.12 | 1.00 | 1.12 | |
| | TOTAL | 3.46 | 3.00 | 1.15 | 4.13 | 3.00 | 1.38 | 3.51 | 3.00 | 1.17 | |
| WASHINGTON | CIRCUIT COURT | 1.08 | 1.00 | 1.08 | 1.10 | 1.00 | 1.10 | 1.21 | 1.00 | 1.21 | |
| | SUPERIOR COURT | 1.14 | 1.00 | 1.14 | 1.09 | 1.00 | 1.09 | 0.92 | 1.00 | 0.92 | |
| | TOTAL | 2.23 | 2.00 | 1.11 | 2.19 | 2.00 | 1.09 | 2.13 | 2.00 | 1.06 | |
| WAYNE | CIRCUIT COURT | 1.40 | 1.30 | 1.07 | 1.31 | 1.35 | 0.97 | 1.40 | 1.00 | 1.40 | |
| | SUPERIOR COURT 1 | 1.40 | 1.30 | 1.08 | 1.29 | 1.35 | 0.96 | 1.37 | 1.00 | 1.37 | |
| | SUPERIOR COURT 2 | 1.45 | 1.30 | 1.11 | 1.12 | 1.33 | 0.84 | 1.36 | 1.00 | 1.36 | (14) |
| | SUPERIOR COURT 3 | 2.36 | 2.00 | 1.18 | 2.30 | 2.00 | 1.15 | 1.96 | 2.00 | 0.98 | |
| | TOTAL | 6.61 | 5.90 | 1.12 | 6.02 | 6.03 | 1.00 | 6.09 | 5.00 | 1.28 | |
| WELLS | CIRCUIT COURT | 0.90 | 1.00 | 0.90 | 0.92 | 1.00 | 0.92 | 0.93 | 1.00 | 0.93 | |
| | SUPERIOR COURT | 0.78 | 1.00 | 0.78 | 0.71 | 1.00 | 0.71 | 0.79 | 1.00 | 0.79 | |
| | TOTAL | 1.68 | 2.00 | 0.84 | 1.63 | 2.00 | 0.82 | 1.72 | 2.00 | 0.86 | |
| WHITE | CIRCUIT COURT | 1.01 | 1.00 | 1.01 | 0.83 | 1.00 | 0.83 | 0.90 | 1.00 | 0.90 | |
| | SUPERIOR COURT | 1.08 | 1.00 | 1.08 | 1.00 | 1.00 | 1.00 | 0.99 | 1.00 | 0.99 | |
| | TOTAL | 2.09 | 2.00 | 1.04 | 1.83 | 2.00 | 0.91 | 1.89 | 2.00 | 0.95 | |
| WHITLEY | CIRCUIT COURT | 1.18 | 1.00 | 1.18 | 1.19 | 1.00 | 1.19 | 1.04 | 1.00 | 1.04 | |
| | SUPERIOR COURT | 1.17 | 1.00 | 1.17 | 1.15 | 1.00 | 1.15 | 1.13 | 1.00 | 1.13 | |
| | TOTAL | 2.34 | 2.00 | 1.17 | 2.34 | 2.00 | 1.17 | 2.17 | 2.00 | 1.09 | |
| STATE TOTALS | | 537.7 | 431.8 | 1.25 | 521.7 | 429.4 | 1.21 | 515.8 | 418.8 | 1.23 | |

2008 WEIGHTED CASELOAD MEASURES NOTES

(1) Bartholomew County's Caseload Allocation Plan began July 1, 2008. The following is a projection of what the Have and Utilization would have been, if the plan were in place for the entire 2008 year:

| Bartholomew Circuit Court | Have | 2.10 | Utilization | 1.07 |
|---------------------------|------|------|-------------|------|
| Bartholomew Sup. Court 1 | Have | 1.01 | Utilization | 1.35 |
| Bartholomew Sup. Court 2 | Have | 2.05 | Utilization | 1.04 |

- (2) Dearborn Circuit Court and Ohio Circuit Court share a judge.
- (3) Floyd County received a new Superior Court for 2009.
- (4) Floyd County Court became Superior Court 2 as of January 1, 2009.
- (5) The Jefferson Circuit and the Switzerland Circuit Courts share a judge. As of January 1, 2009, the Jefferson County and Switzerland County joint fifth judicial circuit was abolished; Jefferson County constitutes and continues in the fifth judicial circuit and Switzerland County constitutes a new ninety-first circuit.
- (6) As of January 1, 2009, Franklin County received a second Circuit Court.
- (7) As of January 1, 2009, Madison County Courts became Superior Court 4 and Superior Court 5.
- (8) Marion County Criminal Court 11 functions as an Initial Hearing Court. The cases are considered filed in the Court in which they are finally heard. Criminal Court 11 was not included in Marion County's totals or averages.
- (9) As of January 1, 2009, Miami County received a second Superior Court.
- (10) Ohio Superior Court and Switzerland Superior Court share a judge. As of January 1, 2009, the Ohio County and Switzerland County joint Superior Court was abolished.
- (11) Vigo Circuit and Superior Court 3 are combined courts.
- (12 & 13) Indicates a Drug Court. The reported data does not fully reflect the extra time associated with processing Drug Court cases. The Drug Court process is currently being studied. (12) represents a Juvenile Drug Court and (13) represents an Adult Drug Court.
- (14) Indicates a case was filed in 2008 where the Death Penalty or Life Without Parole was requested.
- (15) Indicates a new court started January 1, 2008.

2008 TEMPORARY, ADJUSTED WEIGHTED CASELOAD REPORT

For 2008, we have calculated the temporary, adjusted weighted caseload utilization figures. These temporary, adjusted statistics have been calculated by:

- Adding to the court's total minutes the cases in which the reporting judge assumed jurisdiction as special judge in other courts
- Adding to the court's total minutes the venued in and transferred in cases
- Adding to the reporting courts total minutes the time that senior judges serve in the reporting court

- Subtracting from the court's total minutes the number of cases in which another judge assumed jurisdiction as special judge in the reporting court
- Subtracting from the court's total minutes the venued out and transferred out cases.

| | | | 8 WEIGH DAD MEA | | 2008 TEMPORARY ADJUSTED WEIGHTED CASELOAD MEASURES | | | | |
|-------------|------------------|-------|--------------------|------|--|-------|------|----------|--|
| COUNTY | COURT NAME | NEED | HAVE | UTIL | NEED | HAVE | UTIL | % CHANGE | |
| ADAMS | CIRCUIT COURT | 0.96 | 1.00 | 0.96 | 0.98 | 1.06 | 0.92 | -3.69% | |
| | SUPERIOR COURT | 0.72 | 1.00 | 0.72 | 0.71 | 1.05 | 0.68 | -5.77% | |
| | Total/Average | 1.68 | 2.00 | 0.84 | 1.70 | 2.11 | 0.80 | -4.49% | |
| ALLEN | CIRCUIT COURT | 4.21 | 3.00 | 1.40 | 4.30 | 3.15 | 1.37 | -2.63% | |
| | SUPERIOR COURT 1 | 2.29 | 2.00 | 1.14 | 2.27 | 2.03 | 1.12 | -2.23% | |
| | SUPERIOR COURT 2 | 2.26 | 2.00 | 1.13 | 2.22 | 2.01 | 1.11 | -2.26% | |
| | SUPERIOR COURT 3 | 2.25 | 2.00 | 1.12 | 2.21 | 2.00 | 1.11 | -1.47% | |
| | SUPERIOR COURT 4 | 2.92 | 2.00 | 1.46 | 2.92 | 2.17 | 1.35 | -7.72% | |
| | SUPERIOR COURT 5 | 3.01 | 2.00 | 1.50 | 3.01 | 2.00 | 1.50 | -0.03% | |
| | SUPERIOR COURT 6 | 2.76 | 2.00 | 1.38 | 2.76 | 2.00 | 1.38 | 0.00% | |
| | SUPERIOR COURT 7 | 3.12 | 3.00 | 1.04 | 3.25 | 3.29 | 0.99 | -5.09% | |
| | SUPERIOR COURT 8 | 3.86 | 3.00 | 1.29 | 3.76 | 3.20 | 1.17 | -8.73% | |
| | SUPERIOR COURT 9 | 2.46 | 2.00 | 1.23 | 2.43 | 2.00 | 1.21 | -1.24% | |
| | Total/Average | 29.14 | 23.00 | 1.27 | 29.12 | 23.84 | 1.22 | -3.56% | |
| BARTHOLOMEW | CIRCUIT COURT | 2.27 | 2.10 | 1.08 | 2.29 | 2.10 | 1.09 | 0.92% | |
| | SUPERIOR COURT 1 | 1.69 | 1.01 | 1.68 | 1.65 | 1.01 | 1.63 | -2.64% | |
| | SUPERIOR COURT 2 | 2.31 | 2.05 | 1.13 | 2.23 | 2.08 | 1.08 | -4.65% | |
| | Total/Average | 6.28 | 5.16 | 1.22 | 6.17 | 5.19 | 1.19 | -2.14% | |
| BENTON | CIRCUIT COURT | 0.50 | 1.00 | 0.50 | 0.57 | 1.04 | 0.55 | 8.54% | |
| | Total/Average | 0.50 | 1.00 | 0.50 | 0.57 | 1.04 | 0.55 | 8.54% | |
| BLACKFORD | CIRCUIT COURT | 0.54 | 1.00 | 0.54 | 0.51 | 1.03 | 0.49 | -8.21% | |
| | SUPERIOR COURT | 0.44 | 1.00 | 0.44 | 0.43 | 1.00 | 0.43 | -0.77% | |
| | Total/Average | 0.97 | 2.00 | 0.49 | 0.94 | 2.03 | 0.46 | -4.77% | |
| BOONE | CIRCUIT COURT | 1.69 | 1.75 | 0.97 | 1.65 | 1.75 | 0.94 | -2.28% | |
| | SUPERIOR COURT 1 | 1.01 | 1.00 | 1.01 | 1.01 | 1.00 | 1.01 | -0.84% | |
| | SUPERIOR COURT 2 | 1.28 | 1.25 | 1.02 | 1.29 | 1.25 | 1.04 | 1.27% | |
| | Total/Average | 3.98 | 4.00 | 1.00 | 3.95 | 4.00 | 0.99 | -0.78% | |
| BROWN | CIRCUIT COURT | 1.18 | 2.00 | 0.59 | 1.17 | 2.00 | 0.59 | -0.53% | |
| | Total/Average | 1.18 | 2.00 | 0.59 | 1.17 | 2.00 | 0.59 | -0.53% | |
| CARROLL | CIRCUIT COURT | 0.66 | 1.00 | 0.66 | 0.71 | 1.02 | 0.70 | 6.53% | |
| | SUPERIOR COURT | 0.58 | 1.00 | 0.58 | 0.60 | 1.00 | 0.60 | 2.96% | |
| | Total/Average | 1.24 | 2.00 | 0.62 | 1.31 | 2.02 | 0.65 | 4.93% | |
| CASS | CIRCUIT COURT | 0.92 | 1.00 | 0.92 | 0.92 | 1.07 | 0.86 | -6.49% | |
| | SUPERIOR COURT 1 | 1.26 | 1.00 | 1.26 | 1.28 | 1.08 | 1.19 | -6.04% | |
| | SUPERIOR COURT 2 | 1.10 | 1.00 | 1.10 | 1.14 | 1.41 | 0.81 | -26.52% | |
| | Total/Average | 3.28 | 3.00 | 1.09 | 3.34 | 3.56 | 0.94 | -14.22% | |
| CLARK | CIRCUIT COURT | 2.14 | 1.10 | 1.95 | 2.08 | 1.17 | 1.78 | -8.50% | |
| | SUPERIOR COURT 1 | 2.58 | 1.60 | 1.61 | 2.55 | 1.69 | 1.51 | -6.31% | |
| | SUPERIOR COURT 2 | 2.16 | 1.00 | 2.16 | 2.16 | 1.09 | 1.97 | -8.79% | |
| | SUPERIOR COURT 3 | 3.63 | 1.50 | 2.42 | 3.65 | 1.71 | 2.13 | -12.03% | |
| | Total/Average | 10.52 | 5.20 | 2.02 | 10.44 | 5.66 | 1.84 | -8.86% | |

| | | | 8 WEIGH | | 2008 TEMPORARY ADJUSTED WEIGHTED CASELOAD MEASURES | | | | | |
|----------|------------------|-------|---------|------|---|-------|------|----------|--|--|
| COUNTY | COURT NAME | NEED | HAVE | UTIL | NEED | HAVE | UTIL | % CHANGE | | |
| CLAY | CIRCUIT COURT | 1.14 | 1.00 | 1.14 | 1.14 | 1.02 | 1.12 | -1.96% | | |
| | SUPERIOR COURT | 1.08 | 1.00 | 1.08 | 1.11 | 1.00 | 1.11 | 2.06% | | |
| | Total/Average | 2.22 | 2.00 | 1.11 | 2.25 | 2.02 | 1.11 | 0.01% | | |
| CLINTON | CIRCUIT COURT | 1.29 | 1.00 | 1.29 | 1.25 | 1.07 | 1.17 | -9.39% | | |
| | SUPERIOR COURT | 1.34 | 1.00 | 1.34 | 1.33 | 1.13 | 1.18 | -12.02% | | |
| | Total/Average | 2.63 | 2.00 | 1.31 | 2.58 | 2.20 | 1.17 | -10.72% | | |
| CRAWFORD | CIRCUIT COURT | 0.95 | 1.00 | 0.95 | 1.15 | 1.04 | 1.10 | 16.04% | | |
| | Total/Average | 0.95 | 1.00 | 0.95 | 1.15 | 1.04 | 1.10 | 16.04% | | |
| DAVIESS | CIRCUIT COURT | 1.05 | 1.00 | 1.05 | 1.05 | 1.11 | 0.94 | -10.08% | | |
| | SUPERIOR COURT | 1.43 | 1.00 | 1.43 | 1.42 | 1.11 | 1.28 | -10.22% | | |
| | Total/Average | 2.48 | 2.00 | 1.24 | 2.47 | 2.22 | 1.11 | -10.15% | | |
| DEARBORN | CIRCUIT COURT | 1.72 | 1.30 | 1.32 | 1.76 | 1.42 | 1.24 | -6.21% | | |
| | SUPERIOR COURT 1 | 1.01 | 1.10 | 0.92 | 1.01 | 1.16 | 0.87 | -5.22% | | |
| | SUPERIOR COURT 2 | 1.29 | 1.00 | 1.29 | 1.29 | 1.10 | 1.18 | -9.25% | | |
| | Total/Average | 4.03 | 3.40 | 1.19 | 4.06 | 3.67 | 1.11 | -6.71% | | |
| DECATUR | CIRCUIT COURT | 1.26 | 1.00 | 1.26 | 1.23 | 1.00 | 1.23 | -2.20% | | |
| | SUPERIOR COURT | 0.88 | 1.00 | 0.88 | 0.87 | 1.00 | 0.87 | -1.27% | | |
| | Total/Average | 2.14 | 2.00 | 1.07 | 2.10 | 2.00 | 1.05 | -1.82% | | |
| DEKALB | CIRCUIT COURT | 1.24 | 1.00 | 1.24 | 1.23 | 1.02 | 1.21 | -2.43% | | |
| | SUPERIOR COURT 1 | 1.23 | 1.00 | 1.23 | 1.21 | 1.04 | 1.16 | -5.53% | | |
| | SUPERIOR COURT 2 | 1.28 | 1.00 | 1.28 | 1.34 | 1.00 | 1.34 | 4.39% | | |
| | Total/Average | 3.75 | 3.00 | 1.25 | 3.78 | 3.06 | 1.24 | -1.20% | | |
| DELAWARE | CIRCUIT COURT 1 | 1.50 | 1.25 | 1.20 | 1.54 | 1.25 | 1.23 | 2.69% | | |
| | CIRCUIT COURT 2 | 2.38 | 2.55 | 0.93 | 2.37 | 2.55 | 0.93 | -0.23% | | |
| | CIRCUIT COURT 3 | 1.24 | 1.40 | 0.89 | 1.21 | 1.40 | 0.86 | -2.46% | | |
| | CIRCUIT COURT 4 | 1.64 | 1.35 | 1.21 | 1.70 | 1.38 | 1.24 | 2.20% | | |
| | CIRCUIT COURT 5 | 1.28 | 1.45 | 0.88 | 1.24 | 1.49 | 0.83 | -5.36% | | |
| | Total/Average | 8.03 | 8.00 | 1.00 | 8.07 | 8.07 | 1.00 | -0.36% | | |
| DUBOIS | CIRCUIT COURT | 1.63 | 1.00 | 1.63 | 1.65 | 1.12 | 1.48 | -9.32% | | |
| | SUPERIOR COURT | 1.42 | 1.00 | 1.42 | 1.44 | 1.21 | 1.19 | -16.35% | | |
| | Total/Average | 3.04 | 2.00 | 1.52 | 3.09 | 2.33 | 1.32 | -12.97% | | |
| ELKHART | CIRCUIT COURT | 3.49 | 2.05 | 1.70 | 3.50 | 2.29 | 1.53 | -10.14% | | |
| | SUPERIOR COURT 1 | 1.84 | 1.30 | 1.41 | 1.97 | 1.33 | 1.48 | 4.59% | | |
| | SUPERIOR COURT 2 | 2.11 | 1.55 | 1.36 | 2.17 | 1.62 | 1.34 | -1.51% | | |
| | SUPERIOR COURT 3 | 1.46 | 1.08 | 1.36 | 1.49 | 1.17 | 1.28 | -5.81% | | |
| | SUPERIOR COURT 4 | 1.67 | 1.02 | 1.64 | 1.66 | 1.03 | 1.62 | -1.32% | | |
| | SUPERIOR COURT 5 | 2.13 | 1.15 | 1.85 | 2.12 | 1.19 | 1.78 | -3.59% | | |
| | SUPERIOR COURT 6 | 3.22 | 1.85 | 1.74 | 3.32 | 1.85 | 1.79 | 3.02% | | |
| | Total/Average | 15.93 | 10.00 | 1.59 | 16.23 | 10.47 | 1.55 | -2.65% | | |

| | | | 8 WEIGH DAD MEA | | 2008 TEMPORARY ADJUSTED WEIGHTED CASELOAD MEASURES | | | | |
|----------|------------------|-------|--------------------|------|--|-------|------|----------|--|
| COUNTY | COURT NAME | NEED | HAVE | UTIL | NEED | HAVE | UTIL | % CHANGE | |
| FAYETTE | CIRCUIT COURT | 1.30 | 1.00 | 1.30 | 1.30 | 1.08 | 1.20 | -7.66% | |
| | SUPERIOR COURT | 1.21 | 1.00 | 1.21 | 1.20 | 1.04 | 1.15 | -4.47% | |
| | Total/Average | 2.51 | 2.00 | 1.26 | 2.50 | 2.12 | 1.18 | -6.09% | |
| FLOYD | CIRCUIT COURT | 2.43 | 1.47 | 1.66 | 2.48 | 1.70 | 1.46 | -11.67% | |
| | SUPERIOR COURT 1 | 2.09 | 1.33 | 1.57 | 1.95 | 1.48 | 1.32 | -16.28% | |
| | SUPERIOR COURT 2 | 2.03 | 1.20 | 1.69 | 2.04 | 1.31 | 1.56 | -7.91% | |
| | Total/Average | 6.56 | 4.00 | 1.64 | 6.48 | 4.49 | 1.44 | -12.00% | |
| FOUNTAIN | CIRCUIT COURT | 1.23 | 1.40 | 0.88 | 1.26 | 1.45 | 0.87 | -0.50% | |
| | Total/Average | 1.23 | 1.40 | 0.88 | 1.26 | 1.45 | 0.87 | -0.50% | |
| FRANKLIN | CIRCUIT COURT | 1.43 | 2.00 | 0.72 | 1.42 | 2.00 | 0.71 | -0.43% | |
| | Total/Average | 1.43 | 2.00 | 0.72 | 1.42 | 2.00 | 0.71 | -0.43% | |
| FULTON | CIRCUIT COURT | 0.92 | 1.00 | 0.92 | 0.92 | 1.00 | 0.92 | -0.55% | |
| | SUPERIOR COURT | 1.15 | 1.00 | 1.15 | 1.17 | 1.00 | 1.17 | 1.38% | |
| | Total/Average | 2.07 | 2.00 | 1.04 | 2.09 | 2.00 | 1.04 | 0.52% | |
| GIBSON | CIRCUIT COURT | 1.43 | 1.00 | 1.43 | 1.42 | 1.02 | 1.39 | -2.27% | |
| | SUPERIOR COURT | 1.24 | 1.00 | 1.24 | 1.24 | 1.09 | 1.14 | -8.50% | |
| | Total/Average | 2.67 | 2.00 | 1.33 | 2.66 | 2.11 | 1.26 | -5.49% | |
| GRANT | CIRCUIT COURT | 1.21 | 1.30 | 0.93 | 1.30 | 1.40 | 0.93 | -0.10% | |
| | SUPERIOR COURT 1 | 1.41 | 1.00 | 1.41 | 1.44 | 1.00 | 1.44 | 2.07% | |
| | SUPERIOR COURT 2 | 1.22 | 1.60 | 0.77 | 1.25 | 1.60 | 0.78 | 2.23% | |
| | SUPERIOR COURT 3 | 1.21 | 1.20 | 1.01 | 1.18 | 1.31 | 0.90 | -10.82% | |
| | Total/Average | 5.06 | 5.10 | 0.99 | 5.17 | 5.31 | 0.97 | -1.74% | |
| GREENE | CIRCUIT COURT | 1.25 | 1.00 | 1.25 | 1.22 | 1.09 | 1.11 | -10.55% | |
| | SUPERIOR COURT | 1.17 | 1.00 | 1.17 | 1.17 | 1.10 | 1.06 | -9.29% | |
| | Total/Average | 2.42 | 2.00 | 1.21 | 2.39 | 2.20 | 1.09 | -9.94% | |
| HAMILTON | CIRCUIT COURT | 1.97 | 1.51 | 1.31 | 1.93 | 1.58 | 1.23 | -6.02% | |
| | SUPERIOR COURT 1 | 2.78 | 1.82 | 1.53 | 2.79 | 1.87 | 1.49 | -2.33% | |
| | SUPERIOR COURT 2 | 1.81 | 1.41 | 1.28 | 1.83 | 1.41 | 1.30 | 1.30% | |
| | SUPERIOR COURT 3 | 2.35 | 1.55 | 1.51 | 2.34 | 1.57 | 1.49 | -1.38% | |
| | SUPERIOR COURT 4 | 1.88 | 1.39 | 1.35 | 1.88 | 1.39 | 1.36 | 0.31% | |
| | SUPERIOR COURT 5 | 1.77 | 1.28 | 1.38 | 1.78 | 1.28 | 1.39 | 0.27% | |
| | SUPERIOR COURT 6 | 1.49 | 1.04 | 1.44 | 1.49 | 1.04 | 1.43 | -0.31% | |
| | Total/Average | 14.05 | 10.00 | 1.41 | 14.04 | 10.13 | 1.39 | -1.35% | |
| HANCOCK | CIRCUIT COURT | 1.63 | 1.30 | 1.25 | 1.62 | 1.30 | 1.25 | -0.54% | |
| | SUPERIOR COURT 1 | 1.58 | 1.30 | 1.22 | 1.56 | 1.30 | 1.20 | -1.02% | |
| | SUPERIOR COURT 2 | 1.55 | 1.30 | 1.19 | 1.55 | 1.30 | 1.19 | -0.08% | |
| | Total/Average | 4.76 | 3.90 | 1.22 | 4.73 | 3.90 | 1.21 | -0.55% | |
| HARRISON | CIRCUIT COURT | 1.18 | 1.40 | 0.84 | 1.13 | 1.56 | 0.72 | -13.73% | |
| | SUPERIOR COURT | 1.25 | 1.00 | 1.25 | 1.25 | 1.12 | 1.12 | -10.50% | |
| | Total/Average | 2.43 | 2.40 | 1.01 | 2.38 | 2.68 | 0.89 | -12.07% | |

| | | | B WEIGH | | 2008 TEMPORARY ADJUSTED WEIGHTED CASELOAD MEASURES | | | | |
|------------|------------------|------|---------|------|---|------|------|----------|--|
| COUNTY | COURT NAME | NEED | HAVE | UTIL | NEED | HAVE | UTIL | % CHANGE | |
| HENDRICKS | CIRCUIT COURT | 1.92 | 1.00 | 1.92 | 1.90 | 1.01 | 1.87 | -2.48% | |
| | SUPERIOR COURT 1 | 1.41 | 1.00 | 1.41 | 1.38 | 1.00 | 1.38 | -2.10% | |
| | SUPERIOR COURT 2 | 1.35 | 1.00 | 1.35 | 1.31 | 1.00 | 1.31 | -2.73% | |
| | SUPERIOR COURT 3 | 1.37 | 1.00 | 1.37 | 1.45 | 1.00 | 1.45 | 5.77% | |
| | SUPERIOR COURT 4 | 1.32 | 1.00 | 1.32 | 1.41 | 1.00 | 1.41 | 7.12% | |
| | SUPERIOR COURT 5 | 1.40 | 1.00 | 1.40 | 1.47 | 1.00 | 1.47 | 5.62% | |
| | Total/Average | 8.76 | 6.00 | 1.46 | 8.92 | 6.01 | 1.48 | 1.63% | |
| HENRY | CIRCUIT COURT | 1.56 | 1.30 | 1.20 | 1.59 | 1.34 | 1.18 | -1.19% | |
| | SUPERIOR COURT 1 | 1.21 | 1.25 | 0.97 | 1.20 | 1.30 | 0.92 | -5.19% | |
| | SUPERIOR COURT 2 | 0.99 | 1.00 | 0.99 | 0.98 | 1.00 | 0.98 | -0.30% | |
| l | Total/Average | 3.76 | 3.55 | 1.06 | 3.77 | 3.65 | 1.04 | -2.25% | |
| HOWARD | CIRCUIT COURT | 2.28 | 1.50 | 1.52 | 2.36 | 1.72 | 1.37 | -9.53% | |
| | SUPERIOR COURT 1 | 1.33 | 1.00 | 1.33 | 1.47 | 1.10 | 1.34 | 0.95% | |
| | SUPERIOR COURT 2 | 1.72 | 1.00 | 1.72 | 1.53 | 1.09 | 1.41 | -18.14% | |
| | SUPERIOR COURT 3 | 1.87 | 1.00 | 1.87 | 1.88 | 1.00 | 1.88 | 0.45% | |
| | SUPERIOR COURT 4 | 1.38 | 1.00 | 1.38 | 1.51 | 1.09 | 1.39 | 0.49% | |
| | Total/Average | 8.58 | 5.50 | 1.56 | 8.77 | 6.00 | 1.46 | -6.35% | |
| HUNTINGTON | CIRCUIT COURT | 1.42 | 1.20 | 1.18 | 1.42 | 1.23 | 1.16 | -1.93% | |
| | SUPERIOR COURT | 1.44 | 1.40 | 1.03 | 1.41 | 1.40 | 1.01 | -1.97% | |
| | Total/Average | 2.86 | 2.60 | 1.10 | 2.83 | 2.63 | 1.08 | -1.87% | |
| JACKSON | CIRCUIT COURT | 1.47 | 1.10 | 1.33 | 0.04 | 1.18 | 0.03 | -97.72% | |
| | SUPERIOR COURT 1 | 1.60 | 1.10 | 1.46 | 1.59 | 1.18 | 1.34 | -7.90% | |
| | SUPERIOR COURT 2 | 1.24 | 1.20 | 1.03 | 3.02 | 1.29 | 2.33 | 126.56% | |
| | Total/Average | 4.30 | 3.40 | 1.27 | 4.65 | 3.66 | 1.27 | 0.20% | |
| JASPER | CIRCUIT COURT | 1.62 | 1.00 | 1.62 | 1.57 | 1.19 | 1.32 | -18.48% | |
| | SUPERIOR COURT | 0.95 | 1.00 | 0.95 | 0.98 | 1.09 | 0.90 | -4.82% | |
| | Total/Average | 2.57 | 2.00 | 1.28 | 2.56 | 2.28 | 1.12 | -12.71% | |
| JAY | CIRCUIT COURT | 0.89 | 1.00 | 0.89 | 0.92 | 1.00 | 0.92 | 3.18% | |
| | SUPERIOR COURT | 0.66 | 1.00 | 0.66 | 0.68 | 1.05 | 0.65 | -2.45% | |
| | Total/Average | 1.56 | 2.00 | 0.78 | 1.60 | 2.05 | 0.78 | 0.35% | |
| JEFFERSON | CIRCUIT COURT | 1.77 | 1.00 | 1.77 | 1.76 | 1.03 | 1.71 | -3.27% | |
| | SUPERIOR COURT | 1.36 | 1.00 | 1.36 | 1.37 | 1.06 | 1.30 | -4.66% | |
| | Total/Average | 3.13 | 2.00 | 1.57 | 3.13 | 2.09 | 1.50 | -4.03% | |
| JENNINGS | CIRCUIT COURT | 1.26 | 1.00 | 1.26 | 1.26 | 1.06 | 1.19 | -5.37% | |
| | SUPERIOR COURT | 1.43 | 1.00 | 1.43 | 1.42 | 1.00 | 1.42 | -0.46% | |
| | Total/Average | 2.69 | 2.00 | 1.34 | 2.69 | 2.06 | 1.30 | -3.01% | |
| JOHNSON | CIRCUIT COURT | 3.51 | 2.25 | 1.56 | 3.47 | 2.25 | 1.54 | -1.17% | |
| · | SUPERIOR COURT 1 | 1.85 | 1.25 | 1.48 | 1.83 | 1.25 | 1.46 | -1.08% | |
| | SUPERIOR COURT 2 | 1.64 | 1.25 | 1.31 | 1.72 | 1.34 | 1.28 | -2.49% | |
| | SUPERIOR COURT 3 | 2.04 | 1.25 | 1.64 | 3.31 | 1.25 | 2.65 | 62.02% | |
| | Total/Average | 9.04 | 6.00 | 1.51 | 10.33 | 6.09 | 1.70 | 12.47% | |

| | | | 8 WEIGH DAD MEA | | 2008 TEMPORARY ADJUSTED WEIGHTED CASELOAD MEASURES | | | | |
|-----------|---------------------------|-------|--------------------|------|---|-------|------|----------|--|
| COUNTY | COURT NAME | NEED | HAVE | UTIL | NEED | HAVE | UTIL | % CHANGE | |
| KNOX | CIRCUIT COURT | 1.08 | 1.00 | 1.08 | 1.26 | 1.02 | 1.24 | 14.52% | |
| | SUPERIOR COURT 1 | 1.35 | 1.00 | 1.35 | 1.38 | 1.04 | 1.33 | -2.03% | |
| | SUPERIOR COURT 2 | 1.37 | 1.00 | 1.37 | 1.38 | 1.16 | 1.19 | -13.13% | |
| | Total/Average | 3.81 | 3.00 | 1.27 | 4.02 | 3.21 | 1.25 | -1.50% | |
| KOSCIUSKO | CIRCUIT COURT | 1.70 | 1.00 | 1.70 | 1.69 | 1.14 | 1.49 | -12.44% | |
| | SUPERIOR COURT 1 | 1.23 | 1.00 | 1.23 | 1.22 | 1.09 | 1.11 | -9.55% | |
| | SUPERIOR COURT 2 | 1.35 | 1.00 | 1.35 | 1.35 | 1.02 | 1.33 | -1.58% | |
| | SUPERIOR COURT 3 | 1.70 | 1.00 | 1.70 | 1.70 | 1.04 | 1.64 | -3.65% | |
| | Total/Average | 5.98 | 4.00 | 1.50 | 5.97 | 4.29 | 1.39 | -6.96% | |
| LAGRANGE | CIRCUIT COURT | 1.21 | 1.00 | 1.21 | 1.20 | 1.10 | 1.10 | -9.51% | |
| | SUPERIOR COURT | 1.35 | 1.00 | 1.35 | 1.34 | 1.08 | 1.24 | -8.38% | |
| | Total/Average | 2.57 | 2.00 | 1.28 | 2.55 | 2.18 | 1.17 | -8.95% | |
| LAKE | CIRCUIT COURT | 4.63 | 3.70 | 1.25 | 4.49 | 3.70 | 1.21 | -2.97% | |
| | SUPERIOR COURT, CIV. 1 | 0.93 | 1.20 | 0.78 | 0.92 | 1.21 | 0.76 | -2.59% | |
| | SUPERIOR COURT, CIV. 2 | 1.59 | 1.20 | 1.33 | 1.53 | 1.20 | 1.27 | -4.17% | |
| | SUPERIOR COURT, CIV. 3 | 3.50 | 3.00 | 1.17 | 3.80 | 3.00 | 1.27 | 8.71% | |
| | SUPERIOR COURT, CIV. 4 | 1.09 | 1.20 | 0.91 | 1.08 | 1.20 | 0.90 | -1.07% | |
| | SUPERIOR COURT, CIV. 5 | 0.48 | 1.00 | 0.48 | 0.59 | 1.00 | 0.59 | 23.51% | |
| | SUPERIOR COURT, JUV. DIV. | 6.68 | 6.50 | 1.03 | 6.67 | 6.50 | 1.03 | -0.18% | |
| | SUPERIOR COURT, COUNTY 1 | 2.30 | 1.00 | 2.30 | 2.31 | 1.01 | 2.30 | -0.14% | |
| | SUPERIOR COURT, COUNTY 2 | 3.86 | 2.00 | 1.93 | 3.81 | 2.00 | 1.90 | -1.39% | |
| | SUPERIOR COURT, COUNTY 3 | 3.29 | 2.40 | 1.37 | 3.23 | 2.42 | 1.33 | -2.70% | |
| | SUPERIOR COURT, CIV.6 | 0.97 | 1.00 | 0.97 | 1.01 | 1.04 | 0.96 | -0.77% | |
| | SUPERIOR COURT, CIV. 7 | 0.94 | 1.00 | 0.94 | 1.01 | 1.06 | 0.96 | 1.85% | |
| | SUPERIOR COURT, COUNTY 4 | 1.86 | 1.20 | 1.55 | 1.84 | 1.20 | 1.54 | -0.98% | |
| | SUPERIOR COURT, CRIM. 1 | 1.38 | 1.40 | 0.98 | 1.40 | 1.40 | 1.00 | 1.83% | |
| | SUPERIOR COURT, CRIM. 2 | 1.20 | 1.40 | 0.86 | 1.22 | 1.40 | 0.87 | 1.23% | |
| | SUPERIOR COURT, CRIM. 3 | 1.27 | 1.40 | 0.91 | 1.26 | 1.40 | 0.90 | -1.10% | |
| | SUPERIOR COURT, CRIM. 4 | 1.23 | 1.40 | 0.88 | 1.21 | 1.46 | 0.83 | -5.68% | |
| | Total/Average | 37.20 | 32.00 | 1.16 | 37.37 | 32.20 | 1.16 | -0.17% | |
| LAPORTE | CIRCUIT COURT | 3.57 | 3.00 | 1.19 | 3.59 | 3.05 | 1.18 | -1.06% | |
| | SUPERIOR COURT 1 | 1.39 | 1.40 | 0.99 | 1.39 | 1.58 | 0.88 | -11.11% | |
| | SUPERIOR COURT 2 | 1.51 | 1.00 | 1.51 | 1.49 | 1.09 | 1.36 | -9.54% | |
| | SUPERIOR COURT 3 | 1.73 | 1.00 | 1.73 | 1.73 | 1.07 | 1.62 | -6.55% | |
| | SUPERIOR COURT 4 | 2.92 | 1.90 | 1.54 | 2.89 | 1.90 | 1.52 | -0.95% | |
| | Total/Average | 11.11 | 8.30 | 1.34 | 11.10 | 8.69 | 1.28 | -4.67% | |
| LAWRENCE | CIRCUIT COURT | 1.54 | 1.70 | 0.91 | 1.54 | 1.74 | 0.89 | -2.26% | |
| | SUPERIOR COURT 1 | 0.99 | 1.00 | 0.99 | 0.98 | 1.10 | 0.89 | -9.68% | |
| | SUPERIOR COURT 2 | 1.03 | 1.00 | 1.03 | 1.03 | 1.04 | 0.98 | -4.84% | |
| | Total/Average | 3.56 | 3.70 | 0.96 | 3.55 | 3.88 | 0.91 | -5.07% | |

| | | | B WEIGH | | | | | DJUSTED MEASURES |
|---------|---------------------------|-------|---------|------|-------|------|------|---------------------|
| COUNTY | COURT NAME | NEED | HAVE | UTIL | NEED | HAVE | UTIL | % CHANGE |
| MADISON | CIRCUIT COURT | 2.00 | 1.40 | 1.43 | 2.06 | 1.40 | 1.47 | 2.69% |
| | SUPERIOR COURT 1 | 2.29 | 1.46 | 1.57 | 2.27 | 1.56 | 1.45 | -7.47% |
| | SUPERIOR COURT 2 | 2.92 | 1.60 | 1.82 | 2.95 | 1.92 | 1.54 | -15.47% |
| | SUPERIOR COURT 3 | 2.01 | 1.40 | 1.44 | 2.01 | 1.55 | 1.30 | -9.89% |
| | SUPERIOR COURT 4 | 1.20 | 1.00 | 1.20 | 1.21 | 1.04 | 1.17 | -3.09% |
| | SUPERIOR COURT 5 | 1.19 | 1.00 | 1.19 | 1.20 | 1.08 | 1.11 | -6.69% |
| | Total/Average | 11.61 | 7.86 | 1.48 | 11.71 | 8.56 | 1.37 | -7.42% |
| MARION | CIRCUIT COURT | 8.29 | 6.60 | 1.26 | 8.39 | 6.62 | 1.27 | 0.89% |
| | SUPERIOR COURT, CIV. 1 | 2.26 | 1.50 | 1.50 | 2.31 | 1.56 | 1.48 | -1.41% |
| | SUPERIOR COURT, CIV. 2 | 2.26 | 1.90 | 1.19 | 2.31 | 1.90 | 1.22 | 2.16% |
| | SUPERIOR COURT, CIV. 3 | 2.26 | 1.60 | 1.41 | 2.29 | 1.60 | 1.43 | 1.48% |
| | SUPERIOR COURT, CIV. 4 | 2.27 | 1.70 | 1.34 | 2.27 | 1.74 | 1.30 | -2.58% |
| | SUPERIOR COURT, CIV. 5 | 2.24 | 1.60 | 1.40 | 2.27 | 1.71 | 1.33 | -5.06% |
| | SUPERIOR COURT, CIV. 6 | 2.26 | 1.60 | 1.41 | 2.21 | 1.70 | 1.30 | -8.13% |
| | SUPERIOR COURT, CIV. 7 | 2.23 | 1.80 | 1.24 | 2.19 | 1.80 | 1.22 | -1.53% |
| | SUPERIOR COURT, PROB. DIV | 2.94 | 3.00 | 0.98 | 2.95 | 3.00 | 0.98 | 0.12% |
| | SUPERIOR COURT, JUV. DIV | 9.33 | 9.00 | 1.04 | 9.37 | 9.01 | 1.04 | 0.37% |
| | SUPERIOR COURT, CIV. 10 | 2.24 | 1.60 | 1.40 | 2.30 | 1.60 | 1.44 | 2.37% |
| | SUPERIOR COURT, CIV. 11 | 2.23 | 1.60 | 1.39 | 2.22 | 1.60 | 1.39 | -0.07% |
| | SUPERIOR COURT, CIV. 12 | 2.26 | 1.70 | 1.33 | 2.32 | 1.70 | 1.36 | 2.48% |
| | SUPERIOR COURT, CIV. 13 | 2.25 | 1.60 | 1.41 | 2.22 | 1.66 | 1.33 | -5.04% |
| | SUPERIOR COURT, CRIM. 7 | 1.82 | 1.22 | 1.50 | 1.79 | 1.23 | 1.46 | -2.59% |
| | SUPERIOR COURT, CRIM. 8 | 0.86 | 1.20 | 0.72 | 1.84 | 1.30 | 1.41 | 96.63% |
| | SUPERIOR COURT, CRIM. 9 | 1.47 | 1.22 | 1.21 | 1.36 | 1.37 | 1.00 | -17.58% |
| | SUPERIOR COURT, CRIM. 10 | 1.73 | 1.22 | 1.41 | 1.71 | 1.32 | 1.30 | -8.19% |
| | SUP. 12 ENVIR/COM.CT | 2.73 | 1.70 | 1.61 | 2.32 | 1.70 | 1.37 | -14.91% |
| | SUPERIOR COURT, CRIM. 13 | 11.40 | 2.00 | 5.70 | 10.86 | 2.00 | 5.43 | -4.74% |
| | SUPERIOR COURT, CRIM. 15 | 1.41 | 1.22 | 1.15 | 1.22 | 1.33 | 0.92 | -20.61% |
| | SUPERIOR COURT, CRIM. 18 | 1.50 | 1.22 | 1.23 | 1.36 | 1.24 | 1.10 | -10.65% |
| | SUPERIOR COURT, CRIM. 19 | 1.71 | 1.22 | 1.40 | 1.65 | 1.35 | 1.22 | -12.81% |
| | SUPERIOR COURT, CRIM. 24 | 1.50 | 1.22 | 1.23 | 1.28 | 1.23 | 1.04 | -15.34% |
| | SUPERIOR COURT, CRIM. 1 | 1.25 | 1.60 | 0.78 | 1.21 | 1.65 | 0.73 | -6.36% |
| | SUPERIOR COURT, CRIM. 2 | 1.27 | 1.70 | 0.75 | 1.21 | 1.70 | 0.71 | -5.23% |
| | SUPERIOR COURT, CRIM. 3 | 1.23 | 1.50 | 0.82 | 1.22 | 1.53 | 0.80 | -2.22% |
| | SUPERIOR COURT, CRIM. 4 | 1.19 | 1.50 | 0.80 | 1.20 | 1.58 | 0.76 | -4.32% |
| | SUPERIOR COURT, CRIM. 5 | 1.22 | 1.60 | 0.77 | 1.15 | 1.64 | 0.70 | -8.37% |
| | SUPERIOR COURT, CRIM. 6 | 1.22 | 1.50 | 0.82 | 1.19 | 1.50 | 0.79 | -2.95% |
| | SUPERIOR COURT, CRIM. 14 | 1.96 | 2.20 | 0.89 | 1.77 | 2.28 | 0.78 | -13.04% |
| | SUPERIOR COURT, CRIM. 16 | 1.42 | 1.50 | 0.95 | 1.39 | 1.50 | 0.93 | -2.15% |
| | SUPERIOR COURT, CRIM. 17 | 1.41 | 1.50 | 0.94 | 1.42 | 1.51 | 0.94 | -0.54% |
| | SUPERIOR COURT, CRIM. 20 | 1.84 | 2.00 | 0.92 | 3.03 | 2.00 | 1.52 | 65.02% |

| | | | B WEIGH | | | | | DJUSTED MEASURES |
|-------------|--------------------------|-------|---------|------|-------|-------|------|---------------------|
| COUNTY | COURT NAME | NEED | HAVE | UTIL | NEED | HAVE | UTIL | % CHANGE |
| MARION | SUPERIOR COURT, CRIM. 21 | 1.96 | 1.50 | 1.30 | 1.91 | 1.51 | 1.27 | -2.53% |
| (Continued) | SUPERIOR COURT, CRIM. 22 | 1.24 | 1.50 | 0.82 | 1.16 | 1.56 | 0.74 | -9.61% |
| | SUPERIOR COURT, CRIM. 23 | 1.79 | 2.00 | 0.89 | 2.08 | 2.03 | 1.02 | 14.62% |
| | Total/Average | 90.45 | 71.84 | 1.26 | 90.97 | 73.27 | 1.24 | -1.39% |
| MARSHALL | CIRCUIT COURT | 1.16 | 1.00 | 1.16 | 1.13 | 1.02 | 1.10 | -4.59% |
| | SUPERIOR COURT 1 | 1.20 | 1.00 | 1.20 | 1.19 | 1.09 | 1.08 | -9.51% |
| | SUPERIOR COURT 2 | 1.46 | 1.00 | 1.46 | 1.46 | 1.20 | 1.21 | -16.81% |
| | Total/Average | 3.81 | 3.00 | 1.27 | 3.77 | 3.32 | 1.14 | -10.56% |
| MARTIN | CIRCUIT COURT | 0.85 | 1.00 | 0.85 | 0.93 | 1.00 | 0.93 | 9.02% |
| | Total/Average | 0.85 | 1.00 | 0.85 | 0.93 | 1.00 | 0.93 | 9.02% |
| MIAMI | CIRCUIT COURT | 1.41 | 1.00 | 1.41 | 1.35 | 1.12 | 1.20 | -15.13% |
| | SUPERIOR COURT 1 | 1.68 | 1.00 | 1.68 | 1.66 | 1.14 | 1.46 | -13.13% |
| | Total/Average | 3.09 | 2.00 | 1.55 | 3.01 | 2.26 | 1.33 | -13.98% |
| MONROE | CIRCUIT COURT 1 | 1.16 | 1.07 | 1.09 | 1.32 | 1.10 | 1.20 | 10.08% |
| | CIRCUIT COURT 2 | 1.24 | 1.06 | 1.17 | 1.12 | 1.19 | 0.95 | -19.43% |
| | CIRCUIT COURT 3 | 1.25 | 1.06 | 1.18 | 1.00 | 1.24 | 0.80 | -32.21% |
| | CIRCUIT COURT 4 | 1.09 | 1.07 | 1.02 | 1.29 | 1.13 | 1.14 | 11.70% |
| | CIRCUIT COURT 5 | 1.19 | 1.06 | 1.12 | 1.08 | 1.06 | 1.01 | -9.44% |
| | CIRCUIT COURT 6 | 1.02 | 1.07 | 0.95 | 1.02 | 1.16 | 0.88 | -7.67% |
| | CIRCUIT COURT 7 | 1.34 | 1.50 | 0.89 | 1.34 | 1.55 | 0.87 | -3.09% |
| | CIRCUIT COURT 8 | 1.09 | 1.07 | 1.02 | 1.13 | 1.18 | 0.96 | -6.13% |
| | CIRCUIT COURT 9 | 1.29 | 1.05 | 1.23 | 1.87 | 1.07 | 1.76 | 43.33% |
| | Total/Average | 10.67 | 10.01 | 1.07 | 11.16 | 10.68 | 1.05 | -1.97% |
| MONTGOMERY | CIRCUIT COURT | 1.01 | 1.00 | 1.01 | 1.03 | 1.11 | 0.93 | -8.30% |
| | SUPERIOR COURT 1 | 1.03 | 1.00 | 1.03 | 1.01 | 1.07 | 0.95 | -7.43% |
| | SUPERIOR COURT 2 | 1.11 | 1.00 | 1.11 | 1.16 | 1.04 | 1.11 | -0.26% |
| | Total/Average | 3.15 | 3.00 | 1.05 | 3.20 | 3.22 | 0.99 | -5.34% |
| MORGAN | CIRCUIT COURT | 1.39 | 1.30 | 1.07 | 1.47 | 1.30 | 1.13 | 5.65% |
| | SUPERIOR COURT 1 | 1.31 | 1.28 | 1.03 | 1.36 | 1.36 | 1.00 | -2.25% |
| | SUPERIOR COURT 2 | 1.07 | 1.10 | 0.98 | 1.08 | 1.10 | 0.98 | 0.46% |
| | SUPERIOR COURT 3 | 1.06 | 1.10 | 0.96 | 1.07 | 1.13 | 0.95 | -1.43% |
| | Total/Average | 4.84 | 4.78 | 1.01 | 4.98 | 4.89 | 1.02 | 0.74% |
| NEWTON | CIRCUIT COURT | 0.52 | 1.00 | 0.52 | 0.53 | 1.00 | 0.53 | 1.71% |
| | SUPERIOR COURT | 0.77 | 1.00 | 0.77 | 0.77 | 1.00 | 0.77 | -0.77% |
| | Total/Average | 1.29 | 2.00 | 0.65 | 1.30 | 2.00 | 0.65 | 0.26% |
| NOBLE | CIRCUIT COURT | 1.37 | 1.00 | 1.37 | 1.40 | 1.10 | 1.28 | -6.49% |
| | SUPERIOR COURT 1 | 1.23 | 1.00 | 1.23 | 1.24 | 1.13 | 1.10 | -11.06% |
| | SUPERIOR COURT 2 | 1.35 | 1.00 | 1.35 | 1.34 | 1.02 | 1.31 | -2.47% |
| | Total/Average | 3.95 | 3.00 | 1.32 | 3.98 | 3.25 | 1.23 | -6.79% |

| | | | 8 WEIGH DAD MEA | | 2008 TEMPORARY ADJUSTED WEIGHTED CASELOAD MEASURES | | | | |
|----------|------------------|-------|--------------------|------|---|------|------|----------|--|
| COUNTY | COURT NAME | NEED | HAVE | UTIL | NEED | HAVE | UTIL | % CHANGE | |
| ОНЮ | CIRCUIT COURT | 0.15 | 0.20 | 0.74 | 0.15 | 0.20 | 0.74 | 0.00% | |
| | SUPERIOR COURT | 0.33 | 0.40 | 0.82 | 0.33 | 0.40 | 0.82 | 0.38% | |
| | Total/Average | 0.48 | 0.60 | 0.79 | 0.48 | 0.60 | 0.79 | 0.26% | |
| ORANGE | CIRCUIT COURT | 1.10 | 1.00 | 1.10 | 1.15 | 1.02 | 1.12 | 1.68% | |
| | SUPERIOR COURT | 1.25 | 1.00 | 1.25 | 1.23 | 1.00 | 1.23 | -1.38% | |
| | Total/Average | 2.35 | 2.00 | 1.18 | 2.38 | 2.02 | 1.18 | 0.00% | |
| OWEN | CIRCUIT COURT | 1.49 | 1.75 | 0.85 | 1.53 | 1.75 | 0.87 | 2.79% | |
| | Total/Average | 1.49 | 1.75 | 0.85 | 1.53 | 1.75 | 0.87 | 2.79% | |
| PARKE | CIRCUIT COURT | 1.43 | 1.00 | 1.43 | 1.44 | 1.07 | 1.34 | -5.93% | |
| | Total/Average | 1.43 | 1.00 | 1.43 | 1.44 | 1.07 | 1.34 | -5.93% | |
| PERRY | CIRCUIT COURT | 2.06 | 2.00 | 1.03 | 2.04 | 2.07 | 0.98 | -4.83% | |
| | Total/Average | 2.06 | 2.00 | 1.03 | 2.04 | 2.07 | 0.98 | -4.83% | |
| PIKE | CIRCUIT COURT | 1.26 | 1.50 | 0.84 | 1.20 | 1.52 | 0.79 | -5.89% | |
| | Total/Average | 1.26 | 1.50 | 0.84 | 1.20 | 1.52 | 0.79 | -5.89% | |
| PORTER | CIRCUIT COURT | 2.55 | 2.00 | 1.28 | 2.53 | 2.11 | 1.20 | -5.71% | |
| | SUPERIOR COURT 1 | 2.57 | 2.00 | 1.29 | 2.53 | 2.04 | 1.24 | -3.36% | |
| | SUPERIOR COURT 2 | 2.38 | 2.00 | 1.19 | 2.42 | 2.01 | 1.21 | 1.65% | |
| | SUPERIOR COURT 3 | 1.41 | 1.00 | 1.41 | 1.36 | 1.01 | 1.35 | -4.35% | |
| | SUPERIOR COURT 4 | 1.20 | 1.00 | 1.20 | 1.19 | 1.01 | 1.18 | -1.92% | |
| | SUPERIOR COURT 6 | 1.61 | 1.00 | 1.61 | 1.65 | 1.00 | 1.65 | 2.70% | |
| | Total/Average | 11.72 | 9.00 | 1.30 | 11.69 | 9.17 | 1.28 | -2.07% | |
| POSEY | CIRCUIT COURT | 0.93 | 1.00 | 0.93 | 0.92 | 1.05 | 0.88 | -4.94% | |
| | SUPERIOR COURT | 0.65 | 1.00 | 0.65 | 0.65 | 1.01 | 0.64 | -1.60% | |
| | Total/Average | 1.58 | 2.00 | 0.79 | 1.57 | 2.06 | 0.77 | -3.27% | |
| PULASKI | CIRCUIT COURT | 0.81 | 1.00 | 0.81 | 0.83 | 1.06 | 0.78 | -2.84% | |
| | SUPERIOR COURT | 0.43 | 1.00 | 0.43 | 0.44 | 1.00 | 0.44 | 1.72% | |
| | Total/Average | 1.23 | 2.00 | 0.62 | 1.27 | 2.06 | 0.61 | -0.42% | |
| PUTNAM | CIRCUIT COURT | 1.53 | 1.03 | 1.48 | 1.54 | 1.13 | 1.36 | -8.48% | |
| | SUPERIOR COURT | 1.53 | 1.00 | 1.53 | 1.50 | 1.13 | 1.33 | -13.43% | |
| | Total/Average | 3.06 | 2.03 | 1.51 | 3.04 | 2.27 | 1.34 | -10.97% | |
| RANDOLPH | CIRCUIT COURT | 0.98 | 1.00 | 0.98 | 0.98 | 1.02 | 0.96 | -1.94% | |
| | SUPERIOR COURT | 0.78 | 1.00 | 0.78 | 0.79 | 1.02 | 0.78 | -0.99% | |
| | Total/Average | 1.77 | 2.00 | 0.88 | 1.77 | 2.03 | 0.87 | -1.52% | |
| RIPLEY | CIRCUIT COURT | 1.04 | 1.00 | 1.04 | 1.04 | 1.00 | 1.04 | 0.64% | |
| | SUPERIOR COURT | 0.64 | 1.00 | 0.64 | 0.71 | 1.00 | 0.71 | 11.78% | |
| | Total/Average | 1.68 | 2.00 | 0.84 | 1.76 | 2.00 | 0.88 | 4.89% | |
| RUSH | CIRCUIT COURT | 0.71 | 1.00 | 0.71 | 0.73 | 1.04 | 0.71 | -1.18% | |
| | SUPERIOR COURT | 0.70 | 1.00 | 0.70 | 0.67 | 1.00 | 0.67 | -3.30% | |
| | Total/Average | 1.41 | 2.00 | 0.71 | 1.40 | 2.04 | 0.69 | -2.19% | |

| | | | 8 WEIGH DAD MEA | | | | | DJUSTED MEASURES |
|-------------|------------------|-------|--------------------|------|-------|-------|------|---------------------|
| COUNTY | COURT NAME | NEED | HAVE | UTIL | NEED | HAVE | UTIL | % CHANGE |
| ST. JOSEPH | CIRCUIT COURT | 3.60 | 3.00 | 1.20 | 3.48 | 3.15 | 1.11 | -7.66% |
| | SUPERIOR COURT 1 | 1.89 | 1.25 | 1.51 | 1.72 | 1.46 | 1.18 | -22.04% |
| | SUPERIOR COURT 2 | 2.07 | 1.25 | 1.65 | 2.08 | 1.36 | 1.53 | -7.78% |
| | SUPERIOR COURT 3 | 1.96 | 1.25 | 1.56 | 2.05 | 1.31 | 1.56 | -0.02% |
| | SUPERIOR COURT 4 | 1.35 | 1.33 | 1.01 | 1.31 | 1.34 | 0.98 | -3.15% |
| | SUPERIOR COURT 5 | 1.91 | 1.00 | 1.91 | 1.92 | 1.04 | 1.84 | -3.82% |
| | SUPERIOR COURT 6 | 1.47 | 1.33 | 1.10 | 1.45 | 1.37 | 1.06 | -3.82% |
| | SUPERIOR COURT 7 | 1.44 | 1.33 | 1.08 | 1.52 | 1.34 | 1.13 | 4.54% |
| | SUPERIOR COURT 8 | 1.96 | 1.25 | 1.57 | 2.02 | 1.26 | 1.60 | 1.90% |
| | PROBATE COURT | 6.91 | 4.00 | 1.73 | 6.93 | 4.16 | 1.66 | -3.71% |
| | Total/Average | 24.55 | 16.99 | 1.45 | 24.47 | 17.79 | 1.38 | -4.80% |
| SCOTT | CIRCUIT COURT | 1.58 | 1.10 | 1.44 | 1.52 | 1.25 | 1.22 | -15.64% |
| | SUPERIOR COURT | 1.40 | 1.07 | 1.31 | 1.40 | 1.18 | 1.19 | -9.42% |
| | Total/Average | 2.98 | 2.17 | 1.38 | 2.92 | 2.44 | 1.20 | -12.71% |
| SHELBY | CIRCUIT COURT | 1.24 | 1.00 | 1.24 | 1.21 | 1.06 | 1.14 | -8.20% |
| | SUPERIOR COURT 1 | 1.54 | 1.00 | 1.54 | 1.54 | 1.11 | 1.39 | -10.08% |
| | SUPERIOR COURT 2 | 1.50 | 1.00 | 1.50 | 1.51 | 1.05 | 1.43 | -4.44% |
| | Total/Average | 4.29 | 3.00 | 1.43 | 4.26 | 3.22 | 1.32 | -7.49% |
| SPENCER | CIRCUIT COURT | 1.60 | 1.00 | 1.60 | 1.63 | 1.12 | 1.45 | -9.04% |
| | Total/Average | 1.60 | 1.00 | 1.60 | 1.63 | 1.12 | 1.45 | -9.04% |
| STARKE | CIRCUIT COURT | 1.66 | 2.00 | 0.83 | 1.61 | 2.27 | 0.71 | -14.39% |
| | Total/Average | 1.66 | 2.00 | 0.83 | 1.61 | 2.27 | 0.71 | -14.39% |
| STEUBEN | CIRCUIT COURT | 1.31 | 1.50 | 0.88 | 1.31 | 1.53 | 0.86 | -2.23% |
| | SUPERIOR COURT | 1.74 | 1.50 | 1.16 | 1.74 | 1.51 | 1.15 | -0.79% |
| | Total/Average | 3.06 | 3.00 | 1.02 | 3.05 | 3.04 | 1.00 | -1.49% |
| SULLIVAN | CIRCUIT COURT | 1.07 | 1.50 | 0.71 | 1.05 | 1.53 | 0.68 | -4.23% |
| | SUPERIOR COURT | 1.08 | 1.50 | 0.72 | 1.06 | 1.52 | 0.70 | -2.78% |
| | Total/Average | 2.15 | 3.00 | 0.72 | 2.11 | 3.05 | 0.69 | -3.48% |
| SWITZERLAND | CIRCUIT COURT | 0.31 | 0.07 | 4.39 | 0.31 | 0.07 | 4.38 | -0.10% |
| | SUPERIOR COURT | 0.69 | 0.60 | 1.15 | 0.69 | 0.60 | 1.15 | 0.11% |
| | Total/Average | 1.00 | 0.67 | 1.49 | 1.00 | 0.67 | 1.49 | 0.04% |
| TIPPECANOE | CIRCUIT COURT | 1.89 | 1.14 | 1.65 | 1.91 | 1.19 | 1.61 | -2.81% |
| | SUPERIOR COURT 1 | 1.78 | 1.00 | 1.78 | 1.66 | 1.15 | 1.45 | -18.83% |
| | SUPERIOR COURT 2 | 2.17 | 1.25 | 1.73 | 2.22 | 1.30 | 1.71 | -1.47% |
| | SUPERIOR COURT 3 | 2.04 | 1.80 | 1.13 | 2.02 | 1.88 | 1.07 | -5.11% |
| | SUPERIOR COURT 4 | 1.48 | 1.10 | 1.34 | 1.47 | 1.10 | 1.34 | -0.11% |
| | SUPERIOR COURT 5 | 1.55 | 1.10 | 1.41 | 1.55 | 1.16 | 1.34 | -4.83% |
| | SUPERIOR COURT 6 | 1.82 | 1.10 | 1.65 | 1.82 | 1.10 | 1.65 | 0.09% |
| | Total/Average | 12.72 | 8.49 | 1.50 | 12.65 | 8.87 | 1.43 | -4.77% |
| TIPTON | CIRCUIT COURT | 1.34 | 1.10 | 1.22 | 1.38 | 1.16 | 1.20 | -2.04% |
| | Total/Average | 1.34 | 1.10 | 1.22 | 1.38 | 1.16 | 1.20 | -2.04% |

| | | | B WEIGH | | 2008 TEMPORARY ADJUSTED WEIGHTED CASELOAD MEASURES | | | | |
|-------------|--------------------------|-------|---------|------|---|-------|------|----------|--|
| COUNTY | COURT NAME | NEED | HAVE | UTIL | NEED | HAVE | UTIL | % CHANGE | |
| UNION | CIRCUIT COURT | 0.75 | 1.00 | 0.75 | 0.75 | 1.00 | 0.75 | 0.00% | |
| | Total/Average | 0.75 | 1.00 | 0.75 | 0.75 | 1.00 | 0.75 | 0.00% | |
| VANDERBURGH | CIRCUIT COURT | 2.95 | 2.00 | 1.47 | 2.87 | 2.07 | 1.39 | -5.87% | |
| | SUPERIOR COURT 1 | 2.88 | 1.53 | 1.88 | 2.88 | 1.70 | 1.70 | -9.69% | |
| | SUPERIOR COURT 2 | 2.85 | 1.53 | 1.86 | 2.89 | 1.68 | 1.73 | -7.11% | |
| | SUPERIOR COURT 3 | 2.73 | 1.53 | 1.79 | 2.75 | 1.70 | 1.62 | -9.19% | |
| | SUPERIOR COURT 4 | 3.12 | 2.00 | 1.56 | 3.12 | 2.17 | 1.44 | -7.71% | |
| | SUPERIOR COURT 5 | 2.84 | 1.53 | 1.86 | 2.83 | 1.69 | 1.68 | -9.84% | |
| | SUPERIOR COURT 6 | 2.85 | 1.53 | 1.87 | 2.86 | 1.70 | 1.68 | -9.82% | |
| | SUPERIOR COURT 7 | 2.87 | 1.53 | 1.88 | 2.89 | 1.70 | 1.70 | -9.39% | |
| | Total/Average | 23.09 | 13.18 | 1.75 | 23.10 | 14.40 | 1.60 | -8.41% | |
| VERMILLION | CIRCUIT COURT | 1.11 | 1.00 | 1.11 | 1.11 | 1.05 | 1.06 | -4.57% | |
| | Total/Average | 1.11 | 1.00 | 1.11 | 1.11 | 1.05 | 1.06 | -4.57% | |
| VIGO | CIRCUIT COURT/SUPERIOR 3 | 2.47 | 2.30 | 1.07 | 2.51 | 2.33 | 1.08 | 0.93% | |
| | SUPERIOR COURT 1 | 1.12 | 1.00 | 1.12 | 1.10 | 1.06 | 1.04 | -7.72% | |
| | SUPERIOR COURT 2 | 1.26 | 1.00 | 1.26 | 1.28 | 1.04 | 1.23 | -2.21% | |
| | SUPERIOR COURT 4 | 1.72 | 1.00 | 1.72 | 1.69 | 1.13 | 1.50 | -12.81% | |
| | SUPERIOR COURT 5 | 1.83 | 1.00 | 1.83 | 1.81 | 1.18 | 1.54 | -16.13% | |
| | SUPERIOR COURT 6 | 1.39 | 1.00 | 1.39 | 1.36 | 1.02 | 1.34 | -3.76% | |
| | Total/Average | 9.80 | 7.30 | 1.34 | 9.76 | 7.75 | 1.26 | -6.26% | |
| WABASH | CIRCUIT COURT | 1.44 | 1.00 | 1.44 | 1.43 | 1.06 | 1.35 | -6.28% | |
| | SUPERIOR COURT | 1.31 | 1.00 | 1.31 | 1.31 | 1.11 | 1.18 | -10.03% | |
| | Total/Average | 2.75 | 2.00 | 1.38 | 2.74 | 2.17 | 1.26 | -8.20% | |
| WARREN | CIRCUIT COURT | 0.63 | 1.00 | 0.63 | 0.64 | 1.03 | 0.62 | -1.01% | |
| | Total/Average | 0.63 | 1.00 | 0.63 | 0.64 | 1.03 | 0.62 | -1.01% | |
| WARRICK | CIRCUIT COURT | 1.23 | 1.00 | 1.23 | 1.24 | 1.00 | 1.24 | 1.17% | |
| | SUPERIOR COURT 1 | 1.19 | 1.00 | 1.19 | 1.19 | 1.13 | 1.05 | -11.83% | |
| | SUPERIOR COURT 2 | 1.04 | 1.00 | 1.04 | 1.04 | 1.11 | 0.93 | -10.46% | |
| | Total/Average | 3.46 | 3.00 | 1.15 | 3.46 | 3.24 | 1.07 | -7.31% | |
| WASHINGTON | CIRCUIT COURT | 1.08 | 1.00 | 1.08 | 1.03 | 1.04 | 0.99 | -8.33% | |
| | SUPERIOR COURT | 1.14 | 1.00 | 1.14 | 1.18 | 1.01 | 1.17 | 2.58% | |
| | Total/Average | 2.23 | 2.00 | 1.11 | 2.22 | 2.05 | 1.08 | -2.86% | |
| WAYNE | CIRCUIT COURT | 1.40 | 1.30 | 1.07 | 1.23 | 1.43 | 0.86 | -19.84% | |
| | SUPERIOR COURT 1 | 1.40 | 1.30 | 1.08 | 1.45 | 1.37 | 1.06 | -2.15% | |
| | SUPERIOR COURT 2 | 1.45 | 1.30 | 1.11 | 1.62 | 1.33 | 1.22 | 9.91% | |
| | SUPERIOR COURT 3 | 2.36 | 2.00 | 1.18 | 2.36 | 2.00 | 1.18 | -0.02% | |
| | Total/Average | 6.61 | 5.90 | 1.12 | 6.67 | 6.14 | 1.09 | -3.11% | |
| WELLS | CIRCUIT COURT | 0.90 | 1.00 | 0.90 | 0.89 | 1.00 | 0.89 | -0.65% | |
| | SUPERIOR COURT | 0.78 | 1.00 | 0.78 | 0.80 | 1.00 | 0.80 | 2.52% | |
| | Total/Average | 1.68 | 2.00 | 0.84 | 1.70 | 2.00 | 0.85 | 0.82% | |

| | | | B WEIGH | | | | | DJUSTED MEASURES |
|---------|----------------|------|---------|------|------|------|------|---------------------|
| COUNTY | COURT NAME | NEED | HAVE | UTIL | NEED | HAVE | UTIL | % CHANGE |
| WHITE | CIRCUIT COURT | 1.01 | 1.00 | 1.01 | 1.02 | 1.00 | 1.02 | 1.19% |
| | SUPERIOR COURT | 1.08 | 1.00 | 1.08 | 1.09 | 1.00 | 1.09 | 0.92% |
| | Total/Average | 2.09 | 2.00 | 1.04 | 2.11 | 2.00 | 1.05 | 1.05% |
| WHITLEY | CIRCUIT COURT | 1.18 | 1.00 | 1.18 | 1.20 | 1.02 | 1.17 | -0.30% |
| | SUPERIOR COURT | 1.17 | 1.00 | 1.17 | 1.17 | 1.09 | 1.07 | -8.57% |
| | Total/Average | 2.34 | 2.00 | 1.17 | 2.37 | 2.12 | 1.12 | -4.57% |

| STATE TOTALS | 537.74 | 431.78 | 1.25 | 541.71 | 449.59 | 1.20 | -4.00% |
|--------------|--------|--------|------|--------|--------|------|--------|

FISCAL REPORT OF INDIANA TRIAL COURTS

Indiana Code 33-24-6-3(a)(2) directs the Division of State Court Administration to collect and compile statistical data on the receipt and expenditure of public monies by and for the operation of the courts. Each court, whether single or unified, must file with the Division its Report on Court Revenue ("Revenue Report") and its Report on Budget & Expenditures ("Budget & Expenditure Report").

The information in this volume presents a general financial overview of the reported expenditures of Indiana's courts and revenues generated through their operation. Volume III contains a more comprehensive review of the revenues and expenditures generated by each of the state courts. While the trial courts' requested and approved budgets are available, they are not published in the annual report. The financial information is gathered on an annual basis at the close of each calendar year.

EXPENDITURES

The Indiana Judicial system is funded primarily from county tax revenues with municipal and township funds paying for the minor courts and state funds paying for appellate level courts and salaries of state trial court judges. The Supreme Court, Court of Appeals and Tax Court are funded through appropriations from the state general fund. The Indiana State Auditor's Report contains information about the expenditures by these courts and other state-level expenditures on judicial functions. Relevant portions of that report are reflected here in the Judicial Year in Review.

Indiana's trial courts, on the other hand, are funded primarily through county

funds. State funds pay for the judges' and magistrates' salaries and for senior and some special judge expenses. The counties may also receive state funds for reimbursement for approved pauper defense services and for GAL/CASA services for abused and neglected children. Courts also generate user fees, some of which are expended on court services. The counties also may pay an additional amount towards the judges' and magistrates' salaries.

Municipalities fund city and town courts. In many instances the local government does not maintain a distinct city or town court budget, and all expenses are paid directly from the local general fund. This practice makes it difficult to provide accurate expenditure information on the city and town courts.

Marion County Indianapolis townships directly fund the Marion County Small Claims Courts through budget appropriations.

The Budget & Expenditure Report that is filed by each court categorizes the trial court expenditures as follows: salaried and unsalaried personnel expenses, services, capital outlays, and travel. If any of the expenditures were facilitated by mandate, the report reflects information related to the mandate as well.

REVENUE REFERENCES

The trial courts generate revenue primarily from filing fees, court costs, fines and user fees assessed to the litigants. Revenues generated through the operation of the trial courts are collected, accounted for and disbursed by the Clerk of the Circuit Court, an independently elected constitutional office for each

Judicial Circuit. The Clerk of the Circuit Court also functions as the clerk of the county and, as such, performs many other functions that are not related to court operations, including issuing marriage licenses, coordinating the election board, and conducting elections for the county and state.

Revenues generated through the city, town, and Marion County Small Claims Courts are collected by the local clerk and disbursed pursuant to statutory provisions, to the state, county, or local general fund, or to a list of specific funds established by the General Assembly for specific programs and services. The only direct payment fee is the personal service of process fee charged to small claims litigants in the Marion County Small Claims Courts. This fee is paid to the constable and his or her deputies.

COSTS AND FEES ROUTINELY CHARGED

Court Costs: The court cost is the basic expense for filing a civil case and the basic cost assessed upon a conviction in a criminal case or a judgment in an infraction or ordinance violation. The statutory costs in all courts are as follows:

Felony or misdemeanor (upon conviction): \$120.00 (I.C. § 33-37-4-1(a)).

Infraction or ordinance violation (upon judgment, with some exceptions): \$70.00 (I.C. § 33-37-4-2(a)).

Juvenile action (including CHINS, delinquency and paternity): \$120.00 (I.C. § 33-37-4-3(a)).

Civil action (at case filing): \$100.00 (I.C. § 33-37-4-4(a), but see exempted civil and juvenile actions); service fee for additional defendants \$10 (I.C. § 33-37-4-6).

Small claim – all courts except Marion County Small Claims (at case filing): \$35.00 (I.C. § 33-37-4-6); Small claims service fee for additional defendants: \$10 (I.C. § 33-37-4-6(a)).

Probate/trust (at case filing): \$120.00 (I.C. § 33-37-4-7(a)).

These costs include the cost of service of process by mail with return receipt requested for one defendant, unless otherwise indicated. In accord with I.C. § 33-37-5-15(b), one additional \$13 to \$60 fee is charged for service of process by the sheriff, depending if the case originates in Indiana or elsewhere.

The court costs collected in the circuit, superior, probate and county courts are distributed to the State, County and Local general funds in the following percentages: 70% to the state, 27% to the county and 3% to the local level general fund.

The costs collected in the city and town courts are distributed as follows: 55% to the state, 20% to the county and 25% to the city or town general fund.

The following fees in this section are always collected even if they are handled through pre-trial diversion or deferral:

Judicial Salaries Fee: This fee is imposed for all case types. For small claims cases, the fee is \$12. For all other case filings, the fee is \$17. This fee increases by \$1 every year the judicial salaries are increased by the General Assembly. City and town courts and small claims courts may keep 25% of the fee collected to fund city or town court operations. The remaining fee amounts are reported in the state level funds column, all deposited in the general fund. The Circuit and Superior Courts report 100% of the fee in the state column for deposit in the general fund.

Document Storage Fee: For maintaining court records, the clerk collects this \$2 fee in every action. Money collected from this fee is deposited into the Clerk's Record Perpetuation Fund, which may be used by clerks for the preservation of records or for the improvement of record keeping systems and equipment. It is reported as county level or local level specific funds depending on the reporting court.

Automated Record-Keeping Fee: This fee is imposed for all case types⁴⁴. The fee is set at \$7 until June 30, 2011, when it will decrease to \$4. This fee is the primary funding source for the Judicial Technology and Automation Committee. The court reports this fee at the state level, for deposit in the state user fee fund.

Public Defense Administration Fee: This \$3 fee is imposed for all case types. It is reported in the state level funds column. Previously, this fee was titled the Judicial Administration Fee. It is deposited in the general fund. (I.C. § 33-37-5-21.2; I.C. § 33-37-7-2(i)(1)).

Judicial Insurance Adjustment Fee: This \$1 fee is collected in all cases. It is reported by all courts in the state level funds column for deposit in the state judicial branch insurance adjustment account.

Court Administration Fee: This \$5 fee is imposed in all cases including Marion County Small Claims cases. All 100% of the fee is reported by all courts excluding Marion County Small Claims courts in the state level funds column, for deposit in the general fund to help fund the pension fund for judges and magistrates. Marion County Small Claims shall report 60% (or \$3) in the state level funds column and retain the remaining \$2 and disburse it to the township trustee to fund the operations of the small claims court.

FEES CHARGED ROUTINELY IN CRIMINAL, INFRACTION AND ORDINANCE VIOLATION CASES

DNA Sample Processing: This \$2 fee is assessed to anyone convicted of a felony or misdemeanor, found to have committed an infraction or ordinance violation or required to pay a pretrial diversion fee. Money collected from this fee is reported in the state level funds column, for deposit in the state general fund, and further deposited in the DNA sample-processing fund by the state auditor.

Jury Fee: This \$2 fee is imposed when a defendant is found to have committed a crime, violated a statute defining an infraction or violated an ordinance of a municipal corporation. Even though this fee is considered a user fee, it is reported separately, under the county or local level funds, depending on the collecting court, for deposit in the relevant user fee fund, for further deposit by the county auditor in the jury pay fund established under I.C. § 33-37-11.

Law Enforcement Continuina Education Program Fee: This is a \$4 fee that is charged in each criminal conviction each infraction and ordinance violation. The fee total is reported in the county or local level column, depending upon the court collecting, to be deposited in the relevant user fee fund. This fee is considered a user fee but is discussed separately from the other user fees because of the frequency with which the fee is charged in criminal cases.

USER FEES REGULARLY CHARGED IN CERTAIN CRIMINAL CASES

In addition to court costs and the fees shown above, the General Assembly has established a number of additional special fees, which are assessed in certain

⁴⁴ Effective 7/1/09, when an accused is placed in an infraction deferral or pretrial diversion program, the \$7 fee will be deposited in the Attorney General's homeowner protection unit account.

cases. They are designated for special programs or purposes operating at the state, county or local level. The Revenue Report reflects the amounts generated through such fees for state, county and local level user fee funds collectively. The following is the distribution and description of such additional fees that comprise the collected report entries.

The following percentages of fees are distributed to the State User Fee Fund:

25% of the drug abuse, prosecution, interdiction, and corrections fees:

25% of the alcohol and drug countermeasures fees;

50% of the child abuse prevention fee:

100% of the domestic violence prevention and treatment fees;

100% of the highway work zone fees:

100% of the safe school fees, and

100% of automated record keeping fee.

Distribution of user fees to County User Fee Funds - Each county's user fee fund is used to finance various programs and services, and is administered by the auditor in each county. The following fees are deposited in this fund:

Pretrial Diversion fees;

Informal adjustment program fees;

Marijuana eradication program fees;

Alcohol and Drug services fees;

Law enforcement continuing education program fees;

Drug court fees;

Deferral program fee;

Jury fee, and

Reentry Court Fee.

Distribution of user fees to Local User Fee Funds - In city or town courts the following fees are deposited in the city or town user fee fund:

Pretrial Diversion Program Fee;

Alcohol and Drug Services Fee;

Law Enforcement Continuing Education Program Fee;

Drug Court Fees;

Deferral Program Fee, and

Reentry court fee.

The following are descriptions of the user fees:

A. Drug Abuse, Prosecution, Interdiction and Corrections Fee: The court must assess this fee of at least \$200 and not more than \$1,000 against a person convicted in any court (including city and town courts) of a controlled substance offense. In determining the amount of the fee, the court must consider the person's ability to pay. Twenty-five percent (25%) of the fee is reported in the state level column under user fees for deposit in the general fund and seventy-five percent (75%) is reported in the county level column for deposit into the County Drug Free Community Fund.

B. Alcohol and Drug Countermeasures Fee: In each action in which a person is found to have committed an OVWI offense or a person who has been adjudicated a delinquent for an act that would be an OVWI if committed by an adult, and the

person's driving privileges are suspended, the clerk shall collect an Alcohol and Drug Countermeasures fee of \$200. Twenty-five percent (25%) of the fee is reported in the state level column under user fees for deposit in the general fund and seventy-five percent (75%) is reported in the county level column for deposit in the County Drug Free Community Fund.

- C. Child Abuse Prevention Fee: This \$100 fee is assessed against a defendant who is found guilty of certain criminal offenses involving a victim who is less than eighteen years of age. Fifty percent (50%) of the fee is reported in the state level column for deposit in the sate user fee fund. The other fifty percent (50%) is reported separately in the county level column for deposit in the county child advocacy fund.
- D. Domestic Violence Prevention and Treatment Fee: This \$50 fee is charged in each criminal action in which the defendant is found guilty of murder, causing suicide, voluntary manslaughter, reckless homicide, battery and rape against his or her spouse (or person with whom the defendant lives as a spouse or with whom defendant shares a child). The fee total is reported in the state level column for deposit in the user fee fund.
- E. Highway Work Zone Fee: A fifty-cent (\$0.50) highway work zone fee is charged in each traffic offense, including traffic infractions, misdemeanors and ordinance violations. If the offense involves exceeding a worksite speed limit or failure to merge, the fee is \$25.50. The fee total is reported in the state level column for deposit in the user fee fund.
- F. Safe Schools Fee: In each criminal action in which a person is convicted of an offense in which the possession or use of a firearm was an element of the offense, the court may assess a safe school fee of \$200 to \$1,000, based on the defendant's ability to pay. The fee total is reported in

the state level column for deposit in the user fee fund.

- G. Informal Adjustment Program Fee: This fee of \$5 to \$15 per month may be ordered by the court to be paid in cases, in lieu of court cost fees, where a juvenile has been placed in an informal adjustment program prior to having a delinquency petition filed. The fee total is reported in the county level column for deposit in the user fee fund. As of March 18, 2008, this fee for CHINS cases was repealed and not replaced. Therefore, the fee is not charged in CHINS matters. However, the court may still charge the fee in delinquency cases filed under 31-37-9-9.
- H. Marijuana Eradication Program Fee: In any conviction relating to controlled substances in a county with a weed control board, the court may assess up to \$300 for this fee. The fee total is reported in the county level column for deposit in the user fee fund.
- I. Alcohol and Drug Services Fee: If a county has established an alcohol and drug services program, this fee may be collected by a schedule adopted by the court (including city and town courts) in criminal, infraction and ordinance violations. It is set by court rule and may not exceed \$400. The fee total is reported in the county or local level column, depending upon the court collecting, to be deposited in the relevant user fee fund.
- J. Drug Court Fee: This fee applies to proceedings conducted in a certified drug court established by the county. The court shall adopt a fee schedule and the fee shall not exceed \$500. The fee total is reported in the county or local level column, depending upon the court collecting, to be deposited in the relevant user fee fund.
- K. Reentry Court Fee: If a court establishes a reentry court, it may require an eligible individual to pay the fee for reentry services. The court shall adopt a

schedule of fees assessed but it may not exceed the reasonable expenses for direct services incurred in providing the reintegration services. The fee total is reported in the county or local level column, depending upon the court collecting, to be deposited in the relevant user fee fund.

ADDITIONAL FEES CHARGED IN CRIMINAL CASES, INCLUDING PRETRIAL DIVERSION AND DEFERRAL PROGRAMS

Pretrial Diversion Fees: The prosecuting attorney may withhold the prosecution of a person charged with a misdemeanor if the person agrees to conditions of a pre-trial diversion program offered bv the Unless waived by the prosecutor. agreement, the accused is charged a deferred prosecution fee of \$120, as well as \$50 as an initial fee and \$10 for each month he or she remains in the program, along with the other routinely charged fees in a criminal case identified above. The total collected is reported in the county or local column for deposit in the relevant user fee fund.

Deferral Program Fee: When the county prosecutor or attorney for the municipal corporation sets up a deferral program for infractions and ordinance violations, a deferral program fee is assessed in lieu of the standard court costs and judgments. The program consists of an agreement with the prosecutor under I.C. § 34-28-5-1, whereby the defendant agrees to pay a program fee consisting of an initial user's fee of up to \$52 and a monthly user fee The fee total is not to exceed \$10. reported in the county or local level column, depending upon the court collecting, to be deposited in the relevant user fee fund.

Adult Probation User's Fee: This category reflects user fees charged to adults placed on probation after a

conviction of a felony or misdemeanor. In felony cases the \$100 administrative fee is mandatory; along an initial fee ranging between \$25 and \$100 and a monthly user's fee ranging between \$15 and \$30 for each month the person remains on In misdemeanor cases, the probation. administrative probation \$50 optional with the court. In addition the initial fee cannot exceed \$50 and the monthly fee cannot exceed \$20. The fees are deposited in the county supplemental adult probation services fund that is used for probation services, with the clerk collecting the fee, keeping up to 3% of the fee to defray administrative costs. The 3% deposited in the clerk's record perpetuation fund. The clerk may be asked to deposit an additional 3% of the probation user fee in the county, city or town general fund depending upon the requesting fiscal officer.

Juvenile Probation User's Fee: A court may order a juvenile and/or the parent of a juvenile who is placed on supervision to pay an initial user fee from \$25 to \$100 and a monthly user fee from \$10 to \$25. If a delinguent child is supervised, the administrative fee is \$100, which is collected before the other probation user These fees are deposited in the county supplemental juvenile probation services fund. As with the adult probation user fee, if the clerk collects the fee, the clerk may keep up to 3% to defray administrative costs (deposited in the clerk's record perpetuation fund) and up to 3% for the county general fund.

Sexual Assault Victims Assistance Fee:

This fee is imposed when a defendant is convicted of rape, criminal deviate conduct, child molestation, child exploitation, vicarious sexual gratification, child solicitation, child seduction, sexual battery, sexual misconduct with a minor as a Class A or Class B felony, or incest. The fee ranges from \$250-\$1000. It is reported in the state level column, for deposit into the Sexual Assault Victims Assistance Fund.

Supplemental Public Defender Fee: When public funds have been expended on defense, the court must order the clerk to remit the difference, if any, between the bond deposit and the cost of pauper defense and to retain the rest. The retained amount is deposited in a Supplemental Public Defender Services Fund, part of the County Level funds. If the Court determines that the defendant is able to pay a portion of the costs of assigned counsel, the court shall order a fee of \$100 for felony charge or \$50 for misdemeanor charge.

Bond Administration Fee: This category reflects amounts collected through a fee charged to defendants posting bond. When a defendant executes a bail bond with the clerk, 10% or \$50.00, whichever is less, may be retained as the administrative fee. This fee goes to the county general fund or local general fund if collected in a city or town court.

Special Death Benefit Fee: When the clerk or sheriff collects the bail posted under I.C. 35-33-8-3.2, he or she shall remit \$5 to the county auditor for deposit in the special death benefit fund by the trustees of the public employees' retirement fund. This fee is required in addition to the bond administrative fee.

Late Surrender Fee: When a bonded defendant fails to appear, a late surrender fee based on a percent of the value of the bond is assessed against the bondsman. Fifty percent (50%) of this fee is deposited in the Police Pension Trust Fund (Local level column) and fifty percent (50%) is deposited in a county extradition fund (county level column).

Forfeitures: Fines and Fines and forfeitures are assessed in criminal convictions. Under the Indiana Constitution Article VIII §2, all fines and forfeitures are reported in the state level column for deposit in the State Common School Fund. These monies are not considered fees but are assessed by the court in addition to the court costs and fees described herein.

Civil Penalties for Infraction Judgments: This category reflects monies collected as infraction judgments in cases in which a defendant is found to have committed an infraction. These funds are reported in the state level column and are deposited in the state general fund. Effective 7/1/07, judgments in worksite speed limit violations, under certain circumstances, were designated for the Indiana Department of Transportation.

Civil Penalties for Local Ordinance Violations: This category reflects amounts collected as judgments for local ordinance violations. These funds are reported in the county and local level columns based on whether the ordinance is countywide or a city or town ordinance, for deposit in the general fund.

Vehicle License Judgments: These monies are collected as an infraction judgment in overweight vehicle cases. They are reported in the state level column and deposited in the state highway fund.

Other Criminal Fees: Even though the following fees are set by statute, the courts are directed to report the revenue in the "other" category. used to miscellaneous fees. These fees, while important, remain in the discretion of the court to assess and do not generate as much revenue as the other separately identified fees. These include the following: Alcohol abuse deterrent fee along with the Medical fee—up to \$400 and \$150 respectively—which is charged when a defendant is participating in a county run Alcohol Abuse Deterrent Program for driving infractions (I.C. § 9-30-9-8); Lab Test for HIV—maximum amount not listed—if ordered by the court when a defendant, on probation, has committed a qualifying act (I.C. § 35-38-2-2.3); Emergency Medical Service Restitution not to exceed \$1,000—charged when a defendant is sentenced, with or without probation, and the misdemeanor or felony necessitated the need for medical services (I.C. § 9-30-5-17); and Reimbursement for Incarceration costs—lower of \$30 per day or cost determined by auditor—charged, if the county adopts the appropriate ordinance, to defendants for misdemeanor and felony sentences who serve more than seventy-two hours in lawful detention (I.C. § 36-2-13-15).

ADDITIONAL FEES CHARGED IN CIVIL CASES

Support Fees: This category reflects amounts collected through a \$55 fee charged in cases where a final court order requires a party to pay support or maintenance payments through the clerk of the court. It is intended to defray some of the expenses associated with the collection and disbursement of child support or maintenance. The fee goes to the county general fund, if collected by the county clerk or the state general fund if collected by the state central collection unit.

Guardian ad Litem/Court Appointed Special Advocate Fee: The juvenile division of the trial court may order the parent or estate of a child for whom a guardian ad litem or a special advocate is appointed to pay up to \$100 for the service. The money is paid to the county probation department and is deposited in either the GAL or CASA fund depending upon the appointment. The county fiscal body uses the money when providing these services.

Civil Action Service Fee: The plaintiff in a civil action pays this fee when other civil costs are paid, except where service was made by publication in accordance with Indiana Trial Rule 4.13. The fee is \$10 per each additional named defendant after the first named defendant in a case, including

those added after the time of filing; as well as \$10 per garnishee defendant over three named garnishee defendants. The court in which the case is filed retains the total revenue from this fee, for deposit in the general fund.

Small Claims Service Fee: The plaintiff in a small claims action pays this fee when other civil costs are paid. Similar to civil actions, the clerk's office charges \$10 per each additional named defendant after the first named defendant in a case, including those added after the time of filing, as well as \$10 per garnishee defendant over three named garnishee defendants. The court in which the small claims case is filed retains the total revenue from this fee, for deposit in the general fund.

Alternative Dispute Resolution Fee: This \$20 fee applies only to counties with an established and approved ADR plan. The fee is collected from the party filing a petition for legal separation, paternity or dissolution of marriage and is reported in the county level funds column, for deposit into the Alternative Dispute Resolution Fund.

OTHER SOURCES OF REVENUE

Document Fee: This category reflects a \$1 to \$3 fee, collected by the clerk for copying, preparing and certifying documents or transcripts. This fee goes to the county auditor or city or town fiscal authority, depending upon the court in which it is collected, reported in the county or local level column and deposited in the user fee fund.

Interest on Investments: This category reflects income generated through investments of various funds' monies. Depending on the court, the interest is deposited into the relevant fund that generated the income.

FUTURE FEES TO BE SEPARATELY REPORTED BEGINNING 2009

- A. Department of Natural Resources Deer Replacement fee- \$500, I.C. § 14-22-38-4:
- B. Late Payment Fee- \$25, I.C. § 33-37-5-22;
- C. Construction Work Zone Fee-\$300, I.C. § 9-21-5-11;
- D. Youth Tobacco fee- I.C. § 7.1-3-18.5-6, and
- E. Intrastate Compact Administration Fee-\$75, new law effective Jan. 1, 2009.
- F. Mortgage Foreclosure Additional Filing Fee-\$50, effective July 1, 2009.

registered or certified mail. The service fee is charged in addition to any filing fee.

Service of Process Fee (Personal Service): As with certified mail service, the additional fee for personal service by the constable is \$13. All service of process fees are reported in the "Money to Others" column and are paid directly to the elected constables and their deputies.

Redocketing Fee: This \$5 fee is charged if a small claims case was dismissed or disposed but then redocketed for further action.

The descriptions of the remainder of the fees reported on the Small Claims Report on Court Revenue are the same as above.

MARION COUNTY SMALL CLAIMS COURT REVENUE REFERENCES

The Marion County Small Claims Courts file separate Reports on Court Revenue. Many of the categories are the same as the small claims case fees collected and reported on the regular Report on Court Revenue. The following report references indicate the differences:

Filing Fee and Township Docket Fee:

The basic court cost in the Marion County Small Claims Court is a \$5 township docket fee plus 45% of the costs charged in infraction and ordinance violation cases, which totals \$37.00. The respective townships support these courts and the basic courts costs go to the township general funds, rather than to the state general funds.

Service of Process Fee (Certified Mail): The cost of service of process in these small claims courts is \$13 for service by

FINANCIAL COMPARISON TABLE FOR INDIANA JUDICIAL SYSTEM

Financial Comparison Table 1999-2008

| | Expe | enditures on | Judicial Sy | stem | Revenues Generated by Courts | | | | | |
|---------------|---------------|---------------|-------------------------------|---------------|------------------------------|---------------------|--------------------|---------------|--|--|
| Year | State | County | City, Town and Township | Total | For State Funds | For County Funds | For Local Funds | Total | | |
| FY '98-'99 | \$64,857,746 | | | | | | | | | |
| Calendar 1999 | | \$147,048,695 | \$9,730,589 | \$221,637,030 | \$65,469,745 | \$60,600,605 | \$11,634,063 | \$137,704,413 | | |
| FY '99-'00 | \$69,442,071 | | | | | | | | | |
| Calendar 2000 | | \$163,059,133 | \$10,507,822 | \$254,202,395 | \$71,771,627 | \$67,896,463 | \$13,008,032 | \$152,676,122 | | |
| FY '00-'01 | \$72,764,172 | | | | | | | | | |
| Calendar 2001 | | \$174,252,502 | \$11,280,045 | \$258,296,719 | \$74,140,614 | \$66,038,236 | \$13,507,909 | \$153,686,759 | | |
| FY '01-'02 | \$73,235,532 | | | | | | | | | |
| Calendar 2002 | | \$171,478,092 | \$12,242,086 | \$256,955,710 | \$78,080,386 | \$73,662,387 | \$14,768,392 | \$166,511,165 | | |
| FY '02-'03 | \$77,012,594 | | | | | | | | | |
| Calendar 2003 | | \$175,448,854 | \$11,325,695 | \$263,787,143 | \$76,779,839 | \$76,910,597 | \$13,256,448 | \$166,946,884 | | |
| FY '03-'04 | \$79,755,860 | | | | | | | | | |
| Calendar 2004 | | \$180,864,134 | 12,916, 563 | \$273,536,557 | \$78,732,492 | \$85,012,363 | \$11,249,707 | \$174,994,562 | | |
| FY '04-'05 | \$88,594,588 | | | | | | | | | |
| Calendar 2005 | | \$184,258,453 | \$13,006,646 | \$285,859,687 | \$90,193,217 | \$87,615,451 | \$15,892,877 | \$193,701,545 | | |
| FY '05-'06 | \$103,274,842 | | | | | | | | | |
| Calendar 2006 | 7.00,2,0 | | \$13,139,411 | \$324,002,022 | \$103,419,061 | \$95,319,195 | \$16,493,544 | \$215,231,800 | | |
| FY '06-'07 | \$107,560,807 | | | | | | | | | |
| Calendar 2007 | 101,000,001 | \$233,069,067 | \$20,668,055 | \$361,297,929 | \$117,991,618 | \$106,911,830 | \$17,343,981 | \$242,247,429 | | |
| FY '07-'08 | \$120 G22 444 | | | | | | | | | |
| Calendar 2008 | \$130,632,111 | | \$16,547,247 | \$388,133,586 | \$139,014,402 | \$124,412,093 | \$18,915,688 | \$282,342,183 | | |

STATE FUND EXPENDITURES ON JUDICIAL SYSTEM (FY 2007-2008)

| | Personal Services | Service Other than Personal | Service by Contract | Materials, Parts & Supplies | Equipment | Grants, Subsidies, Refunds, and Awards | In-State Travel | Out-of-State Travel | Total Disbursements |
|---|-------------------|--------------------------------|---------------------|--------------------------------|-----------|---|-----------------|---------------------|---------------------|
| Supreme Court | \$6,837,599 | \$375,103 | \$893,097 | \$101,022 | \$658,904 | \$14,781 | \$27,195 | \$36,968 | \$8,944,669 |
| Courts of Appeals | \$8,689,060 | \$91,312 | \$546,562 | \$70,990 | \$415,838 | \$1,074 | \$73,691 | \$35,824 | \$9,924,351 |
| Tax Court | \$519,892 | \$4,035 | \$100,628 | \$4,872 | \$14,232 | \$0 | \$5,201 | \$762 | \$649,622 |
| Trial Judge's Salaries | \$53,832,678 | \$8,058 | \$533 | \$3,059 | \$0 | \$14,394 | \$7,065 | \$0 | \$53,865,787 |
| Special Judges | \$0 | \$6,872 | \$24,931 | \$50 | \$0 | \$0 | \$103,773 | \$0 | \$135,626 |
| Trial Court Operations | \$87,536 | \$24,036 | \$95,946 | \$3,118 | \$2,349 | \$368,211 | \$903 | \$0 | \$582,099 |
| Judge's Pension Fund | \$0 | \$0 | \$0 | \$0 | \$0 | \$10,753,661 | \$0 | \$0 | \$10,753,661 |
| Public Defender Commission | \$136,535 | \$1,408 | \$653 | \$1,932 | \$0 | \$14,341,796 | \$2,237 | \$2,056 | \$14,486,617 |
| State Public Defender's Office | \$5,332,815 | \$197,024 | \$544,542 | \$21,079 | \$154,627 | \$3,996 | \$18,437 | \$9,094 | \$6,281,614 |
| Civil Legal Aid | \$0 | \$0 | \$0 | \$0 | \$0 | \$1,500,000 | \$0 | \$0 | \$1,500,000 |
| Judicial Conference and Indiana Judicial Center | \$1,632,067 | \$33,548 | \$850,489 | \$55,783 | \$174,473 | \$0 | \$98,750 | \$12,920 | \$2,858,030 |
| Interstate Compact for Adult Offenders - Judicial Center | \$82,383 | \$27,689 | \$26,280 | \$1,421 | \$4,528 | \$0 | \$0 | \$1,071 | \$143,372 |
| Drug and Alcohol Program Funding - Judicial Center | \$267,078 | \$2,043 | \$167,226 | \$10,408 | \$0 | \$27,316 | \$11,453 | \$2,137 | \$487,661 |
| Drug Court Funding - Judicial Center | \$0 | \$106 | \$49,908 | \$798 | \$0 | \$26,792 | \$0 | \$0 | \$77,604 |

| | Personal Services | Service Other than Personal | Service by Contract | Materials, Parts & Supplies | Equipment | Grants, Subsidies, Refunds, and Awards | In-State Travel | Out-of-State Travel | Total Disbursements |
|--|-------------------|--------------------------------|---------------------|--------------------------------|-------------|---|-----------------|---------------------|---------------------|
| Judicial Weighted Caseload Measure Grant - Judicial Center | \$0 | \$0 | \$3,000 | \$0 | \$0 | \$0 | \$0 | \$0 | \$3,000 |
| Drug Court Practitioner Schol Judicial Center | \$0 | \$0 | \$0 | \$0 | \$0 | \$13,704 | \$0 | \$0 | \$13,704 |
| Judicial Tech and Automation Pr | \$1,712,429 | \$232,472 | \$12,631,397 | \$20,807 | \$409,128 | \$878,273 | \$32,749 | \$59,519 | \$15,976,774 |
| Commission on Race and Gender Fairness | \$0 | \$4,017 | \$120,683 | \$822 | \$0 | \$240,000 | \$1,503 | \$2,281 | \$369,306 |
| Guardian Ad Litem | \$17,220 | \$1,077 | \$10,797 | \$53,697 | \$0 | \$2,704,729 | \$6,200 | \$2,615 | \$2,796,335 |
| CLEO | \$0 | \$1,580 | \$175,994 | \$5,043 | \$0 | \$598,423 | \$1,239 | \$0 | \$782,279 |
| Totals | \$79,147,292 | \$1,010,380 | \$16,242,666 | \$354,901 | \$1,834,079 | \$31,487,150 | \$390,396 | \$165,247 | \$130,632,111 |

Information provided from the 2008 Annual Report of the State Auditor

EXPENDITURES BY ALL COURTS

Summary of 2008 Expenditures

| Summary of 2006 Expendito | County | City/Town | Township | |
|---|---|----------------------------|---|---------------|
| Line Item Expenditures | Circuit, Superior, County, and Probate Courts | City and Town Courts | Marion County Small Claims Courts | Total |
| Judge(s) Salary - County Paid | \$1,172,017 | | | \$1,172,017 |
| Judge(s) Salary - Locally Paid | | \$1,984,988 | \$538,837 | \$2,523,825 |
| Other Judicial Officers | \$5,084,951 | \$277,552 | \$0 | \$5,362,503 |
| Court Reporter(s) | \$21,818,710 | \$213,408 | \$0 | \$22,032,118 |
| Bailiff(s) | \$13,306,216 | \$933,291 | \$0 | \$14,239,507 |
| Jury Commissioner(s) | \$208,810 | \$0 | \$0 | \$208,810 |
| Court Administrator & Staff | \$5,295,515 | \$1,087,715 | \$61,587 | \$6,444,817 |
| Secretary(ies) | \$5,050,816 | \$386,372 | \$146,578 | \$5,583,766 |
| GAL/CASA | \$1,834,441 | \$0 | \$0 | \$1,834,441 |
| Law Clerks & Interns | \$452,676 | \$20,726 | \$6,314 | \$479,716 |
| Public Defender & Staff | \$9,163,502 | \$437,301 | \$0 | \$9,600,803 |
| Court Clerks | \$2,671,059 | \$2,312,071 | \$1,278,105 | \$6,261,235 |
| Probation Officers | \$57,230,694 | \$1,432,335 | \$0 | \$58,663,029 |
| Probation Office Staff | \$11,203,315 | \$523,629 | \$0 | \$11,726,944 |
| Juvenile Detention Center Staff | \$18,601,673 | \$0 | \$0 | \$18,601,673 |
| IT Staff | \$651,632 | \$36,659 | \$0 | \$688,291 |
| Staff Fringe Benefits | \$19,802,083 | \$1,512,039 | \$416,219 | \$21,730,341 |
| Other Employees | \$3,339,594 | \$491,891 | \$82,128 | \$3,913,613 |
| Total Personnel Salaries | \$176,887,704 | \$11,649,977 | \$2,529,768 | \$191,067,449 |
| Per Diem-Reporters/Bailiffs-Venued In/Out | \$4,536 | \$0 | \$0 | \$4,536 |
| Per Diem - Grand Jurors | \$43,627 | \$0 | \$0 | \$43,627 |
| Per Diem - Petit Jurors | \$2,247,721 | \$1,000 | \$0 | \$2,248,721 |
| Witness Fees | \$20,131 | \$0 | \$0 | \$20,131 |
| Medical & Psychiatric | \$1,759,034 | \$2,065 | \$0 | \$1,761,099 |
| Pauper Attorneys - Case by Case | \$13,128,665 | \$140,722 | \$0 | \$13,269,387 |
| Other Indigent Expenses | \$1,853,233 | \$10,548 | \$0 | \$1,863,781 |
| Judge(s) Pro Tempore | \$63,129 | \$14,225 | \$1,900 | \$79,254 |
| Other Probation Services | \$3,476,833 | \$40,789 | \$0 | \$3,517,622 |
| Other Juvenile Detention Center Services | \$7,349,019 | \$0 | \$0 | \$7,349,019 |
| Other Non-Salary Personnel Services | \$4,011,440 | \$281,455 | \$0 | \$4,292,895 |
| Court Interpreter Fees | \$195,169 | \$38,354 | \$2,053 | \$235,576 |
| Total Non-Salary Personnel Services | \$34,152,537 | \$529,158 | \$3,953 | \$34,685,648 |
| | | | | |
| Total All Personnel Services | \$211,040,241 | \$12,179,135 | \$2,533,721 | \$225,753,097 |

| | County | City/Town | Township | |
|---|---|----------------------------|---|----------------|
| Line Item Expenditures | Circuit, Superior, County, and Probate Courts | City and Town Courts | Marion County Small Claims Courts | Total |
| Phone | \$616,825 | \$66,645 | \$15,359 | \$698,829 |
| Dues/Subscriptions | \$428,333 | \$18,241 | \$923 | \$447,497 |
| Postage | \$630,384 | \$48,796 | \$34,649 | \$713,829 |
| Shipping/Freight | \$10,523 | \$999 | \$0 | \$11,522 |
| Rentals | \$7,068,704 | \$66,033 | \$69,311 | \$7,204,048 |
| Contract Printing | \$418,649 | \$37,126 | \$39,262 | \$495,037 |
| Training | \$484,191 | \$13,630 | \$0 | \$497,821 |
| Technical Equip. Rental | \$670,810 | \$141,265 | \$14,200 | \$826,275 |
| Lodging/Meals | \$309,151 | \$800 | \$0 | \$309,951 |
| Other Supplies | \$12,696,988 | \$306,600 | \$118,521 | \$13,122,109 |
| Total Services & Charges Other than Personal | \$23,334,558 | \$700,135 | \$292,225 | \$24,326,918 |
| | * | | | • |
| Legal Library | \$1,431,227 | \$18,174 | \$6,563 | \$1,455,964 |
| Office Equipment | \$793,667 | \$35,348 | \$458 | \$829,473 |
| Computer Equipment | \$472,505 | \$82,384 | \$51,018 | \$605,907 |
| Other Capital Outlays | \$2,011,604 | \$204,298 | \$61,539 | \$2,277,441 |
| Other Services & Charges | \$1,099,742 | \$224,360 | \$56,242 | \$1,380,344 |
| Total Capital Outlays | \$5,808,745 | \$564,564 | \$175,820 | \$6,549,129 |
| Per Diem Travel | \$100,618 | \$301 | \$0 | \$100,919 |
| Transportation | \$381,799 | \$11,492 | \$0 | \$393,291 |
| Lodging | \$114,336 | \$6,777 | \$0 | \$121,113 |
| Other | \$173,931 | \$65,077 | \$18,000 | \$257,008 |
| Total Travel | \$770,684 | \$83,647 | \$18,000 | \$872,331 |
| | | | | |
| Total Expenditures | \$240,954,228* | \$13,527,481 | \$3,019,766 | \$257,501,475* |

^{*}Special notes follow on Probation Services Expenditures, Juvenile Detention Center Expenditures and Indigent Defense Expenditures.

Special Notes on Expenditures for Probation Services, Juvenile Detention Centers and Criminal Indigent Defense

Probation Services – Because of the vast differences in how counties budget for employee fringe and other benefits generally and for probation services in particular, it is difficult to arrive at a complete figure for the expense of probation services. In some counties, probation office expenditures are part of the court's general budget and, aside from salaries, cannot be identified separately. This is the case in the three largest counties, Marion, Lake and Allen. In other counties, even if all expenditures on probation operations and personal services are budgeted and reported separately, fringe benefits are lumped in the county's general budget and are not reported separately for probation or court staff. A composite of all probation service expenses which are reported by the courts and probation departments is included, but this information does not include fringe benefits and operating expenses for many counties.

| Probation Services Expenditures | | | | | |
|--|--------------|--|--|--|--|
| Statewide Total of all Salaries and Wages for Probation Officers and Staff | \$70,389,973 | | | | |
| Additional Expenditures Reported by Probation Departments. | \$11,987,121 | | | | |
| Total Reported Probation Expenditures | \$82,377,094 | | | | |

Juvenile Detention Centers – Indiana has 21 juvenile detention facilities only some of which are funded through the courts' budgets. This expenditure report includes only those expenses for juvenile detention operations that are funded through the courts' budgets.

| Juvenile Detention Center Expenditures | | | | | |
|---|--------------|--|--|--|--|
| Statewide Total of all Salaries and Wages for Juvenile Detention Center Staff | \$18,601,672 | | | | |
| Additional Expenditures Reported by Juvenile Detention Centers | \$7,670,192 | | | | |
| Total Reported Juvenile Detention Center Expenditures | \$26,271,864 | | | | |

A list of all juvenile detention center facilities and information about the reported expenditures of the court funded ones are included in the next chart.

Juvenile Detention Center Expenditures

| County | Facility | Operated by the Juvenile Court? | What is the facility's overall budget? | Did the Facility Report Their Budget to STAD? | How Much of Facility's Budget was Reported to STAD? |
|-------------|---------------------------------------|--|---|--|---|
| Allen | Wood Youth Center | Yes | \$8,751,621 | Yes | \$8,456,427 |
| Bartholomew | Youth Services Center | Yes | \$1,347,499 | No | \$0 |
| Clark | Juvenile Detention Center | No | \$647,500 | No | \$0 |
| Dearborn | Juvenile Detention Center | No | \$890,000 | No | \$0 |
| Delaware | Youth Opportunity Center | No | \$560,000 budget for Delaware County | No | \$0 |
| Elkhart | Juvenile Detention Center | Yes | \$1,741,250, but the county is currently constructing a new \$8,000,000, 48 bed facility, to replace the current 17 bed facility. | Yes | \$582,330 (Salary and Wages Only) |
| Grant | Youth Services Annex | No | \$1,100,000 | No | \$0 |
| Hamilton | Juvenile Detention Center | No | \$2,356,370 | No | \$0 |
| Henry | Youth Center | Yes | \$2,610,963 | Yes | \$1,787,089 |
| Howard | Kinsey Youth Center | Yes | \$3,184,316 | Yes | \$2,601,122 |
| Jackson | Juvenile Detention Center | No | \$750,000 | No | \$0 |
| Johnson | Juvenile Detention Center | Yes | \$1,838,845 | Yes | \$1,625,858 |
| Knox | Southwest Regional Youth Center | No, private and has a volunteer Board of Directors that runs facility and budget. | Because of the wide variety of programs offered and secure and residential treatment options, budget number would be skewed because of different payments made to them. | No | \$0 |
| Lake | Juvenile Center | Yes | \$2,600,000 | Yes | \$3,141,131 |
| LaPorte | Juvenile Services Center | Yes | \$2,000,000 | Yes | \$2,109,374 |
| Madison | Youth Center | Yes | Consolidated budget \$2,500,280 for three separate entities | Yes | \$1,565,482 (Salary and Wages Only) |

| County | Facility | Operated by the Juvenile Court? | What is the facility's overall budget? | Did the Facility Report Their Budget to STAD? | How Much of Facility's Budget was Reported to STAD? |
|-------------|-----------------------------|---------------------------------|--|--|---|
| Marion | Juvenile Justice Complex | Yes | \$10,596,336 | Yes | \$2,956,731 (Salary and Wages Only) |
| Porter | Detention Center | Yes | \$1,167,800 | No | \$0 |
| St. Joseph | Parkview Juvenile Center | Yes (Probate Court) | \$2,268,328 \$4,151,476 | No | \$0 |
| Vanderburgh | Youth Care Center | No, Private Facility | \$1,400,000 | No | \$0 |
| Vigo | Juvenile Center | No | \$748,078 | No | \$0 |

Indigent Defense Services - Criminal indigent defense in Indiana is paid through a mixture of county funds and partial state reimbursements. State funds reimburse 50% of all indigent expenses incurred by any county in defending death penalty cases. The counties provide indigent defense services for the remainder of criminal cases through a variety of structures. The majority of counties (50 of 92) follow standards established by the Indiana Public Defender Commission for caseload limits and creation independent public defender boards. They do so in order to qualify for 40% reimbursement qualified for expenses. The public defender offices in those counties maintain budgets separate from the courts' budgets. Additionally, in counties. and other expenditures for indigent defense services may be paid in whole or part from the courts' budgets, and these expenditures are reported to the Division in the court's budget. Finally, some independent public defender offices also submit expenditure reports to the Division. Included here is a chart of the combined information from the public defender reports submitted to the Public Defender Commission and the information submitted by the courts to the Division.

Where public defender offices submitted reports both to the Commission and to the Division, an attempt was made capture all expenditures while minimizing the possibility of duplication of expenditures. In some cases the reports were combined to come up with a total for this chart, while in other cases, the higher amount reported is listed where it is believed that duplication in reporting of some expenditures was likely. While the following chart should be viewed as summary approximation and not as a precise accounting of expenditures for indigent defense services, it nonetheless provides a more global picture of the actual costs of indigent defense services than either the reports to the Commission or to the Division standing alone provides. The indigent Defense Services chart total represents a portion of, and not an addition to, the total expenditures by the state.

Indigent Defense Services Chart

| ADAMS 4 \$ 446,106.00 ALLEN 4 \$ 3,815,981.00 BARTHOLOMEW 1 \$ 439,909.00 BENTON 4 \$ 50,969.00 BLACKFORD 3 \$ 118,578.00 BOONE 1 \$ 429,381.00 BROWN 1 \$ 106,004.00 CARROLL 1 \$ 131,820.00 CASS 1 \$ 410,822.00 CLARK 3 \$ 530,602.00 CLAY 1 \$ 92,731.00 CLINTON 1 \$ 302,766.00 CRAWFORD 1 \$ 100,007.00 DAVIESS 1 \$ 500,695.00 DEARBORN 1 \$ 505,333.00 DECATUR 3 \$ 146,472.00 DEKALB 1 \$ 284,776.00 DELAWARE 1 \$ 727,689.00 DUBOIS 1 \$ 175,676.00 ELKHART 1 \$ 227,041.00 FAYETTE 3 \$ 511,211.00 FAYETTE 3 \$ 511,211.00 FOUNTAIN 3 \$ 176,405.00 FRANKLIN 1 \$ 183,402.00 FULTON 2 \$ 245,651.00 GIBSON 1 \$ 214,626.00 GRANT 3 \$ 685,445.00 HAMILTON 1 \$ 1,528,234.00 HAMILTON 1 \$ 1,528,234.00 HARRISON 1 \$ 172,208.00 HENRY 3 \$ 368,939.00 HOWARD 3 \$ 1,459,546.00 HENRY 3 \$ 368,939.00 JACKSON 1 \$ 224,185.00 JASPER 3 \$ 267,595.00 JASPER 3 \$ 233,683.00 JOHNSON 1 \$ 482,057.00 KNOX 4 \$ 446,660.00 KOSCIUSKO 3 \$ 13,569,042.00 MARION 4 \$ 18,057,720.00 MARION 4 \$ 18,057,720.00 | County | | Indigent Defense Cost |
|---|-------------|---|-----------------------|
| BARTHOLOMEW 1 \$ 439,909.00 BENTON 4 \$ 50,969.00 BLACKFORD 3 \$ 118,578.00 BOONE 1 \$ 429,381.00 BROWN 1 \$ 106,004.00 CARROLL 1 \$ 131,820.00 CASS 1 \$ 410,822.00 CLARK 3 \$ 530,602.00 CLAY 1 \$ 92,731.00 CLINTON 1 \$ 302,766.00 CRAWFORD 1 \$ 100,007.00 DAVIESS 1 \$ 500,695.00 DEARBORN 1 \$ 505,333.00 DECATUR 3 \$ 146,472.00 DEKALB 1 \$ 284,776.00 DELAWARE 1 \$ 727,689.00 DUBOIS 1 \$ 175,676.00 ELKHART 1 \$ 227,041.00 FAYETTE 3 \$ 511,211.00 FAYETTE 3 \$ 511,211.00 FAYETTE 3 \$ 511,211.00 FOUNTAIN 3 \$ 176,405.00 FRANKLIN 1 \$ 183,402.00 FULTON 2 \$ 245,651.00 GRANT 3 \$ 685,445.00 GREENE 4 \$ 413,663.00 HAMILTON 1 \$ 1,528,234.00 HANCOCK 3 \$ 432,447.00 HARRISON 1 \$ 172,208.00 HENRY 3 \$ 358,939.00 HOWARD 3 \$ 1,459,546.00 HUNTINGTON 1 \$ 184,995.00 JAYP 3 \$ 223,695.00 JAYP 3 \$ 223,695.00 JAYP 3 \$ 223,695.00 JASPER 3 \$ 267,595.00 JASPER 3 \$ 233,683.00 JOHNSON 1 \$ 482,057.00 KNOX 4 \$ 446,660.00 KNOX 4 \$ 446,660.00 KNOX 4 \$ 446,660.00 KNOX 4 \$ 446,660.00 LAGRANGE 1 \$ 138,988.00 LAGRANGE 1 \$ 138,988.00 LAKE 4 \$ 4,800,225.00 LAWRENCE 1 \$ 233,688.00 MADISON 3 \$ 1,569,042.00 | ADAMS | 4 | \$ 446,106.00 |
| BENTON 4 \$ 50,969.00 BLACKFORD 3 \$ 118,578.00 BOONE 1 \$ 429,381.00 BROWN 1 \$ 106,004.00 CARROLL 1 \$ 131,820.00 CASS 1 \$ 410,822.00 CLARK 3 \$ 530,602.00 CLAY 1 \$ 92,731.00 CLINTON 1 \$ 302,766.00 CRAWFORD 1 \$ 100,007.00 DAVIESS 1 \$ 500,695.00 DEARBORN 1 \$ 505,333.00 DECATUR 3 \$ 146,472.00 DEKALB 1 \$ 727,689.00 DELAWARE 1 \$ 727,689.00 DUBOIS 1 \$ 175,676.00 ELKHART 1 \$ 227,041.00 FAYETTE 3 \$ 511,211.00 FAYETTE 3 \$ 511,211.00 FAYETTE 3 \$ 511,211.00 FAYETTE 3 \$ 511,216.00 FRANKLIN 1 \$ 183,402.00 FRANKLIN 1 \$ 183,402.00 FULTON 2 \$ 245,651.00 GRANT 3 \$ 685,445.00 GREENE 4 \$ 413,663.00 HAMILTON 1 \$ 1,528,234.00 HARRISON 1 \$ 172,208.00 HARRISON 1 \$ 172,208.00 HARRISON 1 \$ 172,208.00 HOWARD 3 \$ 1,459,546.00 HOWARD 3 \$ 1,459,546.00 HOWARD 3 \$ 1,459,546.00 HOWARD 3 \$ 223,591.00 JACKSON 1 \$ 224,185.00 JASPER 3 \$ 267,595.00 JAY 3 \$ 223,591.00 JASPER 3 \$ 233,683.00 LAGRANGE 1 \$ 138,988.00 LAGRANGE 1 \$ 138,988.00 LAGRANGE 1 \$ 138,988.00 LAWRENCE 1 \$ 233,688.00 MADISON 3 \$ 1,569,042.00 | ALLEN | 4 | \$ 3,815,981.00 |
| BLACKFORD 3 \$ 118,578.00 BOONE 1 \$ 429,381.00 BROWN 1 \$ 106,004.00 CARROLL 1 \$ 131,820.00 CASS 1 \$ 410,822.00 CLARK 3 \$ 530,602.00 CLAY 1 \$ 92,731.00 CLINTON 1 \$ 302,766.00 CRAWFORD 1 \$ 100,007.00 DAVIESS 1 \$ 500,695.00 DEARBORN 1 \$ 505,333.00 DECATUR 3 \$ 146,472.00 DEKALB 1 \$ 284,776.00 DELAWARE 1 \$ 727,689.00 DUBOIS 1 \$ 175,676.00 ELKHART 1 \$ 227,041.00 FAYETTE 3 \$ 511,211.00 FAYETTE 3 \$ 511,211.00 FOUNTAIN 3 \$ 176,405.00 FRANKLIN 1 \$ 183,402.00 FULTON 2 \$ 245,651.00 GRANT 3 \$ 685,445.00 GRENE 4 \$ 413,663.00 HAMILTON 1 \$ 1,528,234.00 HARRISON 1 \$ 172,208.00 HARRISON 1 \$ 172,208.00 HENRY 3 \$ 358,939.00 JACKSON 1 \$ 224,185.00 JACKSON 1 \$ 223,591.00 JACKSON 1 \$ 223,591.00 JACKSON 1 \$ 223,591.00 JASPER 3 \$ 267,595.00 JASPER 3 \$ 233,688.00 MADISON 3 \$ 138,988.00 LAKE 4 \$ 4,800,225.00 LAWRENCE 1 \$ 533,738.00 | BARTHOLOMEW | 1 | \$ 439,909.00 |
| BOONE 1 \$ 429,381.00 BROWN 1 \$ 106,004.00 CARROLL 1 \$ 131,820.00 CASS 1 \$ 410,822.00 CLARK 3 \$ 530,602.00 CLAY 1 \$ 92,731.00 CLINTON 1 \$ 302,766.00 CRAWFORD 1 \$ 10,007.00 DAVIESS 1 \$ 500,695.00 DEARBORN 1 \$ 505,333.00 DECATUR 3 \$ 146,472.00 DEKALB 1 \$ 284,776.00 DELAWARE 1 \$ 727,689.00 DELAWARE 1 \$ 727,689.00 DELAWARE 1 \$ 727,699.00 ELKHART 1 \$ 227,041.00 FAYETTE 3 \$ 511,211.00 FAYETTE 3 \$ 511,211.00 FAYETTE 3 \$ 511,211.00 FOUNTAIN 3 \$ 176,405.00 FRANKLIN 1 \$ 183,402.00 FRANKLIN 1 \$ 183,402.00 FRANKLIN 1 \$ 183,402.00 GRANT 3 \$ 685,445.00 GREENE 4 \$ 413,663.00 HAMILTON 1 \$ 1,528,234.00 HARRISON 1 \$ 172,208.00 HENDRICKS 1 \$ 680,702.00 HENRY 3 \$ 358,939.00 HOWARD 3 \$ 1,459,546.00 JACKSON 1 \$ 224,185.00 JACKSON 1 \$ 224,185.00 JASPER 3 \$ 267,595.00 JASPER 3 \$ 233,683.00 JOHNSON 1 \$ 148,995.00 LAGRANGE 1 \$ 138,988.00 LAGRANGE 1 \$ 138,988.00 LAGRANGE 1 \$ 138,988.00 LAGRANGE 1 \$ 138,988.00 LAWRENCE 1 \$ 533,738.00 | BENTON | 4 | \$ 50,969.00 |
| BROWN 1 \$ 106,004.00 CARROLL 1 \$ 131,820.00 CASS 1 \$ 410,822.00 CLARK 3 \$ 530,602.00 CLAY 1 \$ 92,731.00 CLINTON 1 \$ 302,766.00 CRAWFORD 1 \$ 100,007.00 DAVIESS 1 \$ 500,695.00 DEARBORN 1 \$ 505,333.00 DECATUR 3 \$ 146,472.00 DEKALB 1 \$ 284,776.00 DELAWARE 1 \$ 727,689.00 DUBOIS 1 \$ 175,676.00 ELKHART 1 \$ 227,041.00 FAYETTE 3 \$ 511,211.00 FAYETTE 3 \$ 511,211.00 FAYETTE 3 \$ 511,221.00 FOUNTAIN 3 \$ 176,405.00 FRANKLIN 1 \$ 183,402.00 FRANKLIN 1 \$ 183,402.00 FULTON 2 \$ 245,651.00 GIBSON 1 \$ 214,626.00 GRANT 3 \$ 685,445.00 GREENE 4 \$ 413,663.00 HAMILTON 1 \$ 1,528,234.00 HARRISON 1 \$ 172,208.00 HENRY 3 \$ 358,939.00 JACKSON 1 \$ 224,185.00 JACKSON 1 \$ 224,185.00 JASPER 3 \$ 267,595.00 JAY 3 \$ 223,591.00 JEFFERSON 1 \$ 295,167.00 JENNNINGS 3 \$ 233,683.00 JOHNSON 1 \$ 482,057.00 KNOX 4 \$ 446,660.00 KOSCIUSKO 3 \$ 138,988.00 LAGRANGE 1 \$ 138,988.00 LAKE 4 \$ 4,800,225.00 LAWRENCE 1 \$ 233,688.00 MADISON 3 \$ 1,569,042.00 | BLACKFORD | 3 | \$ 118,578.00 |
| CARROLL 1 \$ 131,820.00 CASS 1 \$ 410,822.00 CLARK 3 \$ 530,602.00 CLAY 1 \$ 92,731.00 CLINTON 1 \$ 302,766.00 CRAWFORD 1 \$ 100,007.00 DAVIESS 1 \$ 500,695.00 DEARBORN 1 \$ 505,333.00 DECATUR 3 \$ 146,472.00 DEKALB 1 \$ 727,689.00 DUBOIS 1 \$ 175,676.00 ELKHART 1 \$ 227,041.00 FAYETTE 3 \$ 511,211.00 FAYETTE 3 \$ 511,211.00 FOUNTAIN 3 \$ 176,405.00 FRANKLIN 1 \$ 183,402.00 FRANKLIN 1 \$ 183,402.00 GRANT 3 \$ 685,445.00 GRANT 3 \$ 685,445.00 HAMILTON 1 \$ 1,528,234.00 HANCOCK 3 \$ 432,447.00 HARRISON 1 \$ 172,208.00 HENRY 3 \$ 358,939.00 HOWARD 3 \$ 1,459,546.00 HAMITON 1 \$ 184,995.00 JACKSON 1 \$ 224,185.00 JACKSON 1 \$ 223,591.00 JEFFERSON 1 \$ 295,167.00 KNOX 4 \$ 446,660.00 KOSCIUSKO 3 \$ 138,988.00 LAKE 4 \$ 4,800,225.00 LAPORTE 3 \$ 533,738.00 LAWRENCE 1 \$ 138,988.00 LAKE 4 \$ 4,800,225.00 LAPORTE 3 \$ 533,738.00 LAWRENCE 1 \$ 138,988.00 LAWRENCE 1 \$ 233,688.00 MADISON 3 \$ 1,569,042.00 | BOONE | 1 | \$ 429,381.00 |
| CASS 1 \$ 410,822.00 CLARK 3 \$ 530,602.00 CLAY 1 \$ 92,731.00 CLINTON 1 \$ 302,766.00 CRAWFORD 1 \$ 100,007.00 DAVIESS 1 \$ 500,695.00 DEARBORN 1 \$ 505,333.00 DECATUR 3 \$ 146,472.00 DEKALB 1 \$ 284,776.00 DELAWARE 1 \$ 727,689.00 DUBOIS 1 \$ 175,676.00 ELKHART 1 \$ 227,041.00 FAYETTE 3 \$ 511,211.00 FLOYD 3 \$ 497,379.00 FOUNTAIN 3 \$ 176,405.00 FRANKLIN 1 \$ 183,402.00 FULTON 2 \$ 245,651.00 GIBSON 1 \$ 214,626.00 GRANT 3 \$ 685,445.00 GREENE 4 \$ 413,663.00 HAMILTON 1 \$ 1,528,234.00 HAMILTON 1 \$ 1,528,234.00 HARRISON 1 \$ 172,208.00 HENDRICKS 1 \$ 680,702.00 HENRY 3 \$ 358,939.00 HOWARD 3 \$ 1,459,546.00 HUNTINGTON 1 \$ 184,995.00 JACKSON 1 \$ 224,185.00 JACKSON 1 \$ 224,185.00 JASPER 3 \$ 267,595.00 JAY 3 \$ 223,591.00 JASPER 3 \$ 267,595.00 JAY 3 \$ 223,591.00 JACKSON 1 \$ 224,185.00 JASPER 3 \$ 267,595.00 JAY 3 \$ 223,591.00 JEFFERSON 1 \$ 295,167.00 KNOX 4 \$ 446,660.00 KOSCIUSKO 3 \$ 138,988.00 LAGRANGE 1 \$ 138,988.00 LAGRANGE 1 \$ 138,988.00 LAKE 4 \$ 4,800,225.00 LAPORTE 3 \$ 533,738.00 LAWRENCE 1 \$ 233,688.00 MADISON 3 \$ 1,569,042.00 | BROWN | 1 | \$ 106,004.00 |
| CLARK 3 \$ 530,602.00 CLAY 1 \$ 92,731.00 CLINTON 1 \$ 302,766.00 CRAWFORD 1 \$ 100,007.00 DAVIESS 1 \$ 500,695.00 DEARBORN 1 \$ 505,333.00 DECATUR 3 \$ 146,472.00 DEKALB 1 \$ 284,776.00 DELAWARE 1 \$ 727,689.00 DUBOIS 1 \$ 175,676.00 ELKHART 1 \$ 227,041.00 FAYETTE 3 \$ 511,211.00 FLOYD 3 \$ 497,379.00 FOUNTAIN 3 \$ 176,405.00 FRANKLIN 1 \$ 183,402.00 FULTON 2 \$ 245,651.00 GIBSON 1 \$ 214,626.00 GRANT 3 \$ 685,445.00 GREENE 4 \$ 413,663.00 HAMILTON 1 \$ 1,528,234.00 HANCOCK 3 \$ 432,447.00 HENRY 3 \$ 680,702.00 <tr< td=""><td>CARROLL</td><td>1</td><td>\$ 131,820.00</td></tr<> | CARROLL | 1 | \$ 131,820.00 |
| CLAY 1 \$ 92,731.00 CLINTON 1 \$ 302,766.00 CRAWFORD 1 \$ 100,007.00 DAVIESS 1 \$ 500,695.00 DEARBORN 1 \$ 505,333.00 DECATUR 3 \$ 146,472.00 DEKALB 1 \$ 284,776.00 DELAWARE 1 \$ 727,689.00 DUBOIS 1 \$ 175,676.00 ELKHART 1 \$ 227,041.00 FAYETTE 3 \$ 511,211.00 FLOYD 3 \$ 497,379.00 FOUNTAIN 3 \$ 176,405.00 FRANKLIN 1 \$ 183,402.00 FULTON 2 \$ 245,651.00 GIBSON 1 \$ 214,626.00 GREENE 4 \$ 413,663.00 HAMILTON 1 \$ 1,528,234.00 HARRISON 1 \$ 1,528,234.00 HARRISON 1 \$ 172,208.00 HENRY 3 \$ 358,939.00 HOWARD 3 \$ 1,459,546.00 <td>CASS</td> <td>1</td> <td>\$ 410,822.00</td> | CASS | 1 | \$ 410,822.00 |
| CLINTON 1 \$ 302,766.00 CRAWFORD 1 \$ 100,007.00 DAVIESS 1 \$ 500,695.00 DEARBORN 1 \$ 505,333.00 DECATUR 3 \$ 146,472.00 DEKALB 1 \$ 284,776.00 DELAWARE 1 \$ 727,689.00 DUBOIS 1 \$ 175,676.00 ELKHART 1 \$ 227,041.00 FAYETTE 3 \$ 511,211.00 FLOYD 3 \$ 497,379.00 FOUNTAIN 3 \$ 176,405.00 FRANKLIN 1 \$ 183,402.00 FULTON 2 \$ 245,651.00 GIBSON 1 \$ 214,626.00 GRANT 3 \$ 685,445.00 GREENE 4 \$ 413,663.00 HAMILTON 1 \$ 1,528,234.00 HARRISON 1 \$ 172,208.00 HENRY 3 \$ 358,939.00 HOWARD 3 \$ 1,459,546.00 HUNTINGTON 1 \$ 184,995.00 </td <td>CLARK</td> <td>3</td> <td>\$ 530,602.00</td> | CLARK | 3 | \$ 530,602.00 |
| CRAWFORD 1 \$ 100,007.00 DAVIESS 1 \$ 500,695.00 DEARBORN 1 \$ 505,333.00 DECATUR 3 \$ 146,472.00 DEKALB 1 \$ 284,776.00 DELAWARE 1 \$ 727,689.00 DUBOIS 1 \$ 175,676.00 ELKHART 1 \$ 227,041.00 FAYETTE 3 \$ 511,211.00 FLOYD 3 \$ 497,379.00 FOUNTAIN 3 \$ 176,405.00 FRANKLIN 1 \$ 183,402.00 FULTON 2 \$ 245,651.00 GIBSON 1 \$ 214,626.00 GRANT 3 \$ 685,445.00 GREENE 4 \$ 413,663.00 HAMILTON 1 \$ 1,528,234.00 HANCOCK 3 \$ 432,447.00 HARRISON 1 \$ 172,208.00 HENRY 3 \$ 680,702.00 HENRY 3 \$ 58,939.00 HOWARD 3 \$ 1,459,546.00 | CLAY | 1 | \$ 92,731.00 |
| DAVIESS 1 \$ 500,695.00 DEARBORN 1 \$ 505,333.00 DECATUR 3 \$ 146,472.00 DEKALB 1 \$ 284,776.00 DELAWARE 1 \$ 727,689.00 DUBOIS 1 \$ 175,676.00 ELKHART 1 \$ 227,041.00 FAYETTE 3 \$ 511,211.00 FLOYD 3 \$ 497,379.00 FOUNTAIN 3 \$ 176,405.00 FRANKLIN 1 \$ 183,402.00 FULTON 2 \$ 245,651.00 GIBSON 1 \$ 214,626.00 GRANT 3 \$ 685,445.00 GREENE 4 \$ 413,663.00 HAMILTON 1 \$ 1,528,234.00 HANCOCK 3 \$ 432,447.00 HARRISON 1 \$ 172,208.00 HENRY 3 \$ 358,939.00 HOWARD 3 \$ 1,459,546.00 HUNTINGTON 1 \$ 184,995.00 JACKSON 1 \$ 224,185.00 <td>CLINTON</td> <td>1</td> <td>\$ 302,766.00</td> | CLINTON | 1 | \$ 302,766.00 |
| DEARBORN 1 \$ 505,333.00 DECATUR 3 \$ 146,472.00 DEKALB 1 \$ 284,776.00 DELAWARE 1 \$ 727,689.00 DUBOIS 1 \$ 175,676.00 ELKHART 1 \$ 227,041.00 FAYETTE 3 \$ 511,211.00 FLOYD 3 \$ 497,379.00 FOUNTAIN 3 \$ 176,405.00 FRANKLIN 1 \$ 183,402.00 FULTON 2 \$ 245,651.00 GIBSON 1 \$ 214,626.00 GRANT 3 685,445.00 GREENE 4 \$ 413,663.00 HAMILTON 1 \$ 1,528,234.00 HANCOCK 3 \$ 432,447.00 HARRISON 1 \$ 172,208.00 HENRY 3 \$ 680,702.00 HENRY 3 \$ 358,939.00 HOWARD 3 \$ 1,459,546.00 HUNTINGTON 1 \$ 184,995.00 JASPER 3 \$ 267,595.00 | CRAWFORD | 1 | \$ 100,007.00 |
| DECATUR 3 \$ 146,472.00 DEKALB 1 \$ 284,776.00 DELAWARE 1 \$ 727,689.00 DUBOIS 1 \$ 175,676.00 ELKHART 1 \$ 227,041.00 FAYETTE 3 \$ 511,211.00 FLOYD 3 \$ 497,379.00 FOUNTAIN 3 \$ 176,405.00 FRANKLIN 1 \$ 183,402.00 FULTON 2 \$ 245,651.00 GIBSON 1 \$ 214,626.00 GRANT 3 685,445.00 GREENE 4 \$ 413,663.00 HAMILTON 1 \$ 1,528,234.00 HARRISON 1 \$ 172,208.00 HARRISON 1 \$ 172,208.00 HENRY 3 \$ 680,702.00 HENRY 3 \$ 58,939.00 HOWARD 3 \$ 1,459,546.00 HUNTINGTON 1 \$ 184,995.00 JACKSON 1 \$ 224,185.00 JASPER 3 \$ 267,595.00 | DAVIESS | 1 | \$ 500,695.00 |
| DEKALB 1 \$ 284,776.00 DELAWARE 1 \$ 727,689.00 DUBOIS 1 \$ 175,676.00 ELKHART 1 \$ 227,041.00 FAYETTE 3 \$ 511,211.00 FLOYD 3 \$ 497,379.00 FOUNTAIN 3 \$ 176,405.00 FRANKLIN 1 \$ 183,402.00 FULTON 2 \$ 245,651.00 GIBSON 1 \$ 245,651.00 GRANT 3 \$ 685,445.00 GREENE 4 \$ 413,663.00 HAMILTON 1 \$ 1,528,234.00 HARRISON 1 \$ 172,208.00 HENRY 3 \$ 680,702.00 HENRY 3 \$ 358,939.00 HOWARD 3 \$ 1,459,546.00 HUNTINGTON 1 \$ 184,995.00 JACKSON 1 \$ 224,185.00 JASPER 3 \$ 267,595.00 JAY 3 \$ 223,591.00 JEFFERSON 1 \$ 295,167.00 | DEARBORN | 1 | \$ 505,333.00 |
| DELAWARE 1 \$ 727,689.00 DUBOIS 1 \$ 175,676.00 ELKHART 1 \$ 227,041.00 FAYETTE 3 \$ 511,211.00 FLOYD 3 \$ 497,379.00 FOUNTAIN 3 \$ 176,405.00 FRANKLIN 1 \$ 183,402.00 FULTON 2 \$ 245,651.00 GIBSON 1 \$ 214,626.00 GRANT 3 \$ 685,445.00 GREENE 4 \$ 413,663.00 HAMILTON 1 \$ 1,528,234.00 HANCOCK 3 \$ 432,447.00 HARRISON 1 \$ 72,208.00 HENDRICKS 1 \$ 680,702.00 HENRY 3 \$ 358,939.00 HOWARD 3 \$ 1,459,546.00 HUNTINGTON 1 \$ 184,995.00 JACKSON 1 \$ 224,185.00 JAY 3 \$ 235,591.00 JEFFERSON 1 \$ 295,167.00 JENNNINGS 3 \$ 233,683.00 </td <td>DECATUR</td> <td>3</td> <td>\$ 146,472.00</td> | DECATUR | 3 | \$ 146,472.00 |
| DUBOIS 1 \$ 175,676.00 ELKHART 1 \$ 227,041.00 FAYETTE 3 \$ 511,211.00 FLOYD 3 \$ 497,379.00 FOUNTAIN 3 \$ 176,405.00 FRANKLIN 1 \$ 183,402.00 FULTON 2 \$ 245,651.00 GIBSON 1 \$ 214,626.00 GRANT 3 \$ 685,445.00 GREENE 4 \$ 413,663.00 HAMILTON 1 \$ 1,528,234.00 HANCOCK 3 \$ 432,447.00 HARRISON 1 \$ 172,208.00 HENDRICKS 1 \$ 680,702.00 HENRY 3 \$ 358,939.00 HOWARD 3 \$ 1,459,546.00 HUNTINGTON 1 \$ 184,995.00 JACKSON 1 \$ 224,185.00 JAY 3 \$ 223,591.00 JEFFERSON 1 \$ 295,167.00 JENNNINGS 3 \$ 233,683.00 JOHNSON 1 \$ 482,057.00 </td <td>DEKALB</td> <td>1</td> <td>\$ 284,776.00</td> | DEKALB | 1 | \$ 284,776.00 |
| ELKHART 1 \$ 227,041.00 FAYETTE 3 \$ 511,211.00 FLOYD 3 \$ 497,379.00 FOUNTAIN 3 \$ 176,405.00 FRANKLIN 1 \$ 183,402.00 FULTON 2 \$ 245,651.00 GIBSON 1 \$ 214,626.00 GRANT 3 \$ 685,445.00 GREENE 4 \$ 413,663.00 HAMILTON 1 \$ 1,528,234.00 HANCOCK 3 \$ 432,447.00 HARRISON 1 \$ 172,208.00 HENRY 3 \$ 358,939.00 HOWARD 3 \$ 1,459,546.00 HUNTINGTON 1 \$ 184,995.00 JACKSON 1 \$ 224,185.00 JASPER 3 \$ 267,595.00 JAY 3 \$ 233,683.00 JOHNSON 1 \$ 482,057.00 KNOX 4 \$ 446,660.00 KOSCIUSKO 3 \$ 514,588.00 LAKE 4 \$ 4,800,225.00 LAKE 4 \$ 4,800,225.00 LAWRENCE < | DELAWARE | 1 | \$ 727,689.00 |
| FAYETTE 3 \$ 511,211.00 FLOYD 3 \$ 497,379.00 FOUNTAIN 3 \$ 176,405.00 FRANKLIN 1 \$ 183,402.00 FULTON 2 \$ 245,651.00 GIBSON 1 \$ 214,626.00 GRANT 3 \$ 685,445.00 GREENE 4 \$ 413,663.00 HAMILTON 1 \$ 1,528,234.00 HANCOCK 3 \$ 432,447.00 HARRISON 1 \$ 172,208.00 HENDRICKS 1 \$ 680,702.00 HENRY 3 \$ 358,939.00 HOWARD 3 \$ 1,459,546.00 HUNTINGTON 1 \$ 184,995.00 JACKSON 1 \$ 224,185.00 JASPER 3 \$ 267,595.00 JAY 3 \$ 223,591.00 JEFFERSON 1 \$ 295,167.00 JENNNINGS 3 \$ 233,683.00 JOHNSON 1 \$ 482,057.00 KNOX 4 \$ 446,660.00 KOSCIUSKO 3 \$ 514,588.00 LAGRANGE 1 \$ 138,988.00 LAKE 4 \$ 4,800,225.00 LAPORTE 3 \$ 533,738.00 LAWRENCE 1 \$ 233,688.00 MADISON 3 \$ 1,569,042.00 | DUBOIS | 1 | \$ 175,676.00 |
| FLOYD 3 \$ 497,379.00 FOUNTAIN 3 \$ 176,405.00 FRANKLIN 1 \$ 183,402.00 FULTON 2 \$ 245,651.00 GIBSON 1 \$ 214,626.00 GRANT 3 \$ 685,445.00 GREENE 4 \$ 413,663.00 HAMILTON 1 \$ 1,528,234.00 HANCOCK 3 \$ 432,447.00 HARRISON 1 \$ 172,208.00 HENDRICKS 1 \$ 680,702.00 HENRY 3 \$ 358,939.00 HOWARD 3 \$ 1,459,546.00 HUNTINGTON 1 \$ 184,995.00 JACKSON 1 \$ 224,185.00 JASPER 3 \$ 267,595.00 JAY 3 \$ 223,591.00 JEFFERSON 1 \$ 295,167.00 JENNNINGS 3 \$ 233,683.00 JOHNSON 1 \$ 482,057.00 KOSCIUSKO 3 \$ 514,588.00 LAKE 4 \$ 4,800,225.00 < | ELKHART | 1 | \$ 227,041.00 |
| FOUNTAIN 3 \$ 176,405.00 FRANKLIN 1 \$ 183,402.00 FULTON 2 \$ 245,651.00 GIBSON 1 \$ 214,626.00 GRANT 3 \$ 685,445.00 GREENE 4 \$ 413,663.00 HAMILTON 1 \$ 1,528,234.00 HANCOCK 3 \$ 432,447.00 HARRISON 1 \$ 680,702.00 HENDRICKS 1 \$ 680,702.00 HENRY 3 \$ 358,939.00 HOWARD 3 \$ 1,459,546.00 HUNTINGTON 1 \$ 184,995.00 JACKSON 1 \$ 224,185.00 JASPER 3 \$ 267,595.00 JAY 3 \$ 223,591.00 JEFFERSON 1 \$ 295,167.00 JENNNINGS 3 \$ 233,683.00 JOHNSON 1 \$ 482,057.00 KNOX 4 \$ 446,660.00 KOSCIUSKO 3 \$ 514,588.00 LAKE 4 \$ 4,800,225.00 </td <td>FAYETTE</td> <td>3</td> <td>\$ 511,211.00</td> | FAYETTE | 3 | \$ 511,211.00 |
| FRANKLIN 1 \$ 183,402.00 FULTON 2 \$ 245,651.00 GIBSON 1 \$ 214,626.00 GRANT 3 \$ 685,445.00 GREENE 4 \$ 413,663.00 HAMILTON 1 \$ 1,528,234.00 HANCOCK 3 \$ 432,447.00 HARRISON 1 \$ 172,208.00 HENDRICKS 1 \$ 680,702.00 HENRY 3 \$ 358,939.00 HOWARD 3 \$ 1,459,546.00 HUNTINGTON 1 \$ 184,995.00 JACKSON 1 \$ 224,185.00 JASPER 3 \$ 267,595.00 JAY 3 \$ 223,591.00 JEFFERSON 1 \$ 295,167.00 JENNNINGS 3 \$ 233,683.00 JOHNSON 1 \$ 482,057.00 KNOX 4 \$ 446,660.00 KOSCIUSKO 3 \$ 514,588.00 LAKE 4 \$ 4,800,225.00 LAWRENCE 1 \$ 233,688.00 </td <td>FLOYD</td> <td>3</td> <td>\$ 497,379.00</td> | FLOYD | 3 | \$ 497,379.00 |
| FULTON 2 \$ 245,651.00 GIBSON 1 \$ 214,626.00 GRANT 3 \$ 685,445.00 GREENE 4 \$ 413,663.00 HAMILTON 1 \$ 1,528,234.00 HANCOCK 3 \$ 432,447.00 HARRISON 1 \$ 172,208.00 HENDRICKS 1 \$ 680,702.00 HENRY 3 \$ 358,939.00 HOWARD 3 \$ 1,459,546.00 HUNTINGTON 1 \$ 184,995.00 JACKSON 1 \$ 224,185.00 JASPER 3 \$ 267,595.00 JAY 3 \$ 223,591.00 JEFFERSON 1 \$ 295,167.00 JENNNINGS 3 \$ 233,683.00 JOHNSON 1 \$ 482,057.00 KNOX 4 \$ 446,660.00 KOSCIUSKO 3 \$ 514,588.00 LAKE 4 \$ 4,800,225.00 LAKE 4 \$ 4,800,225.00 LAWRENCE 1 \$ 233,688.00 <td>FOUNTAIN</td> <td>3</td> <td>\$ 176,405.00</td> | FOUNTAIN | 3 | \$ 176,405.00 |
| GIBSON 1 \$ 214,626.00 GRANT 3 \$ 685,445.00 GREENE 4 \$ 413,663.00 HAMILTON 1 \$ 1,528,234.00 HANCOCK 3 \$ 432,447.00 HARRISON 1 \$ 680,702.00 HENDRICKS 1 \$ 680,702.00 HENRY 3 \$ 358,939.00 HOWARD 3 \$ 1,459,546.00 HUNTINGTON 1 \$ 184,995.00 JACKSON 1 \$ 224,185.00 JASPER 3 \$ 267,595.00 JAY 3 \$ 223,591.00 JEFFERSON 1 \$ 295,167.00 JENNNINGS 3 \$ 233,683.00 JOHNSON 1 \$ 482,057.00 KNOX 4 \$ 446,660.00 KOSCIUSKO 3 \$ 514,588.00 LAKE 4 \$ 4,800,225.00 LAKE 4 \$ 4,800,225.00 LAWRENCE 1 \$ 233,688.00 MADISON 3 \$ 1,569,042.00 | FRANKLIN | 1 | \$ 183,402.00 |
| GRANT 3 \$ 685,445.00 GREENE 4 \$ 413,663.00 HAMILTON 1 \$ 1,528,234.00 HANCOCK 3 \$ 432,447.00 HARRISON 1 \$ 172,208.00 HENDRICKS 1 \$ 680,702.00 HENRY 3 \$ 358,939.00 HOWARD 3 \$ 1,459,546.00 HUNTINGTON 1 \$ 184,995.00 JACKSON 1 \$ 224,185.00 JASPER 3 \$ 267,595.00 JAY 3 \$ 223,591.00 JEFFERSON 1 \$ 295,167.00 JENNNINGS 3 \$ 233,683.00 JOHNSON 1 \$ 482,057.00 KNOX 4 \$ 446,660.00 KOSCIUSKO 3 \$ 514,588.00 LAKE 4 \$ 4,800,225.00 LAKE 4 \$ 4,800,225.00 LAWRENCE 1 \$ 233,688.00 MADISON 3 \$ 1,569,042.00 | FULTON | 2 | \$ 245,651.00 |
| GREENE 4 \$ 413,663.00 HAMILTON 1 \$ 1,528,234.00 HANCOCK 3 \$ 432,447.00 HARRISON 1 \$ 172,208.00 HENDRICKS 1 \$ 680,702.00 HENRY 3 \$ 358,939.00 HOWARD 3 \$ 1,459,546.00 HUNTINGTON 1 \$ 184,995.00 JACKSON 1 \$ 224,185.00 JASPER 3 \$ 267,595.00 JAY 3 \$ 223,591.00 JEFFERSON 1 \$ 295,167.00 JENNNINGS 3 \$ 233,683.00 JOHNSON 1 \$ 482,057.00 KNOX 4 \$ 446,660.00 KOSCIUSKO 3 \$ 514,588.00 LAKE 4 \$ 4,800,225.00 LAKE 4 \$ 4,800,225.00 LAWRENCE 1 \$ 233,688.00 MADISON 3 \$ 1,569,042.00 | GIBSON | 1 | \$ 214,626.00 |
| HAMILTON 1 \$ 1,528,234.00 HANCOCK 3 \$ 432,447.00 HARRISON 1 \$ 172,208.00 HENDRICKS 1 \$ 680,702.00 HENRY 3 \$ 358,939.00 HOWARD 3 \$ 1,459,546.00 HUNTINGTON 1 \$ 184,995.00 JACKSON 1 \$ 224,185.00 JASPER 3 \$ 267,595.00 JAY 3 \$ 223,591.00 JEFFERSON 1 \$ 295,167.00 JENNNINGS 3 \$ 233,683.00 JOHNSON 1 \$ 482,057.00 KNOX 4 \$ 446,660.00 KOSCIUSKO 3 \$ 514,588.00 LAKE 4 \$ 4,800,225.00 LAKE 4 \$ 4,800,225.00 LAPORTE 3 \$ 533,738.00 MADISON 3 \$ 1,569,042.00 | GRANT | 3 | \$ 685,445.00 |
| HANCOCK 3 \$ 432,447.00 HARRISON 1 \$ 172,208.00 HENDRICKS 1 \$ 680,702.00 HENRY 3 \$ 358,939.00 HOWARD 3 \$ 1,459,546.00 HUNTINGTON 1 \$ 184,995.00 JACKSON 1 \$ 224,185.00 JASPER 3 \$ 267,595.00 JAY 3 \$ 223,591.00 JEFFERSON 1 \$ 295,167.00 JENNNINGS 3 \$ 233,683.00 JOHNSON 1 \$ 482,057.00 KNOX 4 \$ 446,660.00 KOSCIUSKO 3 \$ 514,588.00 LAGRANGE 1 \$ 138,988.00 LAKE 4 \$ 4,800,225.00 LAPORTE 3 \$ 533,738.00 MADISON 3 \$ 1,569,042.00 | GREENE | 4 | \$ 413,663.00 |
| HARRISON 1 \$ 172,208.00 HENDRICKS 1 \$ 680,702.00 HENRY 3 \$ 358,939.00 HOWARD 3 \$ 1,459,546.00 HUNTINGTON 1 \$ 184,995.00 JACKSON 1 \$ 224,185.00 JASPER 3 \$ 267,595.00 JAY 3 \$ 223,591.00 JEFFERSON 1 \$ 295,167.00 JENNNINGS 3 \$ 233,683.00 JOHNSON 1 \$ 482,057.00 KNOX 4 \$ 446,660.00 KOSCIUSKO 3 \$ 514,588.00 LAGRANGE 1 \$ 138,988.00 LAKE 4 \$ 4,800,225.00 LAPORTE 3 \$ 533,738.00 LAWRENCE 1 \$ 233,688.00 MADISON 3 \$ 1,569,042.00 | HAMILTON | 1 | \$ 1,528,234.00 |
| HENDRICKS 1 \$ 680,702.00 HENRY 3 \$ 358,939.00 HOWARD 3 \$ 1,459,546.00 HUNTINGTON 1 \$ 184,995.00 JACKSON 1 \$ 224,185.00 JASPER 3 \$ 267,595.00 JAY 3 \$ 223,591.00 JEFFERSON 1 \$ 295,167.00 JENNNINGS 3 \$ 233,683.00 JOHNSON 1 \$ 482,057.00 KNOX 4 \$ 446,660.00 KOSCIUSKO 3 \$ 514,588.00 LAGRANGE 1 \$ 138,988.00 LAKE 4 \$ 4,800,225.00 LAPORTE 3 \$ 533,738.00 LAWRENCE 1 \$ 233,688.00 MADISON 3 \$ 1,569,042.00 | HANCOCK | 3 | \$ 432,447.00 |
| HENRY 3 \$ 358,939.00 HOWARD 3 \$ 1,459,546.00 HUNTINGTON 1 \$ 184,995.00 JACKSON 1 \$ 224,185.00 JASPER 3 \$ 267,595.00 JAY 3 \$ 223,591.00 JEFFERSON 1 \$ 295,167.00 JENNNINGS 3 \$ 233,683.00 JOHNSON 1 \$ 482,057.00 KNOX 4 \$ 446,660.00 KOSCIUSKO 3 \$ 514,588.00 LAGRANGE 1 \$ 138,988.00 LAKE 4 \$ 4,800,225.00 LAPORTE 3 \$ 533,738.00 LAWRENCE 1 \$ 233,688.00 MADISON 3 \$ 1,569,042.00 | HARRISON | 1 | \$ 172,208.00 |
| HOWARD 3 \$ 1,459,546.00 HUNTINGTON 1 \$ 184,995.00 JACKSON 1 \$ 224,185.00 JASPER 3 \$ 267,595.00 JAY 3 \$ 223,591.00 JEFFERSON 1 \$ 295,167.00 JENNNINGS 3 \$ 233,683.00 JOHNSON 1 \$ 482,057.00 KNOX 4 \$ 446,660.00 KOSCIUSKO 3 \$ 514,588.00 LAGRANGE 1 \$ 138,988.00 LAKE 4 \$ 4,800,225.00 LAPORTE 3 \$ 533,738.00 LAWRENCE 1 \$ 233,688.00 MADISON 3 \$ 1,569,042.00 | HENDRICKS | 1 | \$ 680,702.00 |
| HUNTINGTON 1 \$ 184,995.00 JACKSON 1 \$ 224,185.00 JASPER 3 \$ 267,595.00 JAY 3 \$ 223,591.00 JEFFERSON 1 \$ 295,167.00 JENNNINGS 3 \$ 233,683.00 JOHNSON 1 \$ 482,057.00 KNOX 4 \$ 446,660.00 KOSCIUSKO 3 \$ 514,588.00 LAGRANGE 1 \$ 138,988.00 LAKE 4 \$ 4,800,225.00 LAPORTE 3 \$ 533,738.00 LAWRENCE 1 \$ 233,688.00 MADISON 3 \$ 1,569,042.00 | HENRY | 3 | \$ 358,939.00 |
| JACKSON 1 \$ 224,185.00 JASPER 3 \$ 267,595.00 JAY 3 \$ 223,591.00 JEFFERSON 1 \$ 295,167.00 JENNNINGS 3 \$ 233,683.00 JOHNSON 1 \$ 482,057.00 KNOX 4 \$ 446,660.00 KOSCIUSKO 3 \$ 514,588.00 LAGRANGE 1 \$ 138,988.00 LAKE 4 \$ 4,800,225.00 LAPORTE 3 \$ 533,738.00 LAWRENCE 1 \$ 233,688.00 MADISON 3 \$ 1,569,042.00 | HOWARD | 3 | \$ 1,459,546.00 |
| JASPER 3 \$ 267,595.00 JAY 3 \$ 223,591.00 JEFFERSON 1 \$ 295,167.00 JENNNINGS 3 \$ 233,683.00 JOHNSON 1 \$ 482,057.00 KNOX 4 \$ 446,660.00 KOSCIUSKO 3 \$ 514,588.00 LAGRANGE 1 \$ 138,988.00 LAKE 4 \$ 4,800,225.00 LAPORTE 3 \$ 533,738.00 LAWRENCE 1 \$ 233,688.00 MADISON 3 \$ 1,569,042.00 | HUNTINGTON | 1 | \$ 184,995.00 |
| JAY 3 \$ 223,591.00 JEFFERSON 1 \$ 295,167.00 JENNNINGS 3 \$ 233,683.00 JOHNSON 1 \$ 482,057.00 KNOX 4 \$ 446,660.00 KOSCIUSKO 3 \$ 514,588.00 LAGRANGE 1 \$ 138,988.00 LAKE 4 \$ 4,800,225.00 LAPORTE 3 \$ 533,738.00 LAWRENCE 1 \$ 233,688.00 MADISON 3 \$ 1,569,042.00 | JACKSON | 1 | \$ 224,185.00 |
| JEFFERSON 1 \$ 295,167.00 JENNNINGS 3 \$ 233,683.00 JOHNSON 1 \$ 482,057.00 KNOX 4 \$ 446,660.00 KOSCIUSKO 3 \$ 514,588.00 LAGRANGE 1 \$ 138,988.00 LAKE 4 \$ 4,800,225.00 LAPORTE 3 \$ 533,738.00 LAWRENCE 1 \$ 233,688.00 MADISON 3 \$ 1,569,042.00 | JASPER | 3 | \$ 267,595.00 |
| JENNNINGS 3 \$ 233,683.00 JOHNSON 1 \$ 482,057.00 KNOX 4 \$ 446,660.00 KOSCIUSKO 3 \$ 514,588.00 LAGRANGE 1 \$ 138,988.00 LAKE 4 \$ 4,800,225.00 LAPORTE 3 \$ 533,738.00 LAWRENCE 1 \$ 233,688.00 MADISON 3 \$ 1,569,042.00 | JAY | 3 | |
| JENNNINGS 3 \$ 233,683.00 JOHNSON 1 \$ 482,057.00 KNOX 4 \$ 446,660.00 KOSCIUSKO 3 \$ 514,588.00 LAGRANGE 1 \$ 138,988.00 LAKE 4 \$ 4,800,225.00 LAPORTE 3 \$ 533,738.00 LAWRENCE 1 \$ 233,688.00 MADISON 3 \$ 1,569,042.00 | JEFFERSON | 1 | \$ 295,167.00 |
| JOHNSON 1 \$ 482,057.00 KNOX 4 \$ 446,660.00 KOSCIUSKO 3 \$ 514,588.00 LAGRANGE 1 \$ 138,988.00 LAKE 4 \$ 4,800,225.00 LAPORTE 3 \$ 533,738.00 LAWRENCE 1 \$ 233,688.00 MADISON 3 \$ 1,569,042.00 | JENNNINGS | 3 | |
| KNOX 4 \$ 446,660.00 KOSCIUSKO 3 \$ 514,588.00 LAGRANGE 1 \$ 138,988.00 LAKE 4 \$ 4,800,225.00 LAPORTE 3 \$ 533,738.00 LAWRENCE 1 \$ 233,688.00 MADISON 3 \$ 1,569,042.00 | JOHNSON | | |
| KOSCIUSKO 3 \$ 514,588.00 LAGRANGE 1 \$ 138,988.00 LAKE 4 \$ 4,800,225.00 LAPORTE 3 \$ 533,738.00 LAWRENCE 1 \$ 233,688.00 MADISON 3 \$ 1,569,042.00 | | 4 | |
| LAGRANGE 1 \$ 138,988.00 LAKE 4 \$ 4,800,225.00 LAPORTE 3 \$ 533,738.00 LAWRENCE 1 \$ 233,688.00 MADISON 3 \$ 1,569,042.00 | KOSCIUSKO | 3 | |
| LAKE 4 \$ 4,800,225.00 LAPORTE 3 \$ 533,738.00 LAWRENCE 1 \$ 233,688.00 MADISON 3 \$ 1,569,042.00 | | | |
| LAPORTE 3 \$ 533,738.00 LAWRENCE 1 \$ 233,688.00 MADISON 3 \$ 1,569,042.00 | | | |
| LAWRENCE 1 \$ 233,688.00 MADISON 3 \$ 1,569,042.00 | | | |
| MADISON 3 \$ 1,569,042.00 | | | |
| | | | |
| | MARION | | \$ 18,057,720.00 |

| County | | Indi | gent Defense Cost | | |
|-------------------------|---|------|--------------------------|--|--|
| MARSHALL | 1 | \$ | 170,428.00 | | |
| MARTIN | 3 | \$ | 78,309.00 | | |
| MIAMI | 1 | \$ | 2,741.00 | | |
| MONROE | 4 | \$ | 1,577,547.00 | | |
| MONTGOMERY | 3 | \$ | 399,635.00 | | |
| MORGAN | 1 | \$ | 6,814.00 | | |
| NEWTON | 1 | \$ | 125,753.00 | | |
| NOBLE | 3 | \$ | 484,735.00 | | |
| OHIO | 3 | \$ | 76,991.00 | | |
| ORANGE | 3 | \$ | 209,348.00 | | |
| OWEN | 1 | \$ | 122,385.00 | | |
| PARKE | 2 | \$ | 294,478.00 | | |
| PERRY | 3 | \$ | 242,913.00 | | |
| PIKE | 3 | \$ | 308,939.00 | | |
| PORTER | 1 | \$ | 639,414.00 | | |
| POSEY | 4 | \$ | 328,708.00 | | |
| PULASKI | 3 | \$ | 205,336.00 | | |
| PUTNAM | 1 | \$ | 19,292.00 | | |
| RANDOLPH | 1 | \$ | 283,961.00 | | |
| RIPLEY | 1 | \$ | 155,826.00 | | |
| RUSH | 3 | \$ | 222,421.00 | | |
| ST. JOSEPH | 2 | \$ | 2,088,028.00 | | |
| SCOTT | 3 | \$ | 393,728.00 | | |
| SHELBY | 3 | \$ | 371,193.00 | | |
| SPENCER | 2 | \$ | 127,190.00 | | |
| STARKE | 1 | \$ | 62,269.00 | | |
| STEUBEN | 3 | \$ | 318,075.00 | | |
| SULLIVAN | 3 | \$ | 123,916.00 | | |
| SWITZERLAND | 3 | \$ | 273,140.00 | | |
| TIPPECANOE | 4 | \$ | 2,163,564.00 | | |
| TIPTON | 1 | \$ | 78,868.00 | | |
| UNION | 4 | \$ | 131,573.00 | | |
| VANDERBURGH | 4 | \$ | 2,767,846.00 | | |
| VERMILLION | 4 | \$ | 108,839.00 | | |
| VIGO | 4 | \$ | 1,807,586.00 | | |
| WABASH | 3 | \$ | 237,675.00 | | |
| WARREN | 3 | \$ | 29,401.00 | | |
| WARRICK | 1 | \$ | , | | |
| WASHINGTON | 3 | \$ | 250,072.00 458,196.00 | | |
| WAYNE | 1 | \$ | · | | |
| WELLS | 1 | \$ | 88,999.00 | | |
| | | | 408,322.00 | | |
| WHITE | 1 | \$ | 190,299.00 | | |
| WHITLEY Statewide Total | 3 | \$ | 192,711.00 | | |
| Source of Amounts: | | \$ | 63,936,602.00 | | |
| Source of Amounts: | | | | | |

- From reports to the Division only.
 From reports to the Commission only.
 The greater of the amounts reported to the Division or 2. the Commission.
- Combination of the amounts reported to the Division and the Commission.

REVENUES GENERATED BY ALL COURTS

Summary of 2008 Revenues

| <u> </u> | | | | |
|----------|---|------------------|-------------------------------------|-------------|
| Revenues | Circuit, Superior, County, and Probate Courts | City and Town | Marion County Small Claims | Grand Total |

State Level Funds

| To General Fund | \$101,618,558 | \$18,115,464 | \$1,643,191 | \$121,377,213 |
|---------------------------------|---------------|--------------|-------------|---------------|
| To Court Related Services Funds | \$7,132,942 | \$1,308,147 | | \$8,441,089 |
| To Special Funds | \$7,099,779 | \$2,096,321 | | \$9,196,100 |
| Total to State Funds | \$115,851,279 | \$21,519,932 | \$1,643,191 | \$139,014,402 |

County Level Funds

| To General Fund | \$52,776,043 | \$3,686,466 | \$101,129 | \$56,563,638 |
|---------------------------------|---------------|-------------|-----------|---------------|
| To Court Related Services Funds | \$20,655,588 | \$61,640 | | \$20,717,228 |
| To Special Funds | \$44,010,307 | \$3,120,920 | | \$47,131,227 |
| Total to County Level | \$117,441,938 | \$6,869,026 | \$101,129 | \$124,412,093 |

Local Level Funds (Township)

| To General Fund | \$3,856,234 | \$7,256,056 | \$3,329,310 | \$14,441,600 |
|---------------------------------|-------------|--------------|-------------|--------------|
| To Court Related Services Funds | | \$1,460,597 | | \$1,460,597 |
| To Special Funds | \$545,055 | \$2,468,436 | | \$3,013,491 |
| Total to Local Level | \$4,401,289 | \$11,185,089 | \$3,329,310 | \$18,915,688 |

| Total Generated Funds | \$237,694,506 | \$39,574,047 | \$5,073,630 | \$282,342,183 | |
|-----------------------|---------------|--------------|-------------|---------------|--|
|-----------------------|---------------|--------------|-------------|---------------|--|

Others

| To Constables for Personal Service or Certified Mail | | | \$2,091,704 | \$2,091,704 |
|--|--|--|-------------|-------------|
|--|--|--|-------------|-------------|

REVENUES GENERATED BY CIRCUIT, SUPERIOR, PROBATE AND COUNTY COURTS

| | State Funds | County Funds | Local Funds | Total | | | | |
|--|----------------|-----------------------------|----------------|-----------------------------|--|--|--|--|
| Revenues Distributed to General Funds | ; | | · | | | | | |
| Court Costs | \$64,042,211 | \$24,947,035 | \$2,433,026 | \$91,422,272 | | | | |
| Judicial Salaries | \$16,000,706 | | \$219,083 | \$16,219,789 | | | | |
| Infraction Judgments | \$9,434,224 | | | \$9,434,224 | | | | |
| Court Administration | \$3,790,293 | | | \$3,790,293 | | | | |
| Public Defense Administration Fee | \$2,979,893 | | | \$2,979,893 | | | | |
| State portion of Drug Abuse, Prosecution Interdiction and Correction Fee | \$543,228 | | | \$543,228 | | | | |
| State portion of Alcohol and Drug Countermeasures Fee | \$1,417,377 | | | \$1,417,377 | | | | |
| State portion of Child Abuse Prevention Fee | \$28,373 | | | \$28,373 | | | | |
| Additional Garnishee Defendants Service Fee | | \$419,193 | \$0 | \$419,193 | | | | |
| Highway Work Zone Fee | \$363,430 | | | \$363,430 | | | | |
| Safe School Fee | \$57,369 | | | \$57,369 | | | | |
| Support Fee | \$461,655 | \$1,471,819 | | \$1,933,474 | | | | |
| Civil Action Service of Process Fee | | \$1,730,882 | \$0 | \$1,730,882 | | | | |
| Small Claims Service of Process Fee | | \$2,219,247 | | \$2,219,247 | | | | |
| Civil Penalties for Local Infraction & Ordinance Violations | | \$547,588 | \$1,187,445 | \$1,735,033 | | | | |
| Bond Administration Fee | | \$1,635,501 | \$0 | \$1,635,501 | | | | |
| Document Fee | | \$1,863,493 | \$0 | \$1,863,493 | | | | |
| Interest on Investments | \$5,063 | \$1,705,580 | \$16,615 | \$1,727,258 | | | | |
| Other | \$2,494,736 | \$16,235,705 | \$65 | \$18,730,506 | | | | |
| Total to General Funds | \$101,618,558 | \$52,776,043 | \$3,856,234 | \$158,250,835 | | | | |
| Revenues Distributed to Court Related Adult Probation User Fees Juvenile Probation User Fees | Services | \$17,682,385 \$1,751,319 | \$0 | \$17,682,385 \$1,751,319 | | | | |
| Guardian Ad Litem Fees | | \$62,061 | | \$62,061 | | | | |
| Drug Court Fee | | \$530,605 | \$0 | \$530,605 | | | | |
| Reentry Court Fee | | \$629,218 | \$0 | \$629,218 | | | | |
| Automated Record Keeping Fee | \$7,132,942 | | | \$7,132,942 | | | | |
| Total to Court Related Services | \$7,132,942 | \$20,655,588 | \$0 | \$27,788,530 | | | | |
| Revenues Distributed to Special Funds | | | | | | | | |
| Supplemental Public Defender Fees | | \$2,704,249 | | \$2,704,249 | | | | |
| Alternative Dispute Resolutions | | \$422,292 | | \$422,292 | | | | |
| Fines and Forfeitures | \$4,522,611 | | | \$4,522,611 | | | | |
| Vehicle License Fees | \$230,489 | | | \$230,489 | | | | |
| Judicial Insurance Adjustment Fee | \$1,025,162 | | | \$1,025,162 | | | | |

| | State Funds | County Funds | Local Funds | Total | | | | | |
|---|----------------|-----------------|----------------|---------------|--|--|--|--|--|
| Revenues Distributed to Special Funds Cont. | | | | | | | | | |
| County portion of Drug Abuse, Prosecution, Interdiction, and Correction Fee | | \$1,986,638 | | \$1,986,638 | | | | | |
| County portion of Alcohol and Drug Countermeasures Fee | | \$4,038,028 | | \$4,038,028 | | | | | |
| County portion of Child Abuse Prevention Fee | | \$16,452 | \$0 | \$16,452 | | | | | |
| Domestic Violence and Treatment Fee | \$236,832 | | | \$236,832 | | | | | |
| Prosecutorial Pretrial Diversion Fees | | \$5,794,100 | \$39,298 | \$5,833,398 | | | | | |
| Prosecutorial Deferral Program Fees | | \$14,794,020 | \$488,195 | \$15,282,215 | | | | | |
| DNA Sample Processing Fee | \$1,049,644 | | | \$1,049,644 | | | | | |
| Sexual Assault Victims Assistance Fee | \$35,041 | | | \$35,041 | | | | | |
| Late Surrender Fees | | \$863,613 | \$4,510 | \$868,123 | | | | | |
| Document Storage Fee | | \$2,129,284 | \$11,902 | \$2,141,186 | | | | | |
| Informal Adjustment Program Fee | | \$138,233 | | \$138,233 | | | | | |
| Marijuana Eradication Program Fee | | \$14,582 | | \$14,582 | | | | | |
| Jury Fees | | \$1,148,379 | \$0 | \$1,148,379 | | | | | |
| Alcohol and Drug Services Fee | | \$8,388,401 | \$0 | \$8,388,401 | | | | | |
| Law Enforcement Continuing Education Program Fee | | \$1,572,036 | \$1,150 | \$1,573,186 | | | | | |
| Total To Special Funds | \$7,099,779 | \$44,010,307 | \$545,055 | \$51,655,141 | | | | | |
| Total Generated Funds | \$115,851,279 | \$117,441,938 | \$4,401,289 | \$237,694,506 | | | | | |

REVENUES GENERATED BY CITY AND TOWN COURTS

| | State Funds | County Funds | Local Funds | Total | | | | |
|---|----------------|-----------------|----------------|--------------|--|--|--|--|
| Revenues Distributed to General Funds | | - | - | | | | | |
| Court Costs | \$8,673,415 | \$3,175,781 | \$3,905,713 | \$15,754,909 | | | | |
| Judicial Salaries | \$2,387,288 | | \$790,320 | \$3,177,608 | | | | |
| Infraction Judgments | \$5,197,964 | | | \$5,197,964 | | | | |
| Court Administration | \$707,165 | | | \$707,165 | | | | |
| Public Defense Administration Fee | \$562,052 | | | \$562,052 | | | | |
| State portion of Drug Abuse, Prosecution Interdiction and Correction Fee | \$66,014 | | | \$66,014 | | | | |
| State portion of Alcohol and Drug Countermeasures Fee | \$108,017 | | | \$108,017 | | | | |
| State portion of Child Abuse Prevention Fee | \$55,794 | | | \$55,794 | | | | |
| Additional Garnishee Defendants Service Fee | | | \$20 | \$20 | | | | |
| Highway Work Zone Fee | \$152,354 | | | \$152,354 | | | | |
| Safe School Fee | \$7,690 | | | \$7,690 | | | | |
| Support Fee | \$0 | \$0 | | \$0 | | | | |
| Civil Action Service of Process Fee | | \$40 | \$96,541 | \$96,581 | | | | |
| Small Claims Service of Process Fee | | \$0 | | \$0 | | | | |
| Civil Penalties for Local Infraction & Ordinance Violations | | \$418,973 | \$1,323,409 | \$1,742,382 | | | | |
| Bond Administration Fee | | \$13,761 | \$224,334 | \$238,095 | | | | |
| Document Fee | | \$0 | \$14,509 | \$14,509 | | | | |
| Interest on Investments | \$0 | \$91 | \$94,526 | \$94,617 | | | | |
| Other | \$197,711 | \$77,820 | \$806,684 | \$1,082,215 | | | | |
| Total To General Funds | \$18,115,464 | \$3,686,466 | \$7,256,056 | \$29,057,986 | | | | |
| Revenues Distributed to Court Related S Adult Probation User Fees | Services | \$61,640 | \$1,460,597 | \$1,522,237 | | | | |
| Juvenile Probation User Fees | | \$0 | | \$0 | | | | |
| Guardian Ad Litem Fees | | \$0 | | \$0 | | | | |
| Drug Court Fee | | \$0 | \$0 | \$0 | | | | |
| Reentry Court Fee | | \$0 | \$0 | \$0 | | | | |
| Automated Record Keeping Fee | \$1,308,147 | | | \$1,308,147 | | | | |
| Total to Court Related Services | \$1,308,147 | \$61,640 | \$1,460,597 | \$2,830,384 | | | | |
| Revenues Distributed to Special Funds | | | | | | | | |
| Supplemental Public Defender Fees | | \$39,256 | | \$39,256 | | | | |
| Alternative Dispute Resolutions | • | \$0 | | \$0 | | | | |
| Fines and Forfeitures | \$1,361,925 | | | \$1,361,925 | | | | |
| Vehicle License Fees | \$191,847 | | | \$191,847 | | | | |
| Judicial Insurance Adjustment Fee | \$196,453 | | | \$196,453 | | | | |

\$190,726

\$190,726

County portion of Drug Abuse, Prosecution, Interdiction, and Correction Fee

| | State Funds | County Funds | Local Funds | Total | | | | | |
|---|----------------|-----------------|----------------|--------------|--|--|--|--|--|
| Revenues Distributed to Special Funds Cont. | | | | | | | | | |
| County portion of Alcohol and Drug Countermeasures Fee | | \$298,036 | | \$298,036 | | | | | |
| County portion of Child Abuse Prevention Fee | | \$153,865 | | \$153,865 | | | | | |
| Domestic Violence and Treatment Fee | \$3,152 | | | \$3,152 | | | | | |
| Prosecutorial Pretrial Diversion Fees | | \$486,902 | \$156,168 | \$643,070 | | | | | |
| Prosecutorial Deferral Program Fees | | \$1,504,694 | \$991,948 | \$2,496,642 | | | | | |
| DNA Sample Processing Fee | \$342,944 | | | \$342,944 | | | | | |
| Sexual Assault Victims Assistance Fee | \$0 | | | \$0 | | | | | |
| Late Surrender Fees | | \$0 | \$305,912 | \$305,912 | | | | | |
| Document Storage Fee | | \$18,711 | \$437,452 | \$456,163 | | | | | |
| Informal Adjustment Program Fee | | \$0 | | \$0 | | | | | |
| Marijuana Eradication Program Fee | | \$3,400 | | \$3,400 | | | | | |
| Jury Fees | | \$378,368 | \$8,836 | \$387,204 | | | | | |
| Alcohol and Drug Services Fee | | \$3,820 | \$27,379 | \$31,199 | | | | | |
| Law Enforcement Continuing Education Program Fee | | \$43,142 | \$540,741 | \$583,883 | | | | | |
| Total To Special Funds | \$2,096,321 | \$3,120,920 | \$2,468,436 | \$7,685,677 | | | | | |
| Total Generated Funds | \$21,519,932 | \$6,869,026 | \$11,185,089 | \$39,574,047 | | | | | |

REVENUES GENERATED BY MARION COUNTY SMALL CLAIMS COURTS

| | State Funds | County Funds | Local Funds | Other | Total for Gov't Units |
|----------------------------------|----------------|-----------------|----------------|-------|--------------------------|
| | | | | | |
| Judicial Salaries | \$554,142 | | \$360,741 | | \$914,883 |
| Public Defense Administration | \$223,115 | | | | \$223,115 |
| Judicial Insurance Adjustment | \$75,291 | | | | \$75,291 |
| Automated Record Keeping Fee | \$528,888 | | | | \$528,888 |
| Court Administration | \$243,597 | | \$41,993 | | \$285,590 |
| Document Storage | | \$88,340 | \$44,503 | | \$132,843 |
| Filing Docket | | | \$2,781,963 | | \$2,781,963 |
| Process Certified Mail | | | | | \$0 |
| Process Personal Serv. | | | | | \$0 |
| Process Additional Defendant | | | | | \$0 |
| Redocket Fee | | | \$99,650 | | \$99,650 |
| Other Fees | \$18,158 | \$12,789 | \$460 | | \$31,407 |
| Total | \$1,643,191 | \$101,129 | \$3,329,310 | | \$5,073,630 |

Marion County Small Claims Courts filed Document Storage Fees and Court Administration Fees under "Other Fees "on ICOR. These fees are reported here in the correct categories above.

| Service of Process Fee for Certified Mail (paid directly to the Constables)* | | \$1,494,271 | \$1,494,271 |
|--|--|-------------|-------------|
| Service of Process Fee for Personal Service (paid directly to Constables)* | | \$597,433 | \$597,433 |
| Process Additional Defendant | | \$0 | \$0 |
| Other | | \$0 | \$0 |

^{*} The service of process fees is not included in the final total since they are paid by the litigants and go directly to the constables for personal service or certified mail service.

REVENUE REFERENCE GUIDE

| | | DISTRIBUTION | | | | | |
|---|----------------------------|--------------|------------|-----------|---|--|---|
| FEE TYPE Court Costs | AMOUNT(S) | STATE | COUNTY | LOCAL | CODE SECTION(S) | FUND(S) | COMMENTS |
| Felony/ Misdemeanor | \$120 | 70% / \$55 | 27% / \$20 | 3% / \$25 | 33-37-4-1(a) | General | Upon Conviction |
| IF/OV | \$70 | 70%/ \$55 | 27% / \$20 | 3% / \$25 | 33-37-4-2(a) | General | Upon Judgment |
| Juvenile Action | \$120 | 70% | 27% | 3% | 33-37-4-3(a) | General | oudgo.n |
| Civil | \$100 | 70% / \$55 | 27% / \$20 | 3% / \$25 | 33-37-4-4(a) | General | Some Exemptions |
| Small Claims (Not MCSC) | \$35 | 70% | 27% | 3% | 33-37-4-6 | General | |
| Additional Service | \$10 | | | | 33-37-4-6(a) | Sheriff | |
| Probate/Trust | \$120 | 70% | 27% | 3% | 33-37-4-7(a) | General | |
| Service by Sheriff | \$13 - \$60 | | | | 33-37-5-15(b) | Sheriff | |
| Fines & Forfeitures | | 100% | | | Constitution Article 8, Section 2 | State Common School Fund | |
| Infraction Judgments Civil Penalty | | 100% | | | 34-28-5-5 (c) | General | |
| Ordinance Violations Civil Penalty | | | 100% or | 100% | 33-37-4-2 33-36-3-7 | General | County or Local depending on scope of ordinance |
| Vehicle License Judgments | | 100% | | | 9-20-18-12(f) | State Highway | Judgment for overweight vehicle cases |
| Support Fee | \$55 | 100% or | 100% | | 33-37-5-6 | General | County if collected by Clerk; State if collected by State Central Collection |
| Bond Administration Fee | Lesser of \$50 or 10% bond | | 100% or | 100% | 35-33-8-3.2 | General | Depending on Court collecting fee |
| Late Surrender Fee | | | 50% | 50% | 36-8-10-12 35-33-14 | County Extradition Local Police Pension Trust Fund | Based on % of Bond |
| User Fees | | | | | | | |
| Drug Abuse Prosecution, Interdiction and Correction Fees | \$200-\$1,000 | 25% | 75% | | 33-19-9-2 5-2-11 33-37-7-2(b) & (c) | County portion: County Drug Free Community Fund State portion: User Fee Fund | Conviction in any Court of a controlled substance offense |

| | | DISTRIBUTION | | | | | |
|---|--|--------------|---------|---------|--|--|--|
| FEE TYPE | AMOUNT(S) | STATE | COUNTY | LOCAL | CODE SECTION(S) | FUND(S) | COMMENTS |
| Alcohol & Drug Countermeasures | \$200 | 25% | 75% | LOCAL | 9-30-5 33-37-5-10 33-19-9-2 5-2-11 33-37-7-2 (b) & (c) | County portion: County Drug Free Community Fund State portion: User Fee Fund | Conviction for DUI or delinquent driving conviction |
| Child Abuse Prevention | \$100 | 50% | 50% | | 12-17-17 33-37-7-2(b)&(d) 33-37-5-12 | County Child Advocacy Fund | Conviction of crime against person under age of 18 |
| Domestic Violence Prevention & Treatment | \$50 | 100% | | | 33-37-7-2(b)(4) 33-37-5-13 | State User Fee Fund | Violent crime conviction against spouse |
| Highway Work Zone | \$.50 / \$25.50 | 100% | | | 9-30-3-5 33-37-7-2(b)(5) 33-37-7-8(d)(3) | State User Fee Fund | Traffic offense conviction; exceeding worksite limit gives increased amount |
| Safe Schools Fee | \$200-\$1,000 | 100% | | | 33-37-7-2(b)(6) 33-37-5-18 33-37-7-8(d)(4) | State User Fee Fund | Conviction where use or possession of firearm is element |
| Automated Record Keeping | \$7 | 100% | | | 33-37-5-21 33-37-7-2(b)(7) | State User Fee Fund | All civil, criminal, infraction or ordinance actions |
| Pretrial Diversion | \$120 Deferred Prosecution \$50 initial; \$10/month | | 100% | or 100% | 33-39-1-8 33-37-4-1(c) and (d) | County User Fee Fund | If charged with misdemeanor, infraction or ordinance, can defer prosecution |
| Informal Adjustment Program Fees | \$5 to\$15 per month | | 100% | | 31-34-8-8 33-37-8-5(b)(2) (repealed as of 3/19/08 for CHINS matters) | County User Fee Fund | If Juvenile placed in IA program prior to a delinquent petition being filed |
| Marijuana Eradication Fee | up to \$300 | | 100% | | 35-48-4 15-3-4.6-4.1 33-37-8-5(b)(3) 33-37-5-7 | County User Fee Fund | Conviction related to controlled substance |
| Alcohol Drug Services Fee | up to \$400 | | 100% or | 100% | 33-37-5-8(b) 12-23-14-16 33-37-8-5(b)(4) | County User Fee Fund | Collected in all criminal, infraction, ordinance convictions |
| Law Enforcement Continuing Education Fee | \$4 as of 7/1/08 | | 100% or | 100% | 33-37-5-8(c) 33-37-8-5(b)(5) | County or Local User Fee Fund | Charged for each criminal conviction and each infraction and ordinance violation |

| | | DISTRIBUTION | | | | | |
|---|---|--------------|--|-------|---|---|---|
| FEE TYPE | AMOUNT(S) | STATE | COUNTY | LOCAL | CODE SECTION(S) | FUND(S) | COMMENTS |
| Drug Court Fees | up to \$500 | OTATE | 100% or | 100% | 12-23-14.5 33-37-5-24 12-23-14.5-12 33-37-8-5(b)(8) 33-37-8-3(b)(5) | County or Local User Fee Fund | Charged in proceedings in certified drug court cases |
| Deferral of Prosecution Program fee | \$52 initial / \$10 monthly | 70% | 27% | 3% | 33-39-1-8 33-37-4-2(e) 34-28-5-1 | State, County and Local User Fee Funds | Program for infractions and ordinances |
| Jury Fee | \$3 | | 100% | | 33-37-5-19 | County User Fee Fund | Charged in criminal convictions and infractions and ordinance violations |
| Reentry Court Fee | Up to actual cost | | 100% or | 100% | 33-23-14-12 33-37-8-3 33-37-8-5 | County or Local User Fee Fund | Used to defray costs of reentry services |
| Adult Probation User's Fee | Felony: \$25- \$100 initial plus \$15-\$30 per month; Misd: up to \$50 initial plus up to \$20 per month | | 100% or 94% if collected by City or Town Court | 6% | 35-38-2-1(d) & (e) 35-38-2-1(c) | 96% County Supplemental Adult Probation Services Fund; 3% Clerk's Record Perpetuation Fund; 3% County General Fund | Charged after conviction for felony or misdemeanor; if felony conviction, charge is mandatory |
| Juvenile Probation User's Fee | \$25-\$100 initial plus \$10-\$25 per month; if Delinquent, add \$100 | | 100% or 94% if collected by City or Town Court | 6% | 31-40-2-1(b) & (c) | 96% County Supplemental Adult Probation Services Fund; 3% Clerk's Record Perpetuation Fund; 3% County General Fund | Charge is more if Juvenile is considered a delinquent |
| GAL/CASA Fee | up to \$100 | | 100% | | 31-40-3-1; 31-40-3-2 | GAL fund; CASA fund | |
| Supplemental Public Defender Fee | Felony: \$100; Misd: \$50 | | 100% | | 35-33-7-6 33-40-3-1 | Supplemental Public Defender Services Fund | If defendant can pay plus the amount of bond minus costs |
| Document Fee | \$1-\$3 | | 100% or | 100% | 33-37-5-3 33-37-5-4 33-37-5-5 | Clerk Record Perpetuation Fund | |
| Document Storage Fee | \$2 | | 100% or | 100% | 33-37-5-2 33-37-5-20 | Clerk Record Perpetuation Fund | Collected in every case |
| Interest on Investments | | 100% or | 100% or | 100% | 5-13-10.5-2 | Relevant fund generating interest | |

| | | DISTRIBUTION | | | | | |
|--|---|--------------|---------|-------|--|---|---|
| FEE TYPE | AMOUNT(S) | STATE | COUNTY | LOCAL | CODE SECTION(S) | FUND(S) | COMMENTS |
| Judicial Insurance Adjustment Fee | \$1 | 100% | | | 33-37-5-25 33-38-5-8.2 33-37-7-2(j) 33-37-7-8(h) | State Judicial Branch Insurance Adjustment Fund | Collected in every case |
| Court Administration Fee | \$3 (\$5 as of 7/1/08) | 100% | | | 33-37-5-27 | General | Collected in every case |
| DNA Sample Processing Fee | \$2 | 100% | | | 33-37-4-1(b) 33-37-5-26.2 33-37-7-9(b)(9) 10-13-6-9.5 | DNA Sample Processing Fund | Collected in criminal, infractions and ordinance violation cases |
| Judicial Salaries Fee | SC: \$12 (\$13 as of 7/1/2008); Others: \$17 (\$18 as of 7/1/2008) | 75% | | 25% | 33-37-5-26(d) & (e) 33-37-7-8(i) | General | Collected in every case |
| Public Defense Administration Fee | \$3 | 100% | | | 33-37-5-21.2 | General | Collected in every case |
| Civil Action Service Fee | \$10/ additional defendant over initial defendant; \$10 per additional garnishee defendant over 3 garnishee defendants | 100% or | 100% or | 100% | 33-37-4-4 33-37-5-28 33-37-7-2(k) & (I) | General | Paid by plaintiff in civil cases |
| Small Claims Service Fee | \$10 per each additional defendant over initial; \$10 per each additional garnishee defendant over 3 garnishee defendants | 100% or | 100% | | 33-37-7-2(h) | General | Paid by plaintiff in small claims cases |
| Alternative Dispute Resolution Fee | \$20 | | 100% | | 33-23-6-1 | Alternative Dispute Resolution Fund | If county has approved ADR plan, charged in domestic relations and paternity cases |
| Other Fees | | | | | | | |
| Sexual Assault Victims Assistance Fee | \$250-\$1000 | 100% | | | 33-37-5-23 | General | Criminal conviction of sexual assault crimes |

| | | D | ISTRIBUTION | ı | | | |
|--|-----------|-------|-------------|---|-----------------------|------------|--|
| FEE TYPE | AMOUNT(S) | STATE | COUNTY | LOCAL | CODE SECTION(S) | FUND(S) | COMMENTS |
| MARION COUNTY SMALL CLAIMS FEES: | | | | | | | |
| Filing Fee & Township Docket Fee | \$37 | | | 100% | 33-34-8-1 | General | |
| MCSC Service of Process fee | \$13 | | | 100% reported in "Money to Others" Column | 33-34-6-4(b)(5) & (7) | Constables | Certified mail or personal service |
| Witness Fees | N/A | | | | | | |
| Redocketing Fee | \$5 | | | 100% | 33-34-8-1(a)(5) | General | |

FILING FEES/COSTS BY CASE TYPE COLLECTED BY THE CLERK

Criminal Cases

| Fee Type | Code Citation | Fee Amount | Other Information |
|---|---|---------------|----------------------|
| Criminal Costs Fee | IC 33-37-4-1 | \$120.00 | |
| Marijuana Eradication Program Fee | IC 33-37-5-7 | | (1) |
| Alcohol and Drug Services Program Fee | IC 33-37-5-8(b) | | (2) |
| Law Enforcement Continuing Education Fee | IC 33-37-5-8(c) | \$4.00 | |
| Drug Abuse, Prosecution, Interdiction, and Correction Fee | IC 33-37-5-9 | | (3) |
| Alcohol and Drug Countermeasures Fee | IC 33-37-5-10 | | (4) |
| Child Abuse Prevention Fee | IC 33-37-5-12 | | (5) |
| Domestic Violence Prevention and Treatment Fee | IC 33-37-5-13 | | (6) |
| Highway Work Zone Fee | IC 33-37-5-14 | | (7) |
| Deferred Prosecution Fee | IC 33-37-5-17 | | (8) |
| Safe School Fee | IC 33-37-5-18 | | (9) |
| Jury Fee | IC 33-37-5-19 | \$3.00 | |
| Document Storage Fee | IC 33-37-5-20 | \$2.00 | |
| Automated Record Keeping Fee | IC 33-37-5-21 | \$7.00 | |
| Late Payment Fee | IC 33-37-5-22 | | (10) |
| Sexual Assault Victims Assistance Fee | IC 33-37-5-23 | | (11) |
| Public Defense Administration Fee | IC 33-37-5-21.2 | \$3.00 | |
| Judicial Insurance Adjustment Fee | IC 33-37-5-25 | \$1.00 | |
| Judicial Salaries Fee | IC 33-37-5-26 | \$18.00 | |
| DNA Sample Processing Fee | IC 33-37-5-26.2 | \$2.00 | |
| Court Administration Fee | IC 33-37-5-27 | \$5.00 | |
| Total Criminal Costs Fee | d the section of the | \$165.00 | (12) \$178.00 |

- (1) Collected only if the county has a program and there is a conviction under I.C. 35-48-4; fee may not exceed \$300.
- (2) Collected only if the county has a program; fee may not exceed \$400.
- (3) Collected only if there is a conviction under I.C. 35-48-4; fee range is \$200-\$1,000.
- (4) Collected only if conviction under I.C. 9-30-5 and driver's license suspension as a result; fee is \$200.
- (5) Collected only if conviction of specified offenses and victim is under 18; fee is \$100.
- (6) Collected only if conviction of specified offenses and relationship of parties; fee is \$50.
- (7) Collect \$.50 only if traffic offense and could be \$25.50 if exceeding the worksite speed limit or failure to merge.
- (8) \$120 fee for court costs if the criminal action is a misdemeanor and the defendant enters the pretrial diversion program.
- (9) Collected only if conviction of offense in which use or possession of a firearm is an element of the offense; fee range is \$200 \$1,000.
- (10) Applies only if all conditions of the statute are met; fee is \$25.
- (11) Collected only if conviction of specified offenses; fee range is \$250 \$1,000.
- (12) Total is \$178 if office is collecting the sheriff's service of process fee of \$13.

Civil Cases

| Fee Type | Code Citation | Fee Amount | Other Information | |
|------------------------------------|-----------------|---------------|----------------------|-------|
| Civil Filing Fee | IC 33-37-4-4(a) | \$100.00 | | |
| Document Storage Fee | IC 33-37-5-20 | \$2.00 | | |
| Automated Record Keeping Fee | IC 33-37-5-21 | \$7.00 | | |
| Public Defense Administration Fee | IC 33-37-5-21.2 | \$3.00 | | |
| Judicial Insurance Adjustment Fee | IC 33-37-5-25 | \$1.00 | | |
| Judicial Salaries Fee | IC 33-37-5-26 | \$18.00 | | |
| Court Administration Fee | IC 33-37-5-27 | \$5.00 | | |
| Service Fee | IC 33-37-5-28 | | (1) | |
| Civil Garnishee Service Fee | IC 33-37-5-28 | | (2) | |
| Alternative Dispute Resolution Fee | IC 33-23-6-1 | | (3) | |
| Total Civil Fees | | \$136.00 | (4) | \$149 |

- (1) The clerk shall collect from the party filing the civil action, a service fee of \$10 for each additional defendant named other than the first named defendant. The clerk shall collect from any party adding a defendant, a service fee of \$10. This does not apply to an action in which the service is made by publication in accordance with Indiana Trial Rule 4.13.
- (2) Add a \$10 fee per garnishee defendant in excess of 3 whether named or added.
- (3) If the county has an approved plan from the Judicial Conference of Indiana, the clerk shall collect from the party filing a petition for legal separation, paternity, or dissolution of marriage a fee of \$20.
- (4) Total is \$149 if office is collecting the sheriff's service of process fee of \$13.

Juvenile Cases

| Fee Type | Code Citation | Fee Amount | | her nation |
|---------------------------------------|-----------------|---------------|---------|---------------|
| Juvenile Costs Fee | IC 33-37-4-3 | \$120.00 | 1111011 | nation |
| Marijuana Eradication Program Fee | IC 33-37-5-7 | * | | |
| Alcohol and Drug Services Program Fee | IC 33-37-5-8(b) | * | | |
| Law Enforcement Continuing Education | | | | |
| Fee | IC 33-37-5-8(c) | | (1) | |
| Alcohol and Drug Countermeasures Fee | IC 33-37-5-10 | * | | |
| Jury Fee | IC 33-37-5-19 | | (1) | |
| Document Storage Fee | IC 33-37-5-20 | \$2.00 | | |
| Automated Record Keeping Fee | IC 33-37-5-21 | \$7.00 | | |
| Late Payment Fee | IC 33-37-5-22 | * | | |
| Public Defense Administration Fee | IC 33-37-5-21.2 | \$3.00 | | |
| Judicial Insurance Adjustment Fee | IC 33-37-5-25 | \$1.00 | | |
| Judicial Salaries Fee | IC 33-37-5-26 | \$18.00 | | |
| DNA Sample Processing Fee | IC 33-37-5-26.2 | | (1) | |
| Court Administration Fee | IC 33-37-5-27 | \$5.00 | | |
| Alternative Dispute Resolution Fee | IC 33-23-6-1 | | (2) | |
| Total Juvenile Fees | | \$156.00 | | |

- *See Footnotes to Criminal Cases chart on previous page for these fee types.
- (1) If the case is a criminal case, then these fees are collected upon conviction. This would make the total filing fee for a juvenile criminal case \$162 (1/1/08 through 6/30/08) or \$167 (7/1/08 through 12/31/08) or including the processing fee \$173 (1/1/08 through 6/30/08) or \$175 (7/1/08 through 12/31/08).
- (2) If the county has an approved plan from the Judicial Conference of Indiana, the clerk shall collect from the party filing a petition for legal separation, paternity, or dissolution of marriage a fee of \$20.

Small Claims Cases

| Fee Type | Code Citation | Fee Amount | Other Information | |
|-------------------------------------|-----------------|---------------|-------------------|---------|
| Small Claims Filing Fee | IC 33-37-4-6 | \$35.00 | | |
| Small Claims Service Fee | IC 33-37-4-6 | \$10.00 | (1) | |
| Additional Small Claims Service Fee | IC 33-37-4-6 | * | | |
| Small Claims Garnishee Service Fee | IC 33-37-4-6 | | (2) | |
| Document Storage Fee | IC 33-37-5-20 | \$2.00 | | |
| Automated Record Keeping Fee | IC 33-37-5-21 | \$7.00 | | |
| Public Defense Administration Fee | IC 33-37-5-21.2 | \$3.00 | | |
| Judicial Insurance Adjustment Fee | IC 33-37-5-25 | \$1.00 | | |
| Judicial Salaries Fee | IC 33-37-5-26 | \$13.00 | | |
| Court Administration Fee | IC 33-37-5-27 | \$5.00 | | |
| Total Small Claims Fees | | \$76.00 | (3) | \$89.00 |

^{*\$10} fee per defendant added to the action.

- Fee is per defendant named and paid by the party filing the action.
 Add a \$10 fee per garnishee defendant in excess of 3 whether named or added.
 Total is \$89 if office is collecting the sheriff's service of process fee of \$13.

Probate Cases

| | | Fee | Other | |
|-----------------------------------|-----------------|----------|-------|----------|
| Fee Type | Code Citation | Amount | Info | rmation |
| Probate Costs Fee | IC 33-37-4-7(a) | \$120.00 | | |
| Document Storage Fee | IC 33-37-5-20 | \$2.00 | | |
| Automated Record Keeping Fee | IC 33-37-5-21 | \$7.00 | | |
| Public Defense Administration Fee | IC 33-37-5-21.2 | \$3.00 | | |
| Judicial Insurance Adjustment Fee | IC 33-37-5-25 | \$1.00 | | |
| Judicial Salaries Fee | IC 33-37-5-26 | \$18.00 | | |
| Court Administration Fee | IC 33-37-5-27 | \$5.00 | | |
| Total Probate Fees | | \$156.00 | (1) | \$169.00 |

⁽¹⁾ Total is \$169 if office is collecting the sheriff's service of process fee of \$13.

Infraction/Ordinance Violation Cases

| Fee Type | Code Citation | Fee Amount | Other Information | |
|---|-----------------|---------------|----------------------|----------|
| Infraction or Ordinance Violation Costs | | 7 11110 01110 | | |
| Fee | IC 33-37-4-2 | \$70.00 | | |
| Alcohol and Drug Services Program Fee | IC 33-37-5-8(b) | * | | |
| Law Enforcement Continuing Education | | | | |
| Fee | IC 33-37-5-8(c) | \$4.00 | | |
| Alcohol and Drug Countermeasures Fee | IC 33-37-5-10 | * | | |
| Highway Work Zone Fee | IC 33-37-5-14 | | (1) | |
| Deferred Prosecution Fee | IC 33-37-5-17 | | (2) | |
| Jury Fee | IC 33-37-5-19 | \$3.00 | | |
| Document Storage Fee | IC 33-37-5-20 | \$2.00 | | |
| Automated Record Keeping Fee | IC 33-37-5-21 | \$7.00 | | |
| Late Payment Fee | IC 33-37-5-22 | * | | |
| Public Defense Administration Fee | IC 33-37-5-21.2 | \$3.00 | | |
| Judicial Insurance Adjustment Fee | IC 33-37-5-25 | \$1.00 | | |
| Judicial Salaries Fee | IC 33-37-5-26 | \$18.00 | | |
| DNA Sample Processing Fee | IC 33-37-5-26.2 | \$2.00 | | |
| Court Administration Fee | IC 33-37-5-27 | \$5.00 | | |
| Total Infraction/Ordinance Violations | | | | |
| Fees | | \$115.00 | (3) | \$128.00 |

^{*}Judge determines if this fee is to be collected and the amount of the fee.

- (1) Collect \$.50 only if traffic offense and could be \$25.50 if exceeding the worksite speed limit or failure to merge.
- (2) \$120 fee for court costs if the criminal action is a misdemeanor and the defendant enters the pretrial diversion program.
- (3) Total is \$128 if office is collecting the sheriff's service of process fee of \$13.

Seatbelt Violations

| Fee Type | Code Citation | Fee Amount | Other Information | |
|------------------------------|---------------|---------------|-------------------|--|
| Class D Infraction | IC 9-19-10-8 | \$25.00 | | |
| | IC 34-28-5-4 | | | |
| Total Seatbelt Violation Fee | | \$25.00 | | |

Child Restraint System Violations

| | | Fee | Other | |
|---|---------------|---------|--------|--------|
| Fee Type | Code Citation | Amount | Infori | mation |
| Class D Infraction | IC 9-19-11 | \$25.00 | (1) | |
| | IC 34-28-5-4 | | | |
| Total Child Restraint System Violation Fees | | \$25.00 | | |

⁽¹⁾ These judgments go to a separate account in the state general fund in accordance with IC § 9-19-11-9. These fees need to be accounted for separately from the seatbelt violation.

Pretrial Diversion Program

| - | | Fee | Oth | |
|--|------------------|----------|--------|-------|
| Fee Type | Code Citation | Amount | Inform | ation |
| Deferred Prosecution Fee | IC 33-37-5-17 | \$120.00 | | |
| Initial User Fee | IC 33-37-4-1(c) | \$50.00 | | |
| Monthly User Fee | IC 33-37-4-1(c) | \$60.00 | (1) | |
| Document Fee | IC 33-37-5-20 | \$2.00 | | |
| Marijuana Eradication Program Fee | IC 33-37-5-7 | | (2) | |
| Alcohol and Drug Services Program Fee | IC 33-37-5-8(b) | | (3) | |
| Law Enforcement Continuing Education Fee | IC 33-37-5-8-(c) | \$4.00 | | |
| Drug Abuse, Prosecution, Interdiction and Correction Fee | IC 33-37-5-9 | | (4) | |
| Alcohol and Drug Countermeasures Fee | IC 33-37-5-10 | | (5) | |
| Child Abuse Prevention Fee | IC 33-37-5-12 | | (6) | |
| Domestic Violence Prevention and Treatment Fee | IC 33-37-5-13 | | (7) | |
| Highway Work Zone Fee | IC 33-37-5-14 | | (8) | |
| Document Storage Fee | IC 33-37-5-20 | \$2.00 | | |
| Automated Record Keeping Fee | IC 33-37-5-21 | \$7.00 | | |
| Late Payment Fee | IC 33-37-5-22 | | (9) | |
| Sexual Assault Victims Assistance Fee | IC 33-37-5-23 | | (10) | |
| Public Defense Administration Fee | IC 33-37-5-21.2 | \$3.00 | | |
| Judicial Insurance Adjustment Fee | IC 33-37-5-25 | \$1.00 | | |
| Judicial Salaries Fee | IC 33-37-5-26 | \$18.00 | | |
| DNA Sample Processing Fee | IC 33-37-5-26.2 | \$2.00 | | |
| Court Administration Fee | IC 33-37-5-27 | \$5.00 | | |
| Total Pretrial Diversion Program Fee | | \$274.00 | | |

- (1) Monthly fee is \$10 for each month that the person remains in the pretrial diversion program. This scenario would illustrate a 6 month program. The county may have different time ranges for the program, which will cause the total to be different.
- (2) Collected only if the county has a program and there is a conviction under I.C. 35-48-4; fee may not exceed \$300.
- (3) Collected only if the county has a program; fee may not exceed \$400.
- (4) Collected only if there is a conviction under I.C. 35-48-4; fee range is \$200-\$1,000.
- (5) Collected only if conviction under I.C. 9-30-5 and driver's license suspension as a result; fee is \$200.
- (6) Collected only if conviction of specified offenses and victim is under 18; fee is \$100.
- (7) Collected only if conviction of specified offenses and relationship of parties; fee is \$50.
- (8) Collect \$.50 only if traffic offense and could be \$25.50 if exceeding the worksite speed limit or failure to merge.
- (9) Applies only if all conditions of the statute are met; fee is \$25.
- (10) Collected only if conviction of specified offenses; fee range is \$250 \$1,000.

Deferral Program

| Foo Typo | Code Citation | Fee Amount | Other Information |
|---------------------------------------|------------------|---------------|-------------------|
| Fee Type | | | |
| Moving Traffic Offense Court Cost | IC 34-28-5-1 | \$70.00 | (1) |
| Initial Users Fee * | IC 33-37-4-2(e) | \$52.00 | (2) |
| Monthly User Fee * | IC 33-37-4-2(e) | \$60.00 | (3) |
| Document Fee | IC 33-37-5-20 | \$2.00 | |
| Alcohol and Drug Services Program Fee | IC 33-37-5-8(b) | | (4) |
| Law Enforcement Continuing Education | | | |
| Fee | IC 33-37-5-8-(c) | \$4.00 | |
| Alcohol and Drug Countermeasures Fee | IC 33-37-5-10 | | (5) |
| Highway Work Zone Fee | IC 33-37-5-14 | | (6) |
| Jury Fee | IC 33-37-5-19 | \$3.00 | |
| Document Storage Fee | IC 33-37-5-20 | \$2.00 | |
| Automated Record Keeping Fee | IC 33-37-5-21 | \$7.00 | |
| Late Payment Fee | IC 33-37-5-22 | | (7) |
| Public Defense Administration Fee | IC 33-37-5-21.2 | \$3.00 | |
| Judicial Insurance Adjustment Fee | IC 33-37-5-25 | \$1.00 | |
| Judicial Salaries Fee | IC 33-37-5-26 | \$18.00 | |
| Court Administration Fee | IC 33-37-5-27 | \$5.00 | |
| DNA Sample Processing Fee | IC 33-37-5-26.2 | \$2.00 | |
| Total Deferral Program Fee | | \$229.00 | |

^{*}Statute states these fees are not to exceed these amounts. The prosecutor may assess lower rates than the maximum allowed.

- (1) If the infraction or violation is not a moving traffic offense, then this will not be collected.
- (2) \$50 goes to the deferral program and \$2 goes to the jury pay fund.
- (3) Monthly fee is \$10 for each month that the person remains in the deferral program. This scenario would illustrate a 6 month program. The county may have different time ranges for the program, which will cause the total to be different.
- (4) Collected only if circumstances of statute are met. The fee may not exceed \$400.
- (5) Collected only if circumstances of statute are met. The fee is \$200.
- (6) Collect \$.50 only if traffic offense and could be \$25.50 if exceeding the worksite speed limit or failure to merge.
- (7) Applies only if all conditions of the statute are met; fee is \$25.

Miscellaneous

| moodmanoodo |
|----------------------------------|
| Fee Type |
| Paternity are juvenile cases. |
| Adoptions are civil cases. |
| Guardianships are probate cases. |

TRIAL COURT JUDICIAL OFFICERS PAID BY THE STATE

| County | Judges | Magistrates* | Juvenile Magistrates* | Small Claims Referee* | Population** |
|-------------|--------|--------------|--------------------------|-----------------------------|--------------|
| ADAMS | 2 | 0 | 0 | 0 | 33,985 |
| ALLEN | 10 | 8 | 4 | 0 | 350,523 |
| BARTHOLOMEW | 3 | 1 | 1 | 0 | 75,360 |
| BENTON | 1 | 0 | 0 | 0 | 8,769 |
| BLACKFORD | 2 | 0 | 0 | 0 | 13,093 |
| BOONE | 3 | 0 | 0 | 0 | 55,027 |
| BROWN | 1 | 1 | 0 | 0 | 14,550 |
| CARROLL | 2 | 0 | 0 | 0 | 19,864 |
| CASS | 3 | 0 | 0 | 0 | 39,123 |
| CLARK | 4 | 2 | 0 | 0 | 106,673 |
| CLAY | 2 | 0 | 0 | 0 | 26,703 |
| CLINTON | 2 | 0 | 0 | 0 | 34,069 |
| CRAWFORD | 1 | 0 | 0 | 0 | 10,624 |
| DAVIESS | 2 | 0 | 0 | 0 | 30,147 |
| DEARBORN | 2.5 | 0 | 0 | 0 | 49,985 |
| DECATUR | 2 | 0 | 0 | 0 | 24,998 |
| DEKALB | 3 | 0 | 0 | 0 | 41,884 |
| DELAWARE | 5 | 0 | 0 | 0 | 114,685 |
| DUBOIS | 2 | 0 | 0 | 0 | 41,449 |
| ELKHART | 7 | 2 | 1 | 0 | 199,137 |
| FAYETTE | 2 | 0 | 0 | 0 | 24,265 |
| FLOYD | 4 | 1 | 0 | 0 | 73,780 |
| FOUNTAIN | 1 | 0 | 0 | 1 | 17,041 |
| FRANKLIN | 2 | 0 | 0 | 0 | 23,343 |
| FULTON | 2 | 0 | 0 | 0 | 20,319 |
| GIBSON | 2 | 0 | 0 | 0 | 32,666 |
| GRANT | 4 | 0 | 0 | 0 | 68,609 |
| GREENE | 2 | 0 | 0 | 0 | 32,577 |
| HAMILTON | 7 | 2 | 0 | 0 | 269,785 |
| HANCOCK | 3 | 0 | 0 | 0 | 67,282 |
| HARRISON | 2 | 0 | 0 | 0 | 37,067 |
| HENDRICKS | 6 | 0 | 0 | 0 | 137,240 |
| HENRY | 3 | 0 | 0 | 0 | 47,162 |
| HOWARD | 5 | 0 | 0 | 0 | 83,381 |
| HUNTINGTON | 2 | 0 | 0 | 0 | 37,570 |
| JACKSON | 3 | 0 | 0 | 0 | 42,193 |
| JASPER | 2 | 0 | 0 | 0 | 32,544 |

| County | Judges | Magistrates* | Juvenile Magistrates* | Small Claims Referee* | Population** |
|------------|--------|--------------|--------------------------|-----------------------------|--------------|
| JAY | 2 | 0 | 0 | 0 | 21,412 |
| JEFFERSON | 2 | 0 | 0 | 0 | 32,820 |
| JENNNINGS | 2 | 0 | 0 | 0 | 28,040 |
| JOHNSON | 4 | 1 | 1 | 0 | 139,158 |
| KNOX | 3 | 0 | 0 | 0 | 38,057 |
| KOSCIUSKO | 4 | 0 | 0 | 0 | 76,275 |
| LAGRANGE | 2 | 0 | 0 | 0 | 37,172 |
| LAKE | 17 | 8 | 5 | 0 | 493,800 |
| LAPORTE | 5 | 2 | 1 | 0 | 110,888 |
| LAWRENCE | 3 | 0 | 0 | 0 | 45,913 |
| MADISON | 6 | 1 | 0 | 0 | 131,501 |
| MARION | 37 | 9 | 8 | 0 | 880,380 |
| MARSHALL | 3 | 0 | 0 | 0 | 46,709 |
| MARTIN | 1 | 0 | 0 | 0 | 9,969 |
| MIAMI | 3 | 0 | 0 | 0 | 36,219 |
| MONROE | 9 | 0 | 0 | 0 | 128,992 |
| MONTGOMERY | 3 | 0 | 0 | 0 | 37,805 |
| MORGAN | 4 | 1 | 0 | 0 | 70,668 |
| NEWTON | 2 | 0 | 0 | 0 | 13,933 |
| NOBLE | 3 | 0 | 0 | 0 | 47,601 |
| OHIO | 0.5 | 1 | 0 | 0 | 5,773 |
| ORANGE | 2 | 0 | 0 | 0 | 19,571 |
| OWEN | 1 | 0 | 0 | 1 | 22,375 |
| PARKE | 1 | 0 | 0 | 0 | 17,152 |
| PERRY | 1 | 1 | 0 | 0 | 18,929 |
| PIKE | 1 | 0 | 0 | 1 | 12,569 |
| PORTER | 6 | 2 | 1 | 0 | 162,181 |
| POSEY | 2 | 0 | 0 | 0 | 26,079 |
| PULAKSI | 2 | 0 | 0 | 0 | 13,712 |
| PUTNAM | 2 | 0 | 0 | 0 | 37,183 |
| RANDOLPH | 2 | 0 | 0 | 0 | 25,801 |
| RIPLEY | 2 | 0 | 0 | 0 | 27,400 |
| RUSH | 2 | 0 | 0 | 0 | 17,297 |
| ST. JOSEPH | 10 | 7 | 0 | 0 | 266,680 |
| SCOTT | 2 | 0 | 0 | 0 | 23,627 |
| SHELBY | 3 | 0 | 0 | 0 | 44,186 |
| SPENCER | 1 | 0 | 0 | 0 | 20,111 |
| STARKE | 1 | 1 | 0 | 0 | 23,658 |
| STEUBEN | 2 | 1 | 0 | 0 | 33,368 |

| | | | Juvenile | Small Claims | |
|-------------|--------|--------------|--------------|-----------------|--------------|
| County | Judges | Magistrates* | Magistrates* | Referee* | Population** |
| SULLIVAN | 2 | 1 | 0 | 0 | 21,328 |
| SWITZERLAND | 1 | 0 | 0 | 0 | 9,696 |
| TIPPECANOE | 7 | 1 | 1 | 0 | 164,237 |
| TIPTON | 1 | 0 | 0 | 1 | 15,923 |
| UNION | 1 | 0 | 0 | 0 | 7,157 |
| VANDERBURGH | 8 | 5 | 1 | 0 | 174,729 |
| VERMILLION | 1 | 0 | 0 | 0 | 16,234 |
| VIGO | 6 | 0 | 1 | 0 | 105,968 |
| WABASH | 2 | 0 | 0 | 0 | 32,706 |
| WARREN | 1 | 0 | 0 | 0 | 8,547 |
| WARRICK | 3 | 0 | 0 | 0 | 57,656 |
| WASHINGTON | 2 | 0 | 0 | 0 | 27,949 |
| WAYNE | 4 | 0 | 1 | 0 | 67,795 |
| WELLS | 2 | 0 | 0 | 0 | 27,964 |
| WHITE | 2 | 0 | 0 | 0 | 23,800 |
| WHITLEY | 2 | 0 | 0 | 0 | 32,667 |
| Total | 315 | 59 | 26 | 4 | 6,376,792 |

^{*}Employees as of 5/5/09 includes new judges for 2009.

Note: Juvenile Magistrates are paid by the state only partially with the remainder of the salary being paid by the counties.

^{**}Indiana's population figures as of July 1, 2008 were provided by the U.S. Census Bureau: http://www.census.gov/population/www/index.html.

ROSTER OF JUDICIAL OFFICERS (JUDGES, MAGISTRATES, COMMISSIONERS, HEARING OFFICERS, & REFEREES)

| ADAMS | | |
|------------|-----------------|-------------------------------|
| Circuit | Judge | Schurger, Frederick A. |
| Superior | Judge | Miller, Patrick A. |
| 2 ALLEN | | |
| Circuit | Judge | Felts, Thomas J. |
| | Magistrate | Bobay, Craig J. |
| | Commissioner | Kitch, John D. |
| | Hearing Officer | Ryan, Thomas L. |
| Superior 1 | Judge | Boyer, Nancy E. |
| | Magistrate | Houk, Phillip E. |
| | Magistrate | DeGroote, Jennifer L. |
| | Magistrate | Cook, Brian D. |
| | Magistrate | Ummel, Jerry L. |
| Superior 2 | Judge | Heath, Daniel G. |
| | Magistrate | Houk, Phillip E. |
| | Magistrate | DeGroote, Jennifer L. |
| | Magistrate | Cook, Brian D. |
| | Magistrate | Ummel, Jerry L. |
| Superior 3 | Judge | Levine, Stanley A. |
| | Magistrate | Houk, Phillip E. |
| | Magistrate | DeGroote, Jennifer L. |
| | Magistrate | Cook, Brian D. |
| | Magistrate | Ummel, Jerry L. |
| Superior 4 | Judge | Scheibenberger, Kenneth R. |
| | Magistrate | Schmoll, Robert J. |
| | Magistrate | Linsky, Marcia L. |
| | Magistrate | Ross, Robert E. |
| Superior 5 | Judge | Gull, Frances C. |
| | Magistrate | Linsky, Marcia L. |
| | Magistrate | Schmoll, Robert J. |
| | Magistrate | Ross, Robert E. |
| | | |

| Superior 6 | Judge | Surbeck Jr., John F. |
|------------|------------|-----------------------|
| | Magistrate | Schmoll, Robert J. |
| | Magistrate | Linsky, Marcia L. |
| | Magistrate | Ross, Robert E. |
| Superior 7 | Judge | Sims, Stephen M. |
| | Magistrate | Springer, Karen A. |
| | Referee | Foley, Carolyn |
| Superior 8 | Judge | Pratt, Charles F. |
| | Magistrate | Morgan, Lori K. |
| | Magistrate | Boyer, Thomas P. |
| Superior 9 | Judge | Avery, David |
| | Magistrate | Houk, Phillip E. |
| | Magistrate | DeGroote, Jennifer L. |
| | Magistrate | Cook, Brian D. |
| | Magistrate | Ummel, Jerry L. |
| New Haven | City Judge | Robison, Geoff |
| non navon | Oity duage | 1102.001., 200 |
| new mavem | Only duage | Nozicon, Coon |
| 3 BARTHOL | , , | |
| | , , | Heimann, Stephen R. |
| 3 BARTHOL | OMEW | |

| Referee | Mollo, Heather M. |
|--------------|-------------------------------------|
| Commissioner | Rogers, Michael |
| Judge | Monroe, Chris D. |
| Commissioner | Rogers, Michael |
| Judge | Coriden, Kathleen Tighe |
| Magistrate | Meek, Joseph W. |
| Commissioner | Rogers, Meek |
| | |
| | Judge Commissioner Judge Magistrate |

| Circuit | Judge | Kepner, Rex W. |
|---------|-------|----------------|
| | | |
| 5 BLACK | FORD | |
| Circuit | Judae | Young, Dean A. |

Judge

Superior 1

Forcum, John W.

| 6 BOONE | | | Superior 3 | Judge | Weber, Joseph |
|------------|--------------|------------------------|---------------------------------------|------------|---------------------|
| Circuit | Judge | David, Steve | | Magistrate | Abbott, Kenneth R. |
| Circuit | Commissioner | Berish, Sally | | Magistrate | Dawkins, William A. |
| Superior 1 | | Kincaid, Matthew C. | Charlestown | City Judge | Waters, George |
| | Judge | | Jeffersonville | City Judge | Pierce, Kenneth |
| Superior 2 | Judge | McClure, Rebecca S. | Clarksville | Town Judge | Gwin, Sam |
| | Commissioner | Sullivan, Mark X. | Sellersburg | Town Judge | Lowe, Thomas R. |
| Lebanon | City Judge | Morog, Tami Jo | · · · · · · · · · · · · · · · · · · · | | |
| Zionsville | Town Judge | Clark II, Lawson J. | 44.01.47 | | |
| Jamestown | Town Judge | Leeke, William | 11 CLAY | | |
| Thorntown | Town Judge | Vaughn, Donald G. | Circuit | Judge | Trout, Joseph D. |
| Whitestown | Town Judge | Vogt, Sandra K. | Superior 1 | Judge | Akers, Blaine, J. |
| 7 BROWN | | | 12 CLINTON | | |
| Circuit | Judge | Stewart, Judith A. | Circuit | Judge | Pearson, Linley E. |
| | Magistrate | Van Winkle, Douglas E. | Superior 1 | Judge | Hunter, Justin |
| | | | Frankfort | City Judge | Ponton, George G. |
| 8 CARROLL | | | | | |
| Circuit | Judge | Currie, Donald | 13 CRAWFO | RD | |
| Superior 1 | Judge | Smith, Jeffrey R. | Circuit | Judge | Lopp, Kenneth L. |
| Delphi | City Judge | Weckerly, David R. | | | |
| Burlington | Town Judge | Adams, John C. | 14 DAVIESS | | |
| | | | Circuit | Judge | Smith, Gregory |
| 9 CASS | | | Superior 1 | Judge | Sobecki, Dean A. |
| Circuit | Judge | Burns, Jr., Leo T. | | | |
| Superior 1 | Judge | Perrone, Thomas C. | 15 DEARBO | RN | |
| Superior 2 | Judge | Maughmer, Richard A. | | | Humphron I |
| | | | Circuit | Judge | Humphrey, James D |
| 10 CLARK | | | • | Magistrate | Schmaltz, Kimberly |
| | | | Superior 1 | Judge | Cleary, Jonathan N. |
| Circuit | Judge | Moore, Daniel | Superior 2 | Judge | Blankenship, Sally |
| Superior 1 | Judge | Carmichael, Vicki | Aurora | City Judge | Rivera, Avis "Tiny" |
| | Magistrate | Dawkins, William A. | Lawrenceburg | City Judge | Bauer, Tom |
| Superior 2 | Judge | Jacobi, Jerry | | | |
| | Magistrate | Abbott, Kenneth R. | 16 DECATUR | ₹ | |
| | Magistrate | Dawkins, William A. | Circuit | Judge | Westhafer, John A. |
| | | | Superior 1 | Judge | Bailey, Matthew D. |

| 17 DEKALB | | | Supe |
|------------|--------------|-------------------------|------------------------|
| Circuit | Judge | Carpenter, Kirk D. | |
| Superior 1 | Judge | Wallace, Kevin P. | |
| Superior 2 | Judge | Bown, Monte L. | |
| Butler | City Judge | Obendorf, Richard | Supe |
| | | | |
| 18 DELAWAR | RE | | |
| Circuit 1 | Judge | Vorhees, Marianne L. | Supe |
| | Commissioner | Peckinpaugh, Darrell K. | |
| | Commissioner | Speece, Joseph | Supe |
| Circuit 2 | Judge | Dailey, Richard A. | |
| | Commissioner | Speece, Joseph | Supe |
| | Commissioner | Peckinpaugh, Darrell K. | |
| | Commissioner | Pierce, Brian | |
| Circuit 3 | Judge | Wolf, Linda "Ralu" | Supe |
| incuit 5 | Commissioner | Speece, Joseph | |
| | Commissioner | | |
| | | Peckinpaugh, Darrell K. | |
| N | Commissioner | Pierce, Brian | Elkha |
| ircuit 4 | Judge | Feick, John M. | Gosh |
| | Commissioner | Peckinpaugh, Darrell K. | Napp |
| | Commissioner | Speece, Joseph | |
| | Commissioner | Pierce, Brian | 21 |
| Circuit 5 | Judge | Cannon, Jr., Thomas A. | Circu |
| | Commissioner | Peckinpaugh, Darrell K. | Supe |
| Muncie | City Judge | Bruns, William G. | Supe |
| 'orktown | Town Judge | Zeabart, Patricia F. | |
| | | | 22 |
| 19 DUBOIS | | | Circu |
| Circuit | Judge | Weikert, William E. | |
| Superior 1 | Judge | McConnell, Mark | Supe |
| | | | |
| 20 ELKHART | | | Cour Sup : 1/1/0 |
| Circuit | Judge | Shewmaker, Terry C. | Supe |
| | Magistrate | Domine, Deborah A. | INEW |

| Superior 1 | Judge | Roberts, Evan |
|---|---|---|
| | Magistrate | Denton, David A. |
| | Magistrate | Murto, Thomas A. |
| | Commissioner | Biddlecome, Mona |
| Superior 2 | Judge | Bowers, Stephen |
| | Magistrate | Denton, David A. |
| | Magistrate | Murto, Thomas A. |
| Superior 3 | Judge | Biddlecome, George |
| | Magistrate | Murto, Thomas A. |
| Superior 4 | Judge | Stickel, Olga H. |
| | Magistrate | Murto, Thomas A. |
| Superior 5 | Judge | Wicks, Charles |
| | Magistrate | Denton, David A. |
| | Magistrate | Murto, Thomas A. |
| Superior 6 | Judge | Bonfiglio, David |
| | Magistrate | Denton, David A. |
| | Magistrate | Murto, Thomas A. |
| | | |
| | Commissioner | Biddlecome, Mona |
| Elkhart | Commissioner City Judge | Biddlecome, Mona Grodnik, Charles H. |
| Eikhart Goshen | | |
| | City Judge | Grodnik, Charles H. |
| Goshen | City Judge City Judge | Grodnik, Charles H. Hess Lund, Gretchen |
| Goshen | City Judge City Judge | Grodnik, Charles H. Hess Lund, Gretchen |
| Goshen Nappanee | City Judge City Judge | Grodnik, Charles H. Hess Lund, Gretchen |
| Goshen Nappanee 21 FAYETTE | City Judge City Judge City Judge | Grodnik, Charles H. Hess Lund, Gretchen Sloat, Timi S. |
| Goshen Nappanee 21 FAYETTE Circuit | City Judge City Judge City Judge Judge | Grodnik, Charles H. Hess Lund, Gretchen Sloat, Timi S. Pflum, Daniel L. |
| Goshen Nappanee 21 FAYETTE Circuit | City Judge City Judge City Judge Judge | Grodnik, Charles H. Hess Lund, Gretchen Sloat, Timi S. Pflum, Daniel L. |
| Goshen Nappanee 21 FAYETTE Circuit Superior 1 | City Judge City Judge City Judge Judge | Grodnik, Charles H. Hess Lund, Gretchen Sloat, Timi S. Pflum, Daniel L. |
| Goshen Nappanee 21 FAYETTE Circuit Superior 1 22 FLOYD | City Judge City Judge City Judge Judge Judge | Grodnik, Charles H. Hess Lund, Gretchen Sloat, Timi S. Pflum, Daniel L. Urdal, Ronald T. |
| Goshen Nappanee 21 FAYETTE Circuit Superior 1 22 FLOYD | City Judge City Judge City Judge Judge Judge Judge | Grodnik, Charles H. Hess Lund, Gretchen Sloat, Timi S. Pflum, Daniel L. Urdal, Ronald T. Cody, J. Terrence |
| Goshen Nappanee 21 FAYETTE Circuit Superior 1 22 FLOYD Circuit | City Judge City Judge City Judge Judge Judge Judge Magistrate | Grodnik, Charles H. Hess Lund, Gretchen Sloat, Timi S. Pflum, Daniel L. Urdal, Ronald T. Cody, J. Terrence Burke, Jr., Daniel B. |
| Goshen Nappanee 21 FAYETTE Circuit Superior 1 22 FLOYD Circuit | City Judge City Judge City Judge Judge Judge Judge Magistrate Judge | Grodnik, Charles H. Hess Lund, Gretchen Sloat, Timi S. Pflum, Daniel L. Urdal, Ronald T. Cody, J. Terrence Burke, Jr., Daniel B. Orth, Susan L. Burke, Jr., Daniel B. |
| Goshen Nappanee 21 FAYETTE Circuit Superior 1 22 FLOYD Circuit Superior 1 | City Judge City Judge City Judge Judge Judge Judge Magistrate Judge | Grodnik, Charles H. Hess Lund, Gretchen Sloat, Timi S. Pflum, Daniel L. Urdal, Ronald T. Cody, J. Terrence Burke, Jr., Daniel B. Orth, Susan L. |

| 00 50:::: | IN 1 | | | Superior 1 | Superior 1 Judge |
|--------------|--------------|----------------------|-------------|-------------|------------------------------|
| 23 FOUNTA | IN | | | Superior | Superior i Juage Magistrate |
| Circuit | Judge | Henderson, Susan Orr | | | G |
| | Referee (SC) | Gibson, Donald F. | | Comparing 2 | Commissioner |
| Attica | City Judge | Mason, Mark W. | | Superior 2 | |
| 24 FRANKL | IN | | | | Magistrate |
| Circuit 1 | Judge | Cox, J. Steven | | | Magistrate |
| Circuit 2** | Judge | Kellerman, Clay M. | | Superior 3 | Superior 3 Judge |
| New 01/01/09 | oddgo | Tolloman, Olay W. | | | Magistrate |
| | | | | | Magistrate |
| 25 FULTON | | | | Superior 4 | Superior 4 Judge |
| Circuit | Judge | Lee, A. Christopher | | | Magistrate |
| uperior 1 | Judge | Steele, Wayne E. | | | Magistrate |
| | | | Supe | rior 5 | rior 5 Judge |
| 26 GIBSON | | | | | Magistrate |
| Circuit | Judge | Meade, Jeffrey | | | Magistrate |
| Superior 1 | Judge | Penrod, Earl G. | Superior 6 | | Judge |
| | | | | | Magistrate |
| OZ OD ANT | | | Carmel | | City Judge |
| 27 GRANT | | | Noblesville | | City Judge |
| Circuit | Judge | Spitzer, Mark | | | , , |
| | Commissioner | Milford, John | 20 H V VICC | • | NOV |
| Superior 1 | Judge | Todd, Jeffrey D. | 30 HANCO | | |
| Superior 2 | Judge | Johnson, Randall Lee | Circuit | | Judge |
| | Referee | McLane, Brian | | | Commissioner |
| Superior 3 | Judge | Haas, Warren | Superior 1 | | Judge |
| | Commissioner | Hege, Greg | | Cor | nmissioner |
| Gas City | City Judge | Barker, Steven | Superior 2 | Judge | |
| Marion | City Judge | Kocher, James F. | | Commission | ner |
| | | | | | |
| 28 GREENE | | | 31 HARRISO | ON | |
| Circuit | Judge | Allen, Erik | Circuit | Judge | |
| Superior 1 | Judge | Martin, Dena Benham | | Referee | |
| -uporior i | - Judgo | .viaran, Dena Dennam | Superior 1 | Judge | |
| | | | | | |
| 29 HAMILTO | ON | | 32 HENDRIG | CK6 | |
| Circuit | Judge | Felix, Paul | | | |
| | | Notice Booking | Circuit | Judge | |
| | Magistrate | Najjar, David K. | | | |

| Superior 2 | Judge | Coleman, David H. | Superior 1 | Judge | Markel, Bruce |
|--|---|--|--|--|--|
| Superior 3 | Judge | Love, Karen M. | | Referee | Nierman, Jeffrey |
| Superior 4 | Judge | Smith, Mark A. | Superior 2 | Judge | MacTavish, Bruce |
| Superior 5 | Judge | Lemay-Luken, Stephenie | | Referee | Nierman, Jeffrey |
| Brownsburg | Town Judge | Hostetter, Charles E. | 37 JASPER | | |
| Plainfield | Town Judge | Spencer, James D. | Circuit | Judge | Potter, John D. |
| Avon | Town Judge | Owen, Maureen T. | Superior 1 | Judge | Ahler, James R. |
| | | | DeMotte | Town Judge | Osborn, Gregory |
| 33 HENRY | | | | | |
| Circuit | Judge | Willis, Mary G. | 38 JAY | | |
| | Commissioner | Payne, Richard | Circuit | Judge | Hutchison, Brian D. |
| Superior 1 | Judge | Peyton, Michael D. | Superior 1 | Judge | Ludy Jr., Max C. |
| | Commissioner | O'Neal, Lyn W. | Dunkirk | City Judge | Phillips, II, Tommy D. |
| Superior 2 | Judge | Witham, Bob A. | Portland | City Judge | Pensinger, Michele R |
| New Castle | City Judge | Hamilton, Donald | | | |
| Judilo | - , 3 - | , | | | |
| Knightstown | Town Judge | Butler, Lewis Hayden | 39 JEFFER | SON | |
| | , , | | 39 JEFFER | SON Judge | Todd, Ted R. |
| | Town Judge | | | | Todd, Ted R. Frazier, Alison, T. |
| Knightstown 34 HOWARE | Town Judge | | Circuit | Judge | |
| Knightstown 34 HOWARE | Town Judge | Butler, Lewis Hayden | Circuit | Judge Judge | |
| Knightstown 34 HOWARE Circuit | Town Judge Judge | Butler, Lewis Hayden Murray, Lyn | Circuit Superior 1 | Judge Judge | Frazier, Alison, T. |
| Knightstown 34 HOWARE Circuit Superior 1 | Town Judge Judge Referee (Juv.) | Butler, Lewis Hayden Murray, Lyn May, Erik | Circuit Superior 1 40 JENNING | Judge Judge GS | |
| Knightstown | Town Judge Judge Referee (Juv.) Judge | Butler, Lewis Hayden Murray, Lyn May, Erik Menges, Jr., William C. | Circuit Superior 1 40 JENNING Circuit | Judge Judge SS Judge | Frazier, Alison, T. Webster, Jonathan W |
| Knightstown 34 HOWARE Circuit Superior 1 Superior 2 | Town Judge Judge Referee (Juv.) Judge Judge Judge | Murray, Lyn May, Erik Menges, Jr., William C. Jessup, Stephen M. | Circuit Superior 1 40 JENNING Circuit | Judge Judge Judge Judge Judge | Frazier, Alison, T. Webster, Jonathan W |
| Knightstown 34 HOWARD Circuit Superior 1 Superior 2 Superior 3 | Town Judge Judge Referee (Juv.) Judge Judge Judge Judge | Murray, Lyn May, Erik Menges, Jr., William C. Jessup, Stephen M. Tate, Douglas A. | Circuit Superior 1 40 JENNING Circuit Superior 1 | Judge Judge Judge Judge Judge | Frazier, Alison, T. Webster, Jonathan W. Smith, Gary L. |
| Knightstown 34 HOWARE Circuit Superior 1 Superior 2 Superior 3 Superior 4 | Town Judge Judge Referee (Juv.) Judge Judge Judge Judge Judge | Murray, Lyn May, Erik Menges, Jr., William C. Jessup, Stephen M. Tate, Douglas A. | Circuit Superior 1 40 JENNING Circuit Superior 1 | Judge Judge Judge Judge Judge | Frazier, Alison, T. Webster, Jonathan W |
| Knightstown 34 HOWARD Circuit Superior 1 Superior 2 Superior 3 Superior 4 | Town Judge Judge Referee (Juv.) Judge Judge Judge Judge Judge | Murray, Lyn May, Erik Menges, Jr., William C. Jessup, Stephen M. Tate, Douglas A. | Circuit Superior 1 40 JENNING Circuit Superior 1 | Judge Judge Judge Judge Judge Judge Judge | Frazier, Alison, T. Webster, Jonathan W Smith, Gary L. Loyd, K. Mark |
| Knightstown 34 HOWARD Circuit Superior 1 Superior 2 Superior 3 Superior 4 | Town Judge Judge Referee (Juv.) Judge Judge Judge Judge Judge | Murray, Lyn May, Erik Menges, Jr., William C. Jessup, Stephen M. Tate, Douglas A. Hopkins, George | Circuit Superior 1 40 JENNING Circuit Superior 1 | Judge Judge Judge Judge Judge Judge Magistrate | Frazier, Alison, T. Webster, Jonathan V Smith, Gary L. Loyd, K. Mark Clark, Marla K. |
| Knightstown 34 HOWARD Circuit Superior 1 Superior 2 Superior 3 | Town Judge Judge Referee (Juv.) Judge Judge Judge Judge Judge Judge Judge | Murray, Lyn May, Erik Menges, Jr., William C. Jessup, Stephen M. Tate, Douglas A. Hopkins, George Hakes, Thomas M. | Circuit Superior 1 40 JENNING Circuit Superior 1 41 JOHNSC Circuit | Judge Judge Judge Judge Judge DN Judge Magistrate Magistrate | Frazier, Alison, T. Webster, Jonathan V Smith, Gary L. Loyd, K. Mark Clark, Marla K. Tandy, Richard L. Barton, Kevin |
| Knightstown 34 HOWARD Circuit Superior 1 Superior 2 Superior 3 Superior 4 35 HUNTING Circuit | Town Judge Judge Referee (Juv.) Judge Judge Judge Judge Judge Judge Referee | Murray, Lyn May, Erik Menges, Jr., William C. Jessup, Stephen M. Tate, Douglas A. Hopkins, George Hakes, Thomas M. Newton, Jennifer | Circuit Superior 1 40 JENNING Circuit Superior 1 41 JOHNSC Circuit | Judge Judge Judge Judge Judge DN Judge Magistrate Magistrate Judge | Frazier, Alison, T. Webster, Jonathan W. Smith, Gary L. Loyd, K. Mark Clark, Marla K. Tandy, Richard L. |

36 JACKSON

Judge Referee

Circuit

Tandy, Richard L.

Gregory, Lewis L.

Schafstall, Robert D.

Magistrate

City Judge

City Judge

Franklin

Greenwood

Vance, William E.

Nierman, Jeffrey

| 42 KNOX | | |
|------------|------------|----------------------|
| Circuit | Judge | Gregg, Sherry B. |
| Superior 1 | Judge | Crowley, W. Timothy |
| Superior 2 | Judge | Osborne, Jim R. |
| Bicknell | City Judge | Moreland, David |
| 43 KOSCIUS | КО | |
| Circuit | Judge | Reed, Rex L. |
| Superior 1 | Judge | Huffer, Duane G. |
| Superior 2 | Judge | Jarrette, James C. |
| Superior 3 | Judge | Sutton, Joe V. |
| | | |
| 44 LAGRAN | GE | |
| Circuit | Judge | VanDerbeck, J. Scott |
| Superior 1 | Judge | Brown, George E. |

| 45 LAKE | | |
|------------------|--------------|------------------------------|
| Circuit | Judge | Arredondo, Lorenzo |
| | Magistrate | Williamson, Cheryl |
| | Magistrate | McDevitt, Jr., Richard |
| | Commissioner | Paras, George |
| Superior Civil 1 | Judge | Schneider, Diane Kavadias |
| | Commissioner | Stepanovich, Donald |
| Superior Civil 2 | Judge | Hawkins, Calvin |
| | Commissioner | Rivera, Itsia D. |
| Superior Civil 3 | Judge | Tavitas, Elizabeth F. |
| | Magistrate | Raduenz, Nanette K. |
| | Magistrate | Hill, Kristen D. |
| Superior Civil 4 | Judge | Svetanoff, Gerald N. |
| | Commissioner | Matuga, Joseph |
| Superior Civil 5 | Judge | Davis, William E. |
| Superior Civil 6 | Judge | Pera, John D. |
| Superior Civil 7 | Judge | Dywan, Jeffery, J. |

| Superior Juvenile | Judge | Bonaventura, Mary Beth |
|--------------------------|------------|---------------------------|
| | Magistrate | Gillis, Gregory A. |
| | Magistrate | Miller, Jeffrey |
| | Magistrate | Commons, Glenn D. |
| | Magistrate | Peller, Charlotte Ann |
| | Magistrate | Sedia, John M. |
| | Referee | Bishko, Kathleen |
| Superior County 1 | Judge | Schiralli, Nicholas, J. |
| | Magistrate | Somers, Tammy |
| Superior County 2 | Judge | Moss, Sheila M. |
| | Magistrate | Belzeski, Kathleen |
| Superior County 3 | Judge | Cantrell, Julie N. |
| | Magistrate | Pagano, Michael N. |
| | Referee | Boling, R. Jeffrey |
| Superior County 4 | Judge | Villalpando, Jesse M. |
| | Referee | Likens, Ann P. |
| Superior Criminal | Judge | Vasquez, Salvador |
| | Magistrate | Sullivan, Kathleen Ann |
| | Magistrate | Bokota, Natalie |
| Superior Criminal 2 | Judge | Murray, Clarence D. |
| | Magistrate | Sullivan, Kathleen Ann |
| | Magistrate | Bokota, Natalie |
| Superior Criminal 3 | Judge | Boswell, Diane Ross |
| | Magistrate | Sullivan, Kathleen Ann |
| | Magistrate | Bokota, Natalie |
| Superior Criminal 4 | Judge | Stefaniak, Jr., Thomas P. |
| | Magistrate | Sullivan, Kathleen Ann |
| | Magistrate | Bokota, Natalie |
| Crown Point | City Judge | Jeffirs, Kent A. |
| E. Chicago | City Judge | Morris, Sonya |
| | Referee | Zougras, Elizabeth |
| Gary | City Judge | Monroe, Deidre, L. |
| | Referee | Lewis, Robert |
| Hammond | City Judge | Harkin, Jeffrey A. |
| | Referee | Kray, Gerald P. |
| | Referee | Foster, Nathan |

| Hobart | City Judge Longer, William J. | |
|--------------|-------------------------------|-----------------------|
| Lake Station | City Judge | Anderson, Christopher |
| Whiting | City Judge Likens, Ann P. | |
| Merrillville | Town Judge | Paras, George |
| | Referee | Gielow, Chris |
| Schererville | Town Judge | Anderson, Kenneth L. |
| Lowell | Town Judge | Vanes, Thomas W. |

| Superior 2 | Judge | Pancol, G. George |
|----------------------------------|---------------------|-------------------------------------|
| | Commissioner | Brinkman, Jack L. |
| | Magistrate | Clase, Stephen |
| | Commissioner | Shanks, II, John |
| | | |
| Superior 3 | Judge | Newman, Jr., Thomas |
| Superior 3 | Judge Magistrate | Newman, Jr., Thomas Clase, Stephen |
| County 1 ** Sup. 4 as of 1/01/09 | 0 | , , |

| 46 | LAP | ORT | Ε |
|----|-----|-----|---|
|----|-----|-----|---|

| Circuit | Judge | Alevizos, Thomas J. |
|------------|-----------------------------|-------------------------|
| | Magistrate Ankony, Sally A. | |
| | Magistrate | Pawloski, Thomas G. |
| | Magistrate | Gettinger, Nancy L. |
| Superior 1 | Judge | Lang, Kathleen |
| | Magistrate | Friedman, Greta |
| Superior 2 | Judge | Stalbrink, Jr., Richard |
| Superior 3 | Judge | Koethe, Jennifer L. |
| Superior 4 | Judge | Boklund, William J. |
| | Magistrate | Pawloski, Thomas |
| | Magistrate | Friedman, Greta |

| County 2** Sup. 5 as of 1/01/09 | Judge | Clem, Thomas L. |
|---------------------------------|------------|-----------------------|
| Alexandria | City Judge | Goodman, Brandy |
| Anderson | City Judge | Phillippe, Donald R. |
| Elwood | City Judge | Noone, Kyle, F. |
| Edgewood | Town Judge | Norrick, Scott |
| Pendleton | Town Judge | Gasparovic, George M. |

47 LAWRENCE

| Circuit | Judge | McCord, Andrea |
|------------|---------|---------------------|
| | Referee | Gallagher, James |
| Superior 1 | Judge | Robbins, Michael A. |
| | | |
| Superior 2 | Judge | Sleva, William G. |

49 MARION

| Circuit | Judge | udge Rosenberg, Louis | |
|------------------|---|--|--|
| | Commissioner | Boyce, John | |
| | Commissioner | Huppert, Lynda | |
| | Commissioner | Gilroy, Richard D. | |
| | Commissioner | Gooden, Alicia A. | |
| | Commissioner | Murphy, Patrick | |
| | Commissioner | Lynch, Sheryl | |
| | Commissioner | Terzo, Carol | |
| | Commissioner | Ferree, Marcia | |
| | | | |
| Superior Civil 1 | Judge | Shaheed, David A. | |
| Superior Civil 1 | Judge Magistrate | Shaheed, David A. Caudill, Burnett | |
| Superior Civil 1 | • | , | |
| Superior Civil 1 | Magistrate | Caudill, Burnett | |
| Superior Civil 1 | Magistrate Magistrate | Caudill, Burnett Ransberger, Victoria | |
| Superior Civil 1 | Magistrate Magistrate Magistrate | Caudill, Burnett Ransberger, Victoria Dill, Caryl | |
| Superior Civil 1 | Magistrate Magistrate Magistrate Commissioner | Caudill, Burnett Ransberger, Victoria Dill, Caryl Flowers, Shatrese | |

48 MADISON

| Circuit | Judge | Spencer, Fredrick R. |
|------------|--------------|----------------------|
| | Commissioner | Kilmer, Joseph R. |
| Superior 1 | Judge | Carroll, Dennis D. |
| | Magistrate | Clase, Stephen |
| | Commissioner | Shanks, II, John |
| | Commissioner | Anderson, James |

| Superior Civil 2 | Judge | Sosin, Theodore M. | | Magistrate | Bradley, Larry |
|-------------------|--------------|----------------------|--------------------|--------------|-----------------------|
| | Magistrate | Caudill, Burnett | | Magistrate | Gregory, Danielle |
| | Magistrate | Dill, Caryl | | Magistrate | Gaither, Geoffrey |
| | Commissioner | Oldham, Mary Ann | | Magistrate | Burleson, Diana |
| | Commissioner | Johnson, Kenneth | | Magistrate | Gaughan, Danielle |
| | Commissioner | Terzo, Carol | Superior Civil 10 | Judge | Dreyer, David J. |
| Superior Civil 3 | Judge | McCarty, Patrick L. | | Magistrate | Dill, Caryl |
| | Magistrate | Caudill, Burnett | | Commissioner | Boyce, John J. |
| | Magistrate | Dill, Caryl | | Commissioner | Terzo, Carol |
| | Magistrate | Rubick, Steve | Superior Civil 11 | Judge | Hanley, John F. |
| | Commissioner | Terzo, Carol | | Magistrate | Haile, Christopher |
| Superior Civil 4 | Judge | Ayers, Cynthia J. | | Magistrate | Caudill, Burnett |
| | Magistrate | Caudill, Burnett | | Magistrate | Dill, Caryl |
| | Magistrate | Dill, Caryl | | Commissioner | Terzo, Carol |
| | Commissioner | Oldham, Mary Ann | Superior Civil 12 | Judge | Welch, Heather A. |
| | Commissioner | Terzo, Carol | | Magistrate | Dill, Caryl |
| | Commissioner | Shook, Deborah | | Commissioner | Marchal, Jeffrey L. |
| Superior Civil 5 | Judge | Moberly, Robyn L. | | Commissioner | Terzo, Carol |
| | Magistrate | Dill, Caryl | Superior Civil 13 | Judge | Oakes, Timothy |
| | Magistrate | Mattingly, Kim | | Magistrate | Dill, Caryl |
| | Commissioner | Terzo, Carol | | Commissioner | Shook, Deborah |
| Superior Civil 6 | Judge | Carroll, Thomas J. | | Commissioner | Terzo, Carol |
| | Magistrate | Caudill, Burnett | Superior Civil 14* | Judge | Reid, S.K. |
| | Magistrate | Dill, Caryl | | Magistrate | Dill, Caryl |
| | Magistrate | Haile, Christopher | | Magistrate | Mattingly, Kim |
| | Commissioner | Terzo, Carol | | Commissioner | Terzo, Carol |
| Superior Civil 7 | Judge | Zore, Gerald S. | Superior Criminal | Judge | Eisgruber Kurt |
| | Magistrate | Dill, Caryl | | Magistrate | Dill, Caryl |
| | Magistrate | Ransberger, Victoria | | Magistrate | Rubick, Steve |
| | Commissioner | Terzo, Carol | Superior Criminal | Judge | Altice, Jr., Robert F |
| Superior Probate | Judge | Pratt, Tanya Walton | 2 | - | |
| | Magistrate | Turner, John Richard | | Magistrate | Barbar, Amy |
| | Commissioner | Batties, Mark | Superior Criminal | Magistrate | Dill, Caryl |
| Superior Juvenile | Judge | Moores, Marilyn | 3 | Judge | Carlisle, Sheila A. |
| | Magistrate | Jansen, Beth | | Magistrate | Dill, Caryl |
| | Magistrate | Stowers, Scott | | Commissioner | Kroh, Stan |
| | Magistrate | Chavers, Gary | | | |

| Superior Criminal 4 | Judge | Borges, Lisa F. | | Commissioner | Boone, Cheryl |
|------------------------|--|---|------------------------------|---|--|
| | Magistrate | Dill, Caryl | | Commissioner | Flannelly, Anne |
| | Commissioner | Kroh, Stan | | Commissioner | Foulks, Curtis |
| Superior Criminal 5 | Judge | Hawkins, Grant | | Commissioner | Nunez Cruz, Israel |
| 5 | Magistrate | Dill, Caryl | | Magistrate | Rubick, Steve |
| | Commissioner | Jones, Mark | | Commissioner | Kern, Marie |
| Superior Criminal | | | | Commissioner | Klineman, Christina |
| 6 | Judge | Stoner, Mark D. | Superior Environmental 12 | Judge | Keele, Michael D. |
| | Magistrate | Dill, Caryl | | Magistrate | Dill, Caryl |
| Cumariar Criminal | Commissioner | Marchal, Jeffrey L. | | Commissioner | Boone, Cheryl |
| Superior Criminal 7 | Judge | Nelson, William J. | | Commissioner | Flannelly, Anne |
| | Magistrate | Dill, Caryl | | Commissioner | Foulks, Curtis |
| | Commissioner | Boone, Cheryl | | Commissioner | Kramer, Melissa |
| | Commissioner | Flannelly, Anne | | Magistrate | Rubick, Steve |
| | Commissioner | Flowers, Shatrese | | Commissioner | Kern, Marie |
| | Commissioner | Foulks, Curtis | | Commissioner | Klineman, Christina |
| | Commissioner | Kern, Marie | Superior Criminal | Commissioner | Young, William E. |
| | Commissioner | Klineman, Christina | | Magistrate | Dill, Caryl |
| Superior Criminal 8 | Judge | Collins, Barbara A. | | Commissioner | Boone, Cheryl |
| 0 | | | | Commissioner | boone, Cheryi |
| U | Magistrate | Dill, Caryl | | Commissioner | Flanelly, Anne |
| v | Magistrate Commissioner | Dill, Caryl Boone, Cheryl | | | • |
| · | _ | • | | Commissioner | Flanelly, Anne |
| · | Commissioner | Boone, Cheryl | | Commissioner Commissioner | Flanelly, Anne Foulks, Curtis |
| · | Commissioner Commissioner | Boone, Cheryl Boyce, John | Superior Criminal | Commissioner Commissioner Commissioner | Flanelly, Anne Foulks, Curtis Kern, Marie |
| · | Commissioner Commissioner Commissioner | Boone, Cheryl Boyce, John Flannelly, Anne | Superior Criminal | Commissioner Commissioner Commissioner Judge | Flanelly, Anne Foulks, Curtis Kern, Marie Klineman, Christina Salinas, Jose D. |
| · | Commissioner Commissioner Commissioner | Boone, Cheryl Boyce, John Flannelly, Anne Foulks, Curtis | | Commissioner Commissioner Commissioner Commissioner Judge Magistrate | Flanelly, Anne Foulks, Curtis Kern, Marie Klineman, Christina Salinas, Jose D. Dill, Caryl |
| Superior Criminal | Commissioner Commissioner Commissioner Commissioner Commissioner | Boone, Cheryl Boyce, John Flannelly, Anne Foulks, Curtis Kern, Marie | | Commissioner Commissioner Commissioner Judge | Flanelly, Anne Foulks, Curtis Kern, Marie Klineman, Christina Salinas, Jose D. Dill, Caryl Alt, John |
| Superior Criminal | Commissioner Commissioner Commissioner Commissioner Commissioner Commissioner | Boone, Cheryl Boyce, John Flannelly, Anne Foulks, Curtis Kern, Marie Klineman, Christina | | Commissioner Commissioner Commissioner Judge Magistrate Commissioner | Flanelly, Anne Foulks, Curtis Kern, Marie Klineman, Christina Salinas, Jose D. Dill, Caryl |
| Superior Criminal | Commissioner Commissioner Commissioner Commissioner Commissioner Commissioner | Boone, Cheryl Boyce, John Flannelly, Anne Foulks, Curtis Kern, Marie Klineman, Christina Rothenberg, Marc T. | | Commissioner Commissioner Commissioner Judge Magistrate Commissioner Commissioner | Flanelly, Anne Foulks, Curtis Kern, Marie Klineman, Christina Salinas, Jose D. Dill, Caryl Alt, John Boone, Cheryl |
| Superior Criminal | Commissioner Commissioner Commissioner Commissioner Commissioner Judge Magistrate | Boone, Cheryl Boyce, John Flannelly, Anne Foulks, Curtis Kern, Marie Klineman, Christina Rothenberg, Marc T. Dill, Caryl | | Commissioner Commissioner Commissioner Judge Magistrate Commissioner Commissioner Commissioner | Flanelly, Anne Foulks, Curtis Kern, Marie Klineman, Christina Salinas, Jose D. Dill, Caryl Alt, John Boone, Cheryl Flannelly, Anne |
| Superior Criminal | Commissioner Commissioner Commissioner Commissioner Commissioner Judge Magistrate Commissioner | Boone, Cheryl Boyce, John Flannelly, Anne Foulks, Curtis Kern, Marie Klineman, Christina Rothenberg, Marc T. Dill, Caryl Boone, Cheryl | | Commissioner Commissioner Commissioner Judge Magistrate Commissioner Commissioner Commissioner Commissioner | Flanelly, Anne Foulks, Curtis Kern, Marie Klineman, Christina Salinas, Jose D. Dill, Caryl Alt, John Boone, Cheryl Flannelly, Anne Flowers, Shatrese |
| Superior Criminal | Commissioner Commissioner Commissioner Commissioner Commissioner Commissioner Judge Magistrate Commissioner Commissioner | Boone, Cheryl Boyce, John Flannelly, Anne Foulks, Curtis Kern, Marie Klineman, Christina Rothenberg, Marc T. Dill, Caryl Boone, Cheryl Flannelly, Anne | | Commissioner Commissioner Commissioner Commissioner Judge Magistrate Commissioner Commissioner Commissioner Commissioner Commissioner Commissioner | Flanelly, Anne Foulks, Curtis Kern, Marie Klineman, Christina Salinas, Jose D. Dill, Caryl Alt, John Boone, Cheryl Flannelly, Anne Flowers, Shatrese Foulks, Curtis |
| Superior Criminal | Commissioner Commissioner Commissioner Commissioner Commissioner Commissioner Judge Magistrate Commissioner Commissioner Commissioner Commissioner | Boone, Cheryl Boyce, John Flannelly, Anne Foulks, Curtis Kern, Marie Klineman, Christina Rothenberg, Marc T. Dill, Caryl Boone, Cheryl Flannelly, Anne Flowers, Shatrese | 14 Superior Criminal | Commissioner Commissioner Commissioner Commissioner Judge Magistrate Commissioner Commissioner Commissioner Commissioner Commissioner Commissioner Commissioner | Flanelly, Anne Foulks, Curtis Kern, Marie Klineman, Christina Salinas, Jose D. Dill, Caryl Alt, John Boone, Cheryl Flannelly, Anne Flowers, Shatrese Foulks, Curtis Kern, Marie |
| Superior Criminal | Commissioner Commissioner Commissioner Commissioner Commissioner Commissioner Judge Magistrate Commissioner Commissioner Commissioner Commissioner Commissioner | Boone, Cheryl Boyce, John Flannelly, Anne Foulks, Curtis Kern, Marie Klineman, Christina Rothenberg, Marc T. Dill, Caryl Boone, Cheryl Flannelly, Anne Flowers, Shatrese Foulks, Curtis | 14 | Commissioner Commissioner Commissioner Commissioner Judge Magistrate Commissioner Commissioner Commissioner Commissioner Commissioner Commissioner Commissioner Commissioner Commissioner | Flanelly, Anne Foulks, Curtis Kern, Marie Klineman, Christina Salinas, Jose D. Dill, Caryl Alt, John Boone, Cheryl Flannelly, Anne Flowers, Shatrese Foulks, Curtis Kern, Marie Klineman, Christina Osborn, James B. |
| Superior Criminal | Commissioner Commissioner Commissioner Commissioner Commissioner Commissioner Judge Magistrate Commissioner Commissioner Commissioner Commissioner Commissioner Commissioner | Boone, Cheryl Boyce, John Flannelly, Anne Foulks, Curtis Kern, Marie Klineman, Christina Rothenberg, Marc T. Dill, Caryl Boone, Cheryl Flannelly, Anne Flowers, Shatrese Foulks, Curtis Kern, Marie | 14 Superior Criminal | Commissioner Commissioner Commissioner Commissioner Judge Magistrate Commissioner Commissioner Commissioner Commissioner Commissioner Commissioner Judge Magistrate | Flanelly, Anne Foulks, Curtis Kern, Marie Klineman, Christina Salinas, Jose D. Dill, Caryl Alt, John Boone, Cheryl Flannelly, Anne Flowers, Shatrese Foulks, Curtis Kern, Marie Klineman, Christina Osborn, James B. Dill, Caryl |
| Superior Criminal 9 | Commissioner Commissioner Commissioner Commissioner Commissioner Commissioner Judge Magistrate Commissioner Commissioner Commissioner Commissioner Commissioner Commissioner Commissioner Commissioner | Boone, Cheryl Boyce, John Flannelly, Anne Foulks, Curtis Kern, Marie Klineman, Christina Rothenberg, Marc T. Dill, Caryl Boone, Cheryl Flannelly, Anne Flowers, Shatrese Foulks, Curtis Kern, Marie Klineman, Christina | 14 Superior Criminal | Commissioner Commissioner Commissioner Commissioner Judge Magistrate Commissioner Commissioner Commissioner Commissioner Commissioner Commissioner Commissioner Commissioner Commissioner | Flanelly, Anne Foulks, Curtis Kern, Marie Klineman, Christina Salinas, Jose D. Dill, Caryl Alt, John Boone, Cheryl Flannelly, Anne Flowers, Shatrese Foulks, Curtis Kern, Marie Klineman, Christina Osborn, James B. |

| | Commissioner | Foulks, Curtis | | Commissioner | Kern, Marie |
|-------------------|---|--|---|---|---|
| | Commissioner | Kern, Marie | | Commissioner | Klineman, Christina |
| | Commissioner | Klineman, Christina | Superior Criminal 20 | Judge | Eichholtz, Steven R. |
| | Commissioner | Murphy, Patrick | | Magistrate | Jensen, Mick |
| Superior Criminal | Judge | Brown, Kimberly | | Magistrate | Dill, Caryl |
| | Magistrate | Dill, Caryl | | Commissioner | Hart, Peggy |
| | Commissioner | Boone, Cheryl | Superior Criminal | Judge | Certo, David |
| | Commissioner | Flannelly, Anne | 2. | Magistrate | Dill, Caryl F. |
| | Commissioner | Foulks, Curtis | | Commissioner | Boone, Cheryl |
| | Commissioner | Nunez Cruz, Israel | | Commissioner | Flannelly, Anne |
| | Commissioner | Kern, Marie | | Commissioner | Foulks, Curtis |
| | Commissioner | Klineman, Christina | | Commissioner | Horvath, Valerie |
| Superior Criminal | Judge | Rogers, Clark H. | | Commissioner | Kern, Marie |
| | Magistrate | Dill, Caryl | | Commissioner | Klineman, Christina |
| | Commissioner | Boone, Cheryl | Superior Criminal | Judge | Orbison, Carol |
| | Commissioner | Flannelly, Anne | 22 | - | • |
| | Commissioner | Foulks, Curtis | | Magistrate | Barbar, Amy |
| | Commissioner | Kramer, Melissa | | Magistrate | Dill, Caryl |
| | | | | Commissioner | Flannelly, Anne |
| | Commissioner | Kern, Marie | Superior Criminal | | |
| | Commissioner Commissioner | Kern, Marie Klineman, Christina | Superior Criminal 23* | Abolished 2009 | |
| Superior Criminal | | | | Abolished 2009 Judge | Christ-Garcia, Annie |
| Superior Criminal | Commissioner | Klineman, Christina Hill, Reuben B. | 23 [*] Superior Criminal | | Christ-Garcia, Annie Dill, Caryl |
| | Commissioner Judge Magistrate | Klineman, Christina Hill, Reuben B. Dill, Caryl | 23 [*] Superior Criminal | Judge | |
| | Judge Magistrate Commissioner | Klineman, Christina Hill, Reuben B. Dill, Caryl Boone, Cheryl | 23 [*] Superior Criminal | Judge Magistrate | Dill, Caryl |
| | Judge Magistrate Commissioner Commissioner | Klineman, Christina Hill, Reuben B. Dill, Caryl Boone, Cheryl Flannelly, Anne | 23 [*] Superior Criminal | Judge Magistrate Commissioner | Dill, Caryl Boone, Cheryl |
| | Judge Magistrate Commissioner Commissioner Commissioner | Klineman, Christina Hill, Reuben B. Dill, Caryl Boone, Cheryl Flannelly, Anne Foulks, Curtis | 23 [*] Superior Criminal | Judge Magistrate Commissioner Commissioner | Dill, Caryl Boone, Cheryl Flannelly, Anne |
| | Judge Magistrate Commissioner Commissioner Commissioner Commissioner | Klineman, Christina Hill, Reuben B. Dill, Caryl Boone, Cheryl Flannelly, Anne Foulks, Curtis Oldham, MaryAnn | 23 [*] Superior Criminal | Judge Magistrate Commissioner Commissioner Commissioner | Dill, Caryl Boone, Cheryl Flannelly, Anne Foulks, Curtis |
| | Judge Magistrate Commissioner Commissioner Commissioner | Klineman, Christina Hill, Reuben B. Dill, Caryl Boone, Cheryl Flannelly, Anne Foulks, Curtis | 23 [*] Superior Criminal | Judge Magistrate Commissioner Commissioner Commissioner Commissioner | Dill, Caryl Boone, Cheryl Flannelly, Anne Foulks, Curtis Nunez Cruz, Israel |
| | Judge Magistrate Commissioner Commissioner Commissioner Commissioner Commissioner | Klineman, Christina Hill, Reuben B. Dill, Caryl Boone, Cheryl Flannelly, Anne Foulks, Curtis Oldham, MaryAnn Nunez Cruz, Israel | 23 [*] Superior Criminal | Judge Magistrate Commissioner Commissioner Commissioner Commissioner Commissioner | Dill, Caryl Boone, Cheryl Flannelly, Anne Foulks, Curtis Nunez Cruz, Israel Kern, Marie |
| Superior Criminal | Judge Magistrate Commissioner Commissioner Commissioner Commissioner Commissioner Commissioner Commissioner | Klineman, Christina Hill, Reuben B. Dill, Caryl Boone, Cheryl Flannelly, Anne Foulks, Curtis Oldham, MaryAnn Nunez Cruz, Israel Kern, Marie Klineman, Christina Pierson-Treacy, | 23* Superior Criminal 24 Center Township | Judge Magistrate Commissioner Commissioner Commissioner Commissioner Commissioner Commissioner | Dill, Caryl Boone, Cheryl Flannelly, Anne Foulks, Curtis Nunez Cruz, Israel Kern, Marie Klineman, Christina |
| 18 | Judge Magistrate Commissioner Commissioner Commissioner Commissioner Commissioner Commissioner Commissioner Commissioner | Klineman, Christina Hill, Reuben B. Dill, Caryl Boone, Cheryl Flannelly, Anne Foulks, Curtis Oldham, MaryAnn Nunez Cruz, Israel Kern, Marie Klineman, Christina | Center Township Small Claims Decatur Township Small Claims Franklin Township Small | Judge Magistrate Commissioner Commissioner Commissioner Commissioner Commissioner Judge | Dill, Caryl Boone, Cheryl Flannelly, Anne Foulks, Curtis Nunez Cruz, Israel Kern, Marie Klineman, Christina Scott-Smith, Michelle |
| Superior Criminal | Judge Magistrate Commissioner Commissioner Commissioner Commissioner Commissioner Commissioner Commissioner Judge | Klineman, Christina Hill, Reuben B. Dill, Caryl Boone, Cheryl Flannelly, Anne Foulks, Curtis Oldham, MaryAnn Nunez Cruz, Israel Kern, Marie Klineman, Christina Pierson-Treacy, Rebekah | Superior Criminal 24 Center Township Small Claims Decatur Township Small Claims Franklin | Judge Magistrate Commissioner Commissioner Commissioner Commissioner Commissioner Judge Judge | Dill, Caryl Boone, Cheryl Flannelly, Anne Foulks, Curtis Nunez Cruz, Israel Kern, Marie Klineman, Christina Scott-Smith, Michelle Fisher, Jr., William L. |
| Superior Criminal | Judge Magistrate Commissioner Commissioner Commissioner Commissioner Commissioner Commissioner Judge Magistrate | Klineman, Christina Hill, Reuben B. Dill, Caryl Boone, Cheryl Flannelly, Anne Foulks, Curtis Oldham, MaryAnn Nunez Cruz, Israel Kern, Marie Klineman, Christina Pierson-Treacy, Rebekah Dill, Caryl | Superior Criminal 24 Center Township Small Claims Decatur Township Small Claims Franklin Township Small Claims | Judge Magistrate Commissioner Commissioner Commissioner Commissioner Commissioner Judge Judge | Dill, Caryl Boone, Cheryl Flannelly, Anne Foulks, Curtis Nunez Cruz, Israel Kern, Marie Klineman, Christina Scott-Smith, Michelle Fisher, Jr., William L. |
| Superior Criminal | Commissioner Judge Magistrate Commissioner Commissioner Commissioner Commissioner Commissioner Commissioner Judge Magistrate Commissioner | Klineman, Christina Hill, Reuben B. Dill, Caryl Boone, Cheryl Flannelly, Anne Foulks, Curtis Oldham, MaryAnn Nunez Cruz, Israel Kern, Marie Klineman, Christina Pierson-Treacy, Rebekah Dill, Caryl Boone, Cheryl | Center Township Small Claims Decatur Township Small Claims Franklin Township Small Claims Lawrence Township Small Claims Perry Township | Judge Magistrate Commissioner Commissioner Commissioner Commissioner Commissioner Judge Judge Judge | Dill, Caryl Boone, Cheryl Flannelly, Anne Foulks, Curtis Nunez Cruz, Israel Kern, Marie Klineman, Christina Scott-Smith, Michelle Fisher, Jr., William L. Kitley, Jr., John A. |
| Superior Criminal | Judge Magistrate Commissioner Commissioner Commissioner Commissioner Commissioner Commissioner Commissioner Judge Magistrate Commissioner Commissioner | Klineman, Christina Hill, Reuben B. Dill, Caryl Boone, Cheryl Flannelly, Anne Foulks, Curtis Oldham, MaryAnn Nunez Cruz, Israel Kern, Marie Klineman, Christina Pierson-Treacy, Rebekah Dill, Caryl Boone, Cheryl Flannelly, Anne | Center Township Small Claims Decatur Township Small Claims Franklin Township Small Claims Lawrence Township Small Claims | Judge Magistrate Commissioner Commissioner Commissioner Commissioner Commissioner Judge Judge Judge Judge | Dill, Caryl Boone, Cheryl Flannelly, Anne Foulks, Curtis Nunez Cruz, Israel Kern, Marie Klineman, Christina Scott-Smith, Michelle Fisher, Jr., William L. Kitley, Jr., John A. Joven, James |

| Wishington Commissioner Raper, Bret | Warren Township Small Claims | Judge | Rivera, Ricardo | Circuit 8 | Judge | Haughton, Valeri |
|---|---------------------------------|--------------|--------------------|------------------|--------------|-------------------------|
| Circuit 9 Judge Harper, Teresa | | | D 0 0 | | Commissioner | Raper, Bret |
| seech Grove City Judge Hunter, Charles W. Superior 1 | | Judge | Poore, Steven G. | Circuit 9 | Judge | Harper, Teresa |
| Circuit Judge Milligan, Thomas K. | | Judge | King, Maxine | | | |
| Superior 1 Judge Ault, David A Superior 2 Judge Lohorn, Peggy L Quin Judge Bowen, Robert O. Judge Colvin, Dean A. Superior 2 Judge Lohorn, Peggy L Quin Judge Bowen, Robert O. Judge Gray, G. Thomas Magistrate Lybrook, Robert E. Superior 2 Judge Gray, G. Thomas Magistrate Lybrook, Robert E. Superior 2 Judge Gray, G. Thomas Magistrate Lybrook, Robert E. Superior 2 Judge Burnham, Christopher L. Lybrook, Robert E. Superior 3 Judge Craney, Jane Spencer Magistrate Lybrook, Robert E. Superior 3 Judge Craney, Jane Spencer Magistrate Lybrook, Robert E. Martinsville Town Judge Peden, Mark Mooresville Town Judge Leib, Susan J. Moresville Town Judge Leib, Susan J. Judge Relams, Marc R. Commissioner Raper, Bret ircuit 3 Judge Kelams, Marc R. Commissioner Raper, Bret ircuit 4 Judge Cure, Elizabeth A. Commissioner Raper, Bret ircuit 5 Judge Diekhoff, Mary Ellen Commissioner Raper, Bret ircuit 6 Judge Hill, Frances Commissioner Raper, Bret ircuit 7 Judge Galvin, Stephen R. | eech Grove | City Judge | Hunter, Charles W. | 54 MONTGO | MERY | |
| Judge Palmer, Curtis D. Judge Bowen, Robert O. Judge Colvin, Dean A. Superior 2 Judge Hanson, Matthew G. Judge Howell, R. Joseph Gircuit Judge Hanson, Matthew G. Judge Gray, G. Thomas Magistrate Lybrook, Robert E. Superior 1 Judge Gray, G. Thomas Magistrate Lybrook, Robert E. Superior 2 Judge Gray, G. Thomas Magistrate Lybrook, Robert E. Superior 2 Judge Burnham, Christopher L Lybrook, Robert E. Superior 3 Judge Craney, Jane Spencer Magistrate Lybrook, Robert E. Martinsville Town Judge Peden, Mark Mooresville Town Judge Peden, Mark Mooresville Town Judge Leib, Susan J. Si MONROE Gircuit Judge Leach, Jeryl Superior 1 Judge Leach, Jeryl Moresville Town Judge Leach, Jeryl Superior 1 Judge Leach, Jeryl Superior 1 Judge Leach, Jeryl Superior 2 Judge Kirsch, Robert E. Superior 3 Judge Craney, Jane Spencer Martinsville Town Judge Peden, Mark Mooresville Town Judge Leib, Susan J. Si MONROE Gircuit Judge Leach, Jeryl Superior 1 Judge Leach, Jeryl Superior 1 Judge Kirsch, Robert E. Superior 1 Judge Leach, Jeryl Superior 1 Judge Kirsch, Robert E. Superior 1 Judge Kirsch, Robert E. Superior 2 Judge Kirsch, Robert E. Superior 1 Judge Leach, Jeryl Superior 1 Judge Kirsch, Robert E. Superior 2 Judge Kirsch, Robert E. Superior 3 Judge Leach, Jeryl Moresville Town Judge Leib, Susan J. Superior 1 Judge Leach, Jeryl Superior 1 Judge Leach, Jeryl Superior 2 Judge Kirsch, Robert E. Superior 2 Judge Kirsch, Robert E. Superior 3 Judge Leach, Jeryl Martinsville Town Judge Leach, Jeryl Moresville Town Judge Leach, Jeryl Superior 1 Judge Leach, Jeryl Superior 2 Judge Kirsch, Robert E. Superior 2 Judge Kirsch, Robert E. Superior 3 | | | | Circuit | Judge | Milligan, Thomas K. |
| Superior 1 Judge Bowen, Robert O. Superior 2 Judge Colvin, Dean A. Streuit Judge Hanson, Matthew G. | 0 MARSHAL | L | _ | Superior 1 | Judge | Ault, David A. |
| Standard | Circuit | Judge | Palmer, Curtis D. | Superior 2 | Judge | Lohorn, Peggy L. Quin |
| Circuit Judge Hanson, Matthew G. Circuit Judge Howell, R. Joseph Superior 1 Judge Gray, G. Thomas Lybrook, Robert E. Superior 2 Judge Burnham, Christopher Linguit Judge Spahr, Robert Superior 3 Judge Craney, Jane Spencer Superior 3 Judge Craney, Jane Spencer Superior 2 Magistrate Lybrook, Robert E. Superior 3 Judge Craney, Jane Spencer Magistrate Lybrook, Robert E. Superior 3 Judge Craney, Jane Spencer Magistrate Lybrook, Robert E. Martinsville Town Judge Peden, Mark Mooresville Town Judge Peden, Mark Mooresville Town Judge Leib, Susan J. Sincuit 1 Judge Leach, Jeryl Superior 1 Judge Leach, Jeryl Superior 1 Judge Molter, Daniel J. Circuit Judge Leach, Jeryl Superior 1 Judge Molter, Daniel J. Circuit Judge Leach, Jeryl Superior 1 Judge Kirsch, Robert E. Circuit Judge Leach, Jeryl Superior 1 Judge Kirsch, Robert E. Superior 1 Judge Kirsch, Robert E. Superior 2 Judge Kirsch, Robert E. Superior 3 Judge Mitchell Judge Humphrey, James D. Sircuit 4 Judge Humphrey, James D. Gircuit 5 Judge Mitchell, John D. Sircuit 7 Judge Galvin, Stephen R. | Superior 1 | Judge | Bowen, Robert O. | | | |
| Superior 1 | Superior 2 | Judge | Colvin, Dean A. | 55 MORGAN | | |
| Superior 1 Judge Gray, G. Thomas Magistrate Lybrook, Robert E. | | | | Circuit | Judge | Hanson, Matthew G. |
| Magistrate Lybrook, Robert E. | 51 MARTIN | | | | Magistrate | Lybrook, Robert E. |
| Superior 2 Judge Burnham, Christopher L. Superior 2 Judge Burnham, Christopher L. Superior 3 Judge Craney, Jane Spencer Superior 3 Judge Craney, Jane Spencer L. Superior 2 Magistrate Lybrook, Robert E. Superior 3 Judge Craney, Jane Spencer L. Martinsville Town Judge Peden, Mark Mooresville Town Judge Peden, Mark Mooresville Town Judge Leib, Susan J. Sam MONROE Sircuit 1 Judge Hoff, E. Michael Commissioner Raper, Bret Corcuit Judge Molter, Daniel J. Superior 2 Judge Leach, Jeryl Mooresville Town Judge Leach, Jeryl Superior 1 Judge Molter, Daniel J. Superior 1 Judge Molter, Daniel J. Superior 1 Judge Leach, Jeryl Superior 1 Judge Leach, Jeryl Superior 1 Judge Leach, Jeryl Superior 1 Judge Laur, G. David Superior 1 Judge Kirsch, Robert E. Superior 2 Judge Kirsch, Robert E. Superior 2 Judge Kirsch, Robert E. Superior 2 Judge Kramer, Michael J. Superior 2 Judge Humphrey, James D. Circuit Judge Mitchell, John D. Superior 3 Judge Burnham, Christopher L. Magistrate Lybrook, Robert E. Martinsville Town Judge Leach, Jeryl Mooresville Town Judge Leach, Jeryl Superior 1 Judge Kramer, Michael J. Superior 2 Judge Kramer, Michael J. Superior 3 Judge Leach, Jeryl Mooresville Town Judge Leach, Jeryl Superior 2 Judge Kramer, Michael J. Superior 2 Judge Humphrey, James D. Circuit Judge Humphrey, James D. Circuit Judge Mitchell, John D. | Circuit | Judge | Howell, R. Joseph | Superior 1 | Judge | Gray, G. Thomas |
| Superior 2 Judge Spahr, Robert Superior 1 Judge Grund, David Superior 2 Grund, David Superior 2 Judge Banina, Daniel C. City Judge Price, Jeffry Sunker Hill Town Judge Smith, Melvin D. Samker Hill Town Judge Smith, Melvin D. Samker Hill Town Judge Hoff, E. Michael Commissioner Raper, Bret Circuit 2 Judge Kellams, Marc R. Commissioner Raper, Bret Circuit 3 Judge Todd, Kenneth G. Commissioner Raper, Bret Circuit 4 Judge Cure, Elizabeth A. Commissioner Raper, Bret Circuit 5 Judge Diekhoff, Mary Ellen Commissioner Raper, Bret Circuit 6 Judge Hill, Frances Commissioner Raper, Bret Circuit 7 Judge Galvin, Stephen R. Superior 2 Judge Humphrey, James D. Circuit Judge Humphrey, James D. Circuit Judge Mitchell, John D. Superior 2 Judge Mitchell, John D. Superior 3 Judge Craney, James Spencer Magistrate Lybrook, Robert E. Superior 3 Judge Craney, James Spencer Magistrate Lybrook, Robert E. Martinsville Town Judge Peden, Mark Mooresville Town Judge Leach, Jeryl Superior 1 Judge Molter, Daniel J. Superior 1 Judge Laur, G. David Superior 2 Judge Kramer, Michael J. Superior 2 Judge Humphrey, James D. Circuit Judge Humphrey, James D. Circuit Judge Mitchell, John D. | | | | | Magistrate | Lybrook, Robert E. |
| Superior 1 Judge Grund, David Superior 2** New of 1/01/09 Judge Banina, Daniel C. Peru City Judge Price, Jeffry Bunker Hill Town Judge Smith, Melvin D. 53 MONROE Circuit 1 Judge Hoff, E. Michael Commissioner Raper, Bret Circuit 2 Judge Kellams, Marc R. Commissioner Raper, Bret Circuit 3 Judge Todd, Kenneth G. Commissioner Raper, Bret Circuit 4 Judge Cure, Elizabeth A. Commissioner Raper, Bret Circuit 5 Judge Diekhoff, Mary Ellen Commissioner Raper, Bret Circuit 6 Judge Hill, Frances Commissioner Raper, Bret Circuit 7 Judge Galvin, Stephen R. Superior 3 Judge Craney, Jane Spencer Magistrate Lybrook, Robert E. Martinsville Town Judge Peden, Mark Mooresville Town Judge Leib, Susan J. Magistrate Lybrook, Robert E. Martinsville Town Judge Peden, Mark Mooresville Town Judge Leib, Susan J. Siperior 1 Judge Molter, Daniel J. Superior 1 Judge Laur, G. David Superior 2 Judge Kirsch, Robert E. Superior 2 Judge Kramer, Michael J. Superior 2 Judge Humphrey, James D. Circuit Judge Humphrey, James D. Magistrate Schmaltz, Kimberly Superior* Abolished 1/1/109 Abolished 1/1/109 Superior 3 Judge Craney, Jane Spencer Magistrate Lybrook, Robert E. Martinsville Town Judge Leib, Susan J. Martinsville Town Judge Leib, Susan J. Superior 1 Judge Leach, Jeryl Superior 1 Judge Kirsch, Robert E. Superior 2 Judge Kramer, Michael J. Superior 2 Judge Humphrey, James D. Sircuit 6 Judge Hill, Frances Magistrate Schmaltz, Kimberly Abolished 1/1/109 Superior 3 Judge Craney, Jame Spencer Magistrate Schmaltz, Kimberly Abolished 1/1/109 | 52 MIAMI | | | Superior 2 | Judge | Burnham, Christopher L. |
| Superior 2*** Superior 2** Superior 3** Superior 2** Superior 2** Superior 2** Superior 3** Superior | Circuit | Judge | Spahr, Robert | | Magistrate | Lybrook, Robert E. |
| Martinsville Town Judge Peden, Mark | Superior 1 | Judge | Grund, David | Superior 3 | Judge | Craney, Jane Spencer |
| Martinsville Town Judge Peden, Mark Mooresville Town Judge Peden, Mark Mooresville Town Judge Leib, Susan J. 53 MONROE Sircuit 1 Judge Hoff, E. Michael Commissioner Raper, Bret Circuit 2 Judge Kellams, Marc R. Commissioner Raper, Bret Circuit 3 Judge Todd, Kenneth G. Commissioner Raper, Bret Circuit 4 Judge Cure, Elizabeth A. Commissioner Raper, Bret Circuit 5 Judge Diekhoff, Mary Ellen Commissioner Raper, Bret Circuit 6 Judge Hill, Frances Commissioner Raper, Bret Circuit 7 Judge Molter, Daniel J. Superior 1 Judge Laur, G. David Superior 2 Judge Kirsch, Robert E. Superior 2 Judge Kramer, Michael J. Superior 2 Judge Humphrey, James D. Circuit 6 Judge Hill, Frances Magistrate Schmaltz, Kimberly Superior* Abolished 1/1/09 Judge Mitchell, John D. | | Judge | Banina. Daniel C. | | Magistrate | Lybrook, Robert E. |
| Mooresville Town Judge Leib, Susan J. | | | · | Martinsville | Town Judge | Peden, Mark |
| 553 MONROE Circuit 1 Judge Hoff, E. Michael Commissioner Raper, Bret Circuit 2 Judge Kellams, Marc R. Commissioner Raper, Bret Circuit 3 Judge Todd, Kenneth G. Commissioner Raper, Bret Circuit 4 Judge Cure, Elizabeth A. Commissioner Raper, Bret Circuit 5 Judge Diekhoff, Mary Ellen Circuit 6 Judge Hill, Frances Commissioner Raper, Bret Circuit 6 Judge Galvin, Stephen R. | | | . , | Mooresville | Town Judge | Leib, Susan J. |
| Circuit 1 Judge Hoff, E. Michael Commissioner Raper, Bret Circuit 2 Judge Kellams, Marc R. Commissioner Raper, Bret Circuit 3 Judge Todd, Kenneth G. Commissioner Raper, Bret Circuit 4 Judge Cure, Elizabeth A. Commissioner Raper, Bret Circuit 5 Judge Diekhoff, Mary Ellen Commissioner Raper, Bret Circuit 6 Judge Hill, Frances Commissioner Raper, Bret Circuit 7 Judge Molter, Daniel J. Superior 1 Judge Laur, G. David Superior 2 Judge Kirsch, Robert E. Superior 2 Judge Kramer, Michael J. Circuit 5 Magistrate Schmaltz, Kimberly Superior* Abolished 1/1/09 Mitchell, John D. | Dunker IIII | 10Wil oddgo | Oman, McMin D. | | | |
| Circuit 1 Judge Hoff, E. Michael Commissioner Raper, Bret Circuit 2 Judge Kellams, Marc R. Commissioner Raper, Bret Circuit 3 Judge Todd, Kenneth G. Commissioner Raper, Bret Circuit 4 Judge Cure, Elizabeth A. Commissioner Raper, Bret Circuit 5 Judge Diekhoff, Mary Ellen Commissioner Raper, Bret Circuit 6 Judge Diekhoff, Mary Ellen Commissioner Raper, Bret Circuit Judge Laur, G. David Superior 1 Judge Kirsch, Robert E. Superior 2 Judge Kramer, Michael J. Circuit Judge Humphrey, James D. Circuit Judge Humphrey, James D. Magistrate Schmaltz, Kimberly Superior* Abolished 1/1/09 Judge Mitchell, John D. | 52 MONDOE | | | 56 NEWTON | | |
| Commissioner Raper, Bret Circuit 2 Judge Kellams, Marc R. Commissioner Raper, Bret Circuit 3 Judge Todd, Kenneth G. Commissioner Raper, Bret Circuit 4 Judge Cure, Elizabeth A. Commissioner Raper, Bret Circuit 5 Judge Diekhoff, Mary Ellen Commissioner Raper, Bret Circuit 6 Judge Hill, Frances Commissioner Raper, Bret Circuit 5 Judge Molter, Daniel J. Superior 1 Judge Laur, G. David Superior 2 Judge Kirsch, Robert E. Superior 2 Judge Kramer, Michael J. Circuit 5 Judge Diekhoff, Mary Ellen Circuit 6 Judge Hill, Frances Circuit 6 Judge Hill, Frances Circuit 7 Judge Galvin, Stephen R. | | | | Circuit | Judge | Leach, Jeryl |
| Circuit 2 Judge Kellams, Marc R. Commissioner Raper, Bret Circuit 3 Judge Todd, Kenneth G. Commissioner Raper, Bret Circuit 4 Judge Cure, Elizabeth A. Commissioner Raper, Bret Circuit 5 Judge Diekhoff, Mary Ellen Commissioner Raper, Bret Circuit 6 Judge Hill, Frances Commissioner Raper, Bret Circuit 5 Superior 2 Judge Kirsch, Robert E. Superior 2 Judge Kramer, Michael J. Samperior 2 Judge Humphrey, James D. Magistrate Schmaltz, Kimberly Superior* Abolished 1/1/09 Judge Mitchell, John D. | Circuit 1 | | | Superior 1 | Judge | Molter, Daniel J. |
| Circuit 3 Judge Todd, Kenneth G. Commissioner Raper, Bret Circuit Judge Laur, G. David Superior 1 Judge Kirsch, Robert E. Superior 2 Judge Kramer, Michael J. Commissioner Raper, Bret Circuit 5 Judge Diekhoff, Mary Ellen Commissioner Raper, Bret Circuit 5 Judge Diekhoff, Mary Ellen Circuit 6 Judge Hill, Frances Circuit 5 Superior 2 Judge Humphrey, James D. Magistrate Schmaltz, Kimberly Superior* Abolished 1/1/09 Judge Mitchell, John D. | N. 1. 0 | | • | | | |
| Circuit 3 Judge Todd, Kenneth G. Commissioner Raper, Bret Circuit 4 Judge Cure, Elizabeth A. Commissioner Raper, Bret Circuit 5 Judge Diekhoff, Mary Ellen Commissioner Raper, Bret Circuit 6 Judge Hill, Frances Commissioner Raper, Bret Circuit 7 Judge Galvin, Stephen R. | Circuit 2 | | | 57 NOBLE | | |
| Circuit 4 Commissioner Raper, Bret Circuit 4 Judge Cure, Elizabeth A. Commissioner Raper, Bret Circuit 5 Judge Diekhoff, Mary Ellen Commissioner Raper, Bret Circuit 6 Judge Hill, Frances Commissioner Raper, Bret Circuit 7 Judge Kirsch, Robert E. Superior 2 Judge Kramer, Michael J. Circuit 5 Judge Humphrey, James D. Superior* Abolished 1/1/09 Judge Mitchell, John D. | 21 | | | Circuit | Judge | Laur, G. David |
| Circuit 4 Judge Cure, Elizabeth A. Commissioner Raper, Bret Circuit 5 Judge Diekhoff, Mary Ellen Commissioner Raper, Bret Circuit 6 Judge Hill, Frances Commissioner Raper, Bret Superior 2 Judge Kramer, Michael J. Superior 2 Judge Magistrate Schmaltz, Kimberly Superior* Abolished 1/1/09 Judge Mitchell, John D. | Sircuit 3 | • | · | Superior 1 | Judge | Kirsch, Robert E. |
| Circuit 5 Judge Diekhoff, Mary Ellen Commissioner Raper, Bret Circuit 5 Judge Hill, Frances Commissioner Raper, Bret Circuit 7 Judge Hill, Frances Superior* Abolished 1/1/09 Abolished 1/1/09 Mitchell, John D. | Dimensis 4 | | | Superior 2 | Judge | Kramer, Michael J. |
| Circuit 5 Judge Diekhoff, Mary Ellen Commissioner Raper, Bret Circuit Judge Humphrey, James D. Magistrate Schmaltz, Kimberly Commissioner Raper, Bret Commissioner Raper, Bret Superior* Abolished 1/1/09 Judge Mitchell, John D. | Sircuit 4 | | , | | - | |
| Commissioner Raper, Bret Circuit Judge Humphrey, James D. Circuit 6 Judge Hill, Frances Magistrate Schmaltz, Kimberly Commissioner Raper, Bret Superior* Abolished 1/1/09 Judge Mitchell, John D. | Sinavit E | | | 58 OHIO | | |
| Circuit 6 Judge Hill, Frances Magistrate Schmaltz, Kimberly Commissioner Raper, Bret Superior* Abolished 1/1/09 Judge Mitchell, John D. Circuit 7 Judge Galvin, Stephen R. | oncuit 3 | | , , | | ludge | Humphrey James D |
| Commissioner Raper, Bret Superior* Abolished 1/1/09 Judge Mitchell, John D. Circuit 7 Judge Galvin, Stephen R. | Circuit 6 | | | Officult | • | • • |
| Abolished 1/1/09 Judge Galvin, Stephen R. | Jir Guit O | • | | Superior* | - | • |
| | Circuit 7 | | | | Judge | Mitchell, John D. |
| | on Guil 1 | Commissioner | Raper, Bret | | | |

| 59 ORANGE | | | 66 PULASK | (1 | |
|------------|------------|---------------------------|-------------------|--------------|----------------------|
| Circuit | Judge | Blanton, Larry R. | Circuit | Judge | Shurn, Michael A. |
| Superior 1 | Judge | Cloud, R. Michael | Superior 1 | Judge | Blankenship, Patrick |
| 60 OWEN | | | 67 PUTNAN | Λ | |
| Circuit | Judge | Nardi, Frank M. | Circuit | Judge | Headley, Matthew L. |
| | Referee | Quillen, Lori | | Commissioner | LaViolette, Diana |
| | | | Superior 1 | Judge | Bridges, Charles |
| 61 PARKE | | | | | |
| Circuit | Judge | Swaim, Sam A. | 68 RANDOI | _PH | |
| | | | Circuit | Judge | Toney, Jay L. |
| 62 PERRY | | - | Superior 1 | Judge | Haviza, Peter D. |
| Circuit | Judge | Goffinet, Lucy | Union City | City Judge | Fields, William D. |
| | Magistrate | Werner, Karen | Winchester | City Judge | Coffman, David |
| 63 PIKE | | | 69 RIPLEY | | |
| Circuit | Judge | Biesterveld, Jeffrey L. | Circuit | Judge | Taul, Carl H. |
| | Referee | Verkamp, Joseph | Superior 1 | Judge | Morris, James B. |
| | | | Batesville | City Judge | Kellerman, John |
| 64 PORTER | | | Versailles | Town Judge | Richmond, Cheryl |
| Circuit | Judge | Harper, Mary R. | | | |
| | Magistrate | Nemeth, Edward J. | 70 RUSH | | |
| Superior 1 | Judge | Bradford, Roger V. | Circuit | Judge | Northam, David |
| | Magistrate | Johnson, James A. | Superior 1 | Judge | Hill, Brian D. |
| Superior 2 | Judge | Alexa, William E. | | | |
| | Magistrate | Forbes, Katherine Ratliff | 71 ST JOSE | PH | |
| Superior 3 | Judge | Jent, Julia M. | Circuit | Judge | Gotsch, Michael G. |
| Superior 4 | Judge | Chidester, David L. | | Magistrate | Ambler, Larry L. |
| Superior 6 | Judge | Thode, Jeffrey L. | | Magistrate | Ready, David T. |
| | | | Superior 1 | Judge | Miller, Jane Woodwa |
| 65 POSEY | | | | Magistrate | McCormick, Richard |
| Circuit | Judge | Redwine, James M. | | Magistrate | Steinke, Brian W. |
| Superior 1 | Judge | Almon, Brent S. | Superior 2 | Judge | Marnocha, John M. |
| | - | | | Magistrate | McCormick Richard |
| | | | | Magistrate | Steinke, Brian W. |

| Superior 3 | Judge | Frese, John J. |
|--|--|--|
| опротог с | Magistrate | McCormick Richard L. |
| | · · | |
| C | Magistrate | Steinke, Brian W. |
| Superior 4 | Judge | Reagan, Margot F. |
| | Magistrate | McCormick, Richard L. |
| | Magistrate | Steinke, Brian W. |
| Superior 5 | Judge | Manier, Jenny Pitts |
| Superior 6 | Judge | Chapleau, David C. |
| | Magistrate | McCormick, Richard L. |
| | Magistrate | Steinke, Brian W. |
| Superior 7 | Judge | Scopelitis, Michael P. |
| | Magistrate | McCormick, Richard L. |
| | Magistrate | Steinke, Brian W. |
| Superior 8 | Judge | Chamblee, Roland W. |
| | Magistrate | McCormick, Richard L. |
| Probate | Judge | Nemeth, Peter J. |
| | Magistrate | Brueseke, Harold E. |
| | | |
| | Magistrate | Johnston, Barbara J. |
| | Magistrate Magistrate | Johnston, Barbara J. Cotter, Rochelle |
| Walkerton | · · | |
| Walkerton | Magistrate | Cotter, Rochelle |
| Walkerton 72 SCOTT | Magistrate | Cotter, Rochelle |
| | Magistrate | Cotter, Rochelle Huizenga, Roger L. |
| 72 SCOTT | Magistrate Town Judge | Cotter, Rochelle |
| 72 SCOTT | Magistrate Town Judge Judge | Cotter, Rochelle Huizenga, Roger L. Duvall, Roger L. |
| 72 SCOTT | Magistrate Town Judge Judge Referee | Cotter, Rochelle Huizenga, Roger L. Duvall, Roger L. Nierman, Jeffrey South, Nicholas L. |
| 72 SCOTT | Magistrate Town Judge Judge Referee Judge | Cotter, Rochelle Huizenga, Roger L. Duvall, Roger L. Nierman, Jeffrey |
| 72 SCOTT | Magistrate Town Judge Judge Referee Judge | Cotter, Rochelle Huizenga, Roger L. Duvall, Roger L. Nierman, Jeffrey South, Nicholas L. |
| 72 SCOTT Circuit Superior 1 73 SHELBY | Magistrate Town Judge Judge Referee Judge Referee | Cotter, Rochelle Huizenga, Roger L. Duvall, Roger L. Nierman, Jeffrey South, Nicholas L. Nierman, Jeffrey |
| 72 SCOTT Circuit Superior 1 | Magistrate Town Judge Judge Referee Judge | Cotter, Rochelle Huizenga, Roger L. Duvall, Roger L. Nierman, Jeffrey South, Nicholas L. |
| 72 SCOTT Circuit Superior 1 73 SHELBY | Magistrate Town Judge Judge Referee Judge Referee | Cotter, Rochelle Huizenga, Roger L. Duvall, Roger L. Nierman, Jeffrey South, Nicholas L. Nierman, Jeffrey |
| 72 SCOTT Circuit Superior 1 73 SHELBY Circuit | Magistrate Town Judge Judge Referee Judge Referee | Cotter, Rochelle Huizenga, Roger L. Duvall, Roger L. Nierman, Jeffrey South, Nicholas L. Nierman, Jeffrey O'Connor, Jr., Charles D. |
| 72 SCOTT Circuit Superior 1 73 SHELBY Circuit Superior 1 | Magistrate Town Judge Judge Referee Judge Referee | Cotter, Rochelle Huizenga, Roger L. Duvall, Roger L. Nierman, Jeffrey South, Nicholas L. Nierman, Jeffrey O'Connor, Jr., Charles D. Tandy, Jack A. |
| 72 SCOTT Circuit Superior 1 73 SHELBY Circuit Superior 1 | Magistrate Town Judge Judge Referee Judge Referee | Cotter, Rochelle Huizenga, Roger L. Duvall, Roger L. Nierman, Jeffrey South, Nicholas L. Nierman, Jeffrey O'Connor, Jr., Charles D. Tandy, Jack A. |
| 72 SCOTT Circuit Superior 1 73 SHELBY Circuit Superior 1 Superior 2 | Magistrate Town Judge Judge Referee Judge Referee | Cotter, Rochelle Huizenga, Roger L. Duvall, Roger L. Nierman, Jeffrey South, Nicholas L. Nierman, Jeffrey O'Connor, Jr., Charles D. Tandy, Jack A. |

| 75 STARKE | | |
|---|---|--|
| Circuit | Judge | Hall, Kim |
| | Magistrate | Calabrese, Jeanene |
| Knox | City Judge | Hasnerl, Charles F. |
| | | |
| 76 STEUBEN | | |
| Circuit | Judge | Wheat, Allen N. |
| | Magistrate | Coffey, Randy |
| Superior 1 | Judge | Fee, William C. |
| | Magistrate | Coffey, Randy |
| Freemont | Town Judge | Hagerty, Martha C. |
| | | |
| 77 SULLIVAN | | |
| Circuit | Judge | Pierson, P.J. |
| | Magistrate | Mischler, Ann Smith |
| Superior 1 | Judge | Springer, Robert E. |
| | Magistrate | Mischler, Ann Smith |
| | | |
| | | |
| 78 SWITZERL | AND | |
| 78 SWITZERL | AND Judge | Coy, W. Gregory |
| Circuit Superior 1* | Judge | Coy, W. Gregory Mitchell, John D. |
| Circuit | | |
| Circuit Superior 1* (abolished 1/1/09) | Judge Judge | |
| Circuit Superior 1* (abolished 1/1/09) 79 TIPPECAN | Judge Judge OE | Mitchell, John D. |
| Circuit Superior 1* (abolished 1/1/09) 79 TIPPECAN Circuit | Judge Judge OE Judge | Mitchell, John D. Daniel, Donald L. |
| Circuit Superior 1* (abolished 1/1/09) 79 TIPPECAN Circuit Superior 1 | Judge Judge OE Judge Judge | Mitchell, John D. Daniel, Donald L. Williams, Randy |
| Circuit Superior 1* (abolished 1/1/09) 79 TIPPECAN Circuit | Judge Judge OE Judge Judge Judge Judge | Mitchell, John D. Daniel, Donald L. Williams, Randy Busch, Thomas H. |
| Circuit Superior 1* (abolished 1/1/09) 79 TIPPECAN Circuit Superior 1 | Judge Judge Judge Judge Judge Magistrate | Mitchell, John D. Daniel, Donald L. Williams, Randy Busch, Thomas H. Graham, Faith |
| Circuit Superior 1* (abolished 1/1/09) 79 TIPPECAN Circuit Superior 1 Superior 2 | Judge Judge OE Judge Judge Judge Judge | Mitchell, John D. Daniel, Donald L. Williams, Randy Busch, Thomas H. Graham, Faith Wang, Norris, K. |
| Circuit Superior 1* (abolished 1/1/09) 79 TIPPECAN Circuit Superior 1 | Judge Judge Judge Judge Judge Judge Magistrate Magistrate Judge | Mitchell, John D. Daniel, Donald L. Williams, Randy Busch, Thomas H. Graham, Faith Wang, Norris, K. Rush, Loretta H. |
| Circuit Superior 1* (abolished 1/1/09) 79 TIPPECAN Circuit Superior 1 Superior 2 Superior 3 | Judge Judge Judge Judge Judge Magistrate Magistrate Judge Magistrate | Daniel, Donald L. Williams, Randy Busch, Thomas H. Graham, Faith Wang, Norris, K. Rush, Loretta H. Graham, Faith |
| Circuit Superior 1* (abolished 1/1/09) 79 TIPPECAN Circuit Superior 1 Superior 2 | Judge Judge Judge Judge Judge Judge Magistrate Magistrate Judge Magistrate Judge | Daniel, Donald L. Williams, Randy Busch, Thomas H. Graham, Faith Wang, Norris, K. Rush, Loretta H. Graham, Faith Donat, Gregory J. |
| Circuit Superior 1* (abolished 1/1/09) 79 TIPPECAN Circuit Superior 1 Superior 2 Superior 3 | Judge Judge Judge Judge Judge Judge Magistrate Magistrate Judge Magistrate Judge Magistrate Judge Magistrate | Daniel, John D. Daniel, Donald L. Williams, Randy Busch, Thomas H. Graham, Faith Wang, Norris, K. Rush, Loretta H. Graham, Faith Donat, Gregory J. Wang, Norris K. |
| Circuit Superior 1* (abolished 1/1/09) 79 TIPPECAN Circuit Superior 1 Superior 2 Superior 3 Superior 4 Superior 5 | Judge Judge Judge Judge Judge Judge Magistrate Magistrate Judge Magistrate Judge | Daniel, John D. Daniel, Donald L. Williams, Randy Busch, Thomas H. Graham, Faith Wang, Norris, K. Rush, Loretta H. Graham, Faith Donat, Gregory J. Wang, Norris K. Meade, Les A. |
| Circuit Superior 1* (abolished 1/1/09) 79 TIPPECAN Circuit Superior 1 Superior 2 Superior 3 | Judge Judge Judge Judge Judge Judge Magistrate Magistrate Judge Magistrate Judge Magistrate Judge Magistrate | Daniel, John D. Daniel, Donald L. Williams, Randy Busch, Thomas H. Graham, Faith Wang, Norris, K. Rush, Loretta H. Graham, Faith Donat, Gregory J. Wang, Norris K. |

West Lafayette

City Judge

Sobal, Lori Stein

| 80 TIPTON | | |
|-------------|------------|-------------------|
| Circuit | Judge | Lett, Thomas R. |
| | Referee | Russell, Richard |
| Tipton | City Judge | Harper, Lewis D. |
| Sharpsville | Town Judge | Holman, Evelyn R. |
| | | |
| 81 UNION | | |
| Circuit | Judge | Cox, Matthew R. |

| 82 VANDERB | URGH | |
|------------|------------|-----------------------|
| Circuit | Judge | Heldt, Carl A. |
| | Magistrate | Fink, Kelli |
| Superior 1 | Judge | Kiely, David D. |
| | Magistrate | Hamilton, Allen R. |
| | Magistrate | Maurer, Terrell R. |
| | Magistrate | Marcrum, Jill |
| | Magistrate | D'Amour, Richard G. |
| Superior 2 | Judge | Trockman, Wayne S. |
| | Magistrate | Hamilton, Allen R. |
| | Magistrate | Maurer, Terrell, R. |
| | Magistrate | Marcrum, Jill |
| | Magistrate | D'Amour, Richard G. |
| Superior 3 | Judge | Pigman, Robert J. |
| | Magistrate | Hamilton, Allen R. |
| | Magistrate | Maurer, Terrell R. |
| | Magistrate | Marcrum, Jill |
| | Magistrate | D'Amour, Richard G. |
| Superior 4 | Judge | Niemeier, Brett J. |
| | Magistrate | Ferguson, Renee Allen |
| Superior 5 | Judge | Lloyd, Mary Margaret |
| | Magistrate | Hamilton, Allen R. |
| | Magistrate | Maurer, Terrell R. |
| | Magistrate | Marcrum, Jill |
| | Magistrate | D'Amour, Richard G. |
| Superior 6 | Judge | Tornatta, Robert J. |
| | Magistrate | Hamilton, Allen R. |

| | Magistrate | Maurer, Terrell R. |
|------------|--------------------------|---------------------------------------|
| | Magistrate | Marcrum, Jill |
| | Magistrate | D'Amour, Richard G. |
| Superior 7 | Judge | Knight, J. Douglas |
| | | |
| | Magistrate | Hamilton, Allen R. |
| | Magistrate Magistrate | Hamilton, Allen R. Maurer, Terrell R. |
| | Ü | , |

| | Magistrate | D'Allioui, Richard G. |
|--------------------|--------------|--------------------------|
| 83 VERMILLIO | NI. | |
| 03 VEIXIVIIEEIC | /IN | |
| Circuit | Judge | Stengel, Bruce V. |
| Clinton | City Judge | Antonini, Henry L. |
| | | |
| 84 VIGO | | |
| Circuit/Superior 3 | Judge | Bolk, David R. |
| | Magistrate | Stagg, R. Paulette |
| | Commissioner | Mullican, Sarah |
| Superior 1 | Judge | Eldred, Michael H. |
| | Commissioner | Mullican, Sarah |
| Superior 2 | Judge | Adler, Phillip I. |
| | Commissioner | Mullican, Sarah |
| Superior 4 | Judge | Newton, Christopher |
| Superior 5 | Judge | Rader, Michael R. |
| Superior 6 | Judge | Lewis, Michael |
| Terre Haute | City Judge | Roach, John |
| | | |
| 85 WABASH | | |
| Circuit | Judge | McCallen, III, Robert R. |
| Superior 1 | Judge | Goff, Christopher M. |
| Wabash | City Judge | Roberts, Timothy A. |
| North Manchester | Town Judge | Gohman, Cheryl A. |
| | | |

| 87 WARRICI | K | |
|------------|-------|----------------------|
| Circuit | Judge | Kelley, David O. |
| Superior 1 | Judge | Meier, Keith |
| Superior 2 | Judge | Aylsworth, Robert R. |

| 91 WHITE | | |
|------------|------------|--------------------|
| Circuit | Judge | Thacker, Robert W. |
| Superior 1 | Judge | Mrzlack, Robert B. |
| Monon | Town Judge | Crecelius, Susan |

| 88 WASHINGTON | | | | |
|---------------|-------|------------------------|--|--|
| Circuit | Judge | Bennett, Robert L. | | |
| Superior 1 | Judge | Newkirk, Jr., Frank E. | | |

| 92 WHITLEY | | | | |
|------------|-------|------------------|--|--|
| Circuit | Judge | Heuer, James R. | | |
| Superior 1 | Judge | Rush, Michael D. | | |

| 89 WAYNE | | |
|------------|--------------|----------------------|
| Circuit | Judge | Kolger, David A. |
| | Commissioner | Williams, Charles |
| Superior 1 | Judge | Todd, Charles K. |
| | Commissioner | Williams, Charles |
| Superior 2 | Judge | Horn, Gregory A. |
| | Commissioner | Williams, Charles |
| Superior 3 | Judge | Dolehanty, Darrin M. |
| | Commissioner | Stewart, David C. |
| Hagerstown | Town Judge | Bell, Susan |

| 90 WELLS | | |
|------------|------------|-----------------------------|
| Circuit | Judge | Hanselman, Sr., David L. |
| Superior 1 | Judge | Goshorn, Everett E. |
| Bluffton | City Judge | Bate, Robert J. |

^{*}Abolished 12/31/08 **New Court starting 1/1/09



INDIANA SUPREME COURT

DIVISION OF STATE COURT ADMINISTRATION

30 S. Meridian St., Suite 500 Indianapolis, IN 46204 317/232.2542

COURTS.IN.GOV

COVER IMAGE. 2009 marked the 200th anniversary of Abraham Lincoln's birth. The cover of this report pays tribute to the civil war president who spent his childhood on the Indiana frontier. The original Lincoln oil painting depicted on this cover can be found in Elkhart County in the chambers of Circuit Court Judge Terry Shewmaker.

The historic painting was commissioned by a Republican Party campaign group for the 1860 election. Goshen artist, J.H. Dille, was paid \$30.00 for the portrait of Lincoln and two other Republican candidates. Vice Presidential candidate Hannibal Hamlin of Maine and Indiana Gubernatorial candidate Henry S. Lane were painted below Lincoln and the American flags. The Republicans used the painting as a banner in an 1860 Goshen parade.

All three of their candidates were successful and the exact whereabouts of the six-feet by six-feet canvas became a mystery. It reappeared in 1917 when it was given to an Elkhart County Judge by a bailiff who asked him to properly care for the painting. It has since been restored and nearly one-hundred fifty years after it was painted it proudly remains in the Elkhart County Courthouse.