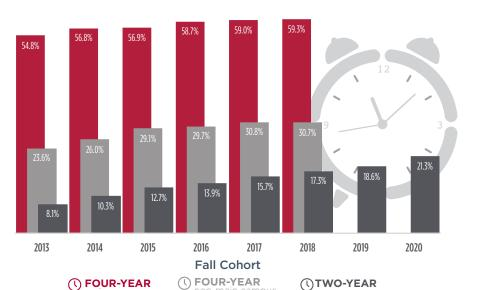
ON TIME 47.2% EXTENDED TIME 67.4% STATEWIDE COMPLETION RATES

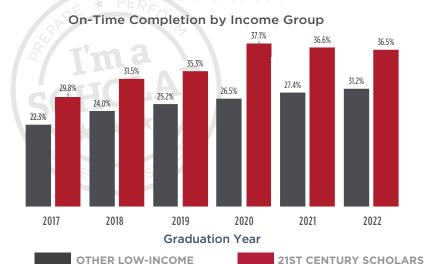
ON-TIME COMPLETION

Same campus and degree level




SCHOLARS ON TRACK

21st Century Scholars consistently graduate on time at higher rates than their low-income peers who are not Scholars.



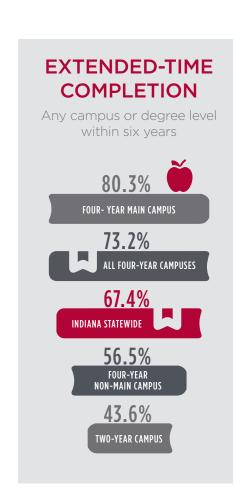
GAPS PERSIST

Adult learners, low-income and students from underrepresented populations are less likely to graduate on time than their peers across all campus types.



Completion rates continue to improve in Indiana.

At public institutions, 47.2 percent of all Indiana college students graduate on time. 2 out of 3 (67.4 percent) of all students complete college within six years.



GENDER BREAKDOWN 69.1% EXTENDED TIME 65.6% 48.7% ON-TIME 1 ON-TIME 2022 ON MALE In both on time and extended completion, men graduate at a lower rate than their women counterparts by over 3 percentage points.

PART-TIME STUDENTS 91% of part-time students start at two-year campuses. The extended-time completion rate of those who start part-time has decreased by 3.2 percentage points between 2021 and 2022 and overall increased by 4.9 percentage points in five years. 27.2% of part-time students graduate in six years.



